

















# Tourism Finance Corporation of India Ltd.

helping tourism grow

Q1FY20 - Investor Presentation







#### Safe Harbor



This presentation has been prepared by and is the sole responsibility of **Tourism Finance Corporation of India Limited** (the "Company"). By accessing this presentation, you are agreeing to be bound by the trailing restrictions.

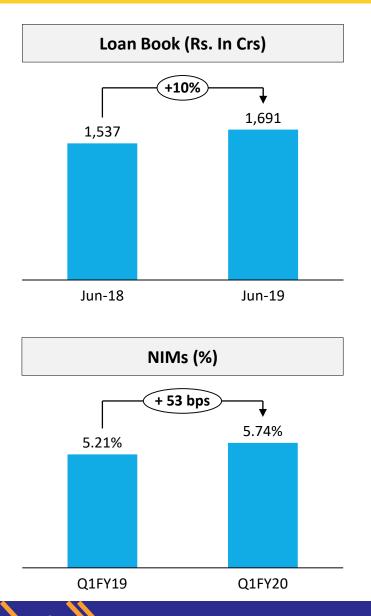
This presentation does not constitute or form part of any offer or invitation or inducement to sell or issue, or any solicitation of any offer or recommendation to purchase or subscribe for, any securities of the Company, nor shall it or any part of it or the fact of its distribution form the basis of, or be relied on in connection with, any contract or commitment thereof. In particular, this presentation is not intended to be a prospectus or offer document under the applicable laws of any jurisdiction, including India. No representation or warranty, express or implied, is made as to, and no reliance should be placed on, the fairness, accuracy, completeness or correctness of the information or opinions contained in this presentation. Such information and opinions are in all events not current after the date of this presentation. There is no obligation to update, modify or amend this communication or to otherwise notify the recipient if information, opinion, projection, forecast or estimate set forth herein, changes or subsequently becomes inaccurate.

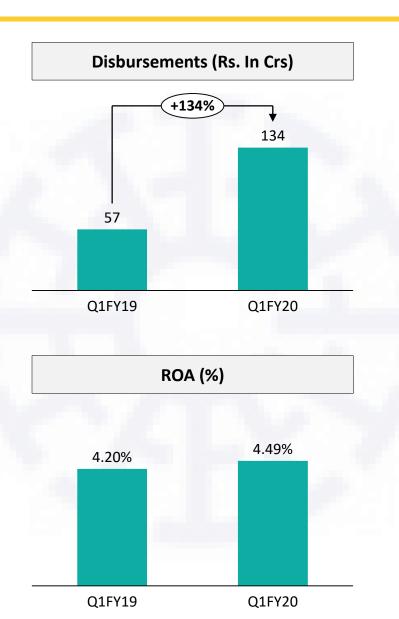
Certain statements contained in this presentation that are not statements of historical fact constitute "forward-looking statements." You can generally identify forward-looking statements by terminology such as "aim", "anticipate", "believe", "continue", "could", "estimate", "expect", "intend", "may", "objective", "goal", "plan", "potential", "project", "pursue", "shall", "should", "will", "would", or other words or phrases of similar import. These forward-looking statements involve known and unknown risks, uncertainties, assumptions and other factors that may cause the Company's actual results, performance or achievements to be materially different from any future results, performance or achievements expressed or implied by such forward-looking statements or other projections. Important factors that could cause actual results, performance or achievements to differ materially include, among others: (a) our ability to successfully implement our strategy, (b) our growth and expansion plans, (c) changes in regulatory norms applicable to the Company, (d) technological changes, (e) investment income, (f) cash flow projections, and (g) other risks.

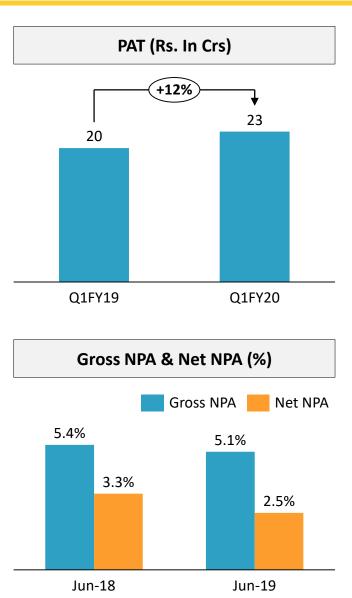
This presentation is for general information purposes only, without regard to any specific objectives, financial situations or informational needs of any particular person. The Company may alter, modify or otherwise change in any manner the content of this presentation, without obligation to notify any person of such change or changes.

# Q1FY20 - Financial Highlights



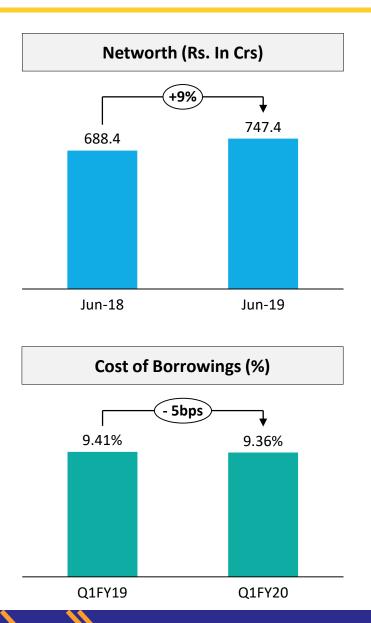


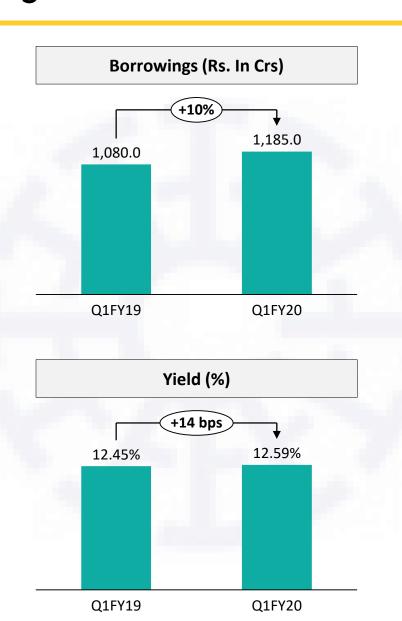


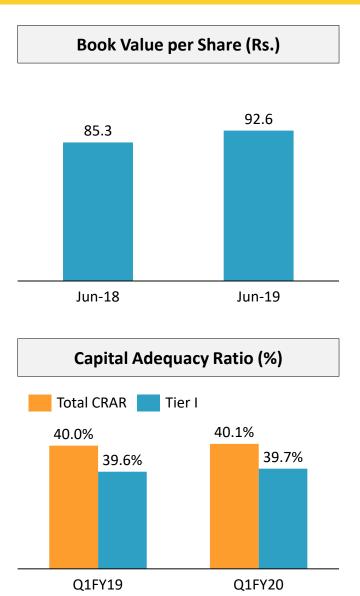


## Q1FY20 - Financial Highlights









## **Managing Director's Comments**



#### **Commenting on the results and performance, Mr. Anirban Chakraborty, Managing Director** said:

"It gives us pleasure to inform you all that your Company reported steady performance despite depressed market conditions and liquidity crisis for the last few months. Our disbursement grew substantially to Rs. 134 crs. and Profit after Tax grew by 12% to Rs. 23 crs (YoY basis). We have been able to show a growth in our loan book inspite of slowdown in the sector.

We were also able to maintain our Asset Quality and got the rating reaffirmed by various agencies even in these challenging times and proactively have made more than adequate provisions against our stressed assets. The Company is well capitalized with a CRAR of 40% with Tier I ratio of 39.7% as against regulatory requirement of 15%. The ROA of 4.49% and ROE of 12% are aligned with our overall performance.

While tourism financing will be our main focus, your Company will be looking out for various financing options for diversifying for growth and also has set up a separate subsidiary to pursue Investment Banking practise to enhance the fee-based incomes.

The Company intends to grow its balance sheet size by pursuing the emerging opportunities which would enable us to leverage its capital and thereby improve return on equity."

### **Profit & Loss Statement**



Particulars (Rs. In Crs.)	Q1FY20	Q1FY19	Y-o-Y	FY19
Income				
Interest Income	58.0	51.6		211.3
Interest Expense	28.8	26.3		104.4
Net Interest Income	29.3	25.3	15.7%	107.0
Other Income	4.6	6.2		25.0
Net Total Income	33.9	31.5	7.6%	131.9
Expenditure				
Employee Expenses	2.6	2.1		10.6
Depreciation and amortization expense	0.1	0.1		0.4
Other Expenses	1.6	1.4		7.3
Total Expenditure	4.3	3.5	22.4%	18.3
Profit Before Tax	29.6	28.0	5.8%	113.6
Tax	6.7	7.6		27.4
Profit After Tax	22.9	20.4	12.4%	86.3
Other Comprehensive Income	-0.1	0.0		-0.1
PAT after OCI	22.8	20.4	11.6%	86.1
EPS	2.84	2.53		10.69

## Credit Rating Reaffirmed



Rating Agency (Rs. In Crs) **Rating Action Rating Agency Commercial Paper** Long Term Bonds **Bank Borrowings A**+ **A1+ CARE** Reaffirmed\* Outlook: Stable (100.00)(781.50)AA-**ACUITE** Reaffirmed\* Outlook: Stable (300.00)AA-AA-**Brickwork Outlook: Negative** Reaffirmed\* Outlook: Negative (941.24 present (400.00)outstanding 841.24)

\*In July 2019

#### **About TFCI**



TFCI, as a specialised financing institution, has contributed significantly in terms of creation of tourism infrastructure throughout the country and thereby generating direct employment opportunities



Specialized tourism lending Institution

Successfully played the role of investment catalyst for the tourism sector and has contributed significantly in terms of creation of tourism infrastructure

Pioneer in taking new
projects such as Palace On
Wheels, Heritage
Renovation projects,
Entertainment Centres,
Waterparks, Ropeways etc.

Long term lender and executed many prestigious assignments for the Ministry of Tourism, Govt. of India, State Govts., Private sector etc.

Excellent execution
capabilities of broad-based
assignments through
coordinated networking with
various organizations and
reputed panel of Architects/
Engineers/ Valuers etc.

#### **TFCI 1.0**



#### 1. Track record of 30 years

- Assisted more than 899 projects till 30.06.2019
- More than 40% of the room capacity in star category hotels, have been created with assistance from TFCI

#### 3. Strong Financial Performance

- Growth Capital in place with Tier I Ratio of over 38%
- Underleveraged Balance sheet
- Strong business pipeline



# 5. Eminent Board of Directors and Experienced Management Team

- Eminent Members on the Board with diverse experience
- New Leadership Team with strong experience to drive growth

#### 2. Strong Business Proposition

- Dominance in Niche Segment
- Ability to add value through advisory
   Fee income potential
- Pioneer in taking innovative projects like Palace on Wheels, Heritage Renovation projects, Entertainment Centres, Waterparks, Ropeways etc

#### 4. High Growth Potential

 Diversified Product Offerings across Growth Sectors in India which has tremendous potential giving us enough opportunities to grow






# Track Record of 30 Years

#### 1. Track Record of 30 Years...





\*Includes Travel Agencies and Tour Operation Projects

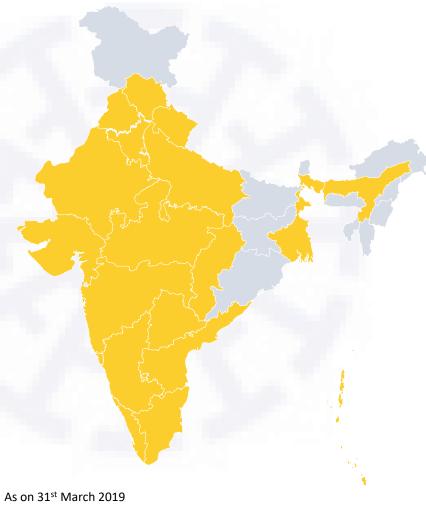
# ...with Multiple Project sanctions



Particulars	Projects	Rs. Crores
Cumulative Sanctioned	899	11,493
Cumulative Disbursement	542	7,078
Cumulative Closed	460	5,348
Cumulative Write-offs	8	39
Outstanding Projects as on date	74	1,691



#### **PAN India Presence**



State/Cities	# Projects
Maharashtra	12
Uttar Pradesh	7
Gujarat	6
Delhi	7
Madhya Pradesh	8
Haryana	4
Rajasthan	6
Punjab	3
Tamil Nadu	3
Karnataka	4
Andhra Pradesh	3
Telangana	1
Kerala	2
Himachal Pradesh	1
Uttarakhand	2
Andaman & Nicobar	1
Assam	1
Goa	1
Chhattisgarh	1
West Bengal	1
Total	74

Note: Map not to scale. All data, information, and maps are provided "as is" without warranty or any representation of accuracy, timeliness or completeness

## ...with many Firsts to our Credit





Every third room
in the
approved category hotels
is

Funded by TFCI

~51,444 rooms

**FIRST** Dedicated Institution to Cater to the needs of Tourism Industry

**FIRST** Institution to Fund Innovative Tourism Projects like: Luxury Trains, Theme parks, SPA/Wellness Centre, Dolphinarium, Chain of Restaurant

**FIRST** Institution to study the Carrying Capacity of a National Park

FIRST Institution to carry out a Study on Hotel Accommodation needs of India way back in 1990's

**FIRST** Institution to organise a National Seminar on Hotel Project Management

**FIRST** Institution to carry out a study of Safety benchmarks of Hotel Industry





# Strong Business Proposition

# 2. Strong Business Proposition





## ... with strong expertise developed in 30 years

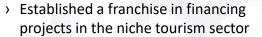


 Dedicated team providing consultancy services to facilitate identification, conceptualization, promotion, implementation, investment, infrastructure augmentation



Sector Understanding and Product Knowledge

 Comfortable capitalisation profile with a gearing of 1.6 times and CRAR of 39.65% as on 30th June 2019



74 Projects outstanding across 20 states



**Pan India Presence of Projects Financed** 



**Healthy Capitalisation Profile** 

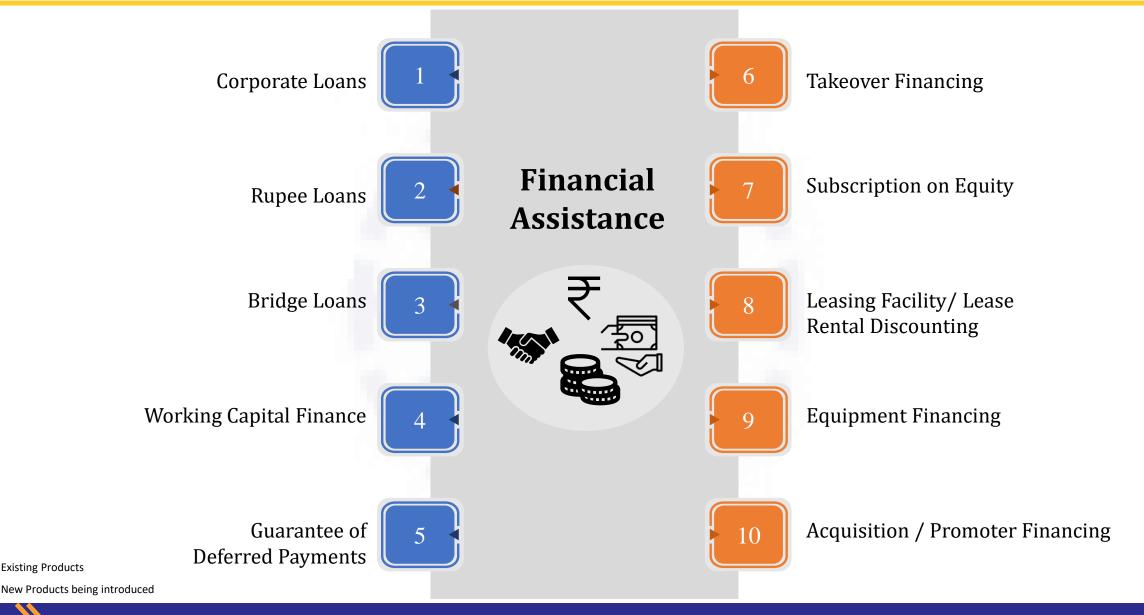
- Follow strict appraisal criteria based on cash flow generation capacity of the project
- Strong Credit Assessment Mechanism and Risk Management System



**High Asset Quality** 

## ... offering different types of Financial Assistance







**Existing Products** 

## ... to marquee projects across India



**Heritage & 5-Star Hotels** 
























### ... to marquee projects across India



#### **4-Star Hotels & Amusement Park**

























We have Funded Innovative Business Projects in the Country

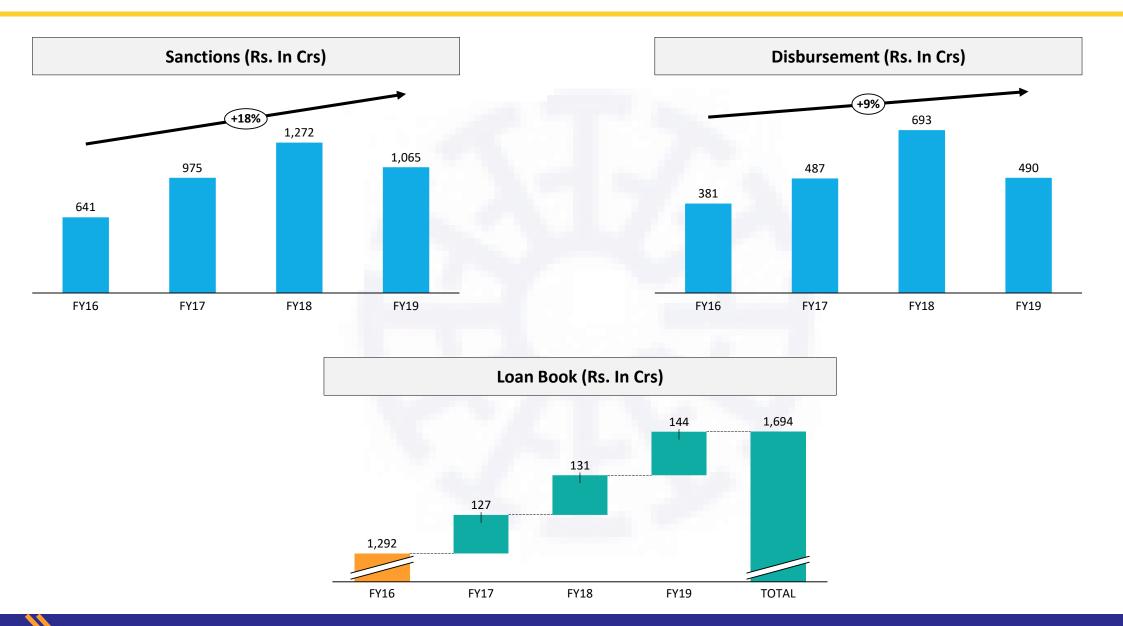




# Strong Financial Performance

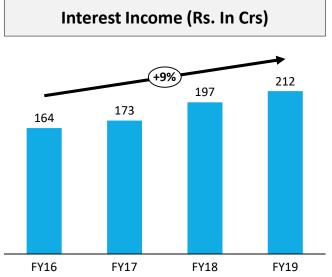
# 3. Strong Financial Performance

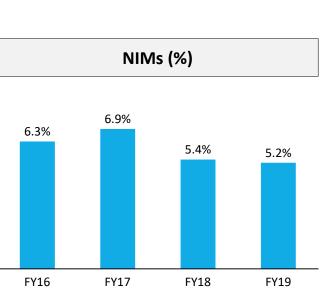


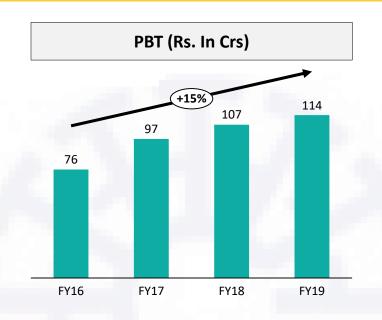


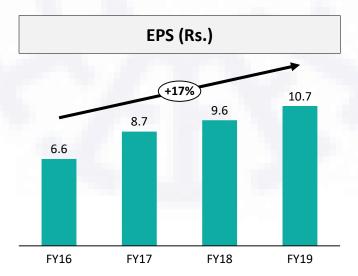
## ...with improving Operating Performance

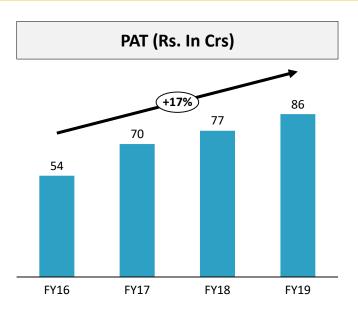


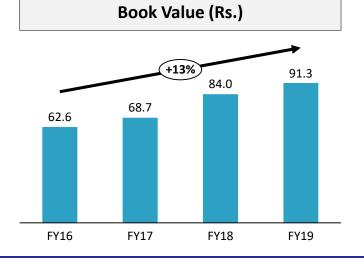






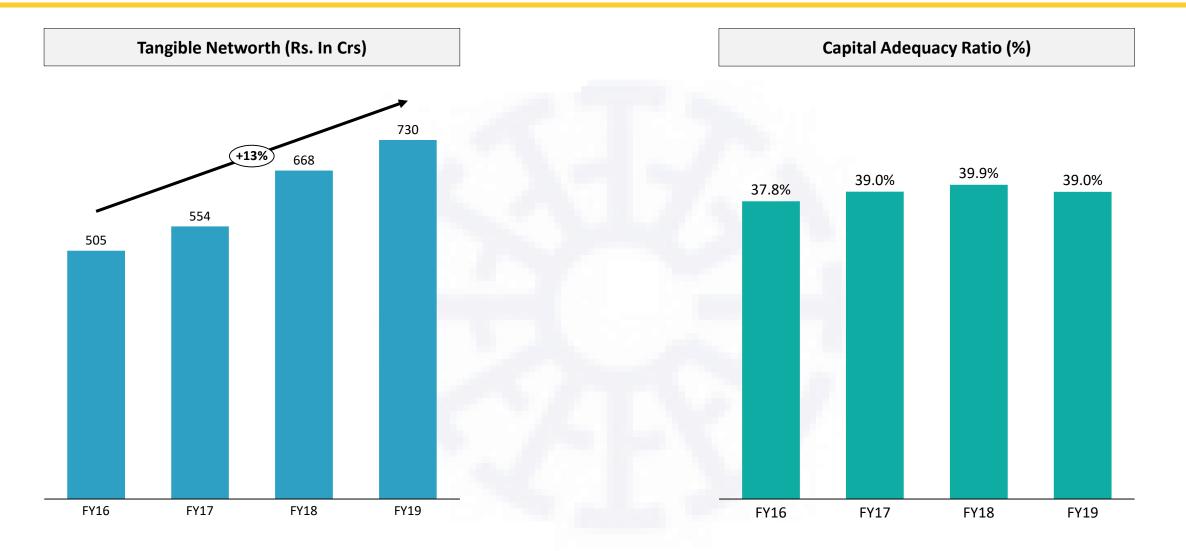






# ... well Capitalized to deliver Growth









# High Growth Potential

## 4. High Growth Potential..





FTAs during 2017 were 10.6 million, with a growth of 3.5% YoY

 FEEs from tourism were US\$ 28.6 billion, with a growth of 4.7% YoY

#### **Growth Drivers:**

Introduction of e-visa for foreign tourists, Domestic economy improving a rise in online competition like OYO, makemytrip.com, Cleartrip.com etc

**Source:** IBEF FTAs – Foreign Tourist Arrivals FEEs – Foreign Exchange Earnings

## ... with clear Government support to boost tourism



# Initiatives planned by the Government of India to give a boost to the tourism and hospitality sector of India:



The Government of India is working to achieve 1% share in world's international tourist arrivals by 2020 (20Mn Foreign Tourists) and 2% share by 2025



Under Budget 2019-20, the **government allotted Rs 1,160 crore (US\$ 160.78 million)** for development of tourist circuits under Swadesh Darshan



Tourism & hospitality sector's direct contribution to GDP in 2017, was Rs.5.94Trn (US\$91.27bn). This is **expected to reach Rs.12.68Trn (US\$194.69** bn) in 2028, implying a CAGR of 7.23% during 2012-28

#### **Various Other Government Initiatives:**

- A 5-year tax holiday has been offered for 2,3- and 4star category hotels located around UNESCO World Heritage sites (except Delhi & Mumbai)
- Under the Swadesh Darshan scheme, 15 thematic circuits in the country have been selected for development of tourism infrastructure
- E-visa facility offered to 166 countries, as of December 2018
- The Government of India will develop 10 prominent sites in India into iconic tourist destinations, as per Union Budget 2018-19
- 100 per cent FDI is allowed under the automatic route in tourism & hospitality, subject to applicable regulations & laws

Source: IBEF

# ... Hotel Industry a natural beneficiary



#### **Total Rooms (in Lakhs)**

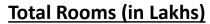


Incremental Room Addition						
	2014	2015	2016	2017	2018	
Independent/unbranded segment	75,024	75,387	78,120	83,453	89,714	
Chain Affiliated	10,718	10,770	11,160	11,922	12,816	
Homestay/Guest House	17,148	17,231	17,856	19,075	20,506	
Other	4,287	4,308	4,464	4,769	5,127	
Total Room Addition	107,177	107,695	111,600	119,219	128,163	

Source: Industry Sources & HVS Research

# ... augmenting its Capacity to address the Opportunity



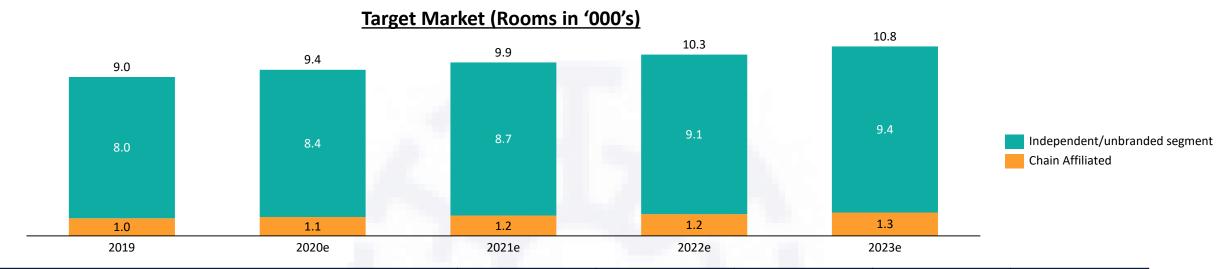




Incremental Room Addition						
	2019	2020	2021	2022	2023	
Independent/unbranded segment	80,369	83,668	87,101	90,676	94,397	
Chain Affiliated	9,990	10,729	11,523	12,376	13,292	
Homestay/Guest House	16,744	17,431	18,146	18,891	19,666	
Other	4,521	4,377	4,203	3,996	3,752	
Total Room Addition	1,11,624	1,16,205	1,20,974	1,25,939	1,31,107	

# ...TFCI best placed to fund the growth





In Crs	2019	2020	2021	2022	2023
Independent/unbranded segment (Capex – Rs. 15 lakhs / room)	12,055	12,550	13,065	13,601	14,160
Chain Affiliated (Capex – Rs. 75 lakhs / room)	7,493	8,047	8,642	9,282	9,969
Total Capex for Hotels	19,548	20,597	21,707	22,883	24,129

Target Market for Growth: ~5% Market Share						
Debt Portion to be used for Capex         13,032         13,731         14,472         15,256         16,086						
Equity Portion to be used for Capex 6,516 6,866 7,235 7,577 8,043						





Experienced Management Team





#### 5. Eminent Board of Directors





Anirban Chakraborty

Managing Director & CEO



**B.M.** Gupta

Whole Time Director



Suman Billa

Nominee Director, Ministry of Tourism, Gol



**Shyam Maheshwari** 

Director



Naresh T. Jain

Director



Koppara Sajeeve Thomas

Director



**Niraj Agrawal** 

Director



S. Ravi

Independent Director Chairman of the Board



S C Sekhar

**Independent Director** 



Bapi Munshi

**Independent Director** 



**Thankom T Mathew** 

**Independent Director** 

### Key Managerial Personnel...





Mr. Anirban Chakraborty
Managing Director & CEO

Age: 48 Years

**Prior Engagement:** Deputy CEO of Axis Capital

**Education & Qualifications:** Mr. Chakraborty is a B.Tech from The University of Kolkata and has done his Post Graduate in Financial Management from University of Mumbai.

**Experience:** Headed various divisions in Axis Bank from 2003 to 2015, ranging from SME, Corporate debt & capital markets, Relationship Management group, and Structured Finance

He was also associated with IFCI from 1999 to 2003, where he advised corporates across sectors on assignments spanning different product offerings of financial advisory, project appraisal, due diligence, capital restructuring, loan syndication, credit monitoring

He was in Voltas in 1993 where he worked in diverse areas ranging from Business Development, assessing techno feasibility of projects, project implementation

**Expertise:** Advisory led Investment banking, which comprised advisory practices such as private equity placement, Mergers & Acquisitions and Debt Capital market

Instrumental in building best practices in the domain of sourcing, distribution, risk, underwriting, analytics, technology & human capital....

#### ...Backed by a Strong Team





Mr. B.M. Gupta
Whole Time Director

- Has 42+ years of experience in Banking, Finance, Legal, Management, Accounts and Taxation etc.
- Holds Master Degree in Commerce & Economics, MBA(Finance) from FMS, Delhi and LLB from Delhi University
- He has also been an Associate of the Indian Institute of Bankers.
- Joined TFCI in 1993 as Dy. General Manager & elevated as General Manager, Chief General Manager, Executive Director and currently is Whole-time Director



Mr. Vasan Paulraj

Executive Director –

Head Investment Banking

- Has 26+ years of Experience in Investment Banking
- Has handled advisory and ECM transactions of marquee clients and complex, large and innovative transactions
- Prior to TFCI, was MD & Head PE, SSG and NEG at Axis Capital (17 years)
- Chartered Accountant and B.Com from Mumbai university



Mr. Anoop Bali

**President & CFO** 

- Has 28+ years in the areas of Project Finance, Project Development, Project Monitoring, NPA Management, Risk Management, Accounts & Finance, Treasury, Corporate Advisory, etc
- Has developed expertise in development and financial structuring of tourism related projects
- Chairman of 'Investment Committee of India Enterprise Development Fund (IEDF)' of IFCI Venture Capital Funds Limited and is nominee director on the board of several leading hotel companies in India
- Holds Master's Degree in Business Administration from University of Jammu



Mrs. Charu Singh
Senior Vice President

- Has 22+ years of experience in project finance, appraisals & corporate finance functions with focus on tourism, urban infrastructure & manufacturing sectors
- Joined TFCI in 1997 and has contributed across multiple domains viz. credit appraisals, project monitoring & follow-up, credit risk management, NPA resolution and various consultancy assignments
- Holds an MBA(Finance) degree and is a qualified Cost Accountant (ICWAI).
   She is also an associate of Institute of Bankers (CAIIB)

Industry seniors have been identified for key positions and will be joining in next few months





**TFCI 2.0** 

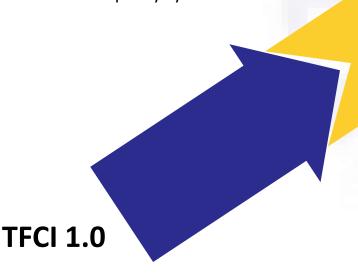
To Capture the
Large
Opportunity across
Diversified
Businesses

#### **Future Plans**



#### **TFCI 1.0**

- Highly capitalized NBFC, i.e. an underleveraged balance sheet
- Diversified, granular, moderate loan book backed by high collateral security
- Lean cost structure with minimal legacy risk
- Long-duration, low-cost liability profile
- Ubiquitous with travel & tourism financing in India
- Travel & Tourism asset-quality cycle has turned around





#### **TFCI 2.0**

- Sweating of Networth
- Blend of high quality investment grade and high-yield lending
- Exploit the synergies in the ecosystem
- Diverse borrowing book (Term Loan + CC + NCD + ECB)
- Leverage the sector expertise of Travel & Tourism and expand in other sectors in India
- New avenues of growth: Structured finance, Acquisition finance, MSME project finance, Equipment finance
- Investment Banking

## Long Term Vision



We at TFCI shall create a Long-term sustainable value for Shareholders, be Customer Centric, honour all our Commitments, set a benchmark in Corporate Governance and be a Great Place to Work for Employees







# Financial Performance

# Financial Performance Summary



Rs. Crores	2015-16	2016-17	2017-18	2018-19
Rs. Crores	(Audited)	(Audited)	(Audited)	(Audited)
Sanctions	640.7	974.8	1272.3	1064.65
Disbursements	380.56	487.37	692.98	490.42
Profit before tax	75.68	97.02	106.98	113.64
Profit after tax	53.61	70.43	77.48	86.25
Dividend	18%	20%	20%	22%
Equity share capital	80.72	80.72	80.72	80.72
Reserves and surplus	424.14	473.53	597.47	656.19
Tangible Net worth	504.86	554.26	668.07	729.68
Earnings per share(Rs.)	6.64	8.73	9.6	10.69
Book Value(Rs.)	62.55	68.66	84.02	91.3
Debt: Equity Ratio	1.86:1	1.91.:1	1.61:1	1.76:1
CRAR(%)	37.82	39.03	39.9	39.01
Gross NPAs	158.85	81.12	33.3	87.14
Gross NPAs(%)	12.3	5.72	2.15	5.14
Net NPAs	130.08	43.02	1.22	47.62
Net NPAs(%)	10.07	3.03	0.08	2.81
Net Interest Income	163.63	173.44	197.05	211.6
Loan Book	1291.92	1419.26	1550.16	1693.82
Return on Loans & Advances	12.30%	12.31%	12.18%	12.35%
Cost of Borrowings	9.60%	9.59%	9.48%	9.42%
NIM	6.26%	6.87%	5.37%	5.21%

#### Thank You





Mr. Anoop Bali

E: <u>ir@tfciltd.com</u>

Website: www.tfciltd.com

## $SGA \underline{^{Strategic\ Growth\ Advisors}}$

#### Ms. Payal Dave /Ms. Neha Shroff

E: payal.dave@sgapl.net / neha.shroff@sgapl.net

T:+91 9819916314 / +91 7738073466

www.sgapl.net

