

August 10, 2022

The Secretary

BSE Limited

Pheeroze Jeejeebhoy Towers

Dalal Street, Fort

Mumbai - 400 001

Scrip Code: 531595

The Secretary

National Stock Exchange of India Limited
Exchange Plaza, 5<sup>th</sup> Floor
Plot No- 'C' Block, G Block
Bandra-Kurla Complex, Bandra (East)
Mumbai – 400 051
Scrip Code: CGCL

Sub: Investor Presentation Q1FY23

Dear Sir / Madam,

Pursuant to Regulation 30 of SEBI (Listing Obligations & Disclosure Requirements) Regulations, 2015 and further to our letter dated August 04, 2022, intimating Earning Conference Call scheduled on August 10, 2022, we are attaching herewith presentation titled "Q1FY23 Earnings Presentation".

You are requested to take the same on record for dissemination to the stakeholders.

Thanking you,

Yours faithfully, for Capri Global Capital Limited

Yashesh Bhatt
Company Secretary & Compliance Officer

Membership No:.A20491

Encl.: As Above



#### **Capri Global Capital Limited**



Responsible.
Resilient.
Ready.

Q1FY23 Earnings Presentation 9<sup>th</sup> August 2022



#### **Disclaimer**

This presentation and the accompanying slides (the "**Presentation**"), which have been prepared by Capri Global Capital Limited (the "**Company**"), have been prepared solely for information purposes only and does not constitute any offer or invitation, directly or indirectly, in any manner, or inducement to sell or issue, or any solicitation of any offer to purchase or subscribe for any securities of the Company in any jurisdiction and no part of it shall form the basis of or be relied upon in connection with any contract or commitment whatsoever. No offering of securities of the Company will be made except by means of a statutory offering document containing detailed information about the Company.

This Presentation is not a prospectus, disclosure document, a statement in lieu of a prospectus, an offering circular, an advertisement or an offer document under the Companies Act, 2013, and the rules made thereunder, as amended, the Securities and Exchange Board of India (Issue of Capital and Disclosure Requirements) Regulations, 2018, as amended, or any other applicable law in India.

This Presentation should not be considered as a recommendation that any investor should subscribe for or purchase any securities of the Company or its subsidiary (collectively, the "Group") and should not be used as a basis for any investment decision.

The information contained in this Presentation is only current as of its date and has not been independently verified. The Group will not update you in the event the information in the Presentation becomes stale. Moreover, both express or implied representation or warranty is made as to, and no reliance should be placed on, the truth, accuracy, fairness, reasonableness or completeness of the information presented or contained in this Presentation and nothing in this Presentation shall be relied upon as a promise or representation in this respect, whether as to the past or the future.

None of the Group or any of its affiliates, advisers or representatives accept any liability whatsoever for any loss howsoever arising from any information presented or contained in this Presentation. Furthermore, no person is authorized to give any information or make any representation which is not contained in, or is inconsistent with, this Presentation. Any such extraneous or inconsistent information or representation, if given or made, should not be relied upon as having been authorized by or on behalf of the Group.

This Presentation is being given solely for your information and for your use, and may not be copied, reproduced or redistributed to any other person in any manner. The distribution of this Presentation in certain jurisdictions may be restricted by law. Accordingly, any persons in possession of this Presentation should inform themselves about and observe any such restrictions.



#### **Disclaimer (continued)**

This Presentation is not a complete description of the Company. Certain statements in the Presentation may contain statements regarding the Company's market opportunity and business prospects that are individually and collectively forward-looking statements. All forward-looking statements are based on judgments derived from the information available to the Company at this time. Such forward-looking statements are subject to risks, uncertainties and assumptions that could cause actual results to differ materially from those contemplated by the relevant forward-looking statement. Any opinion, estimate or projection herein constitutes a judgment as of the date of this Presentation, and there can be no assurance that future results or events will be consistent with any such opinion, estimate or projection. The Company assumes no obligation to update any forward-looking information contained in this Presentation. Any forward-looking statements and projections made by third parties included in this Presentation are not adopted by the Company and the Company is not responsible for such third-party statements and projections. Given these uncertainties and other factors, viewers of this Presentation are cautioned not to place undue reliance on these forward-looking statements. All information contained in this Presentation has been prepared solely by the Company based on information and data which the Company considers reliable. This Presentation may not be all inclusive and may not contain all of the information that you may consider material.

The distribution of this document in certain jurisdictions may be restricted by law and persons into whose possession this Presentation comes should inform themselves about, and observe, any such restrictions.





## **Business Performance**

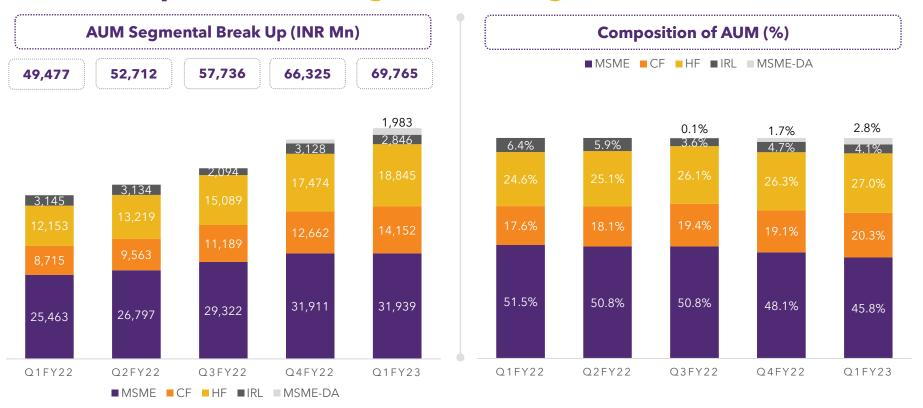


## **Executive Summary: Key Highlights**

- □ Cons. PAT of Rs461mn (flat YoY, 10% QoQ) in Q1FY23, consolidated Q1FY23 RoE 9.5%, RoA 2.5%.
- □ Quarterly disbursals at ~Rs11bn, up 91% YoY. AUM growth at 41% YoY; Co-lending continued to gain momentum touching ~Rs2bn AUM, up ~72% QoQ.
- □ Car loan distribution franchise beginning to deliver strongly; loan originations touched ~Rs11bn, net fee contribution at Rs183mn in Q1FY23.
- □ Strong and well-funded balance sheet, CGCL CAR at 29.9%, CGHFL CAR at 39.5%.
- □ Gross Stage 3 ratio increased to 2.7% (-73bps YoY, +32bps QoQ); standard restructured assets declined to 2.6% of AUM (-55bps QoQ); collection efficiency strong and stable.
- □ Added 6 branches, branch count at 123, group staff count at 4,134 (up 65% YoY).
- ☐ Credit Ratings: Long term issuer rating reaffirmed A+ by CARE. Outlook upgraded from 'Negative' to 'Stable'.

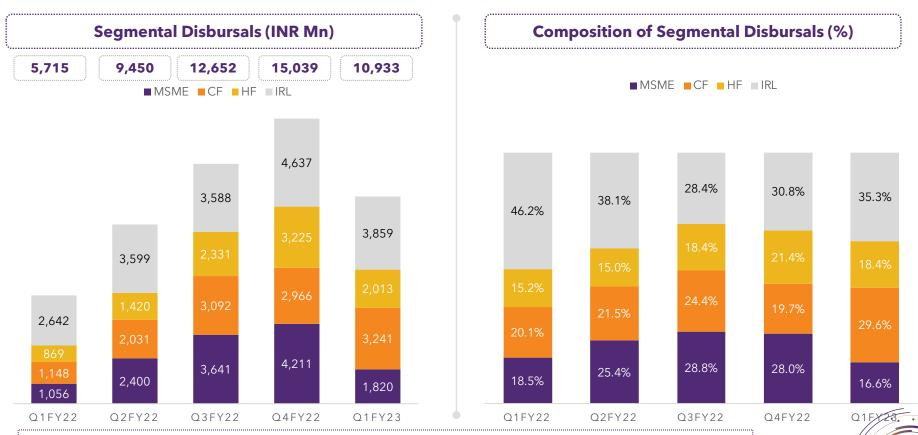


## **Business Update: Housing, Co-Lending In Good Momentum**



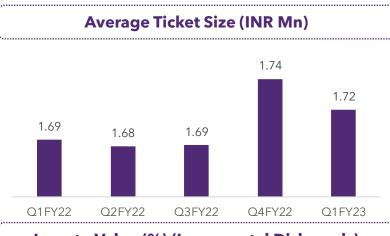
MSME-DA relates to off-balance sheet AUM comprising Direct Assignment (co-lending portfolio) in MSME.

## **Disbursals: Sequentially Softer**



Note: Indirect Lending disbursals that we previously excluded from this graph, have now been included. Previous quarter data is suitably adjusted.

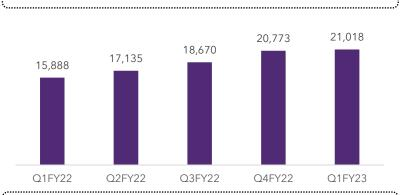
#### **MSME Business Update**



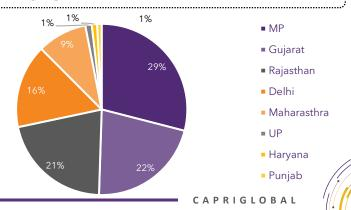
#### Loan to Value (%) (Incremental Disbursals)



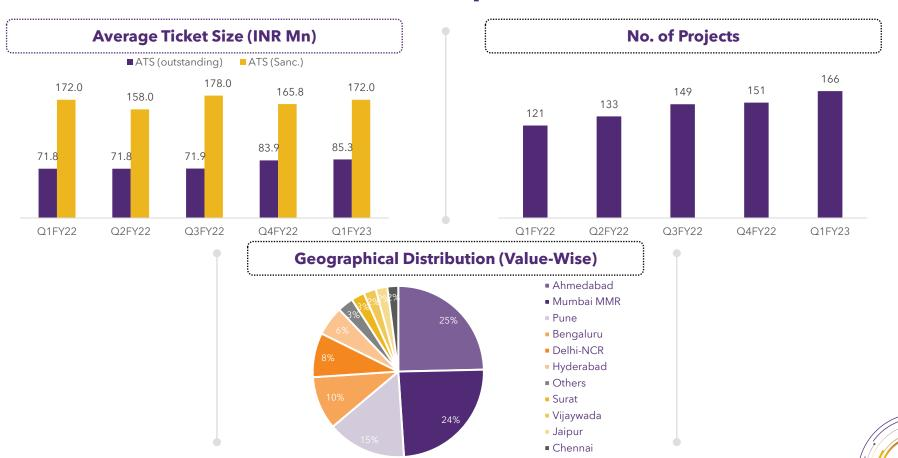




#### **Geographical Distribution (Value-Wise)**



#### **Construction Finance Business Update**

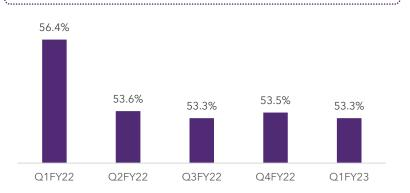


## **Housing Finance Business Update**





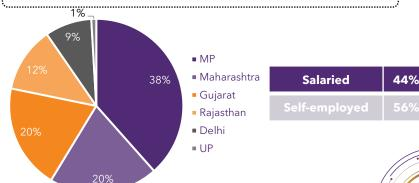
#### Loan to Value (%) (Incremental Disbursals)



#### Live Accounts



#### **Geographical Distribution** (Value-Wise)



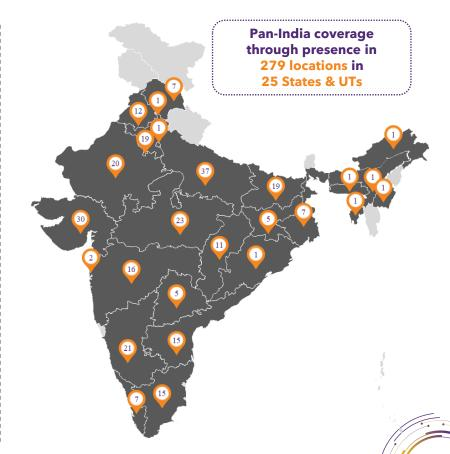
#### **Car Loan Distribution: Beginning To Deliver**

#### **Distribution Footprint Now Pan-India**

- Distributing new car loan products of Union Bank of India, Bank of Baroda, HDFC Bank, IOB, Yes Bank, and Bank of India.
- o Asset light model; branch presence in five locations, feeton-street presence in 279 locations.
- o Cumulative volume Rs28bn with an ATS of Rs1.14mn.
- o Generated net fee income of Rs183mn in Q1FY23.

#### **Robust Distribution Volume (INR Mn)**



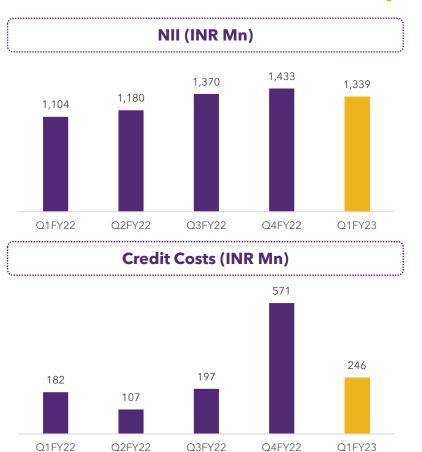


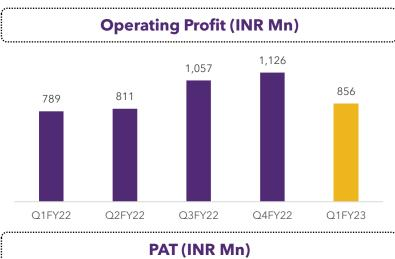


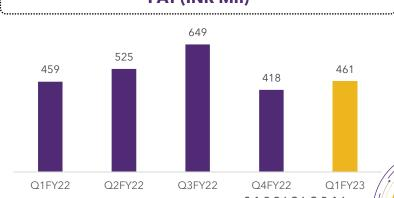
# **Earnings Performance**



### **Performance Matrix: Sharp Decline In Credit Costs**

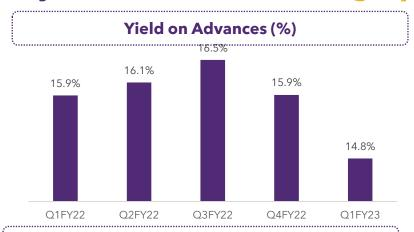




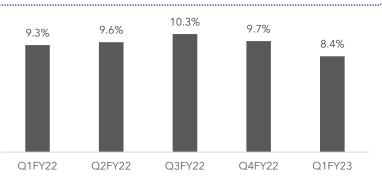


CAPRIGLOBAL

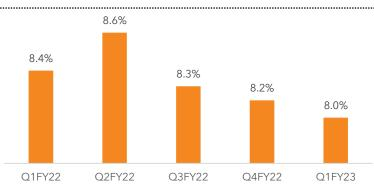
## **Key Ratios: NIMs Holding Up Well**







#### Cost of Funds (%)



#### Note:

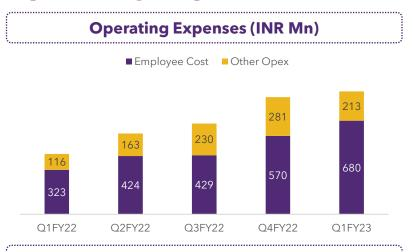
- We have changed YoA and CoF calculation methodology to bring it in-line with the formula used in our rights issue disclosures.
- Instead of weighted yields and weighted borrowing costs, we have computed average yields and average borrowing costs, due to which, some volatility in the YoA and CoF movement may be seen.

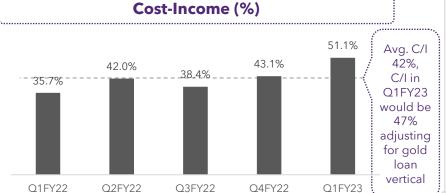
YoA = Interest Income / Average Net Advances \* 100

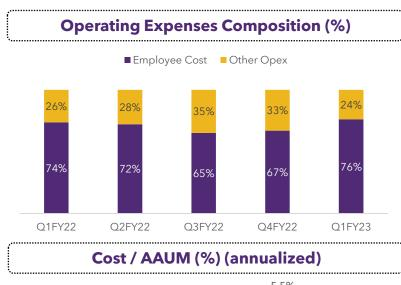
CoF = Interest Expense / Average Borrowings \* 100.

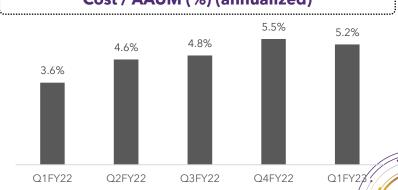
- Average balance sheet aggregates are sequential averages.
- Net Interest Margin has been computed on average net advances.
- NIM computed on Average AUM was 7.8% in Q1FY23, 9.0% in Q4FY22, and 8.3% in Q1FY22.

### **Operating Expenses: Softening In Opex to AAUM Ratio**



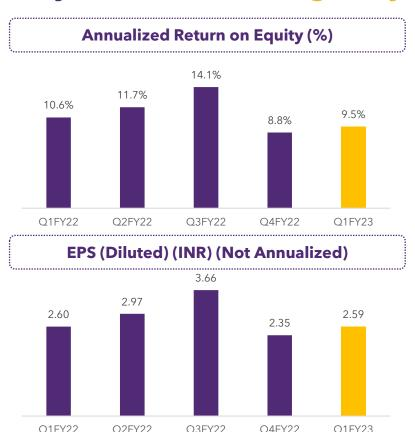


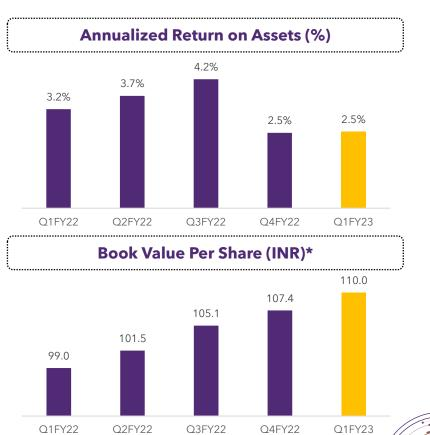




CAPRIGLOBAL

#### **Key Ratios: RoE Marginally Better**





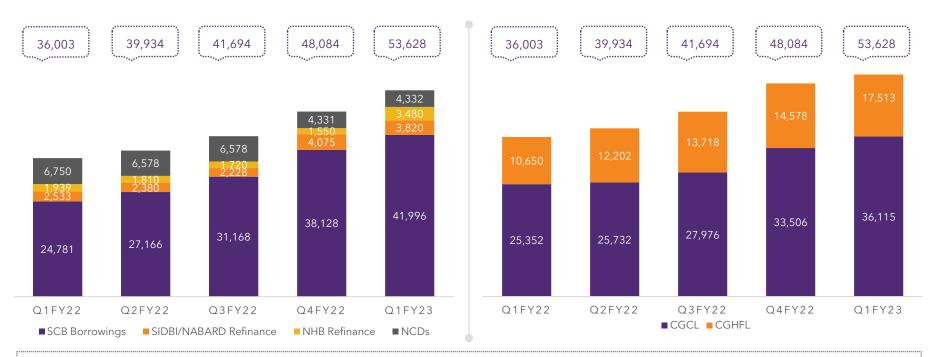
\* Deferred tax assets deducted from Networth before computing BVPS.



# Liabilities & Liquidity Position Update



#### **Liability Mix: Well Funded Balance Sheet**



We drew all our facilities sanctioned between Apr'22 to first week of Jul'22 to lock in the MCLR. While this would have entailed some negative carry, our cost of borrowings on these loans is now locked in.

CAPRIGLOBAL

18

## **Liquidity Position : Comfortable Liquidity Position**

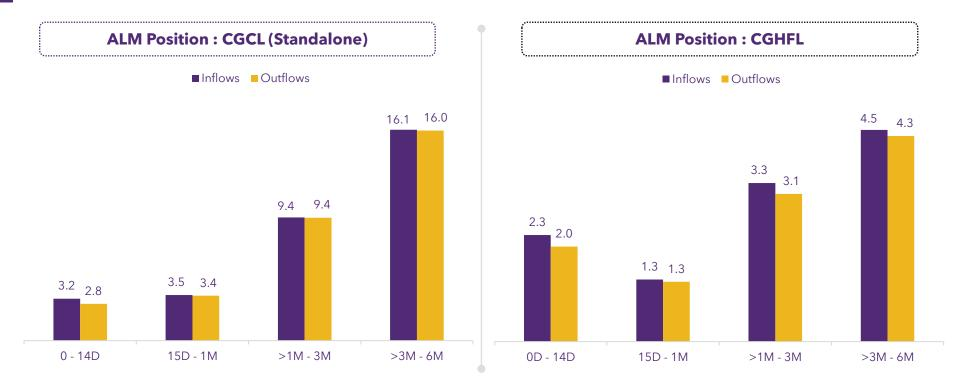
Particulars (INR Mn)	CGCL (Standalone)	CGHFL	Consolidated
Limits Sanctioned	51,018	23,463	74,481
Limits Availed	45,487	22,463	67,950
Un-Drawn	5,531	1,000	6,531
Repaid	9,236	4,962	14,198
Outstanding	36,251	17,501	53,752
Total no. of relationship maintained	19	13	
Limits Sanctioned in Q1FY23	4,650	2,500	7,150

o CGCL has active borrowing relationship with 19 Financial Institutions across PSU, Private Sector Banks, Foreign Banks, Mutual funds, Life Insurance companies and Public sector Financial Institutions.

## **Liquidity Position : Proactive Liability Management**

Particulars (INR Mn)	CGCL (Standalone)	CGHFL	Consolidated
Dues during Q1FY23	1,487	749	2,236
Payment made as per Schedule (A)	1,147	670	1,817
Prepayments made for the quarter (B)	340	79	419
Total repayments/prepayments (A+B)	1,487	749	2,236
Balance Payment for Q1FY23	0	0	0
Additional prepayments beyond Q1FY23 (C)	133	72	205
Total Repayments / Prepayments (A+B+C)	1,620	821	2,441

## **Asset-Liability Position : Well-Balanced for Short Term\***









# Asset Quality and Collection Efficiency



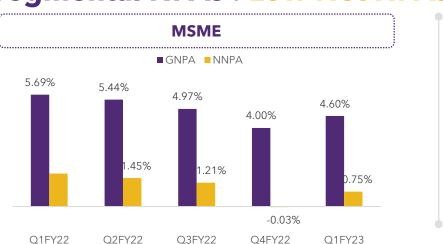
## **Asset Quality: To Remain A Key Focus Area**

INR Mn except stated

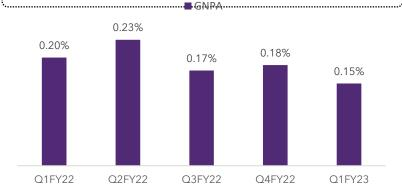
					II WIT WITT CACCEPT States
ECL Analysis As Per IndAS (INR Mn)	Q1FY23	Q4FY22	Q3FY22	Q2FY22	Q1FY22
Stage 1 & 2 - Gross	65,953	63,627	55,988	51,006	47,693
Stage 1 & 2 - ECL Provisions	1,260	1,325	944	918	828
Stage 1 & 2 - Net	64,693	62,303	55,044	50,089	46,865
Stage 1 & 2 - ECL Provisions %	1.91%	2.08%	1.69%	1.80%	1.74%
Stage 3 - Gross	1,840	1,562	1,724	1,715	1,702
Stage 3 - ECL Provisions	508	476	515	487	485
Stage 3 - Net (net of aggregate ECL prov.)	1,331	1,086	1,208	1,228	1,217
Stage 3 - ECL Provisions %	27.6%	30.5%	29.9%	28.4%	28.5%
Total ECL Provisions	1,769	1,801	1,459	1,404	1,312
Stage 3 % - Gross NPA	2.71%	2.40%	2.99%	3.25%	3.45%
Stage 3 % - Net NPA	0.11%	-0.38%	0.47%	0.61%	0.81%
Provision Coverage Ratio %	96.2%	115.3%	84.6%	81.9%	77.1%
Restructured Assets	2,053	2,161	2,287	2,312	2,038
Restructured Assets (%)	3.0%	3.3%	4.0%	4.4%	4.1%
Prov. on Restr. Assets	426	475	295	295	252
Prov. on Restr. Assets (%)	20.8%	22.0%	12.9%	12.8%	12.3%

- o Std. restructured assets: MSME Rs 1,649mn (5.2% of MSME AUM), Housing Rs 127mn (0.7% of Housing AUM), CF & IRL NIL,
- o Standard restructured assets Rs1,776mn (2.6% of AUM) in Q1FY23.

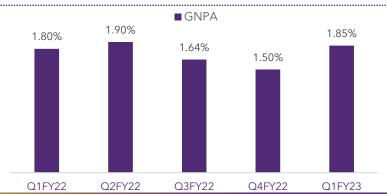
#### **Segmental NPAs: Low Net NPAs**



#### **Construction Finance (Net NPAs Negative)**









## **Collection Efficiency: High and Stable**



#### **Stable Collection Efficiency**

- Our overall collection efficiency has remained high and stable.
- The collection efficiency within retail segment is marginally lower than the overall collection efficiency.
- The collection efficiency within the wholesale segments of Indirect Lending and Construction Finance was close to or higher (Indirect Lending) than the overall collection efficiency.

#### Note:

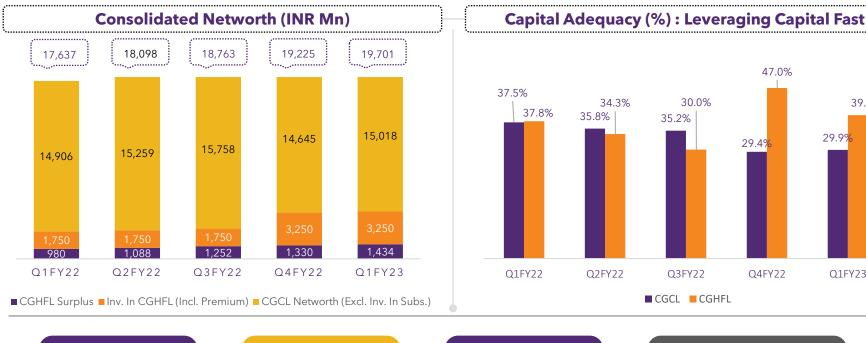
- o In-line with the reporting methodology being followed widely, we have shifted from reporting collection efficiency based on POS previously to one based on billing from Q3FY22.
- Collection Efficiency = (Total Collections excl. Foreclosures / Prepayments) / Total Billings for the Period \* 100



# **Capital Adequacy**



### Well Capitalized Balance Sheet: Aid to Expansion



Adequate cash position on balance sheet

Undrawn credit lines of INR 6.5 Bn

Comfortable liquidity position to support future growth

39.5%

29.9%

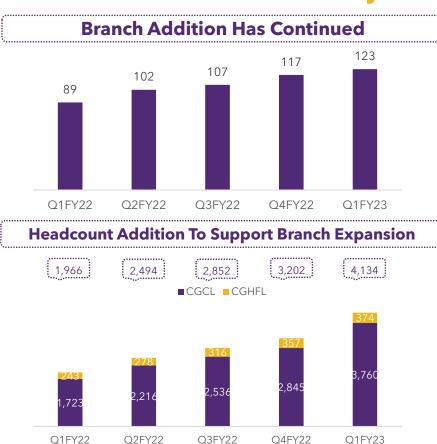
**Q1FY23** 



## **Network and Financials**



## **Network: Presence In Major Growth Centres**





## **CGCL Cons. Inc. Statement : Quarterly Comparison**

			-		
Particulars (INR Mn)	Q1FY23	Q1FY22	Y-o-Y (%)	Q4FY22	Q-o-Q (%)
Interest earned	2,361	1,875	25.9%	2,348	0.5%
Interest expended	1,021	771	32.4%	916	11.6%
Net interest income	1,339	1,104	21.4%	1,433	-6.5%
Non-interest income	409	124	231.1%	544	-24.8%
Core operating income	403	123		536	
Other income	6	1		8	
Total income	1,749	1,227	42.5%	1,977	-11.6%
Operating expenses	893	439	103.6%	851	4.9%
Employee cost	680	323	110.6%	570	19.3%
Other operating expenses	213	116	84.1%	281	-24.3%
Operating profit	856	789	8.5%	1,126	-24.0%
Total provisions	246	182	34.7%	571	-57.0%
ECL provisions	(32)	130		341	
Write-offs	277	53		230	
Profit before tax	610	606	0.6%	555	9.9%
Tax	149	147		137	
Implied tax rate	24.4%	24.2%		24.7%	
Profit after tax	461	459	0.3%	418	10.3%
EPS (diluted) (Rs.) (not annualised)	2.59	2.60		2.35	

## **CGCL Consolidated Balance Sheet: Quarterly Comparison\***

Particulars (INR Mn)	Q1FY23	Q1FY22	Y-o-Y (%)	Q4FY22	Q-o-Q (%)
Paid-up equity Reserves and surplus	351 19,350	351 17,286	0.3% 11.9%	351 18,873	0.1% 2.5%
Networth	19,701	17,637	11.7%	19,225	2.5%
Bank borrowings and refinance	49,296	29,253	68.5%	43,753	12.7%
NCDs	4,332	6,750	-35.8%	4,331	0.0%
Other liabilities and provisions	2,300	1,718	33.9%	4,219	-45.5%
Total shareholders' equity & liabilities	75,629	55,357	36.6%	71,528	5.7%
Cash and bank balances	4,912	1,094	349.0%	3,531	39.1%
Investments	3,226	5,668	-43.1%	3,775	-14.5%
Assets under financing activities	65,262	47,674	36.9%	62,708	4.1%
Other assets	2,229	921	142.1%	1,514	47.3%
Total assets	75,629	55,357	36.6%	71,528	5.7%



<sup>\*</sup> Q1FY23 and Q1FY22 balance sheets were not subject to audit review.

## **CGCL Consolidated Income Statement : Annual Comparison**

					-
Profit and Loss A/c (INR Mn)	FY18	FY19	FY20	FY21	FY22
Interest income	3,219	5,307	6,700	6,735	8,396
Interest expenses	967	2,071	2,828	2,887	3,308
Net interest income	2,252	3,236	3,872	3,848	5,087
Other income	210	586	433	636	1,231
Fees	195	558	399	626	1,103
Other income	15	27	34	11	128
Net income	2,462	3,822	4,305	4,484	6,319
Operating expenses	1,285	1,790	1,732	1,520	2,536
Employee expenses	813	1,175	1,188	994	1,746
Other expenses	471	614	544	526	790
Operating profit	1,178	2,032	2,573	2,964	3,783
Provisions	95	165	353	607	1,057
ECL provisions	69	99	299	545	618
Write-offs	26	67	54	62	439
Profit before tax	1,082	1,867	2,220	2,357	2,726
Taxes	433	510	607	588	676
Tax rate (%)	40.0%	27.3%	27.4%	24.9%	24.8%
Profit after tax	649	1,357	1,612	1,770	2,050
Earnings per share (Diluted) (Rs.)	3.7	7.7	9.2	10.0	11.6

PAT CAGR of 33% FY18-FY22

CAPRIGLOBAL

## **CGCL Consolidated Balance Sheet: Annual Comparison**

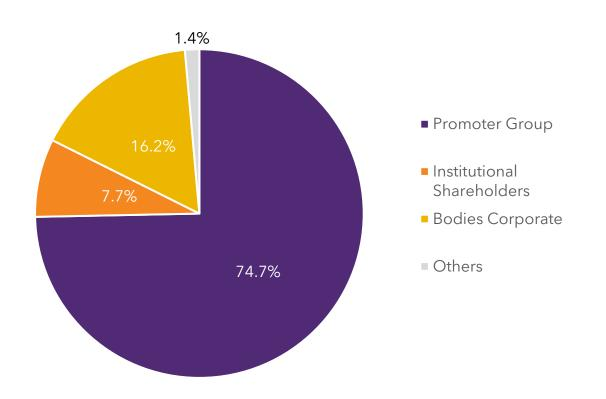
					•	
Balance Sheet (INR Mn)	FY18	FY19	FY20	FY21	FY22	
Liabilities						
Paid-up equity Reserves	350 12,166	350 13,477	350 15,042	351 16,822	351 18,873	,
Networth	12,517	13,827	15,392	17,173	19,225	Ample leverage room
Borrowings	15,661	27,687	28,366	37,689	48,084	to continue delivering robust growth.
Other liabilities	1,533	1,256	657	3,269	4,219	, TODUST GTOWNT.
Total liabilities	29,711	42,770	44,415	58,131	71,528	~2.4x growth ir balance sheet
Assets						in 4 years.
Cash and equivalents	624	1,691	742	2,242	3,531	
Investments	556	93	3,607	8,075	3,775	
Loans	27,974	40,222	39,288	46,863	62,708	~2.2x growth ir loan book in 4
Other assets	557	764	777	951	1,514	years.
Total assets	29,711	42,770	44,415	58,131	71,528	

## **CGCL Consolidated Earnings : Du Pont Analysis**

RoA Tree (%)	FY18	FY19	FY20	FY21	FY22
Interest income	13.0	14.6	15.4	13.1	13.0
Interest expenses	3.9	5.7	6.5	5.6	5.1
Net interest income	9.1	8.9	8.9	7.5	7.8
Other income	0.8	1.6	1.0	1.2	1.9
Fees	0.8	1.5	0.9	1.2	1.7
Other income	0.1	0.1	0.1	0.0	0.2
Net income	9.9	10.5	9.9	8.7	9.7
Operating expenses	5.2	4.9	4.0	3.0	<b>3.9</b> 2.7
Employee expenses	3.3	3.2	2.7	1.9	2.7
Other expenses	1.9	1.7	1.2	1.0	1.2
Operating profit	4.8	5.6	5.9	5.8	5.8
Provisions	0.4	0.5	0.8	1.2	1.6
ECL provisions	0.3	0.3	0.7	1.1	1.0
Write-offs	0.1	0.2	0.1	0.1	0.7
Profit before tax	4.4	5.2	5.1	4.6	4.2
Taxes	1.7	1.4	1.4	1.1	1.0
Profit after tax (RoA)	2.6	3.7	3.7	3.5	3.2

RoAs averaged 3.3% FY18-FY22.

## **Shareholding**



- Market capitalization : Rs123bn | US\$ 1.5bn
- Cons. Networth
   (Q1FY23): Rs19.7bn
- Paid-up Equity: Rs351.5mn
- o **FV**: Rs2
- Dividend Per Share (FY22): Rs0.50





# Leadership



#### **Board of Directors & Strong Corporate Governance**



Rajesh Sharma, Managing Director Founder & Promoter with over 2.5 decades of experience, Chartered Accountant



**Ajit Sharan, Independent Director** IAS - Batch 1979 with over 3 decades of experience in varied aspects of public administration



Beni Prasad Rauka, Independent
Director
Group CFO- Advanced Enzyme





Bhagyam Ramani, Independent Director

Ex- GM and Director of General Insurance Corporation; 3+ decades of experience, MA (Economics Hons.)



Desh Raj Dogra, Independent Director

EX- CEO and MD of CARE ratings with over 4 decades of experience in financial sector and credit administration



Mukesh Kacker, Independent Director

EX- IAS Officer, Jt. Secy (GOI) with over 3 decades of experience, MA (Public Policy). MA (Political Science)

## Corporate Governance Philosophy

- Good Board Practices
- Control Environment
- Transparent Disclosure
- Well-defined shareholder right
- Board Commitment
- Employee Empowerment
- Equitable treatment to all the stakeholders

#### **Stable Leadership Team**

#### **Urban Retail**



Amar Rajpurohit (Business Head - MSME & Home Loan) Ex-AU Financiers, Gruh Finance, DHFL with over 17 years of work experience, B.A., LLB

Vintage with CGCL: 4Y



Ravish Gupta (Business Head -Gold Loans) Ex-IIFL Finance, GE Money, HDFC Bank with 20 years of work experience, BCA., MDP (IIM-K, IIM-B)

Vintage with CGCL: <1Y



Bhavesh Prajapati (Head - Credit, Risk & Policy) Ex-Aadhar Housing Finance, IDFC Ltd, DHFL with over 20 years of experience; MBA- ICFAI Vintage with CGCL: 3Y 10M



**Hemant Dave (Head - Operations)** Ex - Kotak Mahindra Bank, A. F. Ferguson with over 23 years of experience, CA;

Vintage with CGCL: 9Y



Prasanna Kumar Singh (Group Collections Head) Ex-Bajaj Finance and PNB Housing with over two decades' experience; LLB, MBA Vintage with CGCL: 1Y

#### **Urban Retail**



Bhupinder Singh (Head - Legal Litigation) More than a decade experience with various NBFCs in providing legal advice Vintage with CGCL: 2Y 10M

#### **Construction Finance**



Bhaskarla Kesav Kumar (Associate Director - Monitoring) Ex AGM and Unit Head of Corporate Relationships with SBI Vintage with CGCL: 7Y 4M



Vijay Kumar Gattani (Sr. VP -Credit) Ex-ICICI Bank, Head of Credit & Policy-ICICI HFC with over 15 years of experience, CA Vintage with CGCL: 6Y 8M.

#### Technology



Rahul Agarwal (Chief Technology Officer) Ex-Policy Bazaar, Lava International, IndiaHomes.com with over 17 years of exp., M. Tech (IIT-D) Vintage with CGCL: <1Y

#### **Corporate Functions**



Ashok Agarwal (Associate Director - Accounts, Legal & Compliance)
Previously practicing CA with over 26 years of experience, CA and CS
Vintage with CGCL: 14Y 4M



Suresh Gattani (Associate Director - Finance) Ex-Aditya Birla, two decades plus experience in accounts, finance, taxation and corporate planning
Vintage with CGCL: 16Y



Vinay Surana (Head - Treasury) Ex-Founding Member, Axis Bank debt syndication with over 15 years of experience, CA

Vintage with CGCL: 13Y 10M.



Yashesh Bhatt (VP - Compliance & Secretarial, CS) Previously associated with L&T Fin. Serv., Tata Hsg, M&M, RIL; 15 years of work exp; CS, LLB, MFM-JBIMS
Vintage with CGCL: <1Y

#### **Accolades**







Building and Sustaing High-Trust, High-Performance Culture™





## Thank you

For further information, please contact:

Ravikant Bhat <u>ravikant.bhat@capriglobal.in</u> T: +91 72089 52880

Sheetal Khanduja sheetal@GoIndiaAdvisors.com M:+91 97693 64166 Rajat Gupta <u>rajat@GoIndiaAdvisors.com</u> M: +91 99718 97739

