

GMM/SEC/2023-24/82 February 1, 2024

To,

BSE Limited National Stock Exchange of India Limited Scrip Code: 505255 Symbol: GMMPFAUDLR

Sub.: Investor presentation on the Unaudited Standalone and Consolidated Financial Statements of GMM Pfaudler Limited ("the Company") for the quarter and nine months ended December 31, 2023

Dear Sir/ Ma'am,

Pursuant to the SEBI (Listing Obligations and Disclosure Requirements) Regulations, 2015, please find enclosed herewith the Investor presentation on the Unaudited Standalone and Consolidated Financial Statements of the Company for the quarter and nine months ended December 31, 2023.

Kindly take the same on record.

Thanking you.

Yours faithfully,

For **GMM Pfaudler Ltd**

Mittal Mehta Company Secretary & Compliance Officer FCS No.: 7848

Encl: as above

GMM Pfaudler Ltd.

Corporate Office: 902 VIOS Tower, New Cuffe Parade, Sewri-Chembur Rd, Mumbai 400037 Registered Office & Works: Vithal Udyognagar, Anand - Sojitra Road, Karamsad - 388325 O: +91 22 6650 3900 | F: +91 2692 661888 | CIN: L29199GJ1962PLC001171 W: www.gmmpfaudler.com | E: sales@gmmpfaudler.com

















We Adapt.
We move forward.

Earnings Presentation Q3 FY24

February 2024

in





Disclaimer

This presentation has been prepared by GMM Pfaudler Limited (the "Company") and forms a part of its intellectual property which is solely for the purposes of your general information and shall not be taken away, distributed, reproduced, or redistributed or passed on, directly or indirectly, to any other person or entity (whether within or outside your organization or firm) or published or disseminated in whole or in part, for any purpose by recipients directly or indirectly to any other person or entity. By accessing this presentation, you are agreeing to be bound by the trailing restrictions and to maintain absolute confidentiality regarding the information disclosed in these materials. The Company may alter, modify or otherwise change in any manner the contents of this presentation, without obligation to notify any persons of such change or changes.

You agree and understand that certain contents of this presentation are only indicative and not absolute, and the Company is not bound them. For example, this presentation may contain certain forward-looking statements within the meaning of applicable securities law and regulations. These statements include descriptions regarding the intent, belief or current expectations of the Company or its directors and officers with respect to the results of operations and financial condition of the Company. Such forward-looking statements are not guarantees of future performance and involve risks and uncertainties, and actual results may differ from those in such forward-looking statements as a result of various factors and assumptions which the Company believes to be reasonable in light of its operating experience in recent years. Many factors could cause the actual results, performances, or achievements of the Company to be materially different from any future results, performances, or achievements. Significant factors that could make a difference to the Company's operations include domestic and international economic conditions, changes in government regulations, tax regime and other statutes. The Company does not undertake to revise any forward-looking statement that may be made from time to time by or on behalf of the Company.

This presentation may contain certain supplemental measures of performance and liquidity that are not required by or presented in accordance with Indian GAAP, and should not be considered an alternative to profit, operating revenue or any other performance measures derived in accordance with Indian GAAP or an alternative to cash flow from operations as a measure of our liquidity.

In no event shall GMM Pfaudler Limited or its directors or management, be responsible to any person or entity for any loss or damage, whether direct, incidental, consequential or otherwise, arising out of access or use or dissemination of information contained in this presentation, including, but not limited to, loss of profits.

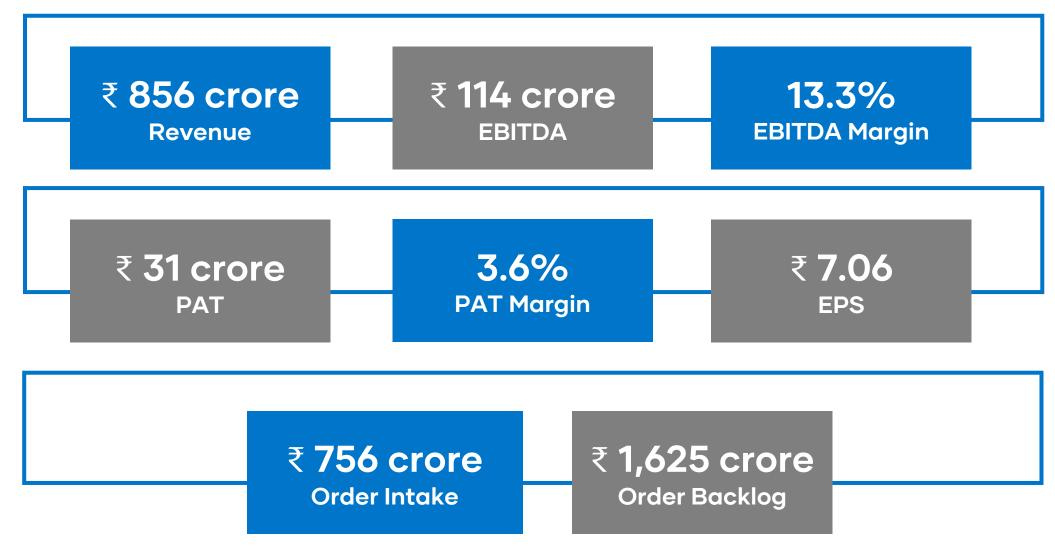
No representation, warranty, guarantee or undertaking (express or implied) is made as to, and no reliance should be placed on, the accuracy, completeness or correctness of any information, including any projections, estimates, targets and opinions, contained herein, and no liability whatsoever is accepted as to any errors, omissions or misstatements contained herein and, accordingly, none of the Company, its advisors and representative and any of its or their affiliates, officers, directors, employees or agents, and anyone acting on behalf of such persons accepts any responsibility or liability (in negligence or otherwise) whatsoever arising directly or indirectly from this presentation or its contents or otherwise arising in connection therewith.

This presentation is for general information purposes only, without regard to any specific objectives, financial situations or informational needs of any particular person. Readers must make their own assessment of the relevance, accuracy and adequacy of the information contained in this presentation and must make such independent investigation as they may consider necessary or appropriate for such purpose. Any opinions expressed in this presentation are subject to change without notice and past performance is not indicative of future results. By attending this presentation, you acknowledge that you will be solely responsible for your own assessment of the market and the market position of the Company and that you will conduct your own analysis and be solely responsible for forming your own view of the potential future performance of the Company's business.

No person is authorized to give any information or to make any representation not contained in or inconsistent with this presentation. If given or made, such information or presentation must not be relied upon as having been authorized by any person. This presentation is not for publication or distribution or release in any country where such distribution may lead to a breach of any law or regulatory requirement. The information contained herein does not constitute or form part of an offer or solicitation of an offer to purchase or subscribe for securities for sale. No part of this presentation should form the basis of or be relied upon in connection with any investment decision or any contract or commitment to purchase or subscribe for any securities. The distribution of this presentation in certain jurisdictions may be restricted by law and persons into whose possession this presentation comes should inform themselves about and observe any such restrictions. By accessing this presentation, you represent you are permissible under the laws of your jurisdiction to receive this presentation. This presentation is not intended to be a prospectus, under applicable laws in India (including the Companies Act, 2013) or an offer document under the Securities and Exchange Board of India (Issue of Capital and Disclosure Requirements) Regulations, 2009 as amended.

This disclaimer clause and any claims arising out of the use of the information from this presentation shall be governed by the laws of India and only the courts in Mumbai, and no other courts, shall have jurisdiction over the same. By accessing this presentation, the reader accepts this.

Snapshot - Q3 FY24





Highlights

Business

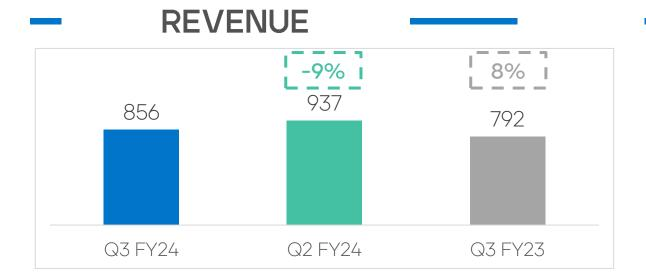
- Revenue stable across both International and India businesses
- Order intake improved by 21% Q-o-Q driven by Non-glasslined Technologies and Services
- Profitability in the International business remains stable, however, India margins under pressure
- Opportunity pipeline across business platforms gaining momentum
- Cost reduction measures continue across geographies

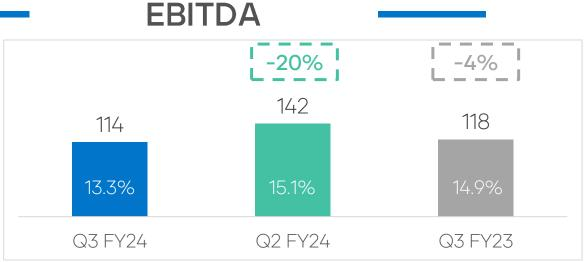
Corporate

- Patel family purchased 1.0% stake in GMM Pfaudler from DBAG through off market inter-se transfer between promoters at ₹1,700 per share. Patel family is now the largest shareholder with 25.18% stake in the Company
- Acquisition completed for MixPro, Canada in December 2023



Consolidated Results - Q3 FY24





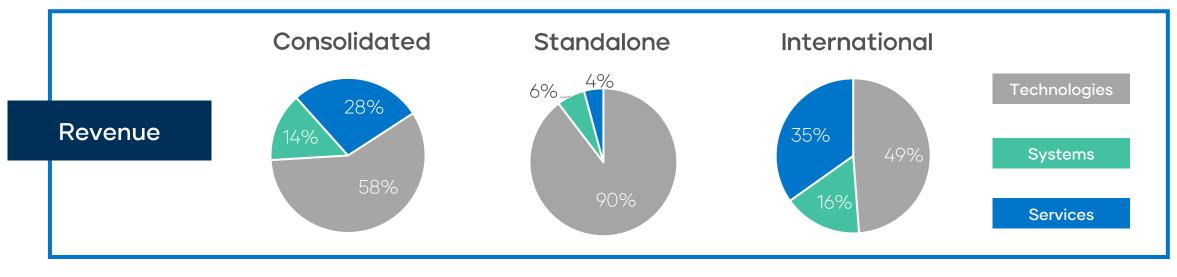


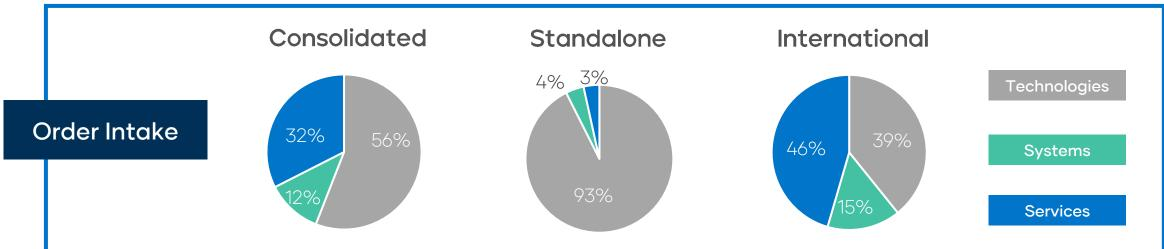




Figures in ₹ crore

Segmental Overview - Q3 FY24



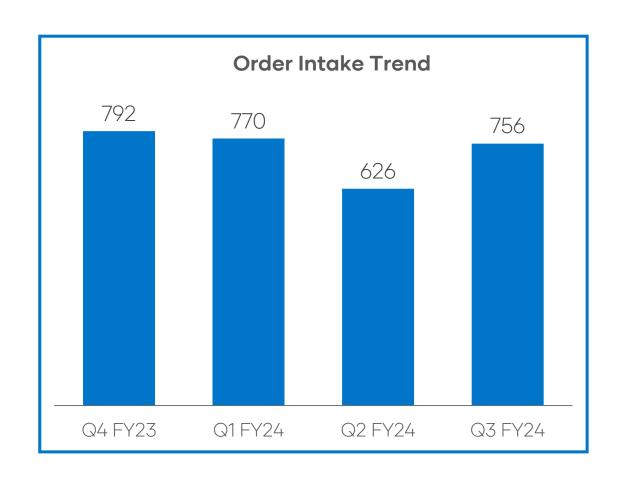


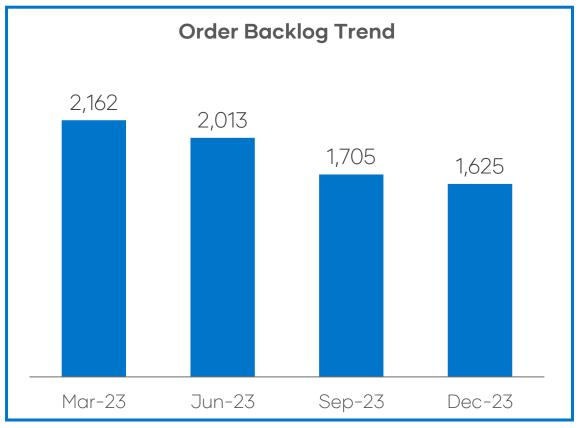
^{*}Note: Standalone and International breakdown excluded inter-company eliminations



Order Intake and Backlog Trend

Figures in ₹ crore

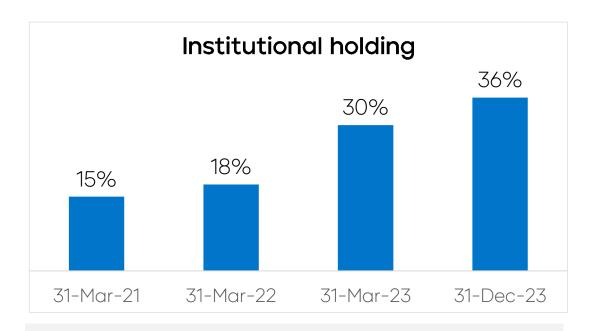






Shareholder Summary

Figures in % terms



Diversified Investor Base

Top 10 institutional investors hold 27.1% shares as on December 31, 2023

Investor Category	December 31, 2023	September 30, 2023
Foreign Portfolio Investors	22.58	26.49
Mutual Funds	9.41	9.66
Alternate Investments Funds	2.49	2.09
Insurance Companies/ Banks/ Fis	0.91	0.83
IEPF	0.39	0.40
Public	39.04	35.35
Total Public Shareholding (A)	74.82	74.82
Patel Group (Indian Promoter)	25.18	24.18
Pfaudler Inc. (Foreign Promoter)	0.00	1.00
Total Promoter Shareholding (B)	25.18	25.18
Total Shareholding (A) + (B)	100.00	100.00



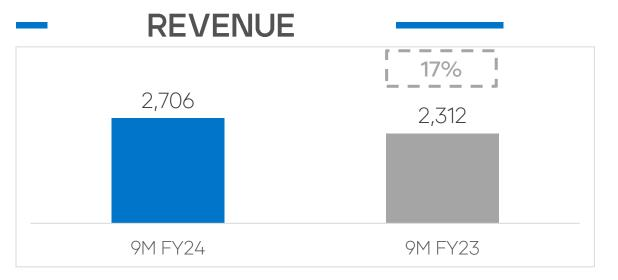
Annexures

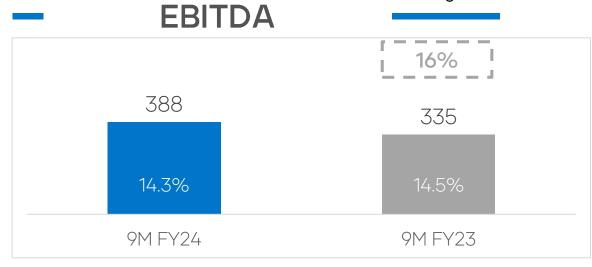


Consolidated Results

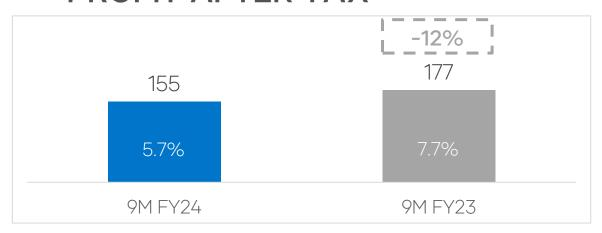


Consolidated Results - 9M FY24

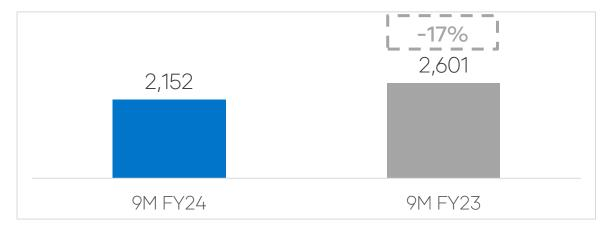








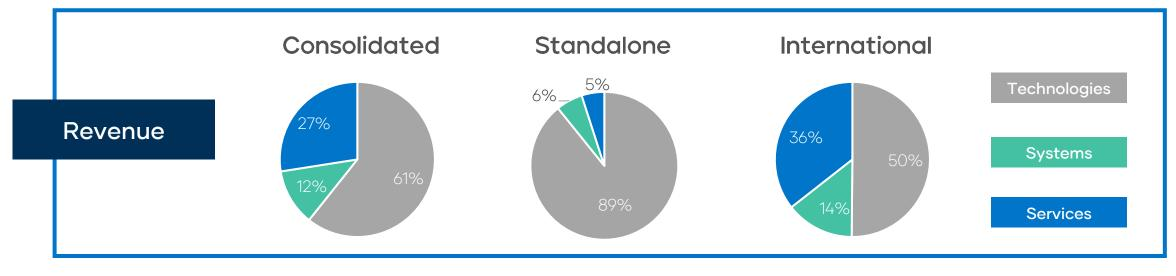
ORDER INTAKE

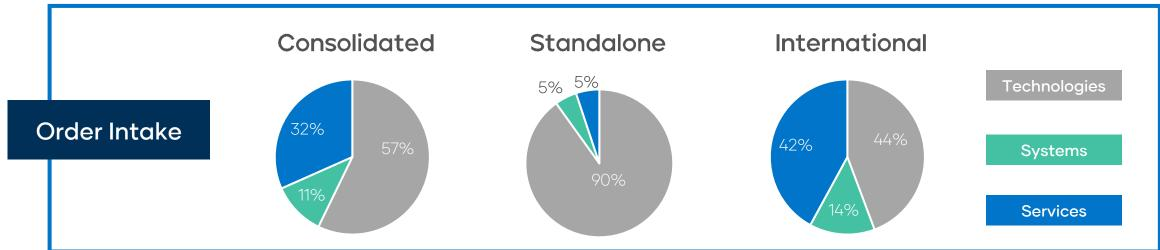




Figures in ₹ crore

Segmental Overview - 9M FY24





^{*}Note: Standalone and International breakdown excluded inter-company eliminations



Quarterly Consolidated Financial Performance

Figures in ₹ crore

Q3 FY24	Q2 FY24	Q-O-Q	Q3 FY23	Y-O-Y
856	937	-9%	792	8%
349	402	-13%	312	12%
393	393	0%	362	9%
742	795	-7%	674	10%
114	142	-20%	118	-4%
13.3%	15.1%	(185) bps	14.9%	(164) bps
-8	9	NA	-11	-29%
33	32	1%	30	8%
23	22	7%	21	10%
50	97	-48%	56	-10%
0	0	NA	22	-100%
50	97	-48%	35	45%
20	26	-25%	16	22%
31	70	-56%	19	65%
3.6%	7.5%	(391) bps	2.4%	124 bps
1	-1	NA	56	-97%
32	70	-54%	75	-57%
7.1	15.8	-55%	4.2	70%
	856 349 393 742 114 13.3% -8 33 23 50 0 50 20 31 3.6% 1 32	856 937 349 402 393 393 742 795 114 142 13.3% 15.1% -8 9 33 32 23 22 50 97 0 0 50 97 20 26 31 70 3.6% 7.5% 1 -1 32 70	856 937 -9% 349 402 -13% 393 393 0% 742 795 -7% 114 142 -20% 133% 15.1% (185) bps -8 9 NA 33 32 1% 23 22 7% 50 97 -48% 0 0 NA 50 97 -48% 20 26 -25% 31 70 -56% 3.6% 7.5% (391) bps 1 -1 NA 32 70 -54%	856 937 -9% 792 349 402 -13% 312 393 393 0% 362 742 795 -7% 674 114 142 -20% 118 13.3% 15.1% (185) bps 14.9% -8 9 NA -11 33 32 1% 30 23 22 7% 21 50 97 -48% 56 0 0 NA 22 50 97 -48% 35 20 26 -25% 16 31 70 -56% 19 3.6% 7.5% (391) bps 2.4% 1 -1 NA 56 32 70 -54% 75

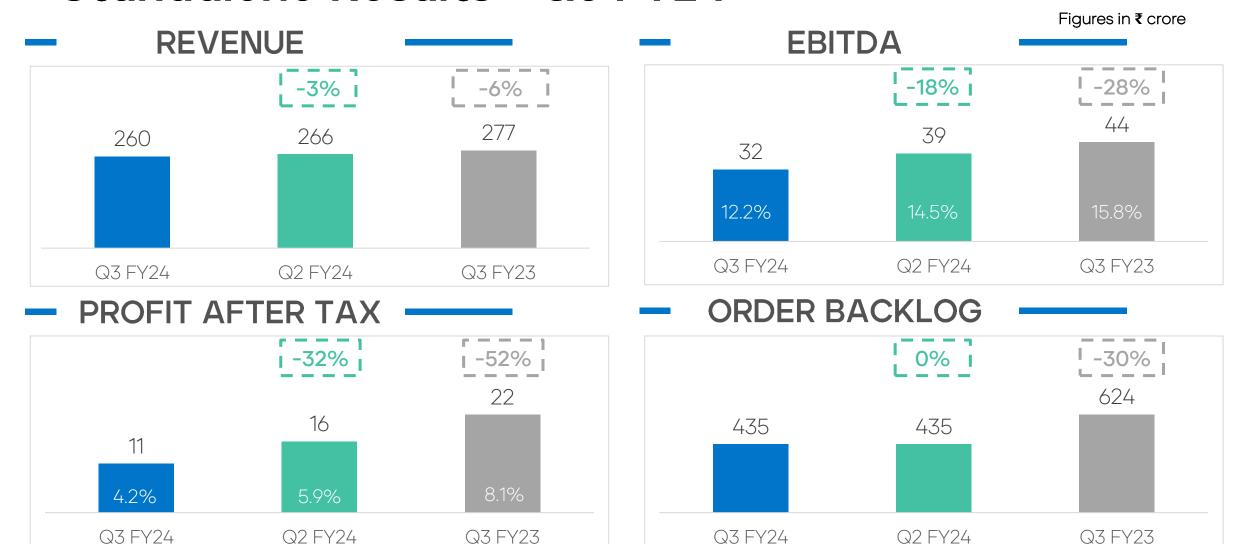
Margin and growth percentages are calculated on absolute figures. Amounts are rounded off to crore and subject to casting. NA is Not Applicable



Standalone Results

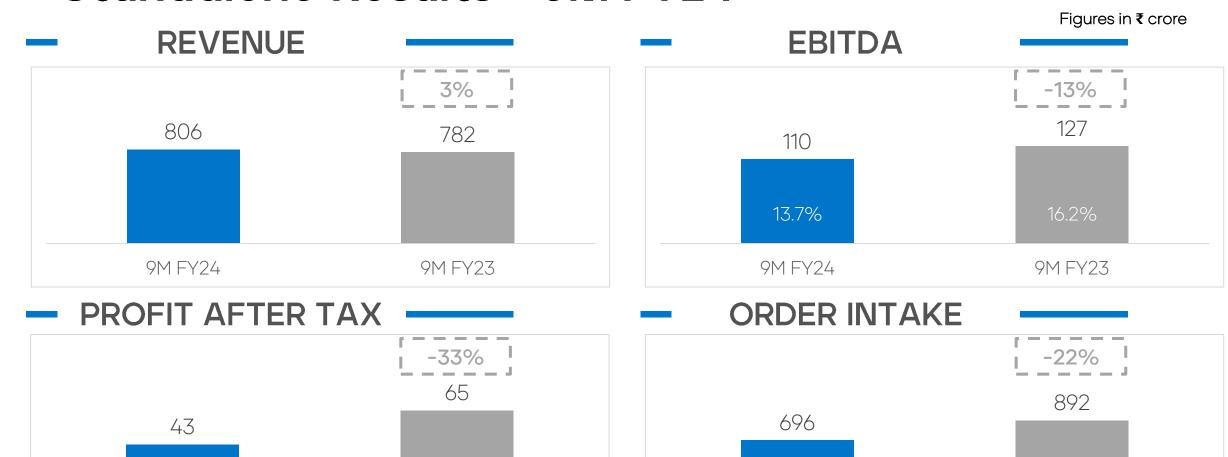


Standalone Results - Q3 FY24





Standalone Results - 9M FY24



9M FY24



9M FY23

9M FY23

5.4%

9M FY24

Quarterly Standalone Financial Performance

Figures in ₹ crore

Particulars	Q3 FY24	Q2 FY24	Q-O-Q	Q3 FY23	Y-O-Y	
Operational Income	260	266	-3%	277	-6%	
Material Cost	140	135	4%	139	1%	
Other Costs	88	93	-5%	94	-6%	
Total Operating Expenses	228	228	0%	233	-2%	
EBITDA	32	39	-18%	44	-28%	
EBITDA Margin (%)	12.2%	14.5%	(233) bps	15.8%	(362) bps	
Other Income	1	0	NA	3	-55%	
Depreciation	9	10	-10%	9	-4%	
Interest	10	9	15%	9	12%	
Profit before tax	14	20	-30%	28	-50%	
Tax	3	5	-26%	6	-42%	
Profit after tax	11	16	-32%	22	-52%	
PAT Margin (%)	4.2%	5.9%	(177) bps	8.1%	(396) Bps	
Other Comprehensive Income	0	0	50%	0	NA	
Total Comprehensive Income	11	16	-31%	22	-51%	
Basic EPS (₹)	2.4	3.5	-32%	5.0	-52%	

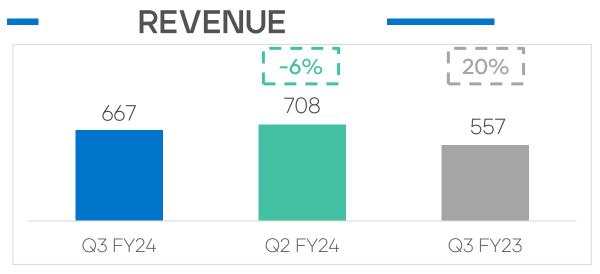
Margin and growth percentages are calculated on absolute figures. Amounts are rounded off to crore and subject to casting. NA is Not Applicable

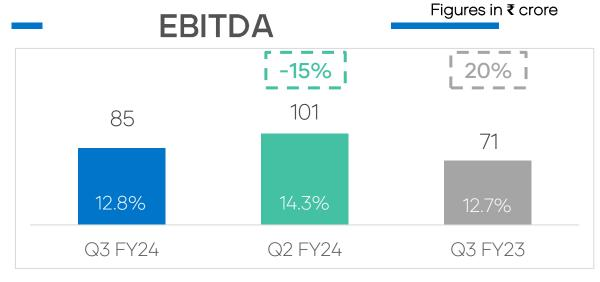


International Results



International* Results - Q3 FY24

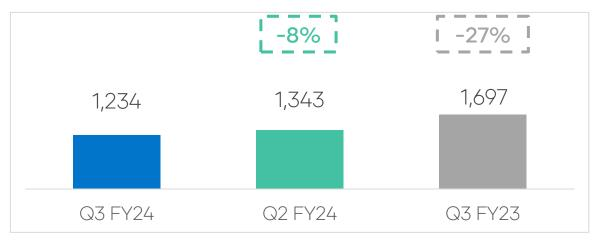




PROFIT AFTER TAX



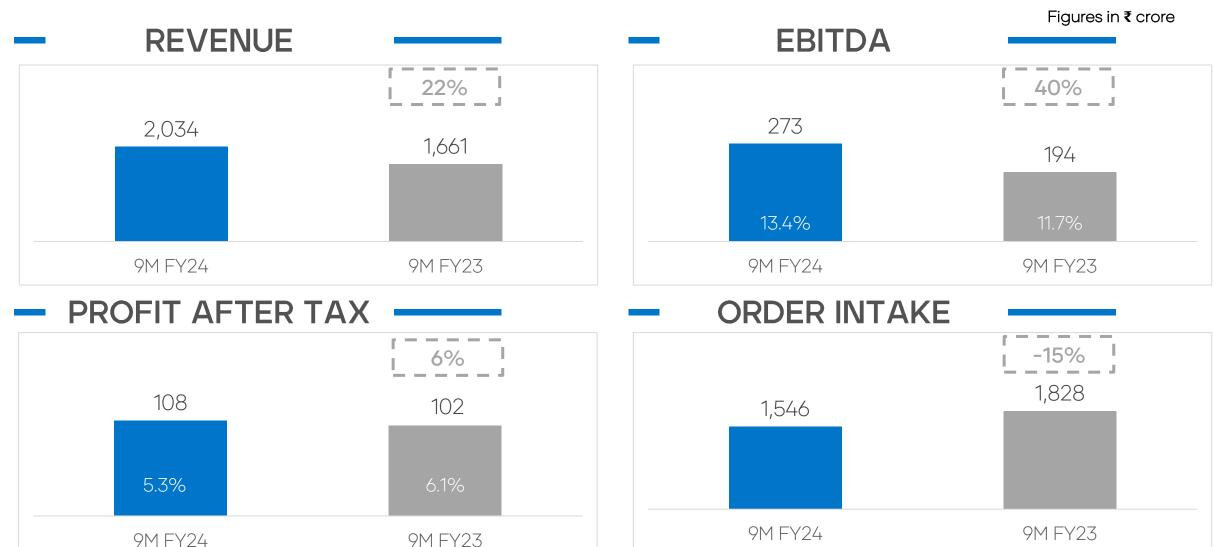






^{*} Includes Mavag & PFI, Excluding inter-company eliminations.

International* Results - 9M FY24





Thank You

Investor Relations Contact

Priyanka Daga GMM Pfaudler Limited

T: +91 22 6650 3900

E: investorrelations@gmmpfaudler.com

Anuj Sonpal Valorem Advisors

T: +91 22 4903 9500

E: gmmpfaudler@valoremadvisors.com

