





SYNTEX LTD

Investor Presentation – November 2015







#### Safe Harbour

BANSWARA

This presentation and the accompanying slides (the "Presentation"), which have been prepared by Banswara Syntex Limited (the "Company"), have been prepared solely for information purposes and do not constitute any offer, recommendation or invitation to purchase or subscribe for any securities, and shall not form the basis or be relied on in connection with any contract or binding commitment whatsoever. No offering of securities of the Company will be made except by means of a statutory offering document containing detailed information about the Company.

This Presentation has been prepared by the Company based on information and data which the Company considers reliable, but the Company makes no representation or warranty, express or implied, whatsoever, and no reliance shall be placed on, the truth, accuracy, completeness, fairness and reasonableness of the contents of this Presentation. This Presentation may not be all inclusive and may not contain all of the information that you may consider material. Any liability in respect of the contents of, or any omission from, this Presentation is expressly excluded.

This presentation contains certain forward looking statements concerning the Company's future business prospects and business profitability, which are subject to a number of risks and uncertainties and the actual results could materially differ from those in such forward looking statements. The risks and uncertainties relating to these statements include, but are not limited to, risks and uncertainties regarding fluctuations in earnings, our ability to manage growth, competition (both domestic and international), economic growth in India and abroad, ability to attract and retain highly skilled professionals, time and cost over runs on contracts, our ability to manage our international operations, government policies and actions regulations, interest and other fiscal costs generally prevailing in the economy. The company does not undertake to make any announcement in case any of these forward looking statements become materially incorrect in future or update any forward looking statements made from time to time by or on behalf of the company.

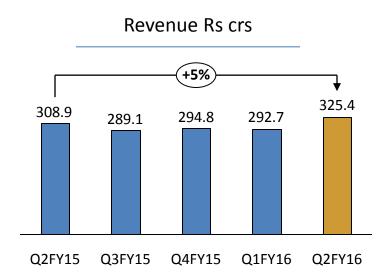


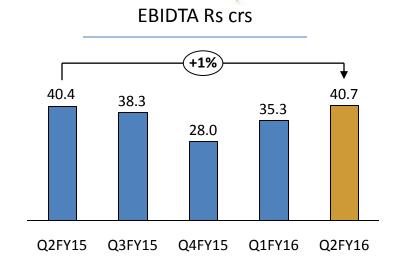


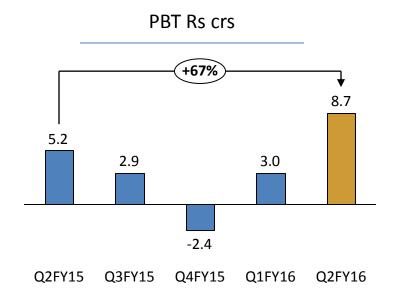
Q2 FY16 Result Highlight

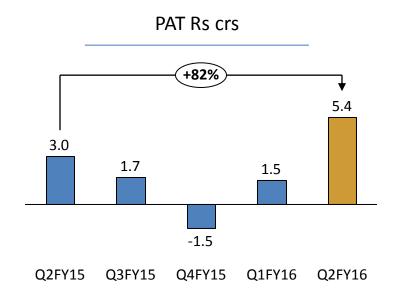
## Strong Sequential Recovery Underway - Consolidated











#### Q2 FY16 Results Highlights

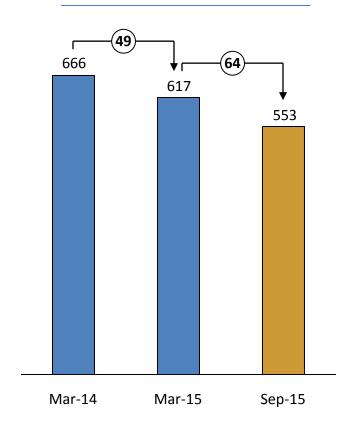
BANSWARA

- Revenue growth of 1% to Rs. 325 crores
  - Revenues loss form Coach logo business and dissolving of Carreman JV impacting sales
- Better realisations from Garmenting and Fabrics business led to improvements in Gross Margins
- EBITDA grew by 8% to Rs. 40.7 crores
  - EBITDA margin expanded by 80bps to 12.5%
- Finance expense lower by 8% to Rs. 19 crores
  - Net Debt reduction of Rs. 64 crores to Rs. 553 crores
- PAT grew by 83% to Rs. 5.4 crores
- Focus on retail Garmenting and Fabric to future drive growth
- Good initial break thorugh in market like Japan which can be leveraged going forward using Banswara's Product Differentiation and Cost Innovation Strategy
- Company has made additional investment worth of Rs. 1 crore during the quarter in Treves Banswara Private Ltd. And now the total investment is Rs. 3.6 crore

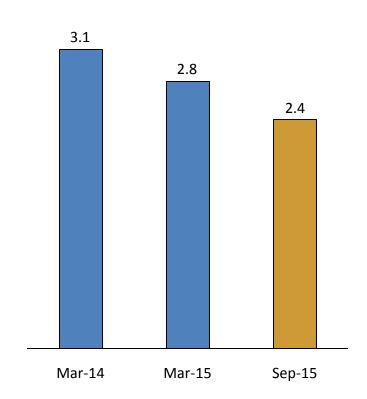
## Debt Repayment on Schedule



Net Debt Rs. crs



Debt:Equity Ratio



# Consolidated Q2 & H1 FY16 P&L Highlights

0	BANSWARA
-	DANSWARA

Rs Crs	Q2 FY16	Q2 FY15	Y-o-Y	H1 FY16	H1 FY15	Y-o-Y
Total Operating Income	325.4	321.5	1%	618.1	621.3	-1%
Raw materials	158.4	159.6		299.5	312.6	
Employee Exp	50.9	47.8		96.7	90.6	
Other Expenses	75.3	76.4		145.8	141.9	
EBIDTA	40.7	37.7	8%	76.1	76.1	-
Margin %	13%	12%		12%	12%	
Other Income	2.1	4.6		5.2	8.9	
Depreciation	15.2	16.6		30.1	30.7	
Finance Cost	19.0	20.5		39.6	40.5	
PBT	8.7	5.2	67%	11.6	13.7	-15%
Tax	3.3	2.2		4.7	5.9	
PAT	5.4	3.0	83%	6.9	7.8	-11%
PAT Margin	2%	1%		1%	1%	





About Banswara Syntex Ltd

## Business Snapshot





**Revenue Growth** 10% CAGR over last 5 years



Vertically **Integrated Textile Solutions Company** 

Exports to more than 60 countries



**Production** Facilities at Daman, Surat & Banswara

Reputed Domestic and International Clients



Tie-up with International designers



Rs. 426 Crore CAPEX in the last 5 years







J.V. with "Treves SA" of France for Automotive textile





**Featured Products**  Automotive, Technical & Fireretardant Fabric



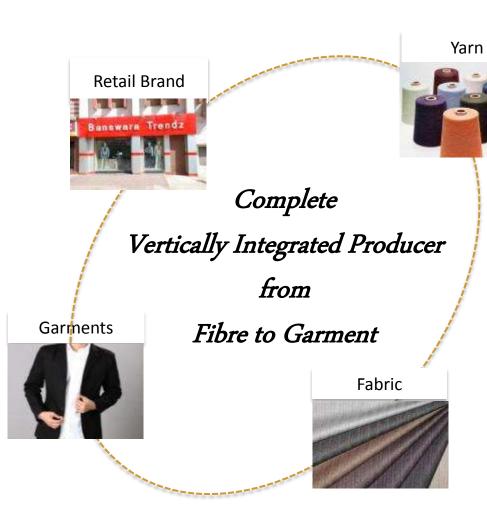
Experienced and **Professional** Management

Quality **Assurance** 



#### Vertically Integrated Textile Solutions Company





#### Yarn

- Produces blends of viscose staple fibre, polyester staple fibre, acrylic staple fibre, lycra, cotton, linen and wool
- Production Capacity 35,460 tons pa
  - 33,300 tons polyester blended dyed yarns
  - o 2,160 tons wool mix yarn

#### **Fabrics**

- Produce Hi-Quality Hi- Performance Textile wear finished fabric
- Manufactures 3 mn mts p.m. of suiting fabric for Domestic & Exports Markets

#### **Garments**

- Garmenting Units: Daman & SEZ Surat
- Specialise in Trousers , Jackets & Waist Coat production
- Manufacturing Capacity pcs/ month
  - o Trousers & Suiting's 3,45,000
  - o Jackets & Waist Coats 38,000

#### **Power Generation**

2 Thermal Power Plants with capacity of 33 MW

## Evolution – Complete Textile Vertical



- Incorporated as a Joint Sector Co. with RIICO Ltd.
- Started Yarn production with 12,500 spindles
- Started production of Readymade Garments

- Started first unit of 18 MW captive thermal power plant
- Take over of manpower from Banswara Fabric Ltd

- 2<sup>nd</sup> unit of 15 MW thermal power plant
- Started wool & wool mixed fabrics brand "SaintX" - for formal wear
- Bought the complete stake in Carreman JV after increasing its skate to 80% in 2012

1976 2004 2007 2011 2015

 Started cloth Weaving under brand BANTEX

1993

 Amalgamation of Banswara Textile Mills Ltd. (BTM), an associate firm engaged in fabric finishing activity

2005

Entered into a 50:50
 JV with Carreman,
 France

 Started production of Made-up's and Worsted Spinning

2008

- Started Jacquard Weaving
- Started a World
   Class Laboratory
- Entered into
   Joint Venture
   with French
   Company
   "Treves SA" for
   Automotive
   Textiles

2012

#### Leadership Team





- Masters degree in Textiles from Leeds University, UK
- 52 years experience in Textile Industry
- On the board of four other companies
- Held the positions of Chairman of RTMA and SRTEPC
- **Ex-President of Indian Spinners Association**

#### Mr. Ravindra Kumar Toshniwal - Managing Director

B.Tech (Chem.) from IIT, Mumbai

3

- Undertaken OPM Course of Harvard University, USA
- 25 years of experience in Textile Industry
- Responsible for the overall activities of the company with an emphasis on export of fabrics

#### Mr Rakesh Mehra - Vice Chairman

- Chartered Accountant from ICAI
- 29 years experience in Textile Industry
- Responsible for the entire commercial and financial activities with an emphasis on yarn Export and Automotive Fabric Business
- Holds the position of Chairman of SRTEPC

#### 4 Mr. Shaleen Toshniwal – Joint Managing Director

- Business Management from Bentley College, USA
- Over 11 Years of experience in Textile Industry
- Responsible for Readymade Garment business of the Company

BANSWARA

#### Board of Directors



Mr. R. L Toshniwal

Chairman

Mr. Rakesh Mehra

Vice-Chairman

Mr. Ravindra Kumar Toshniwal

**Managing Director** 

Mr. Shaleen Toshniwal

Joint Managing Director

Mr. Parduman Kumar

Independent Director

Mr. D P Garg

*Independent Director* 

Dr. S B Agarwal

*Independent Director* 

Mr. Vijay Kumar Agarwal

*Independent Director* 

Mr. Kamal Kishore Kacholia

*Independent Director* 

Mr. Vijay Mehta

**Independent Director** 

Mr. A N Jariwala

*Independent Director* 

Dr. Vaijayanti Pandit

**Independent Director** 

Mr. Arun Agarwal

**Additional Director** 

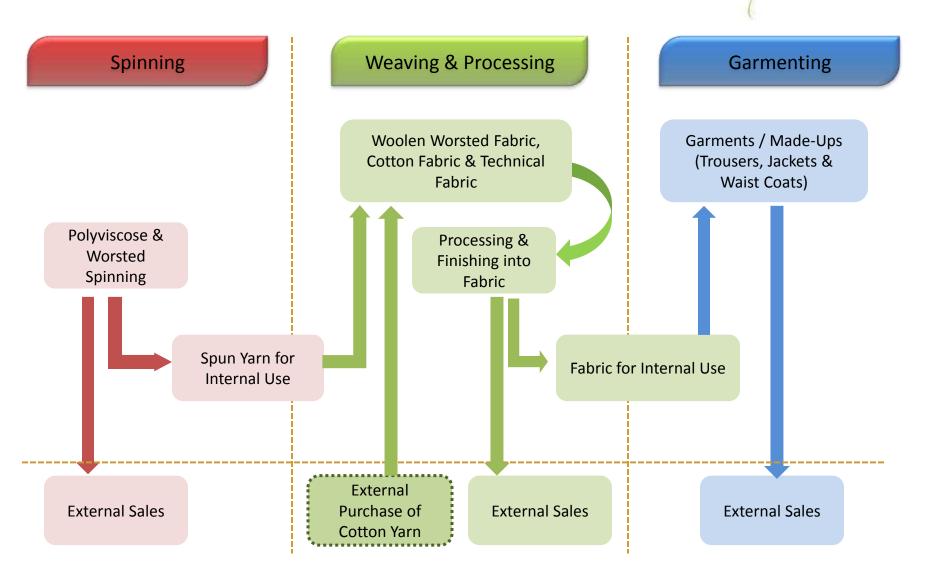




Business Overview

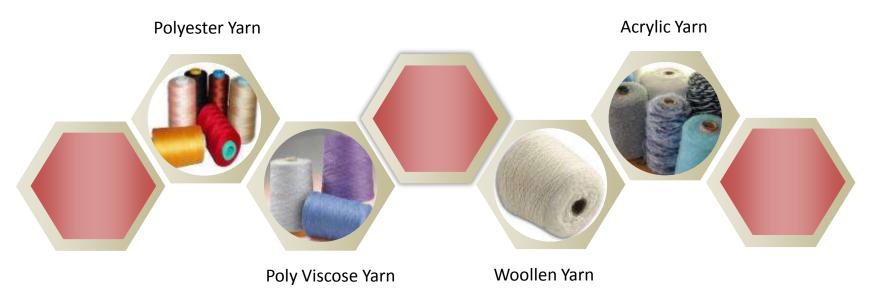
#### Business Model (Process)





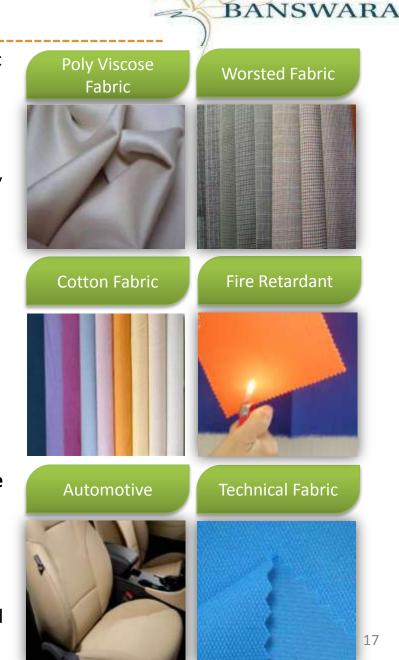
#### Yarn

- BANSWARA
- One of the largest single-mill setups producing spun fibre-dyed yarns in Asia
- Specialties include :
  - P/V Dyed Yarn Rigid and Lycra, 100% Acrylic Yarn, Worsted Yarn with blends like P/W and P/W/Lycra
  - Specialty Yarn Grindle and Slub in Dyed form
- ▶ 90% of production consists of fibre-dyed yarns
- Capacity 35,460 tons yarn p.a.



#### Fabric

- Hi-Quality Hi-Performance Textile wear finished fabric for both Domestic and Exports
  - Leadership in Poly Viscose and Poly Viscose Lycra for Suiting
  - Presence Across: Worsted, Wool Specialties, Viscose, Poly Viscose, Poly Viscose Lycra, Cotton Suiting and Shirting
- Our Speciality Textiles include:
  - Technical Textile Coatings & Lamination on fabrics
    - Shiny & Waxy Coating
    - PU coating on Fabric for Water Repellent and Stain Release
    - Breathable Water Proof membrane coating on Fabric
    - Expertise in Three-Layer Fabric for Defence
  - Flame Retardant Fabric
- > 50:50 J.V. with "Treves S.A." of France for **Automotive** textile
  - Fabric Cut Panels used for Automobile
  - Laminated Fabric for Interior of Automobiles
- In-House Design Studio for Fabric Design and Development in India and Paris



#### Readymade Garments

- Specialties:
  - Formal Trousers Water Repellent and Stain Release
  - Suits In depth know-how in Lined and Unlined 3-Piece Suiting
  - Casuals Enzyme Washed/Bleached Casual Bottoms & Jackets
- Garmenting units Daman and Surat SEZ
  - Installed capacity for 3.45 lakh Trousers & Suiting's and 37,500
     Jackets & Waist Coats p.m
- Retail Focus:
  - A completely vertically integrated Mill with Specialized line dedicated to Trouser and Jacket Production
  - Own Formal & Casual merchandise under "Integration" and "SaintX" brands
  - Operates 4 factory outlet stores in India









#### Domestic Clientele











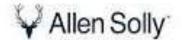






























#### **E-Commerce Clients:**





#### International Clientele







# **JCPenney**



































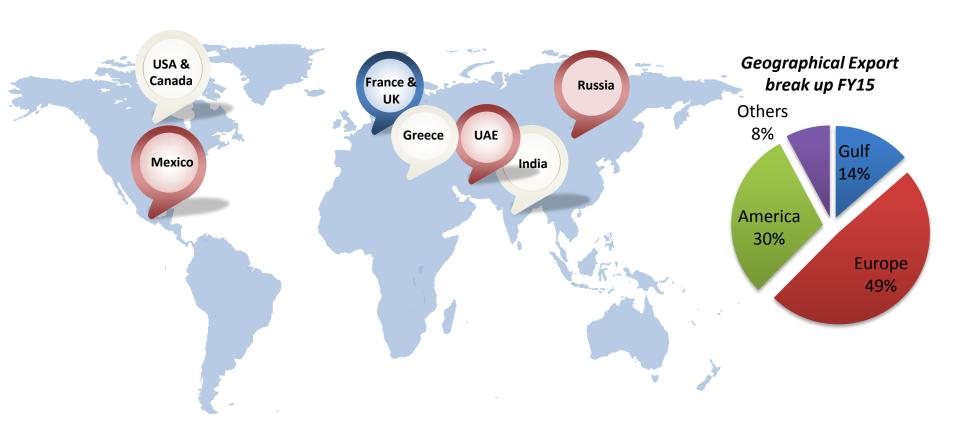







## **Global Presence**









Manufacturing Capability

## Manufacturing Facilities





**Surat SEZ Unit** 



**Daman Facility** 



**Thermal Power Plant** 



**Banswara Facility** 

## Manufacturing Capabilities





**Spinning Unit** 



**Dyeing Unit** 



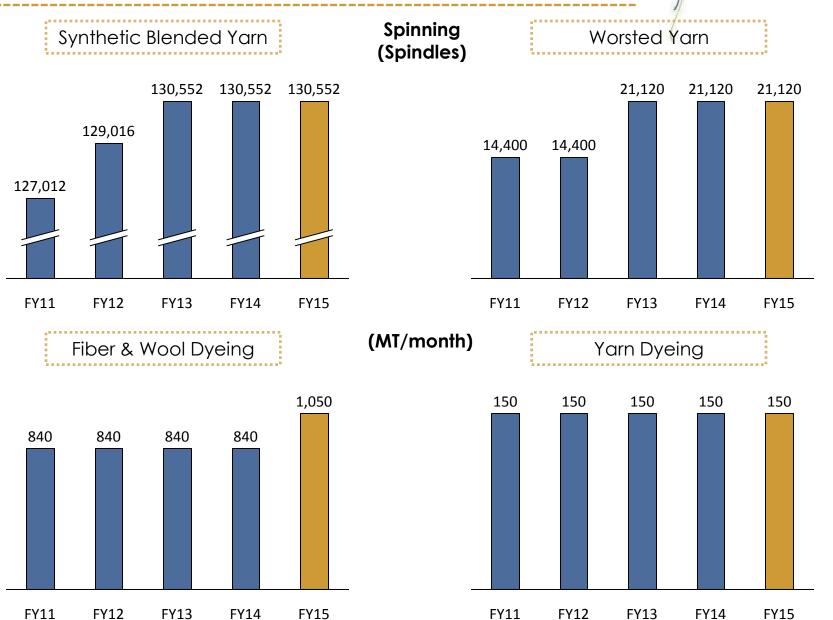
**Weaving Unit** 



**Garmenting Unit** 

Invested over Rs. 425.7 crores towards expansion and modernisation during the last 5 years

## Spinning and Yarn



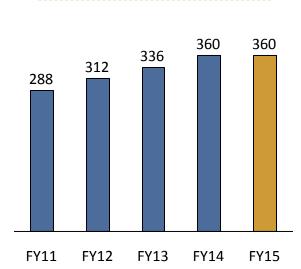
BANSWARA

## Fabric Weaving and Processing

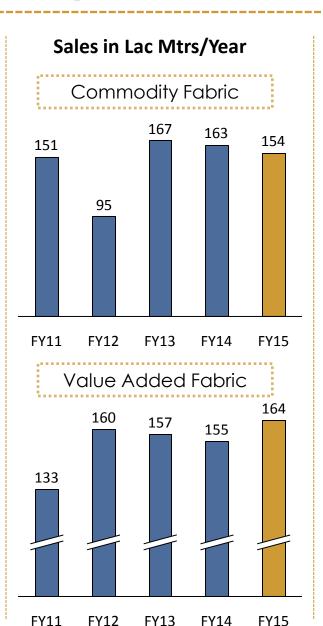
# BANSWARA

#### Capacity in Lac Mtrs/Year

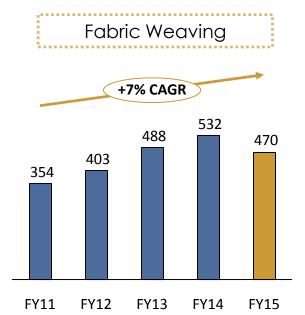
Fabric Weaving



Fabric Processing Capacity of 600 Lac Mtrs/Year

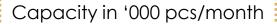


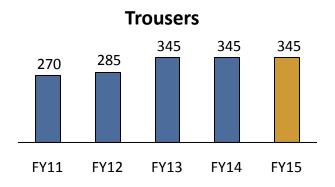
#### **Revenue in Rs Crores**

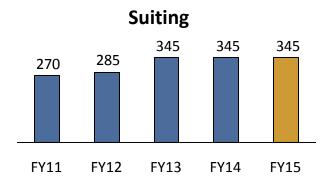


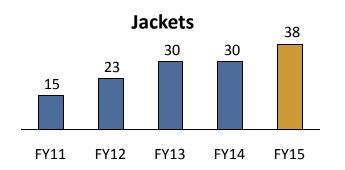
## Garmenting



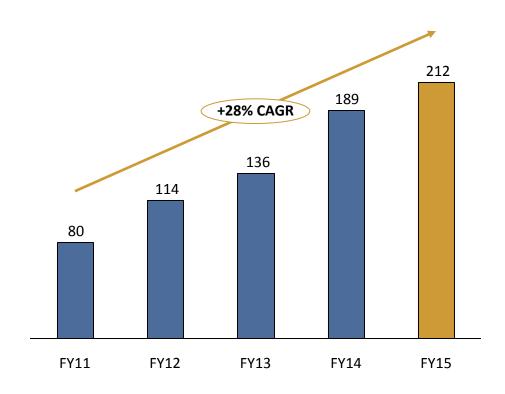








#### Garmenting Sales (Rs Crores)



## In-House Research & Development

- BANSWARA
- World class fabric testing laboratory as per ISO, AATCC, ASTM, LS & Co., M & S etc. testing protocol
- Achieved accreditation of Levis & Co., Marks & Spencer and undergoing ISO 17025 NABL accreditation
- Computer software for developing new designs for manufacturing of Jacquard fabric
- In House Design Studio in India and France









#### Awards and Achievements





- First laboratory in the country to be approved by Marks & Spencer, UK and Levis Strauss & co., USA
- Golden trophy for BEST EXPORTER of "Synthetic and Rayon Spun Fabric Silver Trophy for SECOND BEST Exporter
- Accredited partner for Semi-Luxury bag brand "Coach" for three years in a row from India

## Highest Export performance awards from The Synthetic & Rayon Textile Export Promotion Council in the Following Categories

2011-12 / 2012-13 / 2013-14: Best Export Performance in Synthetic & Rayon Spun Fabrics

2010-11: Best Export Performance in Synthetic & Rayon Spun Fabrics

2009-10: Best Export Performance in Man-Made Fibre Blended Fabrics

2008-09: Best Export Performance in Acrylic Yarn

2008-09: Best Export Performance in Man-Made Fibre Blended Yarn

2008-09: Best Overall Export Performance SRTEPC Special Award

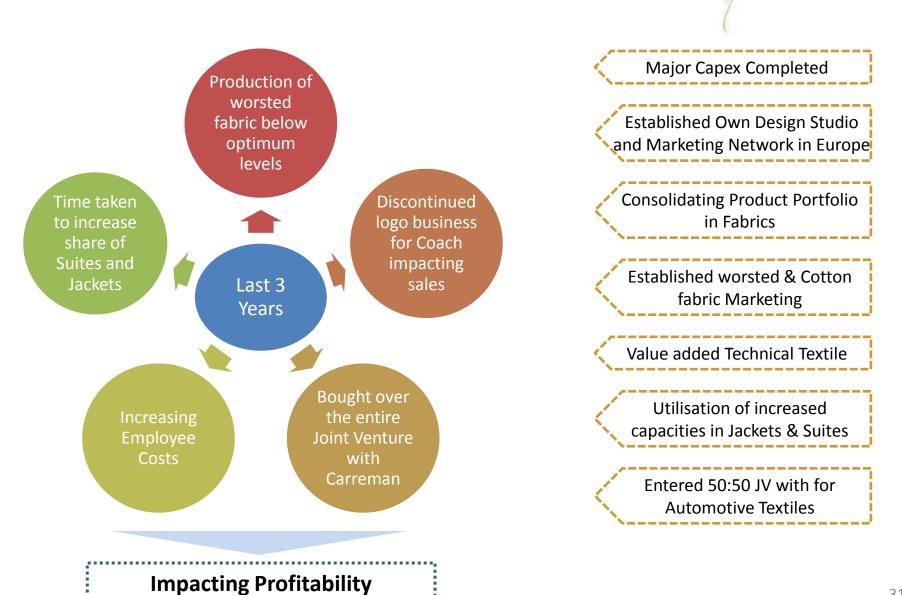




Business Strategy

#### Business Initiatives...





#### ...creating Future Drivers



Hired designers from

Penetrating retail branded segment increasing store count

Increasing
utilization of
fabric and
stabilizing
garmenting unit

Investments in place for new digital initiatives

Amalgamation of Banswara Global Ltd(100% Subsidiary) and Banswara Fabric Ltd (Associate) with the company Increasing market presence for Worsted fabric

Going Forward

To increase
Cotton Fabric
production
from 0.4 mn mt
to 1 mn mt p.m

Europe and USA

New In- House design studio in Paris

Leveraging manufacturing capacity for Jacquard Fabric

Focus on distribution channels in Domestic Market

Incremental growth from

Auto segment part of Joint Venture

32





Detailed Financial Performance

## Standalone Quarterly P&L Highlights



Rs Crs	Q2 FY16	Q2 FY15	Y-o-Y	H1 FY16	H1 FY15	Y-o-Y
Total Operating Income	324.2	320.9	1%	615.7	620.7	-1%
Raw materials	157.5	159.1		297.7	312.7	
Employee Exp	50.1	46.9		95.1	89.1	
Other Expenses	76.6	77.8		148.2	144.3	
EBIDTA	39.9	37.0	8%	74.8	74.6	0%
Margin %	12%	12%		12%	12%	
Other Income	2.1	4.6		5.2	8.8	
Depreciation	14.5	16.0		28.5	29.1	
Finance Cost	19.0	20.5		39.5	40.4	
PBT	8.7	5.2	66%	11.9	14.0	-14%
Tax	3.2	2.2		4.8	6.0	
PAT	5.4	3.0	80%	7.1	7.9	-10%
PAT Margin	2%	1%		1%	1%	

## Standalone Operating Performance

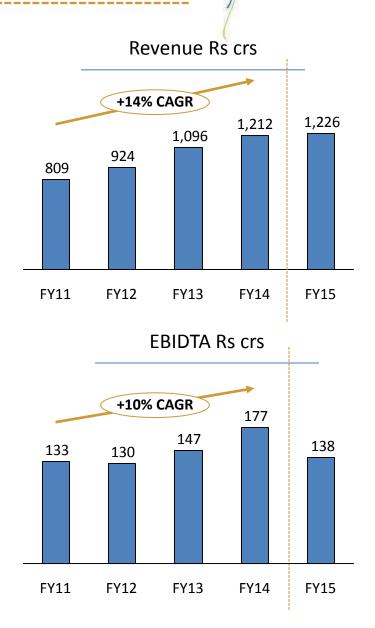


#### FY15 Revenue impacted due to

- Delay in stabilization of Worsted fabric unit
- Loss of Coach Logo business to the tune of Rs 50 crores
- Dissolved Joint Venture with Carreman

#### FY15 EBIDTA impacted due to

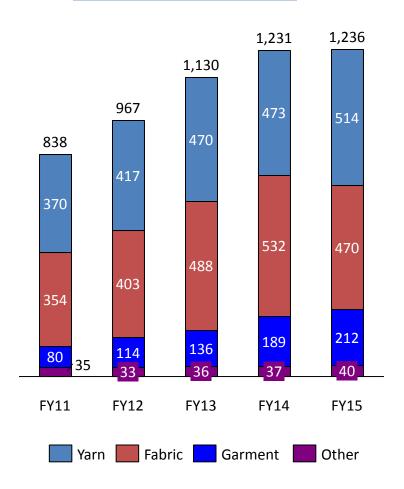
- Investments in employee base in Garmenting, Retailing and Design Studio
- Discontinuation of High margin CoachLogo Business and Carreman JV
- Lower Realization and Inventory loss due to fall in Polyester prices



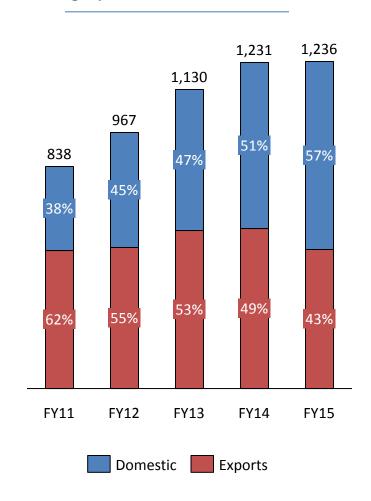
#### Standalone Revenue Performance







#### Geographic Gross Revenue Rs crs



## Consolidated Annual P&L Highlights



Rs Crs	FY15	FY14	Y-o-Y
Total Operating Income	1230.6	1215.4	1.3%
Raw materials	617.2	581.6	
Employee Exp	183.5	162.3	
Other Expenses	288.9	293.5	
EBIDTA	140.9	178.0	-20.8%
Margin %	11.45%	14.65%	
Other Income	17.0	4.2	
Depreciation	62.6	53.7	
Finance Cost	81.0	81.5	
PBT	14.4	47.0	
Tax	6.4	21.2	
PAT	8.0	25.8	-68.9%
PAT Margin	0.65%	2.13%	

## Consolidated Balance Sheet



Rs. Cr.	Sep 15	Mar 15
EQUITY AND LIABILITIES		
Shareholders Funds	231	221
Share Capital	17	16
Reserve & Surplus	214	204
Money received against share warrants	0	1
Minority Interest	0	0
Total Non-current Liabilities	288	315
Long-term borrowings	235	263
Deferred tax liabilities	40	42
Other Non-current liabilities	13	11
Total Current Liabilities	522	542
Short Term Borrowings	280	303
Trade Payables	146	139
Other Current Liabilities	81	86
Short Term Provisions	15	13
TOTAL EQUITY & LIABLITIES	1041	1078

Rs. Cr.	Sep 15	Mar 15
ASSETS		
Non-Current Assets	518	535
Fixed Assets	506	525
Non current investment	1	1
Long term loans & Advances	5	4
Other non Current Assets	5	5
Current Assets	523	543
Inventories	314	330
Trade Receivables	142	139
Cash	22	17
Short Term Loans & Advances	24	22
Other Current Assets	21	35
TOTAL ASSETS	1041	1078



#### For further information, please contact:

Company:	Investor Relations Advisors :
Banswara Syntex Ltd. CIN: L24302RJ1976PLC001684	Strategic Growth Advisors Pvt. Ltd. CIN: U74140MH2010PTC204285
Mr. J.K.Jain - CFO jkjain@banswarafabrics.com	Ms. Ruchi Rudra / Ms. Dikshita Jain <a href="mailto:rruchi@sgapl.net">rruchi@sgapl.net</a> / jdikshita@sgapl.net
www.banswarasyntex.com	www.sgapl.net