

#### **Corporate Office & Communication Address:**

401 Aza House, 24, Turner Road, Bandra (W), Mumbai 400 050. Website: www.panamapetro.com Phone: 9I-22-42I77777 I Fax: 9I-22-42I77788 I E-mail: ho@panamapetro.com CIN No. L23209GJI982PLC005062

February 18, 2022

To,

The Manager- CRD

Bombay Stock Exchange Limited Pjiroze Jeejeebhoy Towers, Dalal Street, Fort, Mumbai 400 001

**Scrip Code: 524820** 

To,

The Listing Head

National Stock Exchange of India Limited, Exchange Plaza,5<sup>th</sup> Floor,Plot No. C/1 G Block,Bandra-Kurla Complex Bandra (E) ,Mumbai-400 051

Scrip Symbol:PANAMAPET

Sub.: Investor Update

Dear Sir/Madam,

Pursuant to Regulation 46(2) of the SEBI (Listing Obligations and Disclosure Requirements) Regulations, 2015, we enclose herewith a copy of Presentation on quarter/ nine months ended December 31, 2021 for the information of members and investors.

This is for your information and records.

Thanking You,

For Panama Petrochem Limited

Gayatri Sharma

Company Secretary & Compliance Officer

### Panama Petrochem





Investor
Presentation
February 2022





#### **Safe Harbor**



The Corporate Presentation (the "Presentation") is based on management estimates and is being provided to you (herein referred to as the "Recipient") only for information purposes. The sole purpose of this Presentation is to provide preliminary information on the business activities of the Company, in order to assist the recipient in understanding the Company. This Presentation does not purport to be all inclusive or necessarily include all information that a prospective investor may desire in evaluating the Company. The Company expressly disclaim any and all liability for any errors and/or omissions, representations or warranties, expressed or implied as contained in this document.

This Presentation has been prepared for information purposes relating to this Company only and upon the express understanding that it will be used only for the purposes set forth above. In furnishing this Presentation, the Company do not make any obligation to provide the Recipient with access to any additional information on the Company or its subsidiaries. This Presentation should not be deemed an indication of the state of affairs of the Company nor shall it constitute an indication that there has been no change in the business or state of affairs of the Company since the date of publication of this Presentation.

Any clarifications / queries on the proposal as well as any future communication regarding the Company should be addressed to Panama Petrochem Limited / the Company.

### **Contents**



- Key Business Highlights
- Q3 FY22 & 9M FY22 Financial Update
- Corporate Overview
- Product Overview
- New Product Development
- Capacity Addition
- Environmentally Compliant
- Dividend Policy
- Annual Financial Highlights

# Q3 FY22 Financial Update



Particulars (Consolidated) Rs. In Crores	Q3 FY22	Q2 FY22	QoQ %	Q3 FY21	YoY %	9M 2022	9M 2021	FY 2021
Total Revenue	510.38	564.45	-9.6	422.72	20.7	1627.16	909.15	1452.15
Materials Consumed	404.36	436.79		308.47		1261.46	706.73	1120.30
Employee Cost	4.28	5.01		10.31		20.37	17.50	26.33
Other Expenses	33.05	39.52		27.54		115.78	70.72	109.45
EBIDTA	68.69	83.13	-17.4	76.40	-10.1	229.55	114.20	196.07
EBIDTA margin (%)	13.5	14.10		18.07		14.11	12.56	13.50
Depreciation	2.11	2.06		1.89		6.23	5.67	7.61
Finance Cost	1.68	2.41		1.97		5.76	7.07	8.95
<b>Profit Before Tax</b>	64.90	78.66		72.54		217.56	101.46	179.51
Income Tax	10.78	16.74		19.42		43.44	26.11	44.16
Profit After Tax	54.12	61.92	-12.6	53.12	1.9	174.12	75.35	135.35
Earning Per Share	8.95	10.24		3.05		28.78	12.46	22.37

### **Company Overview**



- Commenced operations in 1982, leading manufacturers & exporters of petroleum based speciality oils.
- More than 80 variant of speciality products used in across industries like inks & resins, textiles, rubber, cosmetics and pharma, power generation, cables etc.
- Four manufacturing plants in India with state of the art technology located at Ankleshwar , Dahej, Daman and Taloja.
- 100 % EOU facility at Taloja
- Wholly owned manufacturing subsidiary "Panol Industries RMC FZE" at UAE, catering to GCC and MENA region.
- Company exports to more than 70 countries with overseas revenue contributes around 40%
- Consolidated installed capacity of the Company is 2.40 lakhs TPA.
- Listed on BSE & NSE and Luxembourg Stock Exchange
- DSIR approved R&D Centre at Ankleshwar, Gujarat with latest analytical facility

Net Revenue
Rs. 1452 Crores

EBIDTA

Rs. 196 Crores

Net Profit

Rs. 135 Crores

EPS **Rs. 22.37** 

\*YE March 2021

## **Company Overview**



#### **Manufacturing Units with Installed Capacities**





Panama Petrochem Ltd. 2,40,000 TPA

Ankleshwar 50,000 TPA


> Taloja 75,000 TPA

Dahej SEZ 15,000 TPA

Daman

60,000 TPA

PANOL , UAE 100% Subsidiary 40,000 TPA





#### **Product Overview**



#### **Speciality Products**

**White Oils** 

**Petroleum Jelly** 

**Transformer Oils** 

**Ink & Coating Oils** 

Rubber Process Oils Knitting Oils & Antistatic Coning Oils

Industrial Oils & Lubricants

**Drilling Fluids** 

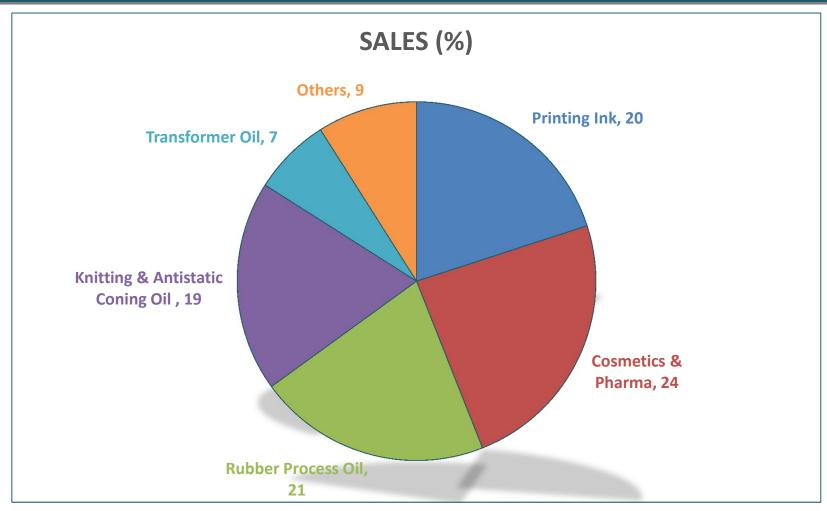
#### Revenue across Industries





#### Revenue Mix





## **Star Export House**





### New Products in Pipeline



**Aroma Free Distillates for Ink & Coating Industry** 

**Aromatic Free Solvent for Paint Industry** 

**Bio-degradable oils for drilling & Oil Exploration** 

Aromatic free and non-carcinogenic new generation oils for Rubber Industry such as TDAE & RAE

# **Capacity Addition**



**Proposed Capacity Addition by 40% over three years period** 

**Enhanced Capacity to start contributing from FY023** 

Planned Volume growth for next 4 years.

**Proposed Capacity addition to Panol, UAE by 50%** 

### **Environmentally Compliant**





राष्ट्रीय समुद्र विज्ञान संस्थान (वैक्षानिक एवं जीवोगिक अनुसंधान पीणा) national institute of oceanography



NIO/TSP-07/2016 (TSP3015)

21/03/2016

#### TO WHOMSOEVER IT MAY CONCERN

This is to certify that the Synthetic drilling fluid "Pandrill-3" provided by M/s. Panama

Petrochem Ltd., Gujarat, India has been approved for use in onshore and offshore oil and gas explorations in India.

CSIR-NIO, Dona Paula Goa, has evaluated the synthetic base drilling fluid "Pandrill-3" for acute toxicity (96h LC50) as per MoEFCC/CPCB/USEPA/OSPAR guidelines. The determined 96h LC50 values for "Pandrill-3" manufactured by M/s. Panama Petrochem Ltd., fell within the acceptance criterion of >30,000 mg/L (>3%) specified by MoEFCC/CPCB/USEPA/OSPAR for safe use in the aquatic/marine environment. The details of the tests carried out are given in the Project Report.

The validity of this test is for a period of five years (5 yrs.) from the date of issue of this certificate.

डो. प्रशा देवी / Dr. Prabha Devi वरिष्ठ तक्वांविषे अधिकारी / Senior Technical Office सी.एस.आई.आर. - पाईंग्य समृद्ध विज्ञान संस्थान CSIR- National Institute of Oceanography दोना पायस, नीवा / Dona Paula, Goa 400004 Company is assigned ISO 14001: 2018

Pioneer in introducing eco friendly products for lnk industries.

**Eco Friendly Edge in providing Import Substitute products** 

First in India to introduce eco friendly drilling fluids for onshore & offshore exploration as certified by NIO.

#### **Environmentally Compliant**



#### BIOCHEMICAL INSTITUTE FOR ENVIRONMENTAL CARCINOGENS

Prof. Dr. Gernot Grimmer-Foundation Lurup 4, D-22927 Grosshansdorf, Germany



#### **TESTREPORT**

BIU-Report-No.:

PAP2002 EN16143

Customer:

Panama Petrochem Ltd. Mr. Pradip V. Nikam

Vice President (Technical)

Plot 3303, Gidc Estate, Ankleshwar, Guj.

393002 Ankleshwar - Gujarat, India

Order from:

18.02.2020

Sample:

Origin Customer-No.	Sample description	BIU-Sample- No.	
PANOIL 2800 (RAE)	rubber process oil	PAP2002_EN 16143	

Analysis of:

Determination of polycyclic aromatic hydrocarbons

Sampling:

sent by customer

receipt of sample:

Test method:

DIN EN 16143 : 2013

Start of analysis:

28.02.2020

End of analysis:

02.03.2020

Results of analysis: see table 01

Remarks:

no

Remarks:

results of analysis: see table U1

February 2022

Pioneer in introducing speciality **Rubber Process oil with lowest toxicity** 

**BIU** certificates for lowest PH content by German Agency

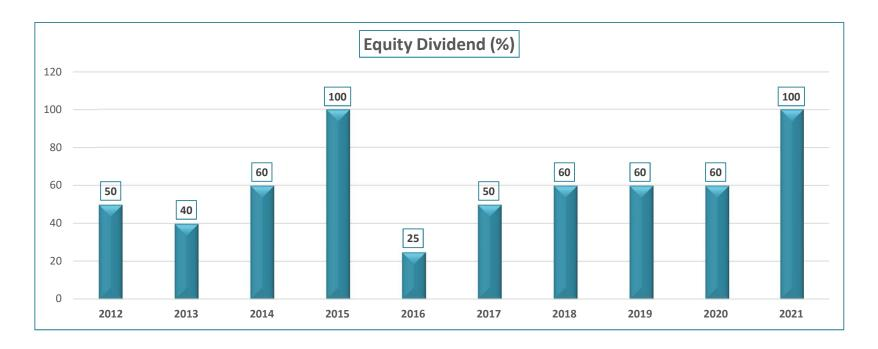
Plan to introduce eco friendly products in Pesticide Industry

**Focused Research & Development** towards GREEN technology

### **Dividend Policy**



"The Company stands committed to deliver sustainable value to all its stakeholders and will strive to distribute an appropriate level of profits earned in the form of dividend."

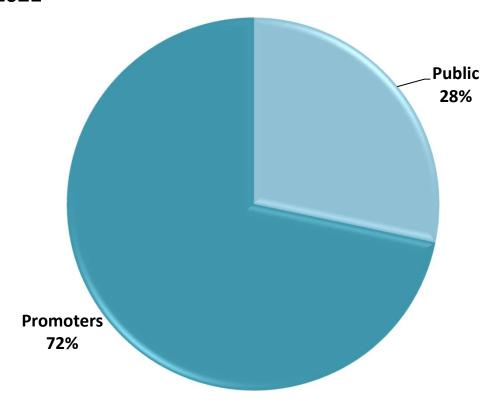


<sup>\*</sup> Detailed Dividend Distribution Policy of the Company is available on Company's website.

# **Shareholding Pattern**



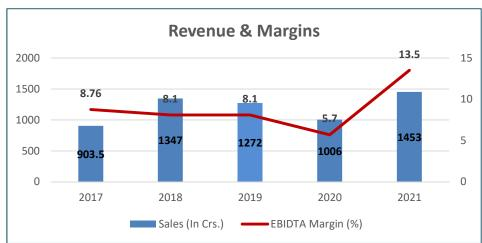
#### As on 31st Dec 2021

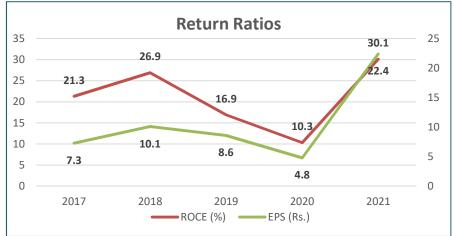


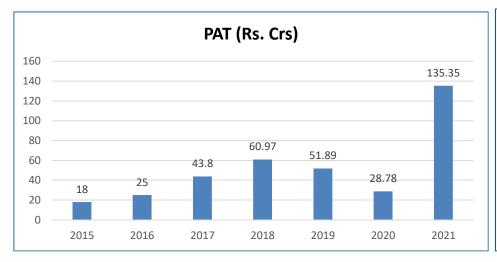
<sup>\*</sup> As per voting capital of the Company.

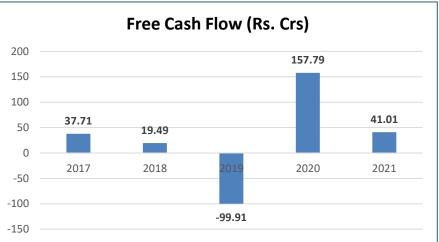
### **Financial Snapshot**











# **Annual Financials - Income**



Particulars (Rs. Crores)	Mar-17	Mar-18	Mar-19	Mar-20	Mar-21
Revenue	903.50	1347.38	1272.05	1006.35	1453.28
Expenses	824.39	1238.18	1169.42	949.51	1257.21
EBIDTA	79.11	109.2	102.63	56.84	196.07
Depreciation	4.87	5.29	5.92	7.25	7.61
PBIT	74.24	103.91	96.71	49.59	188.46
Interest	8.58	13.76	25.17	17.44	8.95
PBT	65.66	90.15	71.54	32.15	179.51
Tax	21.86	29.18	19.66	3.37	44.16
PAT	43.80	60.97	51.88	28.78	135.35


# Annual Financials – Balance Sheet



Particulars (Rs. Crores)	Mar-17	Mar-18	Mar-19	Mar-20	Mar-21
Equity Capital	8.07	12.10	12.10	12.10	12.10
Reserves	304.72	359.42	401.67	420.92	548.87
Borrowings	32.58	45.13	159.90	50.67	65.64
Other Liab.	323.42	559.31	345.53	273.22	366.01
Total	668.79	975.96	919.20	756.91	992.62
Net Block	129.61	147.97	167.31	189.77	207.45
Other Assets	539.18	827.99	751.89	567.14	785.17
Total	668.79	975.96	919.20	756.91	992.62
Cash Flow Statement					
From Operations	58.56	33.87	-78.31	178.80	55.21
For Investments	-20.85	-14.38	-21.60	-21.01	-14.20
FREE CASH	37.71	19.49	-99.91	157.79	41.01
From Financing	-36.04	-6.13	81.25	-136.30	-0.70
Net Cash Flow	1.67	13.36	-18.66	21.49	40.31

#### Credentials
















#### **Thank You**

Contact:

Mahesh Narvekar

*Vice President – Corporate Relations* 

mahesh@panamapetro.com

investorrelations@panamapetro.com

Phone: +91 22 42177741