GRM OVERSEAS LIMITED



Date: 01.09.2023

To.

The General Manager

BSE Limited

Corporate Relationship Department Phiroze Jeejeebhoy Towers Dalal Street Mumbai- 400 001

BSE Scrip Code: 531449

The Manager

National Stock Exchange of India Limited

Listing Department Exchange Plaza 5th Floor, Plot No. C-1, Block-G Bandra-Kurla Complex, Bandra(E)

Mumbai-400 051

NSE Scrip Code: GRMOVER

Subject: Submission of Annual Report for the Financial Year ended 2022-23

Dear Sir/ Madam,

It is hereby informed that the 29th Annual General Meeting of the members of the Company is scheduled to be held on Tuesday, 26th September, 2023 at 12:30 P.M through Video Conferencing ('VC')/ Other Audio Visual Means ('OAVM').

Pursuant to Regulation 34 of SEBI (Listing Obligation and Disclosure Requirements) Regulations, 2015 please find enclosed a copy of Annual Report for the Financial Year 2022-23, which includes the Notice of 29th Annual General Meeting.

The above information also available on the website of company at www.grmrice.com.

You are requested to kindly take the same on your record.

Thanking you.

Yours faithfully,

FOR GRM OVERSEAS LIMITED

SACHIN NARANG COMPANY SECRETARY AND COMPLIANCE OFFICER M.NO: 65535











Registered Office 128, First Floor,

Shiva Market Pitampura, Delhi 110034, India. • +91-11-4733 0330 Corporate Office

8 K.M. Stone, Gohana-Rohtak Road Village Naultha, Panipat 132145 Haryana, India • +91-972964 7000/8000 Factory

- Gohana Road (Panipat), Haryana
- Naultha (Panipat), Haryana
- · Gandhidham, Gujarat








TABLE OF CONTENT

04 Message from CMD

Management Discussion & Analysis 06

30 Corporate Information

Director's Report 32

Corporate Governance Report 59

84 Business Responsibility &

Sustainability Report

Standalone Financial Statements

110 a. Independent Auditors' Report

b. Balance Sheet 122

124 c. Statement of Profit and Loss

126 d. Statement of Cash Flow

e. Notes to the Financial Statements 130

Consolidated Financial Statements

a. Independent Auditors' Report 163

b. Balance Sheet 172

c. Statement of Profit and Loss 174

d. Statement of Cash Flow 176

e. Notes to the Financial Statements 180

ABOUT THIS REPORT

Presenting the 29th annual report of GRM Overseas Limited, for the financial year 2022-23. This report provides information about the financial and operational performance of our business across each of our business segments and operations including those of our wholly-owned subsidiary in India GRM Foodkraft, as mandated by the authorities under the Companies Act, 2013, such as Ministry of Corporate Affairs, SEBI, Stock Exchanges and other regulatory bodies. The report provides consolidated statements of our financial performance for the year under reporting.

For any queries or clarifications regarding the information issues in this report, you may write to us at: investors.relations@grmrice.com

Forward-looking statements

This Report has been prepared by the Company and the information on which it has been based was derived from sources believed to be reliable. Certain statements in this Report may constitute forward-looking statements within the meaning of applicable securities laws and regulations.

The same may be based on the management assessment and expectations with respect to future circumstances, which involve a number of risks and uncertainties, beyond the control of the Company, that could cause actual results to differ materially from those in such forward-looking statements. Forward-looking statements can be identified by words, such as 'believes', 'estimates', 'anticipates', 'expects', 'intends', 'may', 'will', 'plans', 'outlook' and other words of similar meaning in connection with a discussion on future operational or financial performance.

The risks and uncertainties relating to these statements include, but are not limited to. risks and uncertainties regarding fluctuations in earnings, the Company's ability to manage growth, intense competition, including those factors which may affect its cost advantage, wage increases, ability to attract and retain highly skilled professionals, natural calamities, epidemics and pandemics, political instability, regulatory changes, currency risks, legal restrictions on raising capital or acquiring companies outside India, and unauthorised use of its intellectual property and general economic conditions affecting the industry.

The Company may, from time to time, make additional written and oral forward-looking statements, including reports to its shareholders and does not undertake to update any forward-looking statement that may be made from time to time by or on behalf of the

5 Amongst Top 5 rice exporter of the world

Number of Warehousing facilities

Number of rice brands sold under the banner of GRM

GRM possesses rice milling plants

#3

37+

Number of countries where GRM developed a market for its rice

45+

Years of legacy and rich experience

210+

Distributors


220+

Suppliers

430

Employees (Direct & Indirect) 1800

Number of stores, tied-up to reach its customers globally





MESSAGE FROM OUR CMD

At GRM Overseas Limited, we adhere to a fundamental belief that transcends the mere notion of sustenance; we perceive food as an integral component of our social and environmental ecosystem. Guided by this philosophy, we maintain a vigilant watch on market trends, engage in research endeavours, and explore novel ingredients, flavours, and packaging solutions. Through these efforts, we remain steadfast in our dedication to providing exceptional, sustainably sourced, and responsibly packaged food products. Our paramount objective is to cater to the ever-evolving demands of consumers, thus positioning ourselves at the vanguard of the market.

Our dedicated efforts to strengthen our domestic business have yielded positive results, as we have successfully expanded our market presence.

Throughout our journey, we have harbored a vision of global recognition, where our produce delights taste buds across borders, all the while championing sustainable agricultural practices and supporting the industrious farmers who enable our endeavours Rooted in a customercentric approach and fortified by robust business fundamentals, our unwavering commitment to fostering strong relationships with farmers and distributors has forged an unyielding supply chain. As a result, we now enjoy commendable credibility within the value chain, culminating in our esteemed position as India's third-largest Basmati rice exporter.

Amidst our accomplishments, we cannot overlook the invaluable contributions of our dedicated workforce. Their untiring efforts, unwavering dedication, and exceptional talents have served as the impetus behind our resounding achievements.

We have now set our sights on expanding our presence in the domestic market. Our aspiration is to establish the most trusted standalone consumer staples brand in India, aptly named 10X. In pursuit of this vision, we will continue to draw from our core principles of excellence, sustainability, and customer satisfaction, propelling us toward greater heights.

FY2023 in review:

Over the past year, we have encountered various challenges and opportunities. Despite facing uncertain global economic conditions and constantly evolving market dynamics, we have managed to withstand much of the adversity. Our efforts have borne fruit, evident in the impressive 22% growth in Revenue. In FY23, our Revenue reached Rs. 1,379.5 crores, a significant increase from Rs. 1,134.3 crores in FY22.

This growth can be attributed to outstanding performances in both our Export and domestic segments. Exports saw a commendable 17% Yearon-Year (YoY) growth, while our domestic business

achieved an exceptional 40% YoY growth. Our Exports constituted approximately 76% of the overall revenue in FY2023, amounting to Rs. 1,063 crores, compared to 80% in FY2022, which accounted for Rs. 911 crores.

Our dedicated efforts to strengthen our domestic business have yielded positive results, as we have successfully expanded our market presence. This, in turn, has led to a notable increase in the domestic business's revenue. Overall, the past year has been both challenging and rewarding, and we remain optimistic about the future as we continue to navigate the market with resilience and adaptability.

Uncertainties in the international grains market which impacted the overall commodity prices as well as Inflation which continued unabated through most of the year, impacted the margins in FY23. EBITDA Margins for FY23 were at 8.0% in FY23 as compared to 11.1% in FY22. The lower operating profits along with high finance costs (for building high inventory) resulted in a decline in the bottomline profitability. PAT Margins were at 4.5% in FY23 as compared to 7.2% in the previous fiscal.

10X continues to become a popular choice:

The 10X brand continues to experience a surge in popularity, driven by the unparalleled quality of our products. Our unwavering commitment to delivering the finest, most nutritious, and flavourful offerings to households across the nation has garnered the trust and loyalty of our valued

This fiscal year marked the third year of our domestic branded business, during which we achieved a notable revenue of Rs. 264 crores in FY23, as compared to Rs. 189 crores in FY22 and Rs. 57 crores in FY21. This remarkable growth reflects a noteworthy CAGR of 113% from FY21-FY23. We are optimistic that the 10X brand will continue its upward trajectory, resonating positively with consumers at a commendable pace,

owing to our steadfast focus on quality control and sustainable sourcing practices, which stem from our extensive industry experience.

The diverse 10X portfolio now encompasses a range of offerings, including Rice, Atta, Oil, Spices, Biryani - Ready to Eat, and Ready to Cook lines. Moreover, we have several other items, such as Pulses, Ghee, Salt, Poha, Dry Fruits, and Soya Chunks, in the pipeline. The imminent introduction of these products to the market marks a pivotal stride in our journey towards positioning 10X as India's premier and most trusted standalone consumer staples brand.

During the year, we ventured into the Agrotech space by forging a strategic agreement with Harvesting India Private Limited (HFN). This collaboration has further fortified our supply network and expanded our product portfolio, enhancing our market reach significantly. HFN will diligently promote and distribute our products through their online and offline platforms, thereby providing a substantial boost to the accessibility of 10X products in Tier-2 and Tier-3 towns.

As we proceed, our dedication to excellence and customer satisfaction remains unwavering. With each passing milestone, we are propelled forward by the unwavering support of our stakeholders, the dedication of our team, and the loyalty of our cherished customers.

Committed to minimizing our environmental footprint while empowering our farmers

As a conscientious corporate entity, we have remained steadfast in our commitment to fostering sustainability and environmental awareness across our entire supply chain. This commitment extends beyond mere business objectives; it is deeply ingrained in the core values of our organization.

A critical aspect of our sustainable growth strategy involves significant investments in research and development. Through these endeavours, we gain valuable consumer insights, enabling us to discern their evolving preferences and expectations. Armed with this knowledge, we embark on crafting innovative products that align with their needs, thus ensuring enduring growth for our enterprise. Moreover, our dedication to research and development empowers us to explore sustainable sourcing practices, eco-friendly packaging solutions, and streamlined production processes that minimize waste and energy consumption.

In our pursuit of sustainability, we have fostered eco-friendly cultivation methods, most notably organic farming, and water conservation. By embracing these practices, we have resonated with environmentally conscious consumers in international markets, further solidifying our position as a responsible global player.

In tandem with these efforts, we have diligently sought to understand the critical components of our supply chain, identifying potential bottlenecks, and proactively developing contingency plans to imbue flexibility and resilience. Additionally, fostering transparent lines of communication with our suppliers and farmers has been instrumental in nurturing strong, collaborative relationships throughout our supply network.

Embracing social responsibility and environmental stewardship is not merely an obligation, but a steadfast commitment that pervades every facet of our operations. By aligning our corporate values with sustainable practices, we strive to create a positive impact on society and the environment, ensuring a brighter and more sustainable future for generations to come.

Atul Garq

Chairman and

22%

growth in revenue, comparison to the previous Financial year.



04 • ANNUAL REPORT 2022-2023



MANAGEMENT **DISCUSSION AND ANALYSIS**



3.4%Global GDP growth rate expanding in 2022

ECONOMIC OVERVIEW

Global Economy

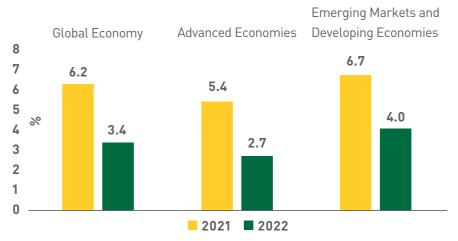
In 2022, the global economy encountered a widespread deceleration, which was exacerbated by an unprecedented inflation surge, soaring to 8.7%. The root cause of this surge can be traced back to the prolonged geopolitical conflicts between Russia and Ukraine, which triggered far-reaching global supply chain disruptions, sharp spikes in commodity prices, and a surge in pent-up demand. The collective impact of these factors significantly contributed to the inflation rate reaching multi-decadal highs across numerous economies.

As a consequence of these formidable challenges, the Global GDP growth rate experienced a notable deceleration, expanding by a mere 3.4% in 2022 as compared to the more robust growth of 6.2% observed in the preceding year of 2021. Likewise, the growth trajectory of Advanced Economies also witnessed a slowdown, with a growth rate of 2.7% recorded in 2022, in stark contrast to the

more favourable growth rate of 5.4% achieved in 2021. Similarly, Emerging Market and Developing Economies displayed a decline in growth, growing at a rate of 4.0% in 2022, compared to the higher growth rate of 6.7% recorded in 2021.

It is worth noting that the aforementioned geopolitical conflicts between Russia and Ukraine not only directly impacted regional economies but also reverberated across global markets, leading to significant consequences for various sectors and countries. The resultant supply chain disruptions and surges in commodity prices further compounded economic challenges, necessitating careful analysis and prudent policy measures to mitigate the adverse effects.

Economic Output Growth



(Source: IMF: World Economic Outlook, January & April 2023)

Outlook -

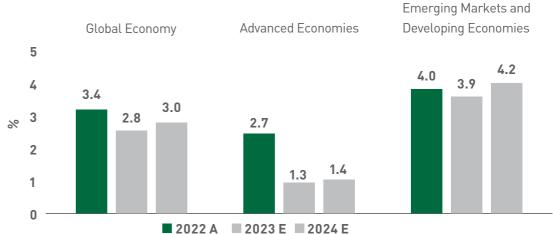
The worst is now seemingly past us, as clear signs of recovery are visible within many sectors and industries. Most crucially, many central banks worldwide moved in to implement favourable monetary policies and raised the interest rates to ensure that the economies can outplay the adverse effects of the slowdown and provide liquidity, which would stimulate economic activities. The disruptions to the energy and food sector supply chains are also disappearing gradually, indicating a slow recovery. However, many economies are still absorbing the shocks and are far from the path to recovery. Most of the economies are likely to witness slower growth in 2023, driven by unemployment.

The IMF also predicts a slower growth in 2023, and a gradual pick-up in the economy in 2024.

As per their report, the Global Economy is projected to grow by 2.8%, Advanced Economies by 1.3% and Emerging Markets and Developing Economies by 3.9% in 2023. Meanwhile, for 2024, the current projections for the Global Economy are a 3.0% growth, for Advanced Economies are 1.4% growth and Emerging Markets and Developing Economies are 4.2% growth.

Once the cooling effects of the monetary policy tightening come into effect, along with the decline in fuel and non-fuel commodity prices, the global headline inflation (Consumer Price Index) is expected to decline, from 8.7% in 2022 to 7.0% in 2023. Over the medium term, the outlook now looks feeble. For 2028, the global growth is projected at 3.0%, which is the lowest ever medium-term growth projection published in the IMFs World Economic Outlook report since 1990.

Economic Output Growth Projections (%)



(Source: IMF: World Economic Outlook, April 2023)

3.9%
Emerging
Markets and
Developing
Economies
by groom

in 2023.

06 • ANNUAL REPORT 2022-2023 • O7



6.8%

India's GDP

exhibited

substantial

growth, reaching

Indian Economy

The Indian economy has demonstrated remarkable resilience and strength in navigating the challenges posed by the global economic climate. Despite the prevailing global slowdown, India's GDP exhibited substantial growth, reaching 6.8% in 2022. This significant expansion has propelled India to attain the status of the 5th largest economy in the world in terms of nominal Gross Domestic Product (GDP).

The impetus for this growth can be attributed to robust investments flowing into India, which in turn, stimulated manufacturing activities within the country. Such positive economic momentum was bolstered by the implementation of favourable government policies and initiatives, including the Production Linked Incentive (PLI) scheme and the PM Gati Shakti Yojana, among others.



Moreover, India's burgeoning domestic consumption played a crucial role in fostering economic growth, particularly as the nation surpassed China to become the world's most populous country. By reducing its reliance on global demand and focusing on bolstering internal consumption, India managed to outpace the growth rates of other comparable countries.

However, it is worth noting that the impact of the global economic scenario was not entirely impervious to India. As evidenced by the elevated headline inflation rate of 6.7% during the year, the country did experience some repercussions. Despite this, India's overall economic performance remained resilient, a testament to its proactive measures and favourable conditions.

(Source: IMF World Economic Outlook, April 2023)

Outlook -

India's economic prospects continue to be highly promising, as the nation is poised to witness robust growth driven by augmented capital investments and strengthened credit disbursement, facilitated by the bolstering banking sector. According to the Asian Development Outlook of July 2023, India's GDP is projected to achieve a growth rate of 6.4% in 2023 and 6.7% in 2024. This growth trajectory is further reinforced by several other factors that underpin the nation's economic resilience.

Firstly, India's burgeoning population provides a substantial demographic dividend, which contributes to its economic growth potential. Secondly, the implementation of progressive digital transformation initiatives has led to greater efficiency and innovation across various sectors, thus bolstering the overall economic performance. Additionally, the government's commitment to supportive policies has fostered a conducive environment for business and investment, fostering confidence among domestic and international stakeholders.

Furthermore, the prudent management of macroeconomic fundamentals has played a pivotal role in strengthening India's economic foundation. The convergence of declining global commodity prices and the interest rate adjustments implemented by the Reserve Bank of India (RBI) are expected to contribute to a reduction in inflation to 4.9% in CY2023 and 4.4% in CY2024, thereby ensuring stable price levels and enhancing economic stability.

In addition to these factors, recent governmental pronouncements aimed at boosting agricultural productivity, including the establishment of digital services for crop planning and support for agriculture start-ups,



are expected to have a positive impact on the agricultural sector's growth in the medium term. Moreover, the government's commitment to infrastructure development under initiatives such as Gati Shakti, logistics, and industrial corridor development will significantly enhance industrial competitiveness and pave the way for sustained economic expansion.

Given these robust macroeconomic indicators and policy initiatives, international agencies such as the World Bank, the International Monetary Fund (IMF), and the Asian Development Bank have all projected India to be the fastest-growing economy in the forthcoming years. These institutions acknowledge India's strong economic fundamentals, strategic initiatives, and demographic advantages as key drivers of its impressive growth outlook.

INDUSTRY OVERVIEW

Indian FMCG Industry

The Fast-Moving Consumer Goods (FMCG) industry in India has witnessed a significant expansion in recent years, primarily driven by consumer-led growth and an increase in product prices, particularly for essential goods. The explosion of digital connectivity and e-commerce services has played a pivotal role in boosting the FMCG sector in India. The high penetration of smartphones, coupled with the easy accessibility of credit and debit cards and the increasing adoption of online banking, has enabled even rural populations to access and purchase FMCG products conveniently. Ecommerce platforms have become a preferred mode of shopping for a vast number of consumers, providing them with easy access to a wide range of products and the convenience of doorstep delivery. To add to this, the rising

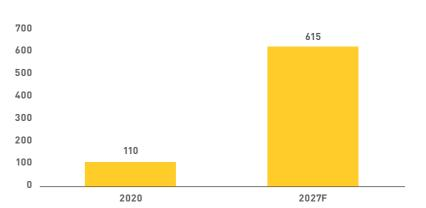
disposable income, especially in rural India, combined with the sector's low penetration levels, also presents a significant growth opportunity for FMCG companies. The surge in rural consumption has also created a heightened demand for branded products in this vast untapped market.

This growth has propelled the FMCG sector to new heights, with the total revenue of the market expected to achieve an impressive Compound Annual Growth Rate (CAGR) of 27.9% from 2020 to 2027, reaching nearly US\$ 615.87 billion (As per IBEF Report on FMCG Industry, February 2023). Such substantial growth can be attributed to various factors, including changing consumer preferences, a burgeoning middle class, and increasing urbanization.

27.9%

Market expected to achieve an impressive CAGR from 2020 to 202.

Value of FMCG Market in India (US\$ Billion)



(Source: IBEF Report on FMCG Industry, February 2023)



08 • ANNUAL REPORT 2022-2023





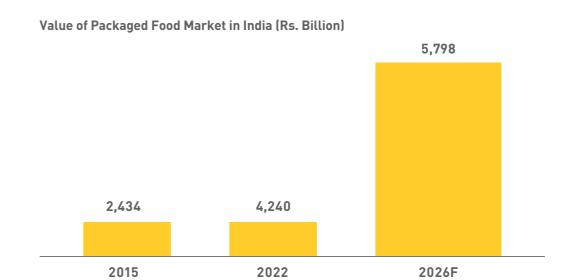
The FMCG industry's growth has also been fuelled by innovation and product diversification. Companies have been constantly introducing new products to cater to the evolving tastes and preferences of the Indian consumer. The emphasis on product quality and packaging has further strengthened consumer trust and loyalty to wards various brands. Another aspect that has contributed to the expansion of the FMCG sector is the emergence of new distribution channels and marketing strategies. FMCG companies have adopted innovative distribution models and focused on building robust supply chains to reach even the most remote corners of the country efficiently. Additionally, digital marketing and social media campaigns have played a crucial role in enhancing brand visibility and attracting a broader consumer base.

Despite the impressive growth, the FMCG industry in India also faces a few challenges that demand attention. Price volatility in With the continued adoption of digital technologies and consumer-centric innovations, the FMCG industry in India is poised to continue its upward trajectory, catering to the diverse needs and preferences of the vast and dynamic Indian consumer base. The FMCG sector holds immense potential due to its low penetration levels, well-established distribution networks, cost-effective operations, lower per capita consumption, large consumer base, and streamlined manufacturing processes for most products, resulting in relatively lower capital investments. To add to this, in 2022, the UAE announced a substantial investment of US\$ 2 billion to establish integrated food parks in India, incorporating state-of-the-art climatesmart technologies to reduce food waste and spoilage, conserve fresh water, and utilize renewable energy sources, further reflecting the potential of the industry.

Indian Packaged Food Industry

Packaged foods are defined as the food items that are covered or packaged to disrupt their interaction with environmental stimuli like air and moisture, in order the food items don't perish, and their shelf life is enhanced to a longer period. The packaged food contains various food items like savoury snacks, baked goods, ready to eat meals, ready to cook meals, processed meat, etc.

The Packaged Foods Industry in India has observed remarkable growth and transformation in recent years reaching to a valuation of a substantial ₹4,240 billion in FY22. Over the past five years, the industry has experienced significant expansion, with the packaged food retail revenue in Fiscal 2015 amounting to ₹2,434 billion and registering an impressive Compound Annual Growth Rate (CAGR) of approximately 8.3% from FY15 to FY22. As per some industry reports, the Indian Packaged Food industry has been doubling every 5 years from 2005 onwards. This growth has been driven various catalysts, such as changing lifestyles, increasing urbanization,

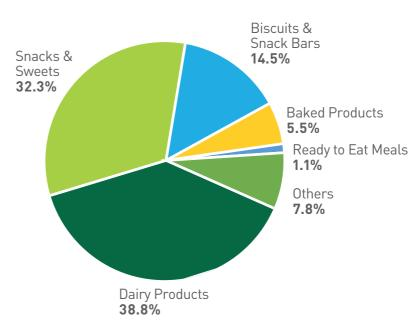


8% CAGR reaching a substantial ₹5,798 billion. over the next five years.

(Source: Statista)

Within the packaged food sector, various segments have contributed significantly to its growth. In 2022, the packaged food industry was dominated by the dairy products segment, accounting for an impressive 38.8% of the total value. Following closely were the snacks and sweets segment, contributing 32.3%, and the biscuits segment, contributing 14.5%.

Category Wise Packaged Food Market in India (2022)



The increasing pace of modern life has led to a stimulation in demand for convenience foods. India benefits from a favourable demographic profile characterized by a growing young and working-age population. The proportion of young working-age individuals (aged 20-34

the United Nations Population Prospect. Busy schedules and a desire for quick and hasslefree meal solutions have spurred the growth of ready-to-eat and ready-to-cook packaged food items. The convenience factor of packaged foods has made them a popular choice among working professionals, students, and individuals with hectic lifestyles. Moreover, the sudden demand for hygiene and packaged food during Covid-19 lockdowns provided a boost to the growth of these segments.

essential commodities, changing regulatory years) in the country's total population has and rising income. Looking ahead, the industry landscapes, and increasing competition from steadily increased from 24.2% in 1990 to 25.6% is projected to continue its upward trajectory, both domestic and international players in 2021, while the working-age population with an estimated CAGR of 8% over the next five necessitate constant adaptation and strategic (aged 15-64 years) is also on the rise, projected years, reaching a substantial ₹5,798 billion. planning. to reach approximately 70.0% by 2030, as per

10 • ANNUAL REPORT 2022-2023 **ANNUAL REPORT 2022-2023 • 11**



₹385.24 bn

The value of total Basmati rice exports from India amounted in FY23, registering a CAGR of 7.5% from FY2020-23.

One of the driving forces behind the industry's growth is also the increasing focus on product and packaging innovation. Manufacturers in the packaged foods sector are consistently introducing new and improved products, enticing consumers with fresh flavours, formats, and packaging designs. This dynamic approach has helped the industry stay relevant and appeal to the ever-evolving tastes and preferences of the consumers.

Moreover, there has been a growing emphasis on healthy foods within the packaged foods category. Health-conscious consumers are seeking options that align with their wellness goals, leading to a surge in demand for healthier and nutritious packaged food products. Manufacturers have responded to this demand by offering a wide range of products with organic, gluten-free, low-fat, and natural ingredients, catering to health-conscious consumers.

As the Indian packaged foods industry continues to evolve, it is expected to witness a robust growth over the next few years. The combination of factors such as product and packaging innovation, the focus on healthier alternatives, and the convenience offered by these products is likely to drive the industry's expansion and cement its position as a significant contributor to India's overall food and beverage market.

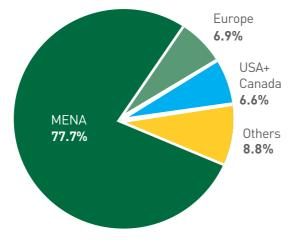
Region-wise Basmati Rice Industry Exports Split (FY23)

Basmati Rice Industry

India stands as the world's second-largest rice-producing nation, owing to its favourable climatic conditions, enabling it to supply more than 20% of the global rice demand. Various regions within the country cultivate diverse rice varieties at different times of the year. Notably, the Eastern, North-Eastern, and Southern parts of India serve as major rice-producing regions, blessed with a climate conducive to year-round rice cultivation.

Despite rice being a widely consumed and versatile grain globally, few varieties rival the esteemed reputation of Basmati rice. Bestowed with the Geographical Indication (GI) status in India, Basmati rice can only be sold under this name if grown in specific regions of the country. The cultivation of Basmati rice demands precise agro-climatic conditions, specific geographic locations, meticulous plant nutrition, agronomic practices, and specialized methods of harvesting, processing, and aging. The distinct aroma, texture, and flavour of Basmati rice make it a highly sought-after ingredient in culinary traditions worldwide. Its diverse varieties, each boasting unique characteristics, offer endless opportunities for culinary exploration and innovation.

As the largest producer and exporter of Basmati rice globally, India holds a prominent position in the market. In FY23, the value of total Basmati rice exports from India amounted to Rs. 385.24 billion, registering a Compound Annual Growth Rate (CAGR) of 7.5% from FY2020-23.



(Source: APEDA - Agricultural and Processed Food Products Exports Development Authority)



Basmati rice is a very widely used ingredient, especially in the Middle Eastern cuisine, which translates into the demand for Basmati rice as the MENA region accounted for approximately 77.7% of India's Basmati rice exports in FY23. Europe and USA + Canada contributed 6.9% and 6.8%, respectively, of the Basmati rice exports from India in FY23, with the remaining being exported to other regions and countries.

Indian packaged rice market also gaining ground on the back of growing demand for packaged products on account of growing per capita income, increasing urban population, and a sharp increase in demand of the finest quality products like Basmati rice. As per industry reports, the overall Indian rice retail market is growing at ~3% CAGR rate while packaged rice market growing at a much faster pace at ~7% CAGR providing solid growth opportunities for GRM.


India's favourable climatic conditions and expertise in cultivating Basmati rice continue to support its dominant position in the market. With its unique aroma, texture, and flavour,

Basmati rice remains a sought-after culinary ingredient worldwide, driving consistent demand. The Geographical Indication (GI) status further enhances its exclusivity and market appeal. India's strong track record as the largest exporter of Basmati rice, coupled with steady growth in export value, signifies a positive trajectory for the industry. As consumers increasingly seek premium and distinctive rice varieties, the diverse range of Basmati rice cultivars offers ample opportunities for culinary experimentation and expanding market horizons. Overall, the Basmati rice industry in India is poised for continued growth and prosperity.

As per industry reports. the overall Indian rice retail market is growing at ~3% CAGR rate while packaged rice market growing at a much faster pace at ~7% **CAGR** providing solid growth opportunities for GRM

12 • ANNUAL REPORT 2022-2023 ANNUAL REPORT 2022-2023





About GRM

Established in 1974, GRM embarked on a remarkable journey of growth and evolution. Originally founded as a rice manufacturing and trading house, the company has made significant strides to transform into a prominent consumer staples organization. In its early days, GRM ventured into exporting rice to the Middle East, United Kingdom, and the United States. Over time, the company's reach has expanded significantly, successfully establishing a market for its premium Basmati rice in over 37 countries, solidifying its reputation as a reputable producer and supplier of high-quality rice on a global scale. This achievement can be attributed to GRM's unwavering pursuit of excellence and unwavering dedication to meeting customer preferences and tastes.

In recent years, GRM has made concerted efforts to directly engage with consumers by promoting its brands and products. By securing placements on the shelves of prominent retailers both in India and internationally, GRM ensures that its discerning customers have convenient access to its premium offerings. The company's well-defined strategy revolves around the integration of cutting-edge technology and substantial investments in research and development. This approach has enabled GRM to adeptly anticipate shifts in food industry trends and swiftly introduce products tailored to meet the demands of the everexpanding market.

To bolster its global presence and reach a wider audience, GRM operates through a network of sales and distribution offices in key regions such as the UK, USA, and the Middle East. Additionally, the company has successfully partnered with over 1800 stores worldwide, strategically positioning its products to effectively reach and serve its valued customers. Through these concerted efforts, GRM has positioned itself as a market leader, continually striving to exceed expectations and cement its status as a reliable and sought-after player in the consumer staples industry.



Vision

To be the most preferred company of choice for all our customers, in India and abroad, and to continuously render service excellence to surpass their expectations.



Mission

To create a versatile product range, to ensure prompt and seamless delivery of the product and service to the customer, to ensure continuous improvement in all of our products, to enhance competency and knowledge of our people, and to deliver value to our stakeholders.



Core values

- Integrity
- Quality
- Ethics
- Commitment
- Environmental Consciousness

GRM's Ideology

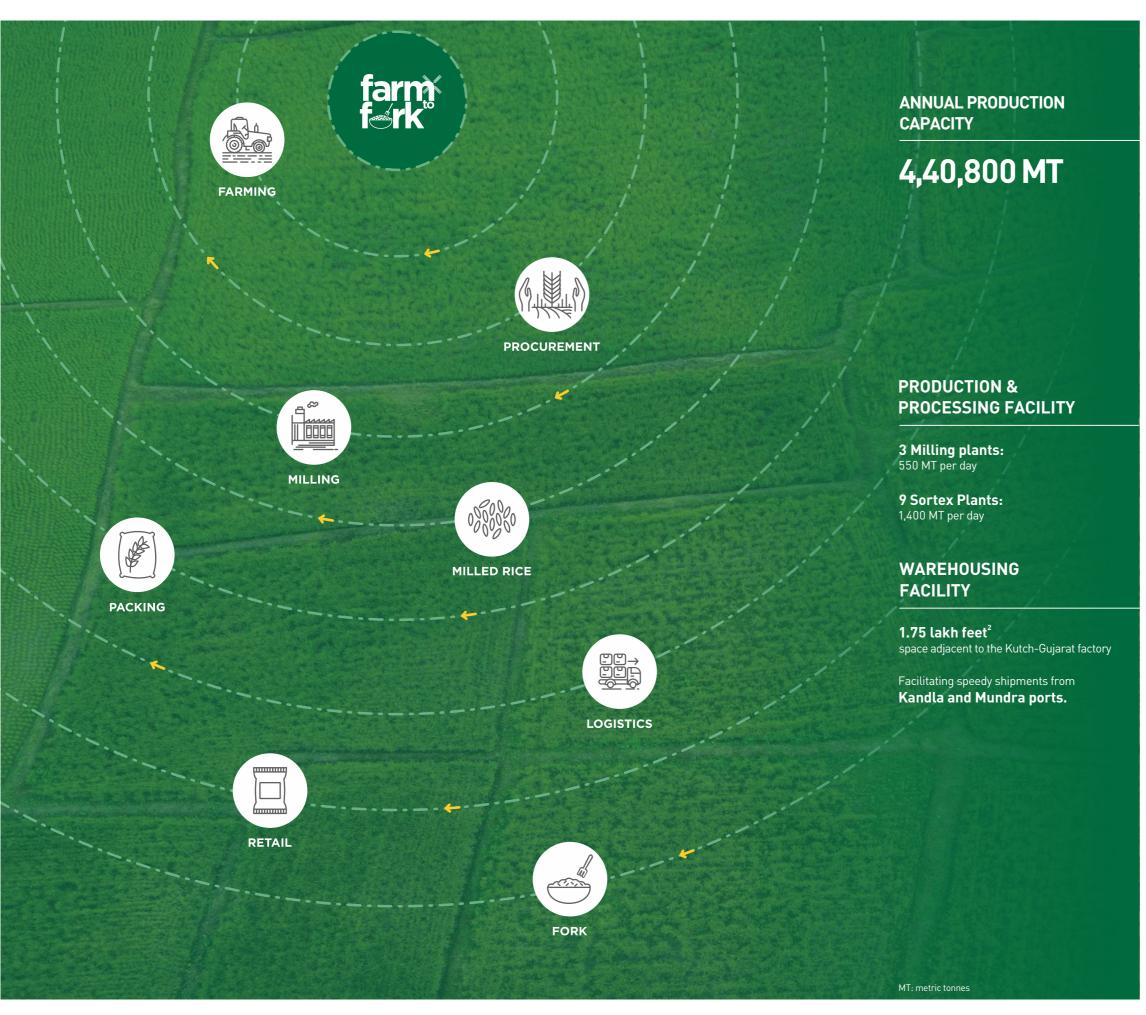
Taking this ideology forward are our transparent processes, our strong R & D team and careful vendor selection, our stringent quality checks, our categorical adherence to niche production vis-à-vis volume-based production, and our adoption of ecofriendly technologies.

GRM's promises all its customers across all geographies to produce products of the highest quality and excellence grained in every single piece or drop. A promise that the world feasts on nothing but the best.

This thought process has a direct impact on the way we conduct our business. With our emphasis on quality checks at numerous levels, thoroughly trained personnel, and optimal work conditions, we have managed to create a potent combination that keeps our processes streamlined. Our efforts to improve our products and services are steadily progressing, and these have yielded solid results in the advanced versions we have produced.

14 • ANNUAL REPORT 2022-2023 ANNUAL REPORT 2022-2022 A





MANUFACTURING FACILITIES





Our Certifications across the Globe:

Our products bear certifications from globallyrenowned authorities that recognise high standards of quality, serving to instil confidence in our consumers the world over.

















18 • ANNUAL REPORT 2022-2023 ANNUAL REPORT 2022-2023



BUSINESS SEGMENTS

Our business comprises of two key segments -

INTERNATIONAL GRM stands as a prominent figure in the basmati rice industry, holding the distinction of being the third-largest exporter of basmati rice worldwide. Additionally, the company commands a dominant presence in the MENA region, where it ranks as the secondlargest exporter. With an extensive reach, GRM proudly produces, supplies, and markets high-quality rice in 37 countries across the globe. All of our products are sourced entirely from our trusted value chain partners in India. The majority of our international endeavours involve exporting private labels, constituting approximately 95% of our business. The remaining 5% encompasses the exportation of GRMowned brands, facilitated through our subsidiary in the UK, known as GRM International.

> To cater to discerning consumers worldwide, we have introduced our distinguished global brands, namely Himalya River and Tanoush, which were both launched in 2018. These brands feature premium, intensely aromatic Basmati Rice, sought after for its superior quality and flavour. Their availability extends to multibrand retail stores of international

> > 1,063

FY23

this esteemed market.

At GRM, our mission is to ensure that individuals worldwide savor the delights of high-quality and nutritious Indian Basmati rice, contributing to overall well-being and health. With our wide-ranging presence spanning 37 countries, we are committed to delivering excellence and fostering growth through our established network and strong relationships within the global rice supply chain. Our steadfast dedication to quality and service continues to drive our success and consolidate our position as a leading force in the global basmati rice

1,063 cr Revenue in FY23

International Business (Exports)

911

FY22

Revenue (Rs. Crores)

652

FY21

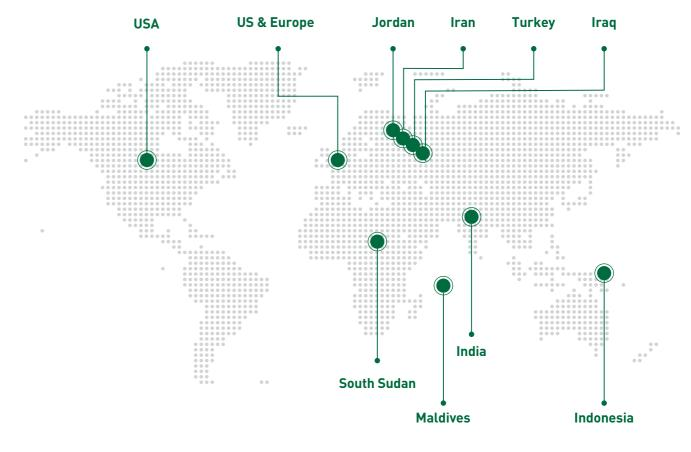
International Business Performance

The international segment, which contributed 76% to the Total Revenue of the company, has been growing at a steady pace. It clocked Rs. 1,063 crores Revenue in FY23, which was a growth of 17% YoY and a CAGR of 28% during FY2021-23.

repute, including Tesco, Sainsbury's, Walmart, and others across diverse regions. Particularly catering to the Gulf Region, Tanoush was specially launched to satisfy the preferences of

market.

17% YoY growth and CAGR 28% during FY2021-23



EXPORT MARKET BRANDS











































20 • ANNUAL REPORT 2022-2023 **ANNUAL REPORT 2022-2023 • 21**



DOMESTIC BUSINESS

Our domestic operations are spearheaded by our flagship brand, 10X, which falls under the ownership of our fully owned subsidiary, GRM Foodkraft Pvt. Ltd. Leveraging the strength of 10X, we are diligently expanding our presence in the Indian Fast-Moving Consumer Goods (FMCG) market. The strategic introduction of 10X in 2020, with a focused approach on the domestic market and a concerted effort to establish a robust presence in both General and Modern Trade, marked a significant paradigm shift in our company's expansion strategy.


Notably, the vast portfolio of 10X comprises four fundamental categories of essential consumer goods and kitchen necessities, encompassing rice, spices, atta (flour), and Ready-to-Eat products. With this comprehensive range, GRM endeavours to provide Indian consumers with a well-curated selection of staples, enriched with the hallmark goodness and health attributes associated with the 10X brand. Our commitment to delivering top-tier quality and health-enhancing offerings to the discerning Indian consumers remains unwavering.



RICE • ATTA • SPICES • BIRYANI RTC (Ready to Cook)
RTE (Ready to Eat)

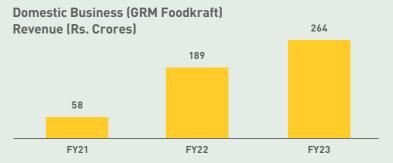
LATEST RANGE OF PRODUCTS





The progress of our domestic branded business has been nothing short of remarkable, even in its nascent stage. We are delighted to share that our revenues have surged to Rs. 264 crores, exhibiting an impressive yearon-year growth of 40%. Moreover, the remarkable Compound Annual Growth Rate (CAGR) of 113% from FY2021-23 showcases the dynamic potential of our business. We are witnessing a surge in momentum of the business, and we hold unwavering confidence in establishing our brand as the most trusted standalone consumer staples brand in the country.

Our relentless efforts in brand building have played a pivotal role in propelling the advancement of our domestic business. We are committed to sustaining this exponential growth trajectory and catering to the everevolving needs and aspirations of our valued customers. The optimism that permeates our endeavours fuels our determination to achieve new milestones and solidify our position as a preferred choice among consumers. As we continue to nurture and expand our domestic business, we remain steadfast in our pursuit of excellence and look forward to a future filled with even greater achievements and successes.



Domestic Business

₹ **264** Crore

GRM Foodkraft Revenue

22 • ANNUAL REPORT 2022-2023

ANNUAL REPORT 2022-2023 • 23



10X PRODUCT RICE RANGE



Zarda King Golden Sella Basmati Rice





Premium Biryani Cream Sella Basmati Rice







Biryani King XXXL Basmati Rice





Regular Range Cream Sella Basmati Rice

Premium Biryani Steam Basmati Rice





Regular Range Golden Sella Basmati Rice









Regular Range Steam Basmati Rice





Perfect Daily Choice Long Grain Rice





Perfect Choice for Rozana Basmati Rice







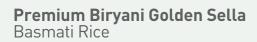


Extra Long Grain Golden Sella Basmati Rice






Golconda Range









Extra Long Grain Cream Sella Basmati Rice





10X PRODUCT RANGE



Hand-Picked from the best of fields of Madhya Pradesh, 10X Shakti – Chakki Fresh Atta is full of Goodness and wholesomeness. Two of its best qualities are that it absorbs more water and hence your fulkas come out as soft as cotton.

Our hand-picked Sharbati wheat grains come with a pure golden sheen and are almost all in same size making it truly different. It's 100% MP Sharbati Wheat are harvested right under the golden sun and ingrained with right amount of rain water; making you enjoy that hot and soft phulka every single day.



10X PRODUCT RANGE



Biryani is not just a rice-dish, it's a heritage. It's one of India's most loved and ordered dish. But the problem lies when we have to cook it; as it requires sourcing exotic ingredients and elaborate cooking. To make things easier for you without letting even an iota of taste to slip away we have designed exclusive Ready-to-cook 10X Biryani Kit. With its own unique character and finesse of spices and no artificial colors or preservatives, this recipe has been curated to give you an Authentic Biryani experience.



MORADABADI BIRYANI KIT HYDERABADI BIRYANI KIT LUCKNOWI BIRYANI KIT AWADHI Biryani kit

READY TO COOK RANGE

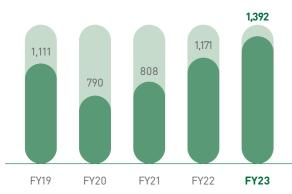
26 • ANNUAL REPORT 2022-2023 ANDUAL REPORT 2022-2023 ANNUAL REPORT 2022-2023 ANDUAL REPORT 2022-2022 ANDUAL REPORT 2022-2022 ANDUAL REPORT 2022-2022 ANDUAL ANDUAL REPORT 2022-2022 ANDUAL REPORT 2022-2022 ANDUAL ANDUAL ANDUAL ANDUAL ANDUAL ANDUAL ANDUAL ANDUAL ANDUAL AND



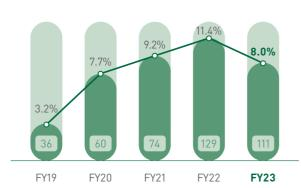
FINANCIAL OVERVIEW



Revenue (Rs. Cr)



EBITDA (Rs. Cr) Margin (%)



PAT (Rs. Cr) Margin (%)



Basic / Diluted Earning Per Share




KEY FINANCIAL RATIOS

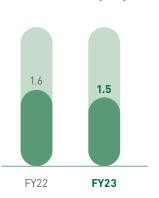
Inventory Days



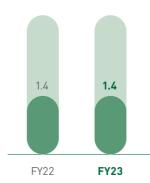
Working Capital Days



Gross Debt/Equity (x)



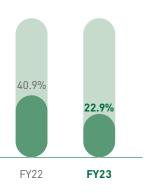
Current Ratio (x)



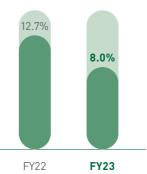
Interest Coverage Ratio (x)



Return on Equity (%)



Return on Asset (%)



ANNUAL REPORT 2022-2023 • 29



CORPORATE INFORMATION

BOARD OF DIRECTOR

1. Mr. Atul Garg

Chairman & Managing Director

2. Mr. Hukam Chand Garg

Founder & Non-Executive Director

3. Mrs. Mamta Garg

Executive Director

4. Mr. Nipun Jain

Non-Executive Director

5. Mr. Raj Kumar Garg

Independent Director

6. Mr. Gautam Gupta Independent Director

7. Mr. Tarun Singh

Independent Director

8. Ms. Nidhi

Independent Director

KEY MANAGERIAL PERSONNEL

Mr. Atul Garg

Chairman & Managing Director

Mr. Vedant Garg

Chief Financial Officer

Mr. Sachin Narang

Company Secretary

BANKERS

State Bank of India

Special Commercial Branch, G.T. Road, Panipat (Haryana)

Union Bank of India

Ambedkar Chowk, G.T. Road, Karnal (Haryana)

AUDITORS

Vinod Kumar & Associates Chartered Accountants Global Business Square, Building No. 32, Sector 44, Institutional Area, Gurgaon 122002 India

M/s Devesh Arora and Associates

Company Secretaries (Secretarial Auditor)



WORKS

GRM Overseas Limited

- 1. Gohana Road, Near Sugar Mills, Panipat 132103 (Haryana)
- 2. 8 KM Stone, Gohana-Rohtak Road, Village Naultha, Panipat 132103 (Haryana)
- **3.** 328-329 GIDC Estate, Mithirohar Taluka, Gandhidham, Dist. Kutch 370201 (Gujarat)

REGISTERED OFFICE

GRM Overseas Limited

128, First Floor, Shiva Market Pitampura, Delhi - 110 034. CIN: L74899DL1995PLC064007

REGISTRAR & SHARE TRANSFER AGENTS

MAS Services Ltd.

T-34, 2nd Floor, Okhla Industrial Area PH-II, New Delhi 110020

30 • ANNUAL REPORT 2022-2023 • ANNUAL REPORT 2022-2023 • 31



DIRECTORS' REPORT

DEAR MEMBERS, GRM OVERSEAS LIMITED

Your Directors take great pleasure in presenting 29th Annual Report of GRM Overseas Limited (the "Company") on business and operations, along with the Audited financial statements of Accounts for the financial year ended March 31, 2023.

FINANCIAL SUMMARY

The Company's financial performance, for the year ended March 31st, 2023 is summarized below:

(Amount in Lakh)

			<u> </u>	AIIIOUIILIII LAKII)
PARTICULAR	STANDALONE		CONSOLIDATED	
	31.03.2023	31.03.2022	31.03.2023	31.03.2022
Revenue from Operations	1,26,246.34	1,09,842.20	1,37,946.21	1,13,427.46
Other Income	1,184.03	3,696.35	1,275.50	3,708.59
Total Income	1,27,430.37	1,13,538.55	1,39,221.71	1,17,136.05
Operating Expenditure	1,17,686.54	1,01,346.85	1,28,120.70	1,04,159.55
Earnings before Interest, Tax, Depreciation and Amortization (EBITDA)	9,743.83	12,191.69	11,101.01	12,976.49
Depreciation and amortization Expenses	367.80	302.45	378.63	313.29
Finance Costs	1,915.62	1,273.48	1,982.40	1,299.59
Profit before Exceptional Items and Tax	7,460.41	10,615.77	8,739.98	11,363.62
Exceptional Items	Nil	Nil	Nil	Nil
Tax expense	Nil	Nil	Nil	Nil
Current Year	2,109.80	2,730.65	2,459.61	2,908.64
Deferred Tax Credit	5.82	1.51	5.86	2.67
Mat Credit Entitlement	Nil	Nil	Nil	Nil
Profit After Tax (PAT)	5,356.43	7,883.62	6,286.23	8,452.31
Other Comprehensive Income	1.91	3.84	904.60	8.22
Total Comprehensive Income for the year	5,358.34	7,887.46	7,190.83	8,460.53
Dividends	270	1590	270	1590
Transfer to General Reserve	Nil	Nil	Nil	Nil
Prior Period Items	Nil	Nil	Nil	Nil
Retained Earnings	22954.08	17,865.01	24010.87	18,077.88
EPS Basic	8.93	13.17	10.45	14.01
EPS Diluted	8.93	13.17	10.45	14.01

Your Directors hereby inform you that in the current year the overall performance of the company is good as compare to the previous financial year. During the current year the Company would make all efforts to accelerate its' pace of growth and overall performance.

STANDALONE

The revenue from operations ended at Rs. 1,26,246.34 lakhs compared to Rs.1,09,842.20 previous year which is substantial increase of 14.93% from the previous year and PAT of the current year stood at Rs. 5358.34 lakhs. Your Company continues to retain its customers and at the same time having new associations, which reflects the ongoing trust of our customers to whom we dedicate our daily work.

DIVIDEND

The Board of Directors in its meeting held on May 16, 2022 and August 17, 2022 had declared an interim dividend of Rs 0.25 (12.5%), per equity share of Face Value of Rs. 2 and Rs 0.20 (10%) per equity share of Face Value of Rs 2 respectively each for the financial year 2022-23. The total dividend payout for the just concluded year was Rs. 27 Cr. The Board of Directors of the Company had approved and adopted a Policy on Distribution of Dividend, as amended from time to time, to comply with Regulation 43A of Securities and Exchange Board of India (Listing Obligations and Disclosure Requirements) Regulations, 2015 ('Listing Regulations'). The said Policy of the Company sets out the parameters and circumstances that will be taken into account by the Board in determining whether or not to distribute dividend to its shareholders, the quantum of profits and/ or retained profits earned by the Company to be distributed as dividend. The Policy is available on the website of the Company www.grmrice.com.

TRANSFER TO RESERVES

Your Company Proposes not to Transfer any amount to General Reserves for the financial year 2022-23.

CHANGES IN THE NATURE OF BUSINESS, IF ANY

There is no change in the nature of business of your company during the year under review.

SUBSIDIARY COMPANY AND CONSOLIDATED FINANCIAL STATEMENTS

As on March 31, 2023 your Company has Two subsidiaries viz., GRM International Holdings Ltd. and GRM Foodkraft Private Limited and one step down subsidiary viz., GRM Fine Foods Inc. There are no associate or Joint Venture companies within the meaning of Section 2(6) of the Companies Act, 2013 ("Act"). Further there has been no material change in the nature of business of the subsidiaries during the financial year 2022-23. The policy for determination of material subsidiary is available on Company's website www.grmrice.com. GRM Foodkraft Private Limited the unlisted material subsidiary has undergone Secretarial Audit by a practicing Company Secretary and their Secretarial Audit Report are available on the website of the Company.

The Consolidated Financial Statements of your Company for the financial year 2022-23 are prepared in compliance with applicable provisions of the Companies Act, 2013 read with the Rules issued thereunder, applicable Indian Accounting Standards (Ind As) and the provisions of SEBI (Listing Obligations and Disclosure Requirements) Regulations, 2015 (hereinafter referred to as the "SEBI Listing Regulations"). The consolidated financial statements have been prepared by consolidating audited financial statements of your Company and its subsidiaries, as approved by the respective Board of Directors. Further, pursuant to the proviso of sub section (3) of section 129 of the Companies Act, 2013 read with Companies (Accounts) Rules, 2014 a separate statement containing the salient features of the financial statements of Subsidiaries of the Company in the prescribed form AOC-1 is given in the Consolidated Financial Statements, forming part of this Annual report as **Annexure-1**.

Consolidated Turnover is Rs. 1,37,946.21 Lakhs as compared to 1,13,427.46/- Lakhs in the same period previous year. Consolidated Net Profit after Tax is stood at 6,286.23 lakh. The financial statements of the subsidiary companies and related information are available for inspection by the members at the Registered Office of your



Company during business hours on all days except Saturday, Sunday and holiday with prior intimation upto the date of the Annual General Meeting ('AGM') as required under Section 136 of the Companies Act, 2013.

Any member desirous of obtaining a copy of the said financial statements may write to the Company Secretary at the Registered Office / Corporate Office of your Company. The financial statements including the consolidated financial statements, financial statements of subsidiaries and all other documents shall also be available on Company's website www.grmrice.com in downloadable format.

SHARE CAPITAL

The paid up equity capital as on March 31, 2023 is Rs. 12,00,00,000/- divided into 6,00,00,000 equity shares of Face Value of Rs. 2 each.

CHANGE IN CAPITAL STRUCTURE AND LISTING OF SHARES

During the year under review there has been no changes in capital structure. However, the Company entire share capital has also been listed on NSE on 7th September, 2022.

The Company's shares are now listed and actively traded on the Bombay Stock Exchange (BSE) and National Stock Exchange of India (NSE).

TRANSFER OF AMOUNTS AND SHARES TO INVESTOR EDUCATION & PROTECTION FUND

Pursuant to the provisions of Section 124 of the Companies Act, 2013 and The Investor Education and Protection Fund Authority (Accounting, Audit, Transfer and Refund) Rules, 2016, read with all relevant notifications as issued by the Ministry of Corporate Affairs from time to time and Amendment thereto, all shares in respect of which dividend has remained unpaid or unclaimed and shares on which the for a period of seven years have been transferred by the Company, within the stipulated due date, to the Investor Education and Protection Fund (IEPF).

The company was not required to transfer any amount to the Investor Education and Protection Fund in terms of Section 125 of the Companies Act, 2013 during the financial year 2022-23.

A Complete List of Shareholders along with folio no or DP ID & Client ID, who have not claimed their dividends and shares for the last seven consecutive years i.e 2015-16 to 2022-23 and whose shares are therefore liable for transfer to the IEPF demat account has been displayed on the website of the company at www.grmrice.com.

Dividend Due to be Transferred to transferred to the IEPF during the Financial Year 2024

The Company has not declared any dividend in the financial year 2015-16, so the company is not required to transfer any amount to IEPF during the financial year 2023-24.

Particulars	Date of Declaration	Date of Completion of seven years	Due Date for Transfer to IEPF	Amount as on 31st March, 2023
Financial Year 2015-16		No Dividend Decl	ared	
Financial Year 2016-17		No Dividend Decl	ared	
Final Dividend 2017-18	29th September, 2018	06th November, 2025	05th December, 2025	1,43,720
Final Dividend 2018-19	30th September, 2019	07th November, 2026	06th December, 2026	2,02,980
Final Dividend 2019-20	30th September, 2020	07th November, 2027	06th December, 2027	91268.97
Interim Dividend 2020-21	10th March, 2021	18th April, 2028	17th May, 2028	2,90,789
Interim Dividend 2021-22	12th August, 2021	20th September, 2028	19th October, 2028	143184.25
Interim Dividend 2021-22	27th October, 2021	05th December, 2028	04th January, 2029	1,57,438
Interim Dividend 2021-22	24th January, 2022	01st March, 2029	31st March, 2029	1,86,326

MATERIAL CHANGES AND COMMITMENTS, IF ANY, AFFECTING THE FINANCIAL POSITION OF THE COMPANY WHICH HAVE OCCURRED BETWEEN THE END OF THE FINANCIAL YEAR OF THE COMPANY TO WHICH THE FINANCIAL STATEMENTS RELATE AND THE DATE OF THE REPORT

There have been no material changes and commitments affecting the affairs/financial position of the Company which have occurred between the end of the financial year to which the financial statements relate and the date of the report.

SEGMENT REPORTING

Your company is engaged and focused on single activity of 'Rice Sheller' to provide better results and to be leader in its core activity.

BOARD OF DIRECTORS

As on March 31, 2023, your Company's Board has a strength of 8 (eight) Directors including 2 (Two) Woman Director. The Chairman of the Board was an Executive Director. The composition of the Board was as below:

Category	Number of Directors	% to Total Number of Directors
Executive Directors	2	25.00
Non Executive, Non Independent Director	2	25.00
Non-Executive-Independent Directors	4	50.00



CHANGES IN BOARD OF DIRECTORS AND KEY MANAGERIAL PERSONNEL

During the Period under review following Changes taken place in Board of Directors and KMP.

Sr. No.	Name of Director and KMP	Designation	Date of Event	Appointment/ Re-Appointment/Cessation/ Change in Designation
1	Jai Kishan Garg	Independent Director	09.06.2022	Cessation
2	Tarun Singh	Additional Cum Independent Director	05.08.2022	Appointment
3	Balveer Singh	Company Secretary and Compliance Officer	22.08.2022	Cessation
4	Manish Kumar	Company Secretary and Compliance Officer	23.08.2022	Appointment
5	Manish Kumar	Company Secretary and Compliance Officer	10.08.2023	Cessation
6	Sachin Narang	Company Secretary and Compliance Officer	11.08.2023	Appointment

AUDIT COMMITTEE

As on March 31, 2023, the Audit Committee of GRM Overseas Limited comprises of following 3 (Three) Members, all are Non-Executive Independent Directors:

Name of the members	Designation
Mr. Raj Kumar Garg	Chairman
Mr. Gautam Gupta	Member
Ms. Nidhi	Member

All the recommendations made by the Audit Committee were accepted by the Board of Directors. The Powers and role of the Audit Committee are included in report on Corporate Governance forming part of this Annual Report

KEY MANAGERIAL PERSONNEL

The following employees were designated as whole-time key managerial personnel by the Board of Directors during the year under review and the date of this report:

- (i) Mr. Atul Garg, Managing Director
- (ii) Mr. Balveer Singh- Company Secretary (until 22.08.2022)
- (iii) Mr. Manish Kumar Company Secretary (w.e.f. 23.08.2022 and until 10.08.2023)
- (iv) Mr. Sachin Narang- Company Secretary (w.e.f 11.08.2023)

DIRECTOR NOMINATION AND REMUNERATION COMMITTEE:

The Board has on the recommendation of the Nomination & Remuneration Committee (the 'NRC") has framed a policy for selection and appointment of Directors, Senior Management and their remuneration. The Remuneration Policy is stated in the Corporate Governance Report and placed on the website of company at www.grmrice.com.

As on March 31, 2023, the Nomination and Remuneration Committee of GRM Overseas Limited comprises of following 3 (Three) Members, all are Non-Executive Independent Directors:

Name of the members	Designation
Mr. Raj Kumar Garg	Chairman
Mr. Gautam Gupta	Member
Ms. Nidhi	Member

NUMBER OF MEETINGS OF THE BOARD

During the Financial Year 2022-23, 10 (Ten) Board meetings were held on as follows:

Sr. No.	Date of Board Meetings
1	16th May, 2022
2	24th June, 2022
3	05th August, 2022
4	10th August, 2022
5	17th August, 2022
6	22nd August, 2022
7	29th October, 2022
8	14th November, 2022
9	24th November, 2022
10	10th February, 2023

For details thereof kindly refer to the section 'Board Meeting and Procedures - Details of Board Meetings held and attended by the directors during the financial year 2022-23 in the report of Corporate Governance forming part of this Annual Report.

STATEMENT ON ANNUAL EVALUATION OF THE BOARD, COMMITTEES AND INDIVIDUAL DIRECTORS

The Board has laid down the manner and criteria of evaluation of the Board of its own, Committees and Individual Directors in which annual evaluation of the Board, Committees of the Board and Individual Directors would be evaluated. The said criteria are aligned with the SEBI circular dated 5th January 2017 on 'Guidance Note on Board Evaluation'. The evaluation includes various criteria including performance, knowledge, roles and responsibilities etc.

The Board of Directors has evaluated its Committees, Individual Directors (i.e. Executive and Non-executive Director) and the Board itself. After evaluation, the Board found their performances upto the mark and satisfactory. The Nomination and Remuneration Committee has also evaluated the individual performance of each Director and found it satisfactory.



DIRECTORS' RESPONSIBILITY STATEMENT

Pursuant to the provisions under Section 134(5) of the Companies Act, 2013, with respect to Directors' Responsibility Statement, the Directors confirm:

- i) that in the preparation of the Annual Accounts for the year ended March 31, 2023, the applicable Indian Accounting standards (Ind AS) have been followed and that there are no material departures;
- ii) that appropriate accounting policies have been selected and applied consistently and judgments and estimates that are reasonable and prudent have been made so as to give a true and fair view of the state of affairs as at March 31, 2023 and of the profit of the Company for the Financial year ended on March 31, 2023:
- iii) that proper and sufficient care has been taken for the maintenance of adequate accounting records in accordance with the provisions of the Companies Act, 2013 for safeguarding the assets of the Company and for preventing and detecting fraud and other irregularities;
- iv) that the annual accounts for the year ended March 31,2023 have been prepared on a going concern basis;
- v) that they had laid down internal financial controls to be followed by the Company and that such internal financial controls are adequate and were operating effectively; and
- vi) that they had devised proper systems to ensure compliance with the provisions of all applicable laws and that such systems were adequate and operating effectively.

DECLARATION BY INDEPENDENT DIRECTOR(S) AND RE-APPOINTMENT, IF ANY

All Independent Directors have submitted their disclosures to the Board that they fulfill all the requirements as stipulated in Section 149(6) of the Companies Act, 2013 read with SEBI Listing Regulations, so as to qualify themselves to be appointed as Independent Directors under the provisions of the Companies Act, 2013 and SEBI Listing Regulations.

OPERATIONS, PERFORMANCE AND FUTURE OUTLOOK OF THE COMPANY

A detailed review of operations and performance and future outlook of the Company is given separately under the head 'Management Discussion & Analysis' pursuant to Regulation 34 read with Part B of Schedule V of SEBI Listing Regulations, and the same is annexed and forms part of this Annual Report.

PARTICULARS OF REMUNERATION OF DIRECTORS AND KMPs

A statement containing the details of the Remuneration of Directors and KMPs as required under Section 197(12) of the Companies Act, 2013 read with Rule 5 of the Companies (Appointment and Remuneration of Managerial Personnel) Rules, 2014 is attached as part of this Report as **Annexure-2**.

EXTRACT OF ANNUAL RETURN

Pursuant to the provisions of Section 92(3) of the Companies Act, 2013 read with Rule 12 of the Companies (Management and Administration) Rules, 2014, The Annual Return of your Company is available on its corporate website at https://www.grmrice.com.

AUDITORS AND AUDITORS' REPORT

i) STATUTORY AUDITORS

The Statutory Auditors- M/s Vinod Kumar & Associates., Chartered Accountants, have submitted their Report on the Financial Statements of the Company for the FY 2022-23, which forms part of the Annual Report 2022-23. The Notes on financial statement referred to in the Auditors' Report are self-explanatory and do not call for any further comments or explanations. The Auditors' Report does not contain any qualification, reservation or adverse remark.

There have been no instances of fraud reported by the Statutory Auditors under Section 143(12) of Companies Act, 2013 read with rules framed thereunder, either to the Company or to the Central Government.

ii) SECRETARIAL AUDITORS

Pursuant to the provisions of Section 204 of the Companies Act, 2013 read with Companies (Appointment and Remuneration of Managerial Personnel) Rules, 2014, the Company has appointed M/s Devesh Arora & Associates, Company Secretaries, having their office at, 48/16, Back Side, 2nd Floor, Ashok Nagar, New Delhi-110018 to undertake the Secretarial Audit functions of the Company.

The Secretarial Audit Report submitted by M/s Devesh Arora & Associates, in the prescribed form MR- 3 is attached as 'Annexure 3' which forms part of this Report.

The Secretarial Audit report does not contain any qualification, reservation or adverse remark or disclaimer made by the company secretary in practice.

CORPORATE SOCIAL RESPONSIBILITY INITIATIVES

The company has duly constituted the CSR Committee, which is responsible for fulfilling the CSR objectives of the company. The Corporate Social Responsibility Committee (the "CSR Committee") has formulated and recommended to the Board, a Corporate Social Responsibility Policy (the "CSR Policy") indicating the activities to be undertaken by the Company, which has been approved by the Board. The Company has been actively participating in CSR activities and manages and supports various charitable and philanthropic work in the vicinity where it operates. The CSR policy of the company on corporate social responsibility initiatives is place on website of company at www.grmrice.com.The Annual Report on CSR activities is annexed herewith as **Annexure 4** to this report.

ENERGY CONSERVATION, RESEARCH AND DEVELOPMENT, TECHNOLOGY ABSORPTION AND FOREIGN EXCHANGE EARNINGS AND OUTGO

Pursuant to provisions of Section 134 of the Companies Act, 2013 read with Rule 8(3) of the Companies (Accounts) Rules, 2014 the details of activities in the nature of Energy Conservation, Research and Development, Technology Absorption and Foreign Exchange Earnings and Outgo is attached as Annexure 5 and forms integral part of this Report.

INTERNAL CONTROL SYSTEMS AND THEIR ADEQUACY

The Company has an Internal Control System, commensurate with the size, scale and complexity of its operations. The scope and authority of the Internal Audit function is defined in the Internal Audit Manual. To maintain its objectivity and independence, the Internal Audit function reports to the Chairman of the Audit Committee of the Board & to the Chairman & Managing Director.



The Internal Audit Department monitors and evaluates the efficacy and adequacy of internal control system in the Company, its compliance with operating systems, accounting procedures and policies at all locations of the Company. Based on the report of internal audit function, process owners undertake corrective action in their respective areas and thereby strengthen the controls. Significant audit observations and recommendations along with corrective actions thereon are presented to the Audit Committee of the Board.

DISCLOSURE ON DEPOSITS UNDER CHAPTER V

The Company has neither accepted nor renewed any deposits during the Financial Year 2022-23 in terms of Chapter V of the Companies Act, 2013. Further, the Company is not having any unpaid or unclaimed deposits at the end of the Financial Year.

POLICY ON PREVENTION OF SEXUAL HARASSMENT AT WORKPLACE

The Board of Directors of the Company has laid down a policy on prevention of sexual harassment at the workplace. A Complaint Committee has also been formed by the Board of Directors to look into the complaints received, if any.

RISK MANAGEMENT POLICY

The Board of Directors of the Company in its meeting held on 12th August, 2021 adopted risk management policy in Accordance with regulation 17 and 21 of SEBI (Listing Obligations and Disclosure Requirement), 2015. The Risk Management Committee periodically review and evaluate the risk management system of the Company so that the management controls the risks through properly defined network.

The Company manages, monitors and reports on the principal risks and uncertainties that can impact its ability to achieve its strategic objectives. The Company's management systems, organizational structures, processes, standards, together form the Best Management System (BMS) that governs how the Company conducts the business and manages associated risks.

The Company has introduced several improvements such as Internal Controls Management and processes to drive a common integrated view of risks, optimal risk mitigation responses and efficient management of internal control and assurance activities. This integration is enabled by Internal Audit methodologies and processes.

PARTICULARS OF LOANS, GUARANTEES OR INVESTMENTS:

The Details related to Loans, Guarantee, and investments covered under the provisions of Section 186 of the Companies Act, 2013 are provided in the notes to the financial statements.

RELATED PARTY TRANSACTIONS:

During the year under review, the Board has adopted a policy to regulate the transactions of the Company with its related parties. As per policy, all the related party transactions required prior approval of Audit Committee and Board of Directors of the Company. Prior approval of shareholders of the Company is also required for certain related party transactions as prescribed under Companies Act, 2013 and listing Regulations. The said policy is available at the company website i.e www.grmrice.com.

All related party transactions that were entered into during the financial year were on arm's length basis and were in the ordinary course of the business. There are no materially significant related party transactions made by the company with promoters, key managerial personnel or other designated persons which may have potential conflict with interest of the company at large. (AOC-2 Annexure 6)

CORPORATE GOVERNANCE

The Corporate Governance report which form an integral part of this Report, are set out as separate Annexures, together with the Certificate from the Practicing Company Secretary regarding compliance with the requirements of Corporate Governance as stipulated in Listing Obligation and Disclosure Requirements) 2015. (Annexure -7)

DISCLOSURE ON VIGIL MECHANISM (WHISTLE BLOWER POLICY)

Pursuant to Regulation 22 of SEBI Listing Regulations, your Company has established a mechanism called Vigil Mechanism (Whistle Blower Policy)' for directors and employees to report to the appropriate authorities of unethical behaviour, actual or suspected, fraud or violation of the Company's code of conduct or ethics policy and provides safeguards against victimization of employees who avail the mechanism. The policy permits all the directors and employees to report their concerns directly to the Chairman of the Audit Committee of the Company.

The Vigil Mechanism (Whistle Blower Policy)' as approved by the Board, is uploaded on the Company's website.

MATERIAL ORDERS BY GOVERNING AUTHORITIES

There were no significant or material orders passed by any governing authority of the Company including regulators, courts or tribunals, which could affect the going concern status and the Company's operations in future.

FINANCE

Cash and cash equivalents as at March 31, 2023 was Rs.111.10 lakh. The company continues to focus on judicious management of its working capital, Receivables, inventories and other working capital parameters were kept under strict check through continuous monitoring.

INDUSTRIAL RELATIONS

During the year under review, your Company enjoyed cordial relationship with workers and employees at all levels.

BOARD EVALUATION

Pursuant to the provisions of the Companies Act, 2013 and applicable provisions of the SEBI (LODR) Regulations, 2015 the Board has carried out an evaluation of its own performance, the directors individually as well as the evaluation of the working of its Audit, Nomination & Remuneration Committees. The manner in which the evaluation has been carried out has been explained in the Corporate Governance Report.

CODE OF CONDUCT

The Board of Directors has approved a Code of Conduct which is applicable to the Members of the Board and all employees in the course of day to day business operations of the company. The Company believes in "Zero Tolerance" against bribery, corruption and unethical dealings / behaviors of any form and the Board has laid down the directives to counter such acts. The code laid down by the Board is known as "Code of Conduct for Board Member and Senior Management" which forms an Appendix to the Code. The Code has been posted on the Company's website www.grmrice.com.

The Code lays down the standard procedure of business conduct which is expected to be followed by the Directors and the designated employees in their business dealings and in particular on matters relating to



integrity in the workplace, in business practices and in dealing with stakeholders. The Code gives guidance through examples on the expected behaviour from an employee in a given situation and the reporting structure.

All the Board Members and the Senior Management personnel have confirmed compliance with the Code. All Management Staff were given appropriate training in this regard.

PREVENTION OF INSIDER TRADING:

The Company has adopted a Code of Conduct for Prevention of Insider Trading with a view to regulate trading in securities by the Directors and designated employees of the Company. The Code requires pre-clearance for dealing in the Company's shares and prohibits the purchase or sale of Company shares by the Directors and the designated employees while in possession of unpublished price sensitive information in relation to the Company and during the period when the Trading Window is closed. The Board is responsible for implementation of the Code.

All Board Directors and the designated employees have confirmed compliance with the Code.

MANAGEMENT DISCUSSION AND ANALYSIS REPORT

As required by Regulation 34 read with Para B of Schedule V of Securities and Exchange Board of India (Listing Obligations and Disclosure Requirements) Regulations, 2015 {'SEBI (LODR) Regulations, 2015}, a detailed 'Management Discussion and Analysis Report' (MDA) is attached as a separate section forming part of the Annual Report. More details on operations and a view on the outlook for the current year are also given in the 'Management Discussion and Analysis Report'.

BUSINESS RESPONSIBILITY AND SUSTAINABILITY REPORT

The Business Responsibility Report of your Company for the Financial Year 2022-23 forms part of this Annual Report as required under Regulation 34(2)(f) of the Securities and Exchange Board of India (Listing Obligations and Disclosure Requirements) Regulations, 2015

HEALTH, SAFETY AND ENVIRONMENT PROTECTION

The Company has complied with all the applicable environmental law and labour laws. The Company has been complying with the relevant laws and has been taking all necessary measures to protect the environment and maximize worker protection and safety.

DISCLOSURES UNDER SEXUAL HARASSMENT OF WOMEN AT WORKPLACE (PREVENTION, PROHIBITION & REDRESSAL) ACT, 2013

The Board of Directors of the Company has laid down a policy on prevention of sexual harassment at the workplace.

A Complaint Committee has also been formed by the Board of Directors to look into the complaints received, if any.

The Company recognizes the 'corporate responsibility to respect human rights', a complaint committee (CC) has been set up at all operations locations of the Company where employees can register their complaint against sexual harassment. The Company is committed to providing work environment that ensures every employee is treated with dignity and respect and afforded equitable treatment. This is supported by the Prevention of Sexual Harassment Policy which ensures a free and fair enquiry process with clear timelines for resolution in line with

the requirements of the Sexual Harassment of Women at the Workplace (Prevention, Prohibition & Redressal) Act, 2013, to redress complaints received regarding sexual harassment at all locations and adopted a policy on prevention of sexual harassment at workplace.

The following is a summary of sexual harassment complaints received and disposed off during the year 2022-23.

No of complaints received : Nil No of complaints disposed off : Nil

ACKNOWLEDGEMENT

The Board of Directors of the Company acknowledges with gratitude the co-operation and assistance provided to your Company by its bankers, financial institutions, government and other agencies. Your Directors thank the customers, vendors and other business associates for their continued support in the company's growth.

Your Directors also wish to place on record their appreciation to the contribution made by the employees and workers of the Company, because of which, the Company has achieved impressive growth through the competence, hard work, solidarity and co-operation at all levels. The Board would like to place its sincere gratitude to its valued shareholders for their continued support to the Company and its trust and confidence on the Board of Directors.

FOR AND ON BEHALF OF THE BOARD OF DIRECTORS

Sd/-Atul Garg

Managing Director & Chairperson

DIN: 02380612

Sd/-

Mamta Garg
Director

DIN: 05110727

Place : Panipat Date: 22.08.2023

Registered Office:

T (+91) 011-47330330
E investor.relations@grmrice.com
CIN L74899DL1995PLC064007
W www.grmrice.com





Form AOC-1

Statement containing salient features of the financial statement of subsidiaries/ Associate companies/ joint ventures

(Pursuant to first proviso to sub-section (3) of Section 129 read with rule 5 of the Companies (Accounts) Rules, 2014)

Part "A": Subsidiaries

(Amount in Lakh)

Name of Subsidiary	GI	RM Foodkraft	GRM	International		GRM Fine
		ivate Limited		Holding Ltd		Foods Inc.
Reporting period for the	2022-23	2021-22	2022-23	2021-22	2022-23	2021-22
subsidiary concerned,						
if different from the						
holding company's						
reporting period						
Reporting currency	INR	INR	Pound	Pound	\$	\$73.50
and Exchange rate as				100.95		
on the last date of the						
relevant Financial year						
in the case of foreign						
subsidiaries						
Share capital (Rs.)	11.50	11.50	142.18	142.18	5.97	5.97
Reserves & surplus	2,820.85	885.69	(827.17)	(703.35)	(11.48)	(11.05)
Total assets	4,218.95	2541.88	500.21	1111.00	7.99	7.37
Total Liabilities	1,386.60	1,644.69	1185.20	1111.00	13.50	12.45
Investments	1182.00	156.00	5.97	5.97	Nil	Nil
Turnover	26,398.58	18924.65	687.80	2311.33	-	-
Profit before taxation	1,367.35	703.63	(103.54)	(18.08)	-	-
Provision for taxation	355.59	179.15	-	-	-	-
Profit after taxation	1,935.16	524.48	(103.54)	(18.08)	-	-
Proposed Dividend	Nil	Nil	Nil	Nil	Nil	Nil
% of shareholding	94.69%	86.96%	100%	100%	100%	100%

The following information shall be furnished:-

- 1. Names of subsidiaries which are yet to commence operations –NA
- 2. Names of subsidiaries which have been liquidated or sold during the year NA

Part "B": Associates and Joint Ventures

Statement pursuant to Section 129 (3) of the Companies Act, 2013 related to Associate Companies and Joint Ventures

Part B of the Annexure is not applicable as there are no associate companies/joint ventures of the Company as on March 31, 2023.

FOR AND ON BEHALF OF THE BOARD GRM OVERSEAS LIMITED

04/

3u/-	Su/-
Mamta Garg	Atul Garg
Director	Managing Director & Chairperson
DIN:05110727	DIN: 02380612
	Mamta Garg Director

641

CA. Mukesh Dadhich Sd/- Sd/- Yedant Garg Sachin Narang Membership No. 511741 Chief Financial Officer Company Secretary

Place: Panipat Dated: 22.08.2023

Disclosure pursuant to Section 197(12) of the Companies Act, 2013, read with Rule 5 of Companies (Appointment and Remuneration of Managerial Personnel) Rules, 2014 as amended by Companies (Appointment and Remuneration of Managerial Personnel) Amendment Rules, 2016.

A. Top ten employees in terms of remuneration drawn during the year

S. No.	Name	Designation	Nature of Employement (Contractual / Otherwise	Qualification	Experience	Date of Joining	Age	Current Salary	Salary in Previous Company	Number of Share of Company	Relation with Director / Manager of Company
~	Mr. Vedant Garg	Chief Financial Officer	Permanent	BSC in Business Studies	ო	28.07.2020	25	0000096	Y Z	Ē	Son of Mrs. Mamta Garg, Director of the company
2	Mr. Abhishek Singh	G.M-International Marketing	Permanent	B.Tech, MBA	10	01.04.2022	33	1800000	1800000	Ē	AN
က	Mr. Suresh Kumar Sharma*	Vice President- Banking & Finance	Permanent	B.A, CAIIB, AIB (London)	40	01.09.2022	69	560000	1200000	Ξ̈̈́Z	NA
4	Mr. Raj Kumar Garg	Manager (Commercial)	Permanent	B.Com	31	03.01.1995	64	771200	ΝΑ	ΞĪ	NA
2	Mr. Anil Kumar Nijhawan	Sr. Manager (Accounts)	Permanent	MBA Finance	28	09.06.2018	56	771200	000006	54	NA
9	Mr. Naveen Kumar	Sr. Manager (Logistics)	Permanent	MBA, B.com	12	02.07.2018	35	705500	825000	ΙΞ	NA
_	Mr. Sanjeev Kumar Goel	Manager (Accounts)	Permanent	B.Com	27	01.01.1996	47	612700		ΙΞ	NA
∞	Mr. Amod Kumar Varma	Lab Incharge- Laboratory	Permanent	BSC	22	01.12.2018	52	628400		ΙΪ	NA
6	Mr. Balbir Singh	Plant Engineer	Permanent	Diploma in Medical Engineering	27	02.11.2016	61	563600		Ξ	NA
10	Mr. Balram Chaudhary	Warahouse Manager- Production	Permanent	B.A	22	01.05.2019	69	556100		ij	¥ Z

Note: Mr. Suresh Kumar Sharma has joined the organisation w.e.f 01.09.2022 designated as Vice President-Banking & Finance, his salary calculated from the date of joining of the organisation.



- B. Employed throughout the financial year and were in receipt of remuneration not less than Rupees one crore and two lacs per annum NA
- C. Employed for part of the financial year and were in receipt of remuneration not less than Rupees eight lacs fifty thousand per Month: NA

Note: None of the employees was in receipt of remuneration in excess of that drawn by Managing Director.

Other Details pertaining to remuneration

(i) The percentage increase in remuneration of each Director, Chief Financial Officer and Company Secretary during the financial year 2022-23, ratio of the remuneration of each director to the median remuneration of the employees of the Company for the financial year 2022-23 and the comparison of remuneration of each Key Managerial Personnel (KMP) against the performance of the Company are as under:

Sr. No.	Name of Director/ KMP-Designation	Remuneration of Director/ KMP for Financial Year 2022-23 (in Lacs)	% increase in remuneration in the financial year 2022-23	Ratio of remuneration of Each Director/ to median remuneration of employees
1	Mr. Hukam Chand Garg-Chairman	Nil	Nil	NA
2	Mr. Atul Garg-Managing Director	168	Nil	61.10
3	Mrs. Nidhi-Director	Nil	Nil	NA
4	Mr. Nipun Jain-Director	Nil	Nil	NA
5	Mr. Raj Kumar Garg-Director	Nil	Nil	NA
6	Mrs. Mamta Garg-Director	96	Nil	34.91
7	Mr. Gautam Gupta-Director	Nil	Nil	NA
8	Mr. Vedant Garg – CFO	96	Nil	NA
9	Mr. Balveer Singh- Company Secretary	1.41	Nil	NA
10	Mr. Manish Kumar- Company Secretary	3.60	Nil	NA

- (ii) The median remuneration of employees of the Company during the financial year was Rs 2.75 lakh. p.a.
- (iii) In the financial year, there was an increase in the median remuneration of employees by 3.38%.
- (iii) There were 107 permanent employees on the rolls of Company as on March 31, 2023.
- (iv) Average percentile increase made in the salaries of the employees other than the managerial personnel in the last financial year i.e., 2022-23 was 2.99% whereas the percentile increase in the managerial remuneration for the same financial year was 3.44%
- (vi) It is hereby affirmed that the remuneration paid is as per the Remuneration Policy for Directors, Key Managerial Personnel, Senior Management Personnel and other employees.

FOR AND ON BEHALF OF THE BOARD OF DIRECTORS GRM OVERSEAS LIMITED

Sd/- Sd/Atul Garg Mamta Garg
pairperson Director

Managing Director & Chairperson DIN: 02380612 DIN: 05110727

Date: 22.08.2023 Place: Panipat

Annexure-3

Form No. MR-3

SECRETARIAL AUDIT REPORT For the Financial Year Ended 31st March, 2023

[Pursuant to section 204(1) of the Companies Act, 2013 and Rule No.9 of the Companies (Appointment and Remuneration Personnel) Rules, 2014]

To,

The Members of

GRM OVERSEAS LIMITED

We have conducted the secretarial audit of the compliance of applicable statutory provisions and the adherence to good corporate practices by GRM Overseas Limited (hereinafter called "the Company"). The Secretarial Audit was conducted in a manner that provided us a reasonable basis for evaluating the corporate conducts/ statutory compliances and expressing our opinion thereon.

Based on our verification of the Company's books, papers, minute books, forms and returns filed and other records maintained by the Company and also the information provided by the Company, its officers, agents and authorized representatives during the conduct of secretarial audit, we hereby report that in our opinion, the Company has, during the audit for the financial year ended on 31st March, 2023, complied with the statutory provisions listed hereunder and also that the Company has proper board-processes and compliance-mechanism in place to the extent, in the manner and subject to the reporting made hereinafter.

We have examined the books, papers, minute books, forms and returns filed and other records maintained by the Company for the financial year ended 31st March, 2023, in accordance to the provisions of:

- I. The Companies Act, 2013 ("the Act") and the Rules made thereunder to the extent applicable;
- II. The Securities Contracts (Regulation) Act, 1956 ('SCRA') and the Rules made thereunder;
- III. The Depositories Act, 1996 and the Regulations and Bye-laws framed thereunder;
- IV. Foreign Exchange Management Act, 1999 and the Rules and Regulations made thereunder to the extent of Foreign Direct Investment and Overseas Direct Investment;
- V. The following Regulations and Guidelines prescribed under the Securities and Exchange Board of India Act, 1992 ('SEBI Act') to the extent applicable to the Company:
 - a. The Securities and Exchange Board of India (Substantial Acquisition of Shares and Takeovers) Regulations, 2011;
 - b. The Securities and Exchange Board of India (Prohibition of Insider Trading) Regulations, 2015;
 - c. The Securities and Exchange Board of India (Issue of Capital and Disclosure Requirements) Regulations, 2018;
 - d. The Securities and Exchange Board of India (Issue and Listing of Debt Securities) Regulations, 2008;
 - e. The Securities and Exchange Board of India (Delisting of Equity Shares) Regulations, 2021;
 - f. The Securities and Exchange Board of India (Buy-back of Securities) Regulations, 2018;
 - g. The Securities and Exchange Board of India (Registrars to an Issue and Share Transfer Agents)
 Regulations, 1993 regarding the Companies Act and dealing with client;
 - h. The Securities and Exchange Board of India (Listing Obligations and Disclosure Requirements) Regulations, 2015.
 - i. The Securities and Exchange Board of India (Depositories and Participants) Regulations, 2018



VI. For review of other sector specific laws as applicable to the Company, in view of the manufacturing units at diverse locations across the country, it was not feasible to review compliance management system prevailing in the Company

Moreover, it was noted that there were no instances requiring compliance with the provisions of the laws indicated at point (d), (e), and (f) of para (v) mentioned hereinabove during the period under review as said regulations were not applicable to the Company.

We have also examined compliance with the applicable clauses of the Secretarial Standard-1 and Secretarial Standard-2 formulated by The Institute of Company Secretaries of India and notified by Ministry of Corporate Affairs.

We further report that:

The Board of Directors of the Company is duly constituted with proper balance of Executive Directors, Non-Executive Directors and Independent Directors. The changes in the composition of the Board of Directors during the financial year under review were in accordance and compliance with law.

Adequate notice is given to all Directors to schedule the Board Meetings, agenda and detailed notes on agenda were sent at least seven days in advance, and a system exists for seeking and obtaining further information and clarifications on the agenda items before the meeting and for meaningful participation at the meeting. During the period, all the decisions in the Board meetings were carried out unanimously.

We further report that there are adequate systems and processes in the Company commensurate with the size and operations of the Company to monitor and ensure compliance with applicable laws, rules, regulations and guidelines.

We further report that during the audit period, the Company had declared an interim dividend of Rs. 0.25, per equity share of Rs. 2 each on 25th May 2022, and Rs. 0.20, Per equity Share of Rs. 2 each on 26th August, 2022 for FY 2022-23.

We further report that there has been no instance of following during the audit period:

- Public/ Rights/ / Debentures/ Sweat equity.
- Redemption/ Buy-Back of securities.
- Major Decision taken by the Members in pursuance to section 180 of the Companies Act, 2013.
- Merger/ Amalgamation/ Reconstruction etc.
- Foreign Technical Collaborations.

For Devesh Arora & Associates **Company Secretaries**

> Sd/-**CS Devesh Arora** Mem. No.: 49034 COP: 17860 Peer Review

Certificate No. -2080/2022

UDIN: A049034E000830826

Date: 21.08.2023 Place: New Delhi

Note: This report is to be read with our letter of even date which is annexed as Annexure -A and forms an integral part of this report.

Annexure -A

To,

The Members of GRM OVERSEAS LIMITED

Our report of even date is to be read along with this letter.

- 1. Maintenance of Secretarial records is the responsibility of the management of the Company. Our responsibility is to express an opinion on these secretarial records based on our audit.
- 2. We have followed the audit practices and processes as were appropriate to obtain reasonable assurance about the correctness of the contents of the Secretarial records. The verification was done on the test basis to ensure that correct facts are reflected in Secretarial records. We believe that the processes and practices, we followed provide a reasonable basis for our opinion.
- 3. We have not verified the correctness and appropriateness of financial records and Books of Accounts of the Company.
- 4. Where ever required, we have obtained the Management representation about compliance of laws, rules and regulations and happenings of events etc.
- 5. The compliance of provisions of Corporate and other applicable laws, rules, regulations, standards is the responsibility of the management. Our examination was limited to the verification of procedures on test basis.
- 6. The Secretarial Audit Report is neither an assurance as to the future viability of the Company nor of efficacy or effectiveness with which the management has conducted the affairs of the Company.

Date: 21.08.2023 Place: New Delhi

For Devesh Arora & Associates
Company Secretaries

Sd/-CS Devesh Arora Mem. No.: 49034

> COP: 17860 Peer Review

Certificate No. -2080/2022

UDIN: A049034E000830826



Form No. MR-3

SECRETARIAL AUDIT REPORT (MATERIAL UNLISTED SUBSIDIARY COMPANY) For the Financial Year Ended 31st March, 2023

[Pursuant to section 204(1) of the Companies Act, 2013 and Rule No.9 of the Companies (Appointment and Remuneration Personnel) Rules, 2014]

To,

The Members of

GRM FOODKRAFT PRIVATE LIMITED

We have conducted the secretarial audit of the compliance of applicable statutory provisions and the adherence to good corporate practices by GRM Foodkraft Private Limited (hereinafter called "the Company"). Secretarial Audit was conducted in a manner that provided us a reasonable basis for evaluating the corporate conducts/ statutory compliances and expressing our opinion thereon.

Based on our verification of the Company's books, papers, minute books, forms and returns filed and other records maintained by the Company and also the information provided by the Company, its officers, agents and authorized representatives during the conduct of secretarial audit, we hereby report that in our opinion, the Company has, during the audit for the financial year ended on 31st March, 2023, complied with the statutory provisions listed hereunder and also that the Company has proper board-processes and compliance-mechanism in place to the extent, in the manner and subject to the reporting made hereinafter.

We have examined the books, papers, minute books, forms and returns filed and other records maintained by the Company for the financial year ended 31st March, 2023, in accordance to the provisions of:

- I. The Companies Act, 2013 ("the Act") and the Rules made thereunder to the extent applicable;
- II. The Securities Contracts (Regulation) Act, 1956 ('SCRA') and the Rules made thereunder;
- III. The Depositories Act, 1996 and the Regulations and Bye-laws framed thereunder;
- IV. Foreign Exchange Management Act, 1999 and the Rules and Regulations made thereunder to the extent of Foreign Direct Investment and Overseas Direct Investment; (Not applicable to the Company during the Audit Period)
- V. The following Regulations and Guidelines prescribed under the Securities and Exchange Board of India Act, 1992 ('SEBI Act') to the extent applicable to the Company:
 - a) The Securities and Exchange Board of India (Substantial Acquisition of Shares and Takeovers) Regulations, 2011; (Not applicable to the Company)
 - b) The Securities and Exchange Board of India (Prohibition of Insider Trading) Regulations, 2015; (Not applicable to the Company)
 - c) The Securities and Exchange Board of India (Issue of Capital and Disclosure Requirements) Regulations, 2018; (Not applicable to the Company)
 - d) The Securities and Exchange Board of India (Issue and Listing of Debt Securities) Regulations, 2008; (Not applicable to the Company)
 - e) The Securities and Exchange Board of India (Registrars to an Issue and Share Transfer Agents) Regulations, 1993 regarding the Companies Act and dealing with client; (Not applicable to the Company)
 - f) The Securities and Exchange Board of India (Listing Obligations and Disclosure Requirements) Regulations, 2015 (as amended from time to time).
 - VI. Other Laws which are applicable to the Company:
 - The Employees' Provident Fund & Miscellaneous Provisions Act, 1952.
 - The Employees State Insurance Act, 1948.
 - The Payment of Gratuity Act, 1972.

- The Labour Laws and Law relating to Payment of Wages.
- Sexual Harassment of Women at Work Place (Prevention, Prohibition and Redressal) Act, 2013.
- Miscellaneous Acts:
- a) The Water (Prevention and Control of Pollution) Act, 1974.
- b) The Air (Prevention and Control of Pollution) Act, 1981.
- c) The Environment (Protection) Act, 1986.
- d) The Factories Act, 1948.
- e) The Industries (Development & Regulation) Act, 1951.
- f) Legal Metrology Act, 2009

We have also examined compliance with the applicable clauses of the Secretarial Standard-1 and Secretarial Standard-2 formulated by The Institute of Company Secretaries of India and notified by Ministry of Corporate Affairs.

We further report that during the audit period:

The Board of Directors of the Company is duly constituted. The changes in the composition of the Board of Directors during the financial year under review were in accordance and compliance with law.

Adequate notice is given to all Directors to schedule the Board Meetings, agenda and detailed notes on agenda were sent at least seven days in advance, and a system exists for seeking and obtaining further information and clarifications on the agenda items before the meeting and for meaningful participation at the meeting. During the period, all the decisions in the Board meetings were carried out unanimously.

We further report that there are adequate systems and processes in the Company commensurate with the size and operations of the Company to monitor and ensure compliance with applicable laws, rules, regulations and guidelines.

We further report that there has been no instance of following during the audit period:

- 1. Public/ Rights/ Debentures/ Sweat equity.
- 2. Redemption/ Buy-Back of securities.
- 3. Major Decision taken by the Members in pursuance to section 180 of the Companies Act, 2013.
- 4. Merger/ Amalgamation/ Reconstruction etc.
- 5. Foreign Technical Collaborations.

We also report that the compliances of other applicable laws, as listed in Para (VI) above, are based on the Management Certifications.

Date: 21.08.2023 Place: New Delhi

For Devesh Arora & Associates
Company Secretaries

Sd/-CS Devesh Arora Mem. No.: 49034 COP: 17860

Peer Review Certificate No. -2080/2022

UDIN: A049034E000830947

Note: This report is to be read with our letter of even date which is annexed as Annexure –A and forms an integral part of this report.



Annexure -A

To,

The Members of GRM FOODKRAFT PRIVATE LIMITED

Our report of even date is to be read along with this letter.

- 1. Maintenance of Secretarial records is the responsibility of the management of the Company. Our responsibility is to express an opinion on these secretarial records based on our audit.
- 2. We have followed the audit practices and processes as were appropriate to obtain reasonable assurance about the correctness of the contents of the Secretarial records. The verification was done on the test basis to ensure that correct facts are reflected in Secretarial records. We believe that the processes and practices, we followed provide a reasonable basis for our opinion.
- 3. We have not verified the correctness and appropriateness of financial records and Books of Accounts of the Company.
- 4. Where ever required, we have obtained the Management representation about compliance of laws, rules and regulations and happenings of events etc.
- 5. The compliance of provisions of Corporate and other applicable laws, rules, regulations, standards is the responsibility of the management. Our examination was limited to the verification of procedures on test basis.
- 6. The Secretarial Audit Report is neither an assurance as to the future viability of the Company nor of efficacy or effectiveness with which the management has conducted the affairs of the Company.

Date: 21.08.2023 Place: New Delhi

For Devesh Arora & Associates
Company Secretaries

Sd/-

CS Devesh Arora Mem. No.: 49034

COP: 17860

Peer Review

Certificate No. -2080/2022

UDIN: A049034E000830947

Annexure-4

THE ANNUAL REPORT ON CORPORATE SOCIAL RESPONSIBILITY (CSR) ACTIVITIES FOR FINANCIAL YEAR 2022-23

(As prescribed under Section 135 of the Companies Act, 2013 and The Companies (Corporate Social Responsibility Policy) Rules 2014)

Your company believes that Corporate Social Responsibility (CSR) is a means to achieve a balance of economic, environmental and social imperatives, while addressing the expectations of shareholders and all stakeholders. It is a responsible way of doing business. At GRM Overseas Limited, our CSR strategy focuses on aligning corporate goals with development goals thereby enabling inclusive growth. Through the CSR initiatives, your Company strives to provide equitable opportunities for sustainable growth to the less privileged section of the society in association with like-minded institutions in this reporting year.

Management vision

Brief outline on CSR Policy of the Company

1)

The Board of Directors and the management of the GRM Overseas Limited are committed to assisting the under privileged and needy section of the society and to help building a sustainable way of living for them. The management believes that in the long-term, this is the best way for business to grow. The Company believes that its geographical spread will help them to undertake such activities.

To pursue these objectives we will continue to:

- 1. Work actively in areas of eradication of hunger and poverty, provide opportunity and financial assistance for the promotion of education, provide medical aid to the needy and downtrodden.
- 2. Collaborate with like minded bodies like Voluntary organizations, charitable trusts, governments and academic institutes in pursuit of our goals.
- 3. Interact regularly with stakeholders, review and publicly report our CSR initiatives

The Company has adopted the CSR policy which is in compliance with Schedule VII read with Section 135 of the Companies Act, 2013.

2) Composition of CSR committee:

As required under section 135 of the Companies Act, 2013 the company has formed a CSR committee consisting of the following members:

S. No.	Name of Director	Designation/Nature of Directorship	Number of meetings of CSR Committee held during the year	attended during
1	Mr. Hukam Chand Garg	Chairman (Till 24th May, 2023)	1	1
2	Mr. Atul Garg	Member (Till 24th May, 2023) and Chairman (w.e.f 25th May, 2023)	1	1
3	Mrs. Mamta Garg	Member (w.e.f 24th May, 2023)	NA	NA
4.	Mrs. Nidhi	Member	1	1

Notes:

- a) Mr. Hukam Chand Garg resigned from the position of Chairman of CSR Committee on 24.05.2023.
- b) Mr. Atul Garg appointed as the Chairman of the CSR Committee w.e.f 25.05.2023.
- c) Mrs. Mamta Garg appointed as member of CSR Committee w.e.f 24.05.2023



3	Provide the web-link where Composition of CSR committee, CSR Policy and CSR projects approved by the board are disclosed on the website of the company.	The Composition of CSR committee, CSR Policy and CSR projects approved by the board are of the company is also available on the website of the company and can be assessed at www.grmrice.com.
4	Provide the details of Impact assessment of CSR projects carried out in pursuance of sub-rule (3) of rule 8 of the Companies (Corporate Social responsibility Policy) Rules, 2014, if applicable (attach the report).	The Impact assessment of CSR projects carried out in pursuance of sub-rule (3) of rule 8 of the Companies (Corporate Social responsibility Policy) Rules, 2014, is not applicable for any of the projects carried out by the Company.
5	Details of the amount available for set off in pursuance of sub-rule (3) of rule 7 of the Companies (Corporate Social responsibility Policy) Rules, 2014 and amount required for set off for the financial year, if any	NA
6	Average net profit of the company as per section 135(5).	67,68,59,430.40
	(a) Two percent of average net profit of the company as per section 135(5)	1,35,37,189
7	(b) Surplus arising out of the CSR projects or programmes or activities of the previous financial years.	NA
	(c) Amount required to be set off for the financial year, if any	NA
	(d)Total CSR obligation for the financial year (7a+7b- 7c).	1,35,37,189
8	(a) CSR amount spent or unspent for the financial year:	Details as under

		Amount Un	spent (in Rs.)		
Total Amount Spent for the Financial Year. (in Rs.)	Unspent CSR	transferred to Account as per 135(6).	Amount tra specified und second prov		VII as per
	Amount.	Date of transfer.	Name of the Fund	Amount.	Date of transfer.
	0.00	-	NA	NA	NA
1,36,00,000	0.00	-	NA	NA	NA
	0.00	-	NA	NA	NA

(b) Details of CSR amount spent against ongoing projects for the financial year:

£	(2)	(3)	(4)	(5)		(9)	(2)	(8)	(6)	(10)	(11)	
		Item from the		Location of the project.	of the				transferred to Unspent CSR		Mode of Implementation - Through Implementing Agency	ementation plementing
SI. No.	list of activities in Schedule Loca Name of the VII to the area Project. Act. (Yes/	list of activities in Schedule Local VII to the area Act. (Yes/h	No).	State.	District.	Amount allocate for the Project project Duration (in Rs.).	<u>o</u>	Amount Account spent in for the the current project as financial per Section Year (in 135(6) (in Rs.).	Account for the project as l per Section I 135(6) (in .	Account for the project as Mode of per Section Implementation 135(6) (in - Direct Rs.). (Yes/No).	Name	CSR Registration number.
-	Sansthanam Abhay Daanam Bird Upliftment and Animal of Hospital Farmers	1	Yes	Delhi and Haryana		16-18 months	1,36,00,000	16-18 months 1,36,00,000 1,36,00,000 0.00		O _N	Sansthanam Abhay Daanam	CSR00001492
	Total						1,36,00,000	1,36,00,000 1,36,00,000				

(c) Details of CSR amount spent against other than ongoing projects for the financial year:

Ξ	(2)	(3)	(4)	(2)		(9)	(7)	(8)	
				Location of the project.	of the			Mode of Imp - Through In Agency	Mode of Implementation - Through Implementing Agency
SI.	SI. Name of the No. Project.	Item from the list of activities in Name of the schedule VII to the Project. Act.	Local area (Yes/No).	State.	District.	Mode of Amount spent for implementation - the project (in Rs.). Direct (Yes/No).	Mode of implementation - Direct (Yes/No).	Name	CSR Registration number.
					NIL				

(d) Amount spent in Administrative Overheads:

(e) Amount spent on Impact Assessment, if applicable:

(f) Total amount spent for the Financial Year (8b+8c+8d+8e):

(g) Excess amount for set off, if any:

Nil Nil Rs. 1,36,00,000 Nil



Sr. No.	Particular	Amount (in Rs.)
1	Two percent of average net profit of the company as per section 135(5)	1,35,37,189
2	Total amount spent for the Financial Year	1,36,00,000
3	Excess amount spent for the financial year [(ii)-(i)]	62,811
4	Surplus arising out of the CSR projects or programmes or activities of the previous financial years, if any	Nil
5	Amount available for set off in succeeding financial years [(iii)-(iv)]	NA

- 1) (a) Details of Unspent CSR amount for the preceding three financial years: Not Applicable
 - (b) Details of CSR amount spent in the financial year for ongoing projects of the preceding financial year(s): Not Applicable
- In case of creation or acquisition of capital asset, furnish the details relating to the asset so created or acquired through CSR spent in the financial year: Not applicable
- Specify the reason(s), if the company has failed to spend two per cent of the average net profit as per section 135(5): Not Applicable

For and on behalf of the Board GRM OVERSEAS LIMITED

Sd/-

Atul Garg Mamnta Garg

Managing Director & Chairperson Director

Sd/-

DIN: 02380612 DIN: 05110727

Date: 22.08.2023 Place: Panipat

Annexure 5

ANNEXURE TO THE DIRECTORS' REPORT

INFORMATION AS PER SECTION 134 (3) (m) OF THE COMPANIES ACT, 2013, FORMING PART OF THE DIRECTORS' REPORT FOR THE YEAR ENDED 31ST MARCH 2023

(1) Conservation of Energy

Regular preventive maintenance of all Plant & Machinery is carried out to enhance productivity and efficiency of Machineries resulting in considerable power saving.

	Current Year 2022-23	Previous Year 2021-22
A. Power And Fuel Consumption		
a) Purchase Units	6401697.00	7272551.00
Total Amount (Rs.)	57699309.54	60626012.00
Rate/Unit (Rs.)	9.01	8.34
b) Own Generation		
Through Diesel Generator		
Units (approx.)	452308.00	441449.25
Cost of Fuel	12416490.19	11541706.02
Cost/Units (Rs.)	27.45	26.15
B. Consumption Per Unit (M.T.) of Production		
Production Unit (M.T.)	41671.80	41243.76
Electricity	6854005.00	7714000.25
ii. TECHNOLOGY ABSORPTION RESEARCH AND DEVELOPMENT		
Specific Areas in which R & D carried out by the company		
Benefit derived as a result of the above R & D	None	None
Future plan of action	None	None
The Company would take R & D activities to improve quality an efficiency at all levels.	d reduce cost by	/ increasing cost
(iii) FOREIGN EXCHANGE EARNING AND OUTGO		
Foreign Exchange Earnings	10,14,28,57,318	8,92,69,28,000
Foreign Exchange Outgo	1,50,48,548	Nil

For and on behalf of the Board **GRM OVERSEAS LIMITED**

Sd/-**Atul Garg Mamnta Garg**

Managing Director & Chairperson Director

DIN: 02380612 DIN: 05110727

Date: 22.08.2023 Place: Panipat

Sd/-





FORM NO. AOC - 2

(Pursuant to clause (h) of sub-section (3) of section 134 of the Act and Rule 8(2) of the Companies (Accounts) Rules, 2014.

Form for Disclosure of particulars of contracts/arrangements entered into by the company with related parties referred to in sub section (1) of section 188 of the Companies Act, 2013 including certain arms length transaction under third proviso thereto.

1. Details of contracts or arrangements or transactions not at Arm's length basis.

S. No.	Particulars	Details
1.	Name (s) of the related party & nature of relationship	NA
2.	Nature of contracts/arrangements/transaction	NA
3.	Duration of the contracts/arrangements/transaction	NA
4.	Salient terms of the contracts or arrangements or transaction including the value, if any	NA
5.	Justification for entering into such contracts or arrangements or transactions'	NA
6.	Date of approval by the Board	NA
7.	Amount paid as advances, if any	NA
8.	Date on which the special resolution was passed in General meeting as required under first proviso to section 188	NA

2. Details of material contracts or arrangements or transactions at Arm's length basis.

S. No.	Particulars	Details
1.	Name (s) of the related party & nature of relationship	GRM Foodkraft Private Limited (Subsidiary)
2.	Nature of contracts/arrangements/transaction	Sale of Goods and Packing Material
3.	Duration of the contracts/arrangements/transaction	3 Years
4.	Salient terms of the contracts or arrangements or transaction including the value, if any Other details as described above.	The transaction involves sale / purchase of goods, packaging material and other resources to / from the Subsidiary.
5.	Date of approval by the Board	14.01.2022
6.	Amount paid as advances, if any	NA

For and on behalf of the Board of Directors GRM OVERSEAS LIMITED

Sd/- Sd/-

Atul Garg Mamta Garg
Managing Director & Chairperson Director

DIN: 02380612 DIN: 05110727

Place : Panipat Date : 22.08.2023

Annexure 7

CORPORATE GOVERNANCE REPORT

1.CORPORATE GOVERNANCE AND COMPANY'S PHILOSOPHY ON CORPORATE GOVERNANCE

Corporate Governance is about commitment to values and about ethical business conduct. It includes its corporate and other structure, its culture, policies and the manner in which it deals with various stakeholders. Accordingly, timely and accurate disclosure of information regarding the financial performance, future plans and material development affecting the Company, is an integral part of Corporate Governance. The Adoption of good Corporate Governance practices helps to develop a good image of the organization, keeps stakeholders satisfied and attracts best talent. The Company has professional Directors on its Board.

The Company has always focused on good Corporate Governance, which is a key driver of sustainable corporate growth and long term value creation for its stakeholders. The Company always endeavors to leverage its human and capital resources to translate opportunities into reality, create awareness of corporate vision and spark dynamism and entrepreneurship at all levels.

Your Company believes that sound Corporate Governance is critical to enhance and retain investors' trust and recognizes the importance of transparency and integrity in dealings at all levels. Accordingly, your Company is always keen to ensure that the business is carried on with integrity, honesty and fairness.

The Corporate Governance Philosophy at your company is:

- 1. To ensure highest level of integrity and quality.
- 2. To ensure observance of highest standards and levels of transparency, accuracy and accountability and reliability in the organization.
- 3. To ensure protection of wealth and other resources of the company for maximizing the benefits to the stakeholder of the company.
- 4. Your company ensures best performance by staff at all levels to maximize the operational Efficiency and enhancing the stakeholder's value.

The Company is in full compliance with all the mandatory requirements of SEBI (Listing Obligations and Disclosure Requirements) Regulations, 2015 (hereinafter referred as "Listing Regulations").

2. BOARD OF DIRECTORS:

2.1. SIZE AND COMPOSITION OF BOARD

The Board of Directors of your Company is well constituted with an adequate numbers of Directors. The policy of the Company regarding size and composition of the Board is to have an optimum combination of Executive and Non-Executive Directors along with Woman Director which clearly demarcate the functions of governance and management. As on March 31, 2023, your Company's Board has a strength of 08 (Eight) Directors including 2 (Two) Women Director. The Chairman of the Board was a Executive Director. The composition of Board represents an optimal mix of professionals, knowledge and experience and enables the Board to discharge its responsibilities and provide effective leadership to the business. The composition of the Board is given below:

Category	Number of Directors	% to Total Number of Directors
Executive Directors	2	25.00
Non Executive, Non Independent Director	2	25.00
Non-Executive-Independent Directors	4	50.00



As per Regulation 17(1)(b) of the SEBI Listing Regulations, where the listed entity does not have a regular Non- Executive Chairperson, at least half of the Board of Directors shall comprise of Independent Directors. The Chairperson of the Board of the Company was a executive director. Accordingly, at least half of the Board of GRM Overseas should comprise of Independent Directors. Further, at present there are 4 (four) independent directors on the Board of GRM Overseas Limited which is in compliance with the provisions of Composition of Board as per SEBI Listing Regulations.

As per regulation 17(1)(c) of the SEBI Listing Regulations board of Directors of top 1000 listed entity shall comprise of not less than six Directors. Accordingly, Company has 8 Directors on the Board of GRM Overseas Limited which is in compliance with the provisions of Composition of Board as per SEBI Listing Regulations.

The Independent Directors meet the criteria prescribed for Independent Director as stipulated in Regulation 16(1) (b) of the SEBI (LODR) Regulations 2015 and Section 149(6) of the Companies Act, 2013. The Composition of the Board is in conformity with Regulation 17 of the SEBI (LODR) and Section 149 of the Companies Act, 2013.

Regulation 17A of the SEBI (LODR) - Regulations:

- None of the Directors of the Company serves as an Independent Director in more than 7 listed companies.
- None of the Whole-Time Directors of the Company serves as an Independent Director in any listed company.

2.2. The names and categories of the Directors on the Board and the number of directorships and committee memberships/ chairmanship held by them in other Companies as on 31st March 2023 are given below:

Name of Director (DIN)	Category of Director	No. of Directorship in the other Company	Number of Committee p held in other Company		Directorship in other listed entity (Category of Directorship	Share held by directors in the
			Chairperson	Member		
Mr. Hukam Chand Garg (00673276)	Non- Executive (Non Independent Director)	1	NIL	NIL	NIL	15003000
Mr. Atul Garg (02380612)	Executive Director	3	NIL	NIL	NIL	14101490
Mrs. Mamta Garg (05110727)	Executive Director	1	NIL	NIL	NIL	13925295
Mr. Nipun Jain (01075283)	Non-Executive (Non Independent Director)	2	NIL	NIL	NIL	NIL
Mr. Tarun Singh (07753782)	Non-Executive (Independent Director)	2	NIL	NIL	NIL	NIL
Mrs. Nidhi (09270573)	Non-Executive (Independent Director)	NIL	NIL	NIL	NIL	NIL
Mr. Raj Kumar Garg (08213680)	Non-Executive (Independent Director)	NIL	NIL	NIL	NIL	NIL
Mr. Gautam Gupta (08519079)	Non-Executive (Independent Director)	NIL	NIL	NIL	NIL	NIL

None of the Directors on the Board is a member of more than 10 (Ten) Committees or Chairman of more than 5 (Five) Committees as specified in Regulation 26 of Listing Regulations. The Directors have made necessary disclosures regarding committee positions in other Companies as at 31st March 2023.

2.3.BOARD MEETINGS AND PROCEDURE

A. BOARD MEETINGS

Company's Corporate Governance Policy requires the Board to meet at least four times in a year. The maximum gap between two board meetings should not be more than 120 (One hundred and twenty) days as prescribed under Regulation 17 of the SEBI Listing Regulations. Additional board meetings may be convened to address the specific needs of the Company.

B. BOARD PROCEDURE

The Board Meetings are governed by a structured agenda and agenda papers are supported by comprehensive background information to enable directors to take informed decisions. The Managing Director and Company Secretary in consultation with other directors and members of Senior Management, finalize the agenda papers for the Board Meetings.

Detailed Agenda and other explanatory statements in defined agenda format are circulated well in advance before the meeting amongst the board members for facilitating meaningful, informed and focused decisions at the meetings. In case of exigencies or urgency, resolutions are passed by circulation.

In addition to the above information, the Board is also kept informed of major events/items wherever necessary. The Managing Director at the Board Meetings keeps the Board apprised of the overall performance of the Company.

Minutes of proceedings of Board Meetings are properly recorded. The draft Minutes are circulated amongst the members of Board for their comments in terms of applicable Secretarial Standards issued by the Institute of Company Secretaries of India. The final minutes of proceedings of meetings are entered in Minutes Book and signed by the Chairman of the Board within the prescribed timelines. The Company fully complies with the provisions of the Companies Act, 2013, Listing Regulations and Secretarial Standard on Meetings of the Board of Directors in this regard.

C.LIMIT ON THE NUMBER OF DIRECTORSHIPS

None of the Directors is a director in more than 10 public limited companies (as specified in section 165 of the Act) or acts as an Independent Director in more than 7 listed companies or 3 listed companies in case he/ she serves as whole-time director in any listed company (as specified in Regulation 17A of SEBI (LODR) Regulations). None of our Executive Directors are serving as an Independent Director in any other listed entity



D. NUMBER OF BOARD MEETINGS

During the financial year under review, the Board of Directors met 10 (Ten) times on following dates and the necessary quorum was present in the meetings.

First Board Meeting	16th May, 2022
Second Board Meeting	24th June, 2022
Third Board Meeting	05th August, 2022
Fourth Board Meeting	10th August, 2022
Fifth Board Meeting	17th August, 2022
Sixth Board Meeting	22nd August, 2022
Seventh Board Meeting	29th October, 2022
Eight Board Meeting	14th November, 2022
Nineth Board Meeting	24th November, 2022
Tenth Board Meeting	10th February, 2023

E. DIRECTORS' ATTENDANCE RECORD

Name of The Director and DIN	Board Meetings Attended During The year	Whether Attended Last AGM
Shri Hukam Chand Garg (DIN: 00673276)	10	NO
Smt. Mamta Garg (DIN: 05110727)	10	Yes
Shri Atul Garg (DIN: 02380612)	10	Yes
Shri Gautam Gupta (DIN: 08519079)	10	NO
Shri Nipun Jain (DIN: 01075283)	10	NO
Shri Raj Kumar Garg (DIN: 08213680)	10	Yes
Mrs. Nidhi (DIN: 09270573)	10	NO
Mr. Tarun Singh (DIN: 07753782) ¹	5	NA

Notes:

1. Mr. Tarun Singh was Appointed as Independent Director w.e.f. 05.08.2022for a period of 5 (Five) years and the approval of shareholders was also taken by way of postal ballot.

F. INTER-SE RELATIONSHIP AMONGST DIRECTORS

Name of Director	Relationship with other Directors	
Mr. Hukom Chond Cora	Atul Garg, Son	
Mr. Hukam Chand Garg	Mamta Garg, Daughter in Law	
NA. Atal Ocus	Hukam Chand Garg, Father	
Mr. Atul Garg	Mamta Garg, Wife of Brother	
Mrs. Marsta Cara	Atul Garg, Brother of Husband	
Mrs. Mamta Garg	Hukam Chand Garg, Father in Law	

G. NUMBER OF SHARES AND CONVERTIBLE INSTRUMENTS HELD BY EXECUTIVE AND NON-EXECUTIVE DIRECTORS;

Sr. No.	Name of Director	Category	Number of Shares
1	Mr. Hukam Chand Garg	Non-Executive Director	15003000
2	Mr. Atul Garg	Executive Director	14101490
3	Mrs. Mamta Garg	Executive Director	13925295

H.FAMILIARIZATION PROGRAMME FOR INDEPENDENT DIRECTORS

In compliance with the provisions of Regulation 25 of the SEBI Listing Regulations, all Independent Directors are familiarized about the company, through various programs from time to time, including the following:

- a) nature of the industry in which the company operates;
- b) business model of the company;
- c) roles, rights and responsibilities of Independent Directors; and
- d) any other relevant information.

The Company conducts familiarization program for Independent Directors at regular intervals. The details of the same are given at the following web link of the Company http://www.grmrice.com/investor/

I. SKILLS/EXPERTISE/COMPETENCE OF THE BOARD OF DIRECTORS SPECIFYING THE FOLLOWING

- a) The list of core skills/expertise/competencies identified by the board of directors as required in the context of its business(es) and sector(s) for it to function effectively are as follows:
 - Appropriate Educational background- Good Communication, Leadership skills, Management skills, -
 - Decision making ability, Accounting or related financial management expertise, Business Background
- b) Names of directors who have such skills / expertise / competence.

				Name of	Directors			
Key Skill/	Hukam	Atul	Mamta	Nipun	Raj Kumar	Nidhi	Tarun	Gautam
Expertise/	Chand	Garg	Garg	Jain	Garg		Singh	Gupta
Competencies	Garg							
Appropriate								
Educational	\checkmark							
background								
Good	√							
Communication	•	V	V	V	•	•	•	V
Leadership skills	✓	✓	✓	✓	✓	✓	✓	
Management skills	✓	✓	✓	✓	✓	✓	✓	✓
Decision making ability	✓	√	√	✓	✓	✓	✓	✓
Accounting or related financial management expertise		√	√	✓	√	√	√	√
Business Background	✓	✓	✓		✓	✓	✓	✓



J. CONFIRMATION OF INDEPENDENCE OF INDEPENDENT DIRECTOR

It is hereby confirmed that in the opinion of the board of directors of the company, the independent directors of the company fulfill the conditions specified in the securities and exchange board of India (Listing Obligations And Disclosure Requirements) Regulations, 2015 and are independent of the management.

K. DETAILED REASONS FOR THE RESIGNATION OF AN INDEPENDENT DIRECTOR WHO RESIGNS BEFORE THE EXPIRY OF HIS TENURE ALONG WITH A CONFIRMATION BY SUCH DIRECTOR THAT THERE ARE NO OTHER MATERIAL REASONS OTHER THAN THOSE PROVIDE.

Mr. Jai Kishan Gag has resigned from the position of Independent Director 09.06.2022. Further, it is confirmed that there were no other material reasons for his resignation.

3. COMMITTEES OF THE BOARD

A. AUDIT COMMITTEE

The Audit Committee assists the Board in its responsibility for overseeing the quality and integrity of the accounting, auditing and reporting practices of the Company and its compliance with the legal and regulatory requirements. The Committee's purpose is to oversee the accounting and financial reporting process of the Company, the audits of the Company's financial statements, the appointment, independence and performance of the statutory auditors and the internal auditors and to meet out the requirements of Listing Regulations.

i) Terms of Reference:

The terms of reference of the Audit Committee covers all matters specified under Part C of Schedule II of the Listing Regulations and Section 177 of the Companies Act, 2013 which inter-alia includes the following:

The Audit Committee has the following powers:

- 1. To investigate any activity within its terms of reference.
- To seek information from any employee and from the records of the Company.
- 3. To obtain outside legal or other professional advice.
- 4. To secure attendance of outsiders with relevant expertise, if it considers necessary.

The role of the Audit Committee includes the following:

- 1) Oversight of the Company's financial reporting process and the disclosure of its financial information to ensure that the financial statement is correct, sufficient and credible.
- 2) Recommending to the Board, the appointment, re-appointment and, if required, the replacement or removal of Statutory Auditors and the fixation of Audit Fees.
- 3) Review and monitor the auditor's independence and performance, and effectiveness of audit process.
- Approval of payment to statutory auditors for any other services rendered by the Statutory Auditors.
- 5) Reviewing, with the management, the annual financial statements before submission to the Board for approval, with particular reference to:
 - Matters required to be included in the Directors' Responsibility Statement to be included in the Directors' Report in terms of clause (c) of sub-section (3) of Section 134 of the Companies Act, 2013.
 - Changes, if any, in accounting policies and practices and reasons for the same.
 - Major accounting entries involving estimates based on the exercise of judgment by management.
 - Significant adjustments made in the financial statements arising out of audit findings.

- Compliance with listing and other legal requirements relating to financial statements.
- Disclosure of any related party transactions.
- Modified opinion(s) in draft audit report.
- 6) Reviewing with the management, the quarterly financial statements before submission to the Board for approval.
- 7) Examination of the financial statement and the auditors' report thereon.
- 8) Reviewing, with the management, the statement of uses/ application of funds raised through an issue (public issue, rights issue, preferential issue, etc.), the statement of funds utilized for purposes other than those stated in the offer document/prospectus/notice and the report submitted by the monitoring agency monitoring the utilization of proceeds of a public or rights issue, and making appropriate recommendations to the Board to take up steps in this matter.
- 9) Reviewing with the management, the performance of Statutory and Internal Auditors, adequacy of internal control systems & to ensure compliance of internal control systems.
- 10) Reviewing the adequacy of internal audit function, if any, including the structure of the internal audit department, staffing and seniority of the official heading the department, reporting structure, coverage and frequency of internal audit.
- 11) Discussion with Internal Auditors, any significant findings and follow up thereon and scope of Internal Audit.
- 12) Reviewing the findings of any internal investigations by the Internal Auditors into matters where there is suspected fraud or irregularity or a failure of internal control systems of a material nature and reporting the matter to the Board.
- 13) Discussion with Statutory Auditor before the audit commences, about the nature and scope of audit as well as post-audit discussion to ascertain areas of concern including observations of auditors.
- 14) To look into the reasons for substantial defaults in the payment to the depositors, debenture holders, shareholders (in case of non-payment of declared dividends) and creditors.
- 15) To review the functioning of the Whistle Blower Mechanism, if any.
- 16) Approval of Appointment of CFO (i.e. the whole time Finance Director or any other person heading the finance function or discharging that function) after assessing the qualifications, experience and background etc. of the candidate.
- 17) Carrying out such other function(s) as may be specifically referred to the Committee by the Board of Directors and/or other Committee(s) of Directors of the Company.
- 18) To review the following information:
 - The management's discussion and analysis of financial condition and results of operations;
 - Statement of significant related party transactions (as defined by the Audit Committee), submitted by management;
 - All material individual transactions with related parties or others, which are not on an arm's length basis, together with management's justification for the same;
 - Management letters / letters of internal control weaknesses issued by the Statutory Auditors;
 - Internal audit reports relating to internal control weaknesses.
- 19) Approval or any subsequent modification of transactions of the Company with related parties.
- 20) Scrutiny of inter-corporate loans and investments
- 21) Valuation of undertakings or assets of the Company, wherever it is necessary.
- 22) The appointment, removal and terms of remuneration of the Chief Internal Auditor if any shall be subject to review by the Audit Committee.
- 23) To review and monitor management responsiveness to findings and recommendations of Internal Auditors.
- 24) Review the Company's Compliance with employee's benefits plans.
- 25) Oversee and review the Company policies regarding information technology and management information systems.



ii) Composition:

At the end of closure of Financial year ended 31st March 2023 the Audit committee consists of three independent directors, Mr. Raj Kumar Garg, Ms. Nidhi and Mr. Gautam Gupta and Mr. Raj Kumar Garg has been designated as chairman of the committee. The committee met 4 (Four) times during the financial year ended March 31, 2023 on 16th May, 2022, 10th August, 2022, 14th November, 2022 and 10th February, 2023,. The attendance records of the members at the meeting were as follows:

Name of the Member	Designation	No. of Meetings Attended
Mr. Raj Kumar Garg	Chairman	4
Mr. Gautam Gupta	Member	4
Ms. Nidhi	Member	4

B. NOMINATION& REMUNERATION COMMITTEE AND POLICY:

The constitution and terms of reference of Nomination and Remuneration Committee of the Company are in compliance with provisions of Companies Act, 2013 and the SEBI Listing Regulations.

i. Terms of reference:

- 1) It shall identify persons who are qualified to become directors and who may be appointed in senior management in accordance with the criteria laid down, recommend to the Board their appointment and removal and shall carry out evaluation of every director's performance.
- 2) It shall formulate the criteria for determining qualifications, positive attributes and independence of a director and recommend to the Board a policy, relating to the remuneration for the directors, key managerial personnel and other employees.
- 3) It shall, while formulating the remuneration policy ensure that
 - a) the level and composition of remuneration is reasonable and sufficient to attract, retain and motivate directors of the quality required to run the Company successfully;
 - b) relationship of remuneration to performance is clear and meets appropriate performance benchmarks; and
 - c) remuneration to directors, key managerial personnel and senior management involves a balance between fixed and incentive pay reflecting short and long-term performance objectives appropriate to the working of the Company and its goals.

The above terms of reference are in line with the provisions of the Companies Act, 2013 and Regulation 19 of the Listing Regulations.

ii. Remuneration Policy

The Remuneration policy of the Company is to lay down a framework in relation to remuneration of Directors, KMP, Senior Management Personnel and other Employees and directed towards rewarding performance, based on review of achievements on periodic basis.

The remuneration paid to Directors, Key Managerial Personnel (KMP) and Senior Management is recommended by the Remuneration Committee and approved by the Board of Directors in the Board Meeting, subject to the subsequent approval by the shareholders (for Directors only) at the General Meeting and such other authorities, as the case may be.

The Non-Executive Directors will be paid with the sitting fee, if any, subject to the approval of Board of Directors/ including any sub-committee thereof, upto the limit as specified under the Companies Act, 2013 and also in Compliance with the SEBI Listing Regulations.

The Nomination and Remuneration policy is available on the website of the company at www.grmrice.com

iii. Composition:

a) The appointment & remuneration committee comprises of three independent Directors as on 31st March 2023.

Name of The Member	Designation
Mr. Raj Kumar Garg	Chairman
Mr. Gautam Gupta	Member
Ms. Nidhi Member	Member

The committee met 3 (Three) times during the financial year ended March 31, 2023 on 16th May, 2022, 05th August, 2022 and 22nd August, 2022. The attendance record of the members at the meeting were as follows:

Name of The Member	Designation	No Meetings of Attended	
Shri. Raj Kumar Garg	Chairman	3	
Shri Gautam Gupta	Member	3	
Smt. Nidhi	Member	3	

iv. Performance Evaluation Criteria for Independent Directors:

The performance evaluation criteria for independent directors is determined by the Nomination and Remuneration Committee. An indicative list of factors on which evaluation was carried out includes participation and contribution by a director, commitment, effective deployment of knowledge and expertise, integrity and maintenance of confidentiality and independence of behavior and judgment.

C.STAKEHOLDER'S RELATIONSHIP COMMITTEE:

i. Terms of Reference

The terms of reference and the ambit of powers of Stakeholders Relationship Committee are as per Regulation 20 and Part-D of Schedule II of SEBI Listing Regulations read with Section 178 of the Companies Act, 2013, and allied rules as may be notified from time to time.

ii. Composition:

a) The Committee consists of three independent directors as on closure of Financial year ended 31st March 2023, Shri Raj Kumar Garg has been designated as chairman of the committee. The committee met 1 (One) time during the financial year ended March 31, 2023 on 10th February, 2023. The attendance record of the members at the meeting were as follows:

Name of The Member	Designation	No Meetings of Attended	
Shri. Raj Kumar Garg	Chairman	1	
Shri. Gautam Gupta	Member	1	
Smt. Nidhi	Member	1	



b) The Stakeholders Relationship Committee of the Company is responsible for the Duties and functions which includes the following:

- To approve or deal with applications for Transfer, Transmission, Transposition and Mutation of Share Certificates including duplicate, split, sub-division or consolidation of certificates and to deal with all related matters.
- Resolving the grievances of the security holders of the listed entity including complaints related to transfer/ transmission of shares, non-receipt of annual report, non-receipt of declared dividends, issue of new/ duplicate certificates, general meetings etc.
- Review of measures taken for effective exercise of voting rights by shareholders.
- Review of adherence to the service standards adopted by the listed entity in respect of various services being rendered by the Registrar & Share Transfer Agent.
- Review of the various measures and initiatives taken by the listed entity for reducing the quantum of unclaimed dividends and ensuring timely receipt of dividend warrants/annual reports/statutory notices by the shareholders of the company
- c) During the year 2022-23, complaints were received from shareholders and investors are as follows:

Investor Grievance Redressal:

Pursuant to the Regulation 13 of SEBI Listing Regulations, Company has duly filed with the recognized stock exchange(s) on a quarterly basis, within twenty one days from the end of each quarter, a statement giving the number of investor complaints pending at the beginning of the quarter, those received during the quarter, disposed off during the quarter and those remaining unresolved at the end of the quarter.

Complaints received from Investors/ shareholders are promptly attended to.

Status of complaints received, resolved and pending during the Financial Year 2022-23 is as follows:

Opening	Received	Resolved	Closing
0	2	2	0

As on March 31, 2023, no request for registration of transfer of shares/dematerialization was pending.

D. RISK MANAGEMENT COMMITTEE:

e) The Company has formed a Risk Management Committee ("RMC") as per the Regulation 21 of the SEBI (LODR) Regulations. The Committee consists of three independent directors as on closure of financial year ended 31st March 2023, Shri Raj Kumar Garg has been designated as chairman of the committee. The committee met 3 (Three)times during the financial year ended March 31, 2023 on 24th June, 2022, 14th November, 2022 and 10th February, 2023. The attendance record of the members at the meeting were as follows:

Name of The Member	Designation	No Meetings of Attended	
Shri. Raj Kumar Garg	Chairman	3	
Shri. Gautam Gupta	Member	3	
Smt. Nidhi	Member	3	

a) Terms of Reference

- i. laying down risk assessment and minimization procedures and the procedures to inform Board on the same;
- ii. framing, implementing, reviewing and monitoring the Risk Management Policy for the Company and strengthening of the risk management systems;
- iii. monitoring and reviewing from time to time the approved risk management plan and also to review and consider any other matter that may be delegated to it by the Board from time to time;
- iv. working with head / in-charge of the respective department / function to ensure that the risk management processes are implemented in accordance with agreed risk management policy and strategy;
- v. allocating adequate resources to mitigate and manage risk and minimize their adverse impact on outcomes;
- vi. provide advice and tools to staff, management and Board on risk management issues within the organisation, including facilitating workshops in risk identification;
- vii. oversee and update organizational-wide risk profiles, with input from head / in-charge of the respective department / function;
- viii. monitor and review the functioning of cyber security of the Company;
- ix. performing such other activities as may be delegated by the Board of Directors and/or are statutorily prescribed under any law to be attended to by the Risk Management Committee

E. REMUNERATION OF DIRECTORS

Remuneration to Executive and Non-Executive Director and Criteria for making payment to Non-Executive Director:

The Company does not have any pecuniary relationship with any of its Non-Executive Directors.

Mr. Hukam Chand Garg, Non-Executive Director hold shares in the company which are as follows:

Sr. No.	Name of Director	Category	Number of Share
1	Mr. Hukam Chand Garg	Non Executive Director	15003000

The Non-Executive Independent Directors are not paid any remuneration and sitting fee for attending meetings of the Board and the Committees. Criteria for making payment to Non- Executive directors is placed on the website of the company www.grmrice.com

a) Non-Executive Directors and Executive Directors

			Salary including		
Sr.			perquisites and		Sitting
No.	Name of Director	Category	allowances	Commission	Fee
1.	Shri. Hukam Chand Garg	NE-Non Independent Director	Nil	Nil	Nil
2.	Mr. Atul Garg	Managing Director	168.00 Lakh	Nil	Nil
3.	Mrs. Mamta Garg	Executive Director	96.00 Lakh	Nil	Nil
4.	Mr. Nipun Jain	NE-Non Independent Director	Nil	Nil	Nil
5.	Mr. Tarun Singh	NE-Independent Director	Nil	Nil	Nil
6.	Shri. Rajkumar Garg	NE-Independent Director	Nil	Nil	Nil
7.	Mr. Gautam Gupta	NE-Independent Director	Nil	Nil	Nil
8.	Ms. Nidhi	NE-Independent Director	Nil	Nil	Nil

[•] Services of the Managing Director and Executive Director may be terminated as determined by Nomination and remuneration committee and Board. There is no separate provision for payment of severance pay.



F. CORPORATE SOCIAL RESPONSIBILTY (CSR) COMMITTEE

In accordance with provisions of Section 135 of the Companies Act, 2013, read with the Companies (Corporate Social Responsibility Policy) Rules, 2014, Company has a well-established Corporate Social Responsibility Committee, to formulate and recommend to the Board, CSR activities to be undertaken by the Company as specified in Schedule VII to the Companies Act, 2013, to recommend the amount of expenditure to be incurred on such activities and to monitor the Corporate Social Responsibility Policy of the company from time to time.

The Corporate Social Responsibility Committee of the Company is responsible for the functions which includes the following:

- Formulate and Recommend to the Board, a Corporate Social responsibility Policy which shall indicate the activities to be under taken by the company as specified in Schedule VII of the Companies Act, 2013.
- To recommend the amount of expenditure to be incurred on the activities referred in policy.
- Monitoring Corporate Social Responsibility Policy of the company from time to time.
- Prepare transparent monitoring mechanism for ensuring implementation of the projects, programmes, activities proposed to be undertaken by the Company.

The Duties of the Corporate Social Responsibility Committee of the Company includes the following:

- Consider and formulate the Company's value and strategy as regards to CSR.
- Develop and review the CSR policies relating to workplace quality, environmental protection, operating practices and community involvement.
- Identify CSR issues, and related risks and opportunities that are relevant to the Company's operations and incorporate the issues or factors into the Company's existing risk management.
- Monitor and oversee the implementation of the Company's CSR policies and practices to ensure compliance with the applicable legal and regulatory requirements.
- Evaluate and enhance the Company's CSR performance and make recommendation to the Board for improvement.
- Review and endorse the Company's Annual CSR Report for Board's approval for public disclosure.
- Contribute towards better society and a Cleaner Environment.
- Develop and review the CSR policies relating to workplace quality, Environmental Protection, Operating Practices and Community Involvement.
- Identify CSR issues, and related risks and opportunities that are relevant to the Company's operations and incorporate the issues or factors into the Company's existing Risk Management.
- Evaluate and enhance Company's CSR performance and make recommendation to the Board for improvement.
- Prepare Transparent monitoring mechanism for ensuring implementation of the projects, programs, activities proposed to be undertaken by GRM Overseas.
- Monitor Corporate Social Responsibility Policy of GRM Overseas from time to time.

The company has formulated the CSR Policy in line with Schedule VII of the Companies Act, 2013, which is available on the website of the Company at www.grmrice.com.

Composition of the Committee

As required under section 135 of the Companies Act, 2013 the company has formed a CSR committee consisting of the following members:

S. No.	Name of Director	Designation
1	Mr. Hukam Chand Garg	Chairman
2	Mr. Atul Garg	Member
3	Mrs. Nidhi	Member

The committee met 1 (One) time during the financial year ended March 31, 2023 on 14th November, 2022. The attendance record of the members at the meeting were as follows:

Name of Members	Designation	No Meetings of Attended
Mr. Hukam Chand Garg	Chairman	1
Mr. Atul Garg	Member	1
Mrs. Nidhi	Member	1

4.GENERAL BODY MEETING

a) Details of last three Annual General Meetings are as under:

Financial Year	Date	Time	Venue
2021-2022	30-09-2022	09:30 A.M	Tivoli Garden Resort
			Bakoli Alipur, Main G.T. Karnal Road
			Delhi-110036
2020-2021	28-09-2021	11:30 A.M	Video Conferencing (VC)/Other
			Audio Visual Means(OAVM)
2019-2020	30-09-2020	11:00 A.M	MH One Resort Hotel
			Bakoli Alipur, Main G.T. Karnal Road
			Delhi-110036

Extra Ordinary General Meeting

No Extra Ordinary General Meeting of the members was held during FY 2022-23

b) Special resolution:

Year	2020	202	21	2022
Resolutions	To approve Increase of remuneration of Mr. Atul Garg as Managing Director of the Compar	1. y	To Approve appointment of Mrs. Nidhi (DIN: 09270573) as a Non-	No Special Resolutions was passed in the
	 To approve Increase of remuneration of Mrs. Mamta Garg as a Executive Director of the Company 		executive Independent Director To Approve appointment of Mr. Jai Kishan Garg	Annual General Meeting held on 30th September, 2022
	 To Approve Increase of the borrowing Limit of Company Under Section 180(1)(C) of Companies Act, 201 	er	(DIN-00596709) as a Non executive Independent Director	
	 To Approve Increase of Limit of Creation of Charge on the Assets of the Company on borrowing under Section 180(1)(a) of Companies Act, 2013 			



c) Postal Ballot:

For the year ended March 31, 2023 there have been 1 ordinary resolutions passed by the Company's Shareholders through postal ballot.

d) Conduct the Postal Ballot Exercise

Mr. Devesh Arora of Devesh Arora & Associates, appointed as the Scrutinizer, had conducted the postal ballot voting processes results of which were declared on 22.08.2022.

e) Details of special resolution proposed to be conducted through postal ballot

No Special Resolution proposed to be transacted through postal ballot.

f) Procedure of Postal ballot

The postal ballot is conducted in accordance with the procedure set out in Section 110 of the Companies Act, 2013 read with rule 22 of Companies (Management and Administration) Rules, 2014, Regulation 44 of the Listing Regulations and various Circular issued by MCA and SEBI in this regard.

5. MEANS OF COMMUNICATION

The Quarterly Un-Audited (Provisional) Results and the Annual Audited Financial results of the company are sent to the stock exchanges immediately after they are approved by the Board and are also published in one vernacular news paper and one English newspaper which include The Financial Express and Jansatta. Also they are uploaded on the company's website www.grmrice.com. The results are published in accordance with the guidelines of the Stock Exchanges.

6. SHAREHOLDERS INFORMATION

a) Annual General Meeting

Date: September 26, 2023

Venue: 29th Annual General Meeting will be held on Tuesday, September 26, 2023 through Video Conferencing (VC)/ Other audio visual means (OVAM)

b) Dividend Payment Date:

No Final Dividend is recommended by the Board for the Approval of Members at the Ensuing Annual General Meeting.

c) Book Closure:

The register of members and share transfer books of the company shall remain closed from September 20, 2023 to September 26, 2023 (both days inclusive) for purpose of Annual General Meeting.

d) Listing in stock exchanges and stock code

The names of stock exchanges at which the equity shares are listed, respective stock code and ISIN are as under:

Name of the stock Exchange	Stock Code No.	ISIN
The National Stock Exchange of India Limited	GRMOVER	INE192H01020
(NSE)		
BSE Limited	531449	INE192H01020

e) Share Price Market Data for Financial Year 2022-23

The company's share price on BSE and Sensex are as follows:

	Share Price a	Share Price at BSE		
	High (Rs.)	Low (Rs.)	High (Rs.)	Low(Rs.)
Apr, 2022	644	489.85	60845.10	56009.07
May, 2022	547.9	312.1	57184.21	52632.48
June, 2022	413.45	303	56432.65	50921.22
July, 2022	411.95	332	57619.27	52094.25
August, 2022	417.4	342.55	60411.20	57367.47
Sep, 2022	498	366.1	60676.12	56147.23
Oct, 2022	432.65	356	60786.70	56683.40
Nov, 2022	380.05	332	63303.01	60425.47
Dec, 2022	436.2	300.7	63583.07	59754.10
Jan, 2023	431	331.85	61343.96	58699.20
Feb, 2023	355.35	280	61682.25	58795.97
Mar, 2023	314.70	169.65	60498.48	57084.91

The company's share price on NSE and Nifty Index are as follows:

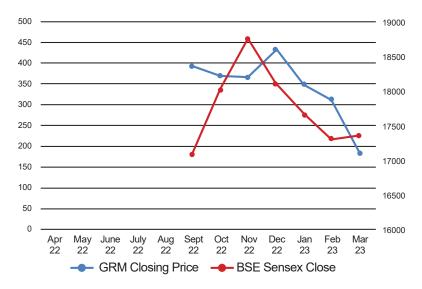
	Share Price a	t NSE	Nifty Index	(
	High (Rs.)	Low (Rs.)	High (Rs.)	Low(Rs.)
Apr, 2022			18114.65	16824.70
May, 2022			17132.85	15735.75
June, 2022	Not Applicable as the on NSE w.e.f 07th	. ,	16793.85	15183.40
July, 2022	511 TG2 W.S.II 97 III		17172.80	15511.05
August, 2022			17992.20	17154.80
Sep, 2022	498	369	18096.15	16747.70
Oct, 2022	434	355	18022.80	16855.55
Nov, 2022	383	338.05	18816.05	17959.20
Dec, 2022	436.6	301.95	18887.60	17774.25
Jan, 2023	430.95	333.36	18251.95	17405.55
Feb, 2023	356.95	281	18134.75	17255.20
Mar, 2023	315.15	168.60	17799.95	16828.35



Performance in comparison to Broad-based indices (GRM Closing Price vis-à-vis BSE Sensex Close)



Performance in comparison to Broad-based indices (GRM Closing Price vis-à-vis NSE Nifty Close)



g) Share Transfers Agents:

M/s MAS Services Limited

T-34 IInd Floor, Okhla Industrial Area, Phase -II, New Delhi- 110020. Email- Info@Masserv.com

h) Share Transfer System:

In terms of Regulation 40(1) of SEBI Listing Regulations, as amended, securities can be transferred only in dematerialized form w.e.f. April 1, 2019, except in case of request received for transmission or transposition of securities. Members holding shares in physical form are requested to consider converting their holdings to dematerialized form. Transfers of equity shares in electronic form are effected through the depositories with no involvement of the Company.

60000000

i) Distribution of shareholding as on March 31, 2023

% TO	SHARE HOLDING OF	NO. OF	AMOUNT IN DO	% TO
TOTAL	NOMINAL VALUE OF RS	SHARE	AMOUNT IN RS	TOTAL
97.664	1 TO 5000	2128889	4257778	3.548
0.954	5001 TO 10000	682112	1364224	1.137
0.557	10001 TO 20000	810860	1621720	1.351
0.263	20001 TO 30000	642675	1285350	1.071
0.103	30001 TO 40000	345454	690908	0.576
0.072	40001 TO 50000	318906	637812	0.532
0.175	50001 TO 100000	1279859	2559718	2.133
0.211	100001 AND ABOVE	53791245	107582490	89.652
100.00	TOTAL	60000000	120000000.00	100.00
ERS IN CDSL	_ 14991 T	OTAL SHARES	S IN CDSL	15466577 44355423 178000
	TOTAL 97.664 0.954 0.557 0.263 0.103 0.072 0.175 0.211 100.00 ERS IN NSDL	TOTAL NOMINAL VALUE OF RS 97.664 1 TO 5000 0.954 5001 TO 10000 0.557 10001 TO 20000 0.263 20001 TO 30000 0.103 30001 TO 40000 0.072 40001 TO 50000 0.175 50001 TO 100000 0.211 100001 AND ABOVE 100.00 TOTAL ERS IN NSDL 4563 TOTAL ERS IN CDSL 14991 TOTAL	TOTAL NOMINAL VALUE OF RS SHARE 97.664 1 TO 5000 2128889 0.954 5001 TO 10000 682112 0.557 10001 TO 20000 810860 0.263 20001 TO 30000 642675 0.103 30001 TO 40000 345454 0.072 40001 TO 50000 318906 0.175 50001 TO 100000 1279859 0.211 100001 AND ABOVE 53791245 100.00 TOTAL 60000000 ERS IN NSDL 4563 TOTAL SHARES ERS IN CDSL 14991 TOTAL SHARES	TOTAL NOMINAL VALUE OF RS SHARE AMOUNT IN RS 97.664 1 TO 5000 2128889 4257778 0.954 5001 TO 10000 682112 1364224 0.557 10001 TO 20000 810860 1621720 0.263 20001 TO 30000 642675 1285350 0.103 30001 TO 40000 345454 690908 0.072 40001 TO 50000 318906 637812 0.175 50001 TO 100000 1279859 2559718 0.211 100001 AND ABOVE 53791245 107582490 100.00 TOTAL 60000000 120000000.00 ERS IN NSDL 4563 TOTAL SHARES IN NSDL TOTAL SHARES IN CDSL

19577

TOTAL SHARE HOLDERS

182 HOLDERS ARE COMMON IN DEMAT & PHYSICAL

Share Holding Pattern:

TOTAL SHARE HOLDERS

Category code	Number of Shareholders	Total number of shares held	Shareholding as a % of total no.of shares
Promoter and promoter Group	3	43029785	71.72
Foreign Portfolio Investors	2	43887	0.07
Individuals	19101	10185301	16.97
Bodies Corporate	90	3747832	6.25
Non-resident indian Non-Repeat	180	274549	0.46
Clearing Member	18	16671	0.03
Investors Education and Protection Fund	1	2701975	4.50
Total	19395	60000000	100

j) Dematerialization of shares and liquidity

The Company's shares are compulsorily traded in dematerialized form on BSE & NSE. 59822000 Equity shares of the Company representing 99.70 percent of the Company's equity share capital are dematerialized as on March 31, 2023 and only 0.30 percent of shares representing 178000 are in physical as on 31st March, 2023. Under the Depository System, the International Securities Identification Number (ISIN) allotted to the Company's shares is INE192H01020.

k) Outstanding GDR's/ADR's/Warrant's/Convertible instruments and their impact on equity

The Company has not issued any GDRs/ADRs in the past and hence, as on March 31, 2023, the Company does not have any outstanding GDRs/ADRs./Warrants/Convertible Instruments.



I) Commodity price risk or foreign exchange risk and hedging activities:

The Company does not deal in commodities and hence the disclosure pursuant to SEBI Circular dated November 15, 2018 is not applicable.

m) Plant Location:

a) GRM OVERSEAS LIMITED,

Gohana Road, (Near Sugar Mill), Panipat-132 103 (Haryana)

b) GRM OVERSEAS LIMITED,

Gohana Road, Village Naultha, Panipat-132103(Haryana)

c) GRM OVERSEAS LIMITED

328-329, GIDC Estate, Near Mid India Gandhidham Road, Mithirohar Taluka, Gandhidham, Kutch, Gujarat

d) Address for correspondence:

GRM OVERSEAS LIMITED,

128, First Floor, Shiva Market, Pitampura, Delhi-110034.

Website: www.grmrice.com, Email: investor.relations@gmail.com

n) Transfer of Unpaid/Unclaimed Dividend Amount to Investor Education and Protection Fund (IEPF)

As per the provisions of Section 124 (5) & 124(6) of the Companies Act, 2013, the Company is required to transfer unpaid dividends remaining unclaimed and unpaid for a period of 7 years from the due date (s) to the IEPF setup by the Central Govt.

Further, all the shares in respect of which dividend has remained unclaimed for seven consecutive years or more from the date of transfer to unpaid dividend account shall also be transferred to IEPF Authority. The said requirement does not apply to shares in respect of which there is a specific order of Court, Tribunal or Statutory Authority, restraining any transfer of the shares

Further in terms of the Ministry of Corporate Affairs (MCA) Circular dated May 10, 2012, the Company has filed necessary details with the office of the Registrar of Companies, NCT of Delhi & Haryana, New Delhi.

All Shareholders, whose dividend is unclaimed pertaining to FY 2014-15 onwards, are requested to lodge their claim with RTA / Company by submitting an application supported by an indemnity on or before their respective date of transfer to IEPF as subsequently no claim will lie against the Company, once this amount is deposited with IEPF. Given below are the details when the unclaimed dividend is due for transfer to IEPF by the Company:

Financial Year	Date of Declaration	Due date of Transfer of IEPF*
2017-18	29.09.2018	30.10.2025
2018-19	30.09.2019	30.10.2026
2019-20	30.09.2020	30.10.2027
2020-21	10.03.2021	15.04.2028
2021-22	12.08.2021	18-09-2028
2021-22	27.10.2021	03-12-2028
2021-22	24.01.2022	02-03-2029
2022-23	27.05.2022	03-07-2029
2022-23	17.08.2022	23-09-2029

^{*}Indicative date, actual may vary

7. Other Disclosure

- a) During the year, there were no transactions of material nature with the related parties that had potential conflict with the interest of the Company at large.
- b) There were no instances of non-compliance by the Company, penalties, strictures imposed on the Company by Stock Exchanges or SEBI or any statutory authority on any matter related to capital markets, during the last three years.
- c) The Company has formulated Whistle Blower Policy and the same has been posted on website of the Company at www.grmrice.com. No employee of the Company has been denied access to the Audit Committee to make any representation
- d) Company has complied with the mandatory requirements of Regulation 17 of SEBI (LODR) Regulations, 2015.
- e) Web link where policy for determining 'material' subsidiaries is disclosed: https://www.grmrice.com/grm_file/25-08-23-06-30-25Policy%20for%20determining%20material%20subsidiary.pdf
- f) Web link where policy on dealing with related party transactions: https://www.grmrice.com/grm_file/25-08-23-06-34-17Policy%20on%20Related%20Party%20Transaction.pdf
- g) Company has not hedged any commodity price risk and there are no Commodity hedging Activity.
- h) The Company has not obtained any public funding during the Financial Year ended 31st March 2023
- i) A certificate from a Devesh Arora & Associates, company secretary in practice that none of the directors on the board of the company have been debarred or disqualified from being appointed or continuing as directors of companies by the Board/Ministry of Corporate Affairs or any such statutory authority is obtained and annexed in **Annexure-C**.
- j) There is no event where board had not accepted any recommendation of any committee of the board which is mandatorily required, in the relevant financial year.
- k) Total fees for all services paid by the listed entity to the statutory auditor and all entities in the network firm/network entity of which the statutory auditor is a part.

Particulars	Year Ended 31st March, 2023 Amount in Lakhs
Audit Fees	6.00
Taxation Matters	0.50
Fees for other Services	1.03
Total	7.53



- Disclosures in relation to the Sexual Harassment of Women at Workplace (Prevention, Prohibition and Redressal) Act, 2013:
 - a. number of complaints filed during the financial year : Nil
 - b. number of complaints disposed of during the financial year: N.A.
 - c. number of complaints pending as on end of the financial year : Nil

8.Non-compliance of any requirement of corporate governance report of sub-paras (2) to (10) above, with reasons thereof shall be disclosed.

The Company has complied with the requirements of Corporate Governance report of sub paras (2) to (10) as per Schedule V of SEBI (Listing Obligations and Disclosure Requirements) Regulations 2015

9. Company has adopted discretionary requirements as specified in Para E to Schedule II to SEBI (LODR) Regulations, 2015 to the extent to maintenance of Chairperson's office, having separate posts of Chairperson and Chief Executive Officer, moving towards a regime of Financial Statements with unmodified opinion and reporting of Internal Auditor directly to Audit Committee.

10. DISCLOSURE OF COMPLIANCE WITH CORPORATE GOVERNANCE REQUIREMENTS SPECIFIED IN REGULATION 17 TO 27 AND REGULATION 46 OF LISTING REGULATIONS

The Company has complied with the applicable provisions of Listing Regulations including Regulation 17 to 27 and clauses (b) to (i) of sub-regulation (2) of Regulation 46. Further, there is no non-compliance of any requirement of corporate governance report of sub paras (2) to (10) of Part C to Schedule V.

11. Declaration signed by the Managing Director and a Director stating that the members of board of directors and senior management personnel have affirmed compliance with the code of conduct of board of directors and senior management. **Annexure-(i)**

12. CERTIFICATE FROM PRACTICING COMPANY SECRETARY REGARDING COMPLIANCE OF CONDITIONS OF CORPORATE GOVERNANCE

M/s. Devesh Arora & Associates, Practicing Company Secretaries has audited the conditions of the Corporate Governance and after being satisfied with the compliance of the same, a certificate on compliance of the same has been issued to the Company, which is attached to this report. **Annexure-(ii)**

13. CERTIFICATE OF NON-DISQUALIFICATION OF DIRECTORS

As required by Regulation 34(3) and Schedule V Para C clause (10) (i) of the SEBI (Listing Obligations and Disclosure Requirements) Regulations, 2015, The Certificate from Devesh Arora & Associates, Company Secretary is attached. **Annexure-(iii)**

14. CEO/ CFO Certification (Compliance Certificate)

As required by Regulation 17(8) of SEBI (Listing Obligations and Disclosure Requirements) Regulations 2015, The CEO and CFO certification on the Financial Statements and the cash flow statement for the year is given at the end of the report on Corporate Governance as **Annexure-(iv)**

15. The Company don't have any Demat suspense account/unclaimed suspense account, as the same is not required.

- **16**. The Company has established a comprehensive Enterprise Risk Management (ERM) Policy that includes risk identification, risk assessment, risk mitigation and monitoring on a periodic basis. External and internal risk factors that could potentially affect performance of the Company vis-a-vis stated objectives are identified and reported in the business review meetings periodically. These are subsequently reported to the Board.
- **17**. Directors' Report has a detailed section on Management Discussion and Analysis covering inter-alia a separate section on Risk Management.
- **18.** Company files quarterly compliance report on Corporate Governance with Stock Exchanges pursuant to Regulation 27 of SEBI (LODR) Regulations, 2015 and copies thereof are placed before the next Board Meeting.
- **19.** As required by Regulation 36(3) of SEBI (LODR) Regulations, 2015, particulars of directors seeking appointment/ re-appointment are given in the Notice convening the ensuing Annual General Meeting.

20. Dividend Distribution Policy

The Company has formulated a Dividend Distribution Policy in compliance of Regulations 43A of SEBI Listing Regulations which inter-alia specifies the external and internal factors including financial parameters that shall be considered while declaring dividend and the circumstances under which the shareholders of the Company may or may not expect dividend. Dividend Distribution Policy is available on the website of the Company https://www.grmrice.com/grm_file/25-08-23-06-27-43Dividend%20Distribution%20Policy.pdf.



Annexure (i)

DECLARATION REGARDING AFFIRMATION OF CODE OF CONDUCT

In terms of the requirements of Listing Obligation and Disclosure Requirements 2015, this is to confirm that all the members of the Board and the Senior Management personnel have affirmed Compliance with the Code of Conduct for the year ended March 31, 2023

For and on behalf of the Board of Directors

GRM OVERSEAS LIMITED

Sd/- Sd/-

Atul Garg Mamta Garg

Managing Director & Chairperson Director

DIN: 02380612 DIN: 05110727

Place : Panipat Date: 22.08.2023

Annexure (ii)

PRACTICING COMPANY SECRETARY CERTIFICATE ON CORPORATEGOVERNANCE

To.

The Members

M/s GRM OVERSEAS LIMITED

128, First Floor, Shiva Market Pitampura North Delhi-110034

We have examined the compliance of conditions of Corporate Governance by GRM Overseas Limited. ("the Company"), for the financial year ended March 31, 2023, as stipulated under Regulations 17 to 27 and clauses (b) to (i) of Regulation 46(2) and Para C, D and E of Schedule V to the SEBI (Listing Obligations and Disclosure Requirements) Regulations, 2015 ("Listing Regulations").

The compliance of conditions of Corporate Governance is the responsibility of the management of the Company. Our examination was limited to procedures and implementation thereof, adopted by the Company for ensuring the compliance of the conditions of Corporate Governance. It is neither an audit nor an expression of opinion on the financial statements of the Company.

In our opinion and to the best of our information and according to the explanations given to us, we certify that the Company has complied with the conditions of Corporate Governance as stipulated under Regulations 17 to 27 and clauses (b) to (i) of Regulation 46(2) and Para C, D and E of Schedule V to the Listing Regulations. We further state that such compliance is neither an assurance as to the future viability of the Company nor the efficiency or effectiveness with which the management has conducted the affairs of the Company.

For Devesh Arora & Associates Company Secretaries

Sd/-Devesh Arora Prop.

- 40024

Mem. No.: 49034

COP: 17860

UDIN - A049034E000830903

Date: 21.08.2023 Place: New Delhi



CERTIFICATE OF NON-DISQUALIFICATION OF DIRECTORS

(Pursuant to Regulation 34(3) and Schedule V Para C clause (10) (i) of the SEBI (Listing Obligations and Disclosure Requirements) Regulations, 2015

To, The Members of GRM OVERSEAS LIMITED

We have examined the relevant registers, records, forms, returns disclosures received from the Directors of GRM OVERSEAS LIMITED having CIN and L74899DL1995PLC064007and having registered office at 128, 1ST Floor, Shiva Market, Pitampura, Delhi-110034 (hereinafter referred to as 'the Company'), produced before us by the Company for the purpose of issuing this Certificate, in accordance with Regulation 34(3) read with Schedule V Para-C Clause 10(i) of the Securities and Exchange Board of India (Listing Obligations and Disclosure Requirements) Regulations, 2015.

In our opinion and to the best of our information and according to the verifications (including Directors Identification Number (DIN) status at the portal www.mca.gov.in) as considered necessary and explanations furnished to us by the Company & its officers, we hereby certify that none of the Directors on the Board of the Company as stated below for the financial year ended 31st March 2023 have been debarred or disqualified from being appointed or continuing as Directors of companies by the Securities and Exchange Board of India, Ministry of Corporate Affairs or by any other such Statutory Authority.

Sr. No.	Name of the Director	DIN	Date of appointment in the Company
1	Mr. Hukam Chand Garg	00673276	03/01/1995
2	Mr. Atul Garg	02380612	14/02/2011
3	Mrs. Nidhi	09270573	12/08/2021
4	Mr. Nipun Jain	01075283	14/08/2018
5	Mr. Raj Kumar Garg	08213680	29/09/2018
6	Mr. Tarun Singh	07753782	05/08/2022
7	Mrs. Mamta Garg	05110727	14/08/2019
8	Mr. Gautam Gupta	08519079	14/08/2019

Ensuring the eligibility for the appointment / continuity of every Director on the Board is the responsibility of the management of the Company. Our responsibility is to express an opinion on these based on our verification. This certificate is neither an assurance as to the future viability of the Company nor of the efficiency or effectiveness with which the management has conducted the affairs of the Company.

For Devesh Arora & Associates
Company Secretaries

Sd/-Devesh Arora Prop.

Mem. No.: 49034

CP No. 17860

UDIN - A049034E000830870

Date: 21.08.2023 Place: New Delhi

Annexure-(iv)

CERTIFICATE OF CHIEF EXECUTIVE OFFICER AND CHIEF FINANCIAL OFFICER ON CORPORATE GOVERNANCE

The Board of Directors

M/s. GRM Overseas Limited,

128, First Floor, Shiva Market Pitampura North Delhi 110034

We, Atul Garg, Managing Director and Vedant Garg, Chief Financial Officer, responsible for finance function certify that:

- 1. We have reviewed financial statements and the cash flow statement for the year ended on March 31, 2023 and that to the best of our knowledge and belief:
 - (a) These statements do not contain any materially untrue statement or omit any material fact or contain statements that might be misleading;
 - (b) These statements together present a true and fair view of the listed entity's affairs and are in compliance with existing Indian Accounting Standards (Ind AS), applicable laws and regulations.
- 2. There are, to the best of our knowledge and belief, no transactions entered into by the Company during the year ended on March 31, 2023 which are fraudulent, illegal or violative of the Company's code of conduct.
- We accept responsibility for establishing and maintaining internal controls for financial reporting and that we have evaluated the effectiveness of internal control systems of the listed entity pertaining to financial reporting and we have disclosed to the auditors and the audit committee, deficiencies in the design or operation of such internal controls, if any, of which we are aware and the steps we have taken or propose to take to rectify these deficiencies.
- 4. The Company's other certifying officers and we have disclosed, based on our recent evaluation, wherever applicable, to the Company's Auditors and through them to the Audit Committee of the Company's Board of Directors:
 - I. significant changes in internal control over financial reporting during the year 2022-23;
 - II. significant changes in accounting policies during the year 2022-23 and that the same have been disclosed in the notes to the financial statements; and

Instances of significant fraud of which we have become aware and the involvement therein, if any, of the management or an employee having a significant role in the Company's internal control system over financial reporting.

FOR AND ON BEHALF OF THE BOARD OF DIRECTORS GRM OVERSEAS LIMITED

Sd/-

Sd/-

Atul Garg

Vedant Garg Chief Financial Officer

Managing Director & Chairperson DIN: 02380612

PAN: CGXPG3398E

Place: Panipat Date: 22.08.2023



BUSINESS RESPONSIBILITY & SUSTAINABILITY REPORT

SECTION A: GENERAL DISCLOSURES

I. Details of the Company

S. No.	Particulars	Details
1	Corporate Identity Number (CIN) of the Listed Entity	L74899DL1995PLC064007
2	Name of the Listed Entity	GRM OVERSEAS LIMITED
3	Year of Incorporation	03/01/1995
4	Registered Office Address	128, First Floor, Shiva Market, Pitampura, Delhi-110034 IN
5	Corporate Office Address	Village Naultha, Tehsil Israna, Panipat (Haryana)-132145 IN
6	E-mail	investors.relations@grmrice.com
7	Telephone	+91-9729647000
8	Website	www.grmrice.com
9	Financial year for which reporting is being done	01st April 2022 to 31st March, 2023
10	Name of the Stock Exchange(s) where shares are listed	a. BSE Ltd b. National Stock Exchange of India (NSE)
11	Paid-up Capital	INR 12,00,00,000
12	Name and contact details (telephone, email address) of the person who may be contacted in case of any queries on the BRSR report	Mr. Sachin Narang Tel Phone: +919729647000 Email: cs@grmrice.com
13	Reporting boundary - Are the disclosures under this report made on a standalone basis (i.e. only for the entity) or on a consolidated basis (i.e. for the entity and all the entities which form a part of its consolidated financial statements, taken together).	Standalone basis

II. Products/services

14. Details of business activities (accounting for 90% of the turnover):

Sr. No.	Description of Main Activity	Description of Business Activity	% of Turnover of the entity
1	Manufacturing	Food, beverages and tobacco products	100

15. Products/Services sold by the entity (accounting for 90% of the entity's Turnover):

S. No.	Product/Service	NIC Code	% of yotal Turnover contributed
1	Rice	10612	97.95

III. Operations

16. Number of locations where plants and/or operations/offices of the entity are situated:

Location	Number of plants	Number of offices	Total
National	3	4	7
International	Nil	2	2

17. Markets served by the entity:

a. Number of locations

Locations	Number
National (No. of States)	31
International (No. of Countries)	37

b. What is the contribution of exports as a percentage of the total turnover of the entity?

83.35% of the total turnover of the entity.

c. A brief on types of customers

In Domestic Market:

Domestic market/sale is covered by the company through its subsidiary company M/s GRM Foodkraft Pvt Ltd. Domestically the Company has a Strong network of Distributors PAN India having 90235 touch point outlets.

In International Market:

Set-up subsidiary in UK & launched basmati brand 'Himalaya River' & 'Tanoush' in Europe & Gulf Counties through big stores like ASDA, Walmart, Carrefour. Besides this GRM also do private label sales in the international market.

IV. Employees

18. Details as at the end of Financial Year:

a. Employees and workers (including differently abled)

			Ma	le	Fem	ale
Sr. No.	Particulars	Total (A)	No. (B)	% (B / A)	No. (C)	% (C / A)
		EMPLOYEES				
1.	Permanent (D)	105	105	100	0	0
2.	Other than Permanent (E)	0	0	0	0	0
3.	Total employees (D + E)	105	105	100	0	0
		WORKERS				
4.	Permanent (F)	75	75	100	0	0
5.	Other than Permanent (G)	312	312	100	0	0
6.	Total workers (F + G)	387	387	100	0	0



b. Differently abled Employees and workers:

Sr.	Doutioulous	Total (A)	Ма	le	Fem	ale
No.	Particulars	Total (A)	No. (B)	% (B / A)	No. (C)	% (C / A)
	DIFFERE	NTLY ABLED EMPL	OYEES			
1.	Permanent (D)	0	0	0	0	0
2.	Other than Permanent (E)	0	0	0	0	0
3.	Total employees (D + E)	0	0	0	0	0
	DIFFER	ENTLY ABLED WOR	KERS			
4.	Permanent (F)	0	0	0	0	0
5.	Other than Permanent (G)	0	0	0	0	0
6.	Total workers (F + G)	0	0	0	0	0

19. Participation/Inclusion/Representation of women

Cr. No.	Deutierdeue	Total (A)	No. and percentage of	of Females
Sr. NO.	Particulars	Total (A)	No. (B)	% (B / A)
1.	Board of Directors	8	2	25
2.	Key Management Personnel	3	0	0

20. Turnover rate for permanent employees and workers

(Disclose trends for the past 3 years)

	(Turi	7 2022-2 nover rat urrent FY	e in	(Tur	7 2021-22 nover rate evious FY)		(Turnove	/ 2020-21 r rate in th he previoເ	•
	Male	Female	Total	Male	Female	Total	Male	Female	Total
Permanent Employees	10	0	10	8	0	8	10	0	10
Permanent Workers	9	0	9	10	0	10	8	0	8

V. Holding, Subsidiary and Associate Companies (including joint ventures)

21. (a) Names of holding / subsidiary / associate companies / joint ventures

Sr. No.	Name of the holding/ subsidiary/ associate companies/ joint ventures (A)	Indicate whether holding/ Subsidiary/ Associate/ Joint Venture	% of shares held by listed entity	Does the entity indicated at column A, participate in the Business Responsibility initiatives of the listed entity? (Yes/No)
	GRM International			
_ 1	Holdings Ltd	Subsidiary Company	100	No
		Step down Subsidiary		
2	GRM Fine Foods Inc.	Company	100	No
	GRM Foodkraft Private			
3	Limited	Subsidiary Company	94.69	No

VI. CSR Details

22. (i) Whether CSR is applicable as per section 135 of Companies Act, 2013: Yes

(ii) Turnover (Rs. in Lakhs.): 1,27,430.37

(iii) Net worth (Rs. in Lakhs.): 25,294.52

VII. Transparency and Disclosures Compliances

23. Complaints/Grievances on any of the principles (Principles 1 to 9) under the National Guidelines on Responsible Business Conduct:

Stakeholder	Grievance Redressal	FY 202	FY 2022-23 Current Financial Year	ncial Year	FY 202	FY 2021-22 Previous Financial Year	ancial Year
group from whom complaint is received	Mechanism in Place (Yes/No) (If Yes, then provide web-link for grievance redress policy)	Number of complaints filed during the year	Number of complaints pending resolution at close of the year	Remarks	Number of complaints filed during the year	Number of complaints pending resolution at close of the year	Remarks
Communities	Yes*	Ē	ĪZ	Not Applicable	ΞZ	Ē	Not Applicable
Investors (other than sharehoders)	Yes*	ij	ΞZ	Not Applicable	Nii	ΞZ	Not Applicable
Shareholders	Yes, Shareholders can directly raise their concern to the company and RTA i.e MAS Services Ltd and the details of whom are available on the website of the company.	2	0	Not Applicable	Ξ	≅	Not Applicable
Employees and workers	Yes*	Ξ	Ē	Not Applicable	Ē	Nii	Not Applicable
Customers	Yes*	Ē	ΞZ	Not Applicable	ij	ΞZ	Not Applicable
Value Chain Partners	Yes*	Nii	ΙΞ	Not Applicable	Ξ	Nii	Not Applicable
Other (please specify)	ON	Note Applicable	Note Applicable Note Applicable	Note Applicable	Note Applicable	Note Applicable Note Applicable Note Applicable	Note Applicable

*Note: The Grievance Redress policy are available on the website of the company www.grmrice.com.



24. Overview of the entity's material responsible business conduct issues

Please indicate material responsible business conduct and sustainability issues pertaining to environmental and social matters that present a risk or an opportunity to your business, rationale for identifying the same, approach to adapt or mitigate the risk along-with its financial implications, as per the following format:

S. N.	Material issue identified	Indicate whether risk or opportunity (R/O)	Rationale for identifying the risk/ opportunity	In case of risk, approach to adapt or mitigate	Financial implications of the risk or opportunity (Indicate positive or negative implications)
1	Environmental Risk	Risk	The impact of climate change on agriculture, including paddy can be sufficient. Changes in rainfall patterns, temperatures, and extreme weather events can affect crop yields and quality.	Though the risk is not under control. The Company ensures to maintain production and manufacturing of rice.	Negative
2	Increase in demand of Basmati Rice	Opportunity	Since, the government banned the export of Non-Basmati Rice. So, there is increase in demand of basmati rice.	-	Positive
3	Farmer's engagement	Risk	Rice Production requires a timely & continuous supply of good quality paddy which may be affected due to improper farmer engagement.	The Company through its Research & Development cell along with field staff ensures visits to farmers to support cultivation & guidance to enhance yield.	Negative

SECTION B: MANAGEMENT AND PROCESS DISCLOSURES

This section is aimed at helping businesses demonstrate the structures, policies and processes put in place towards adopting the NGRBC Principles and Core Elements.

Sr. No.	Disclosure Questions	P1	P2	Р3	P4	P5	P6	P7	P8	P9
	a. Whether your entity's policy/policies cover each principle and its core elements of the NGRBCs. (Yes/No)	YES	YES	YES	YES	YES	YES	YES	YES	YES
1	b. Has the policy been approved by the Board? (Yes/No)	Yes, t	he poli	cy has	been a	pprove	ed by th	ie Boai	d of Di	rectors.
	c. Web Link of the Policies, if available		olicies ce.com		ailable d	on the v	vebsite	of the o	compar	ny www.
2	Whether the entity has translated the policy into procedures. (Yes / No)	YES								

Sr. No.	Disclosure Questions	P1 P2 P3 P4 P5 P6 P7 P8 P9
3	Do the enlisted policies extend to your value chain partners? (Yes/No)	Yes, the anti-corruption polices, whistler polices etc. a applicable to value chain partners. While the company a also in the process of extending certain more policies wi our value chain partners.
	-	The Company has valid licenses w.r.t food manufacturin by Food Safety and Standards Authority of India (FSSAI).
	Name of the national and international codes/certifications/labels/ standards (e.g. Forest Stewardship Council, Fairtrade,	2. Alcumus ISOQAR Limited one of the most recognized ar respected UKAS certification body issued ISO 22000:20 Certificate.
4	Rainforest Alliance, Trustea) standards (e.g. SA 8000, OHSAS, ISO, BIS) adopted by your entity and mapped to each principle.	3. Eurofins Assurance India Pvt. Ltd, from United Kingdo (U,K) has issued a "BRC GLOBAL STANDARD FOR FOO SAFETY" Certificate.
		4. The company has also registered with U.S Food ar Drug Administration pursuant to the Federal Food Drug ar Cosmetic act.
5	Specific commitments, goals and targets set by the entity with defined timelines, if any.	The Company is setting up guidelines and timeline for variou compliances under Environmental, Social, and governme principles.
Gov	vernance, leadership and oversight	ринорюс.
	Statement by director responsible for the challenges, targets and achievements.	ne business responsibility report, highlighting ESG relate
7	integrated ESG (Environmental, Social and on Corporate Social Responsibility activity, of farmers which helps in achieving sustain	measured in financial term, but also whether the business had Governance) into their business as well. Through our report, one can observe our commitment towards society, upliftme inable goals. In-order to demonstrate increased commitmeess of making our internal policies more comprehensive wi
	Details of the highest authority	Name: Mr. Atul Garg
8	responsible for implementation and oversight of the Business Responsibility	Designation: Chairman & Managing Director DIN: 02380612
	policy (ies).	Email: atul@grmrice.com Yes
		the Business Responsibility and Sustainability Committee,
9	Does the entity have a specified Committee of the Board/ Director responsible for decision making on sustainability related issues? (Yes / No). If yes, provide details.	committee of the Board, is responsible for making decision on sustainability related issues. Details of the Committee:



10. Details of Reviews of NBRBCs by the Company

Subject for Review	Indicate whether review was undertaken by Director / Committee of the Board/ Any other Committee	Frequency (Annually/ Half yearly/ Quarterly/ Any other – please specify)
	P1 P2 P3 P4 P5 P6 P7 P8 P9	P1 P2 P3 P4 P5 P6 P7 P8 P9
Performance against above policies and follow up action	Policies wherever stated have been approved by the of the Company. They are reviewed and updated prequirements as stated in the policy concerned.	Policies wherever stated have been approved by the Board /Committees of the Board / Senior Management of the Company. They are reviewed and updated periodically in all aspects including to comply with statutory requirements as stated in the policy concerned.
	Frequency: Annually	
Compliance with statutory requirements of relevance to the principles, and	All our policies comply with statutory requirements	All our policies comply with statutory requirements and no complaints of any non-compliance was identified
טו ופוסעפווכם נס נוום ליווים אומי,	All dai policies compiy with statutory requirements	ally ito comprehens of any non-compliance was recruited.

an external agency? (Yes/No). If yes, 11. Has the entity carried out independent assessment evaluation of the working of its policies by provide name of the agency

rectification of any non-compliances

Yes, the policies pertaining to Food Safety and Standards, Hazardous Analysis and BRC are examined by external agency i.e Alcumus ISOQAR Limited, SGS and Eurofins Assurance India Pvt Ltd respectively.

12. If answer to question (1) above is "No" i.e. not all Principles are covered by a policy, reasons to be stated: Any other reason (please specify)

Sr. No.	. Questions	Σ	P2		P3 P4 P5	P5	P6	P7	B 8	P9
_	The entity does not consider the Principles material to its business (Yes/No)	₹		NA AN	A	¥.	A A	NA NA	A A	N A
7	The entity is not at a stage where it is in a position to formulate and implement the policies on specified principles (Yes/No)	NA	NA	NA NA	NA	NA NA	Ϋ́	A A	NA	NA
က	The entity does not have the financial or/human and technical resources available for the task (Yes/No)	NA	NA	N A	NA NA NA NA	N A	NA	N A	NA NA NA	NA
4	It is planned to be done in the next financial year (Yes/No)	NA	NA	NA NA	NA	NA NA NA	NA	NA NA	NA	NA
2	Any other reason (please specify)	A A	A A	NA NA	AA	¥ N	A	A A	¥ N	AA

SECTION C: PRINCIPLE WISE PERFORMANCE DISCLOSURE

This section is aimed at helping entities demonstrate their performance in integrating the Principles and Core Elements with key processes and decisions. The information sought is categorized as "Essential" and "Leadership". While the essential indicators are expected to be disclosed by every entity that is mandated to file this report, the leadership indicators may be voluntarily disclosed by entities which aspire to progress to a higher level in their quest to be socially, environmentally and ethically responsible.

PRINCIPLE 1 Businesses should conduct and govern themselves with integrity, and in a manner that is Ethical, Transparent and Accountable.

ESSENTIAL INDICATORS

1. Percentage coverage by training and awareness programs on any of the Principles during the financial year:

Segment	Total number of training and awareness programs held	Topics/principles covered under the training and its impact	%age of persons in respective category covered by the awareness programs
Board of Directors	1	Various updates pertaining to business conduct and regulatory matters.	100%
Key Managerial Personnel	2	GRM Code of Conduct	100%
Employees other than BoD and KMPs	36	The principles mentioned in this section are covered under the "core value". Core Value Includes:	70%
Workers	38	 Personnel Hygiene Food Defense Hazardous analysis Labelling and Packaging Safety parameters Further the training on fire safety are also undertaken from time to time. 	75%

2. Details of fines / penalties /punishment/ award/ compounding fees/ settlement amount paid in proceedings (by the entity or by directors / KMPs) with regulators/ law enforcement agencies/ judicial institutions, in the financial year, in the following format (Note: the entity shall make disclosures on the basis of materiality as specified in Regulation 30 of SEBI (Listing Obligations and Disclosure Obligations) Regulations, 2015 and as disclosed on the entity's website)

There are no such monetary payments made (by the entity or by Directors / KMPs) with regulators/ law enforcement agencies/judicial institutions, in the financial year, nor have any non-monetary actions (imprisonment or punishment) been initiated against the Company/ Director/ KMPs.

3. Of the instances disclosed in Question 2 above, details of the Appeal/ Revision preferred in cases where monetary or nonmonetary action has been appealed

Case Details	Name of the regulatory/ enforcement agencies/ judicial institutions
	Not applicable



4. Does the entity have an anti-corruption or anti-bribery policy? If yes, provide details in brief and if available, provide a web-link to the policy

The Company has an "Anti - Bribery Fraud and Corruption Policy".

According to the Policy, Artemis is committed to maintaining honesty and integrity in all its activities. It is also committed to prevent fraud, bribery and corruption and adhering to rigorous investigations, if any allegations of such nature are reported.

The policy are available on the website of the company www.grmrice.com.

5. Number of Directors/KMPs/employees/workers against whom disciplinary action was taken by any law enforcement agency for the charges of bribery/ corruption:

	FY 2022-23 (Current Financial Year)	FY 2021-22 (Previous Financial Year)
Directors		
KMPs		tion has been taken by any law enforcement against either Directors, KMPs, employees
Employees	or workers.	against sine. Directors, time e, employees
Workers		

6. Details of complaints with regard to conflict of interest:

Particular	FY 2022-23 (Curre	nt Financial Year)	FY 2021-22 (Previo	us Financial Year)
	Number	Remarks	Number	Remarks
Number of complaints received in relation to issues of Conflict of Interest of the Directors		No such complaint	s have been received.	
Number of complaints received in relation to issues of Conflict of Interest of the KMPs				

7. Provide details of any corrective action taken or underway on issues related to fines / penalties / action taken by regulators/ law enforcement agencies/ judicial institutions, on cases of corruption and conflicts of interest

This question is not applicable as no such issues related to fines / penalties / action taken by regulators/ law enforcement agencies/ judicial institutions, on cases of corruption and conflicts of interest have arisen during the current financial year or the previous financial year.

PRINCIPLE 2 Businesses should provide goods and services in a manner that is sustainable and safe.

Essential Indicators

1. Percentage of R&D and capital expenditure (capex) investments in specific technologies to improve the environmental and social impacts of product and processes to total R&D and capex investments made by the entity, respectively:

Particular	FY 2022-23 (Current FY)	FY 2021-22 (Previous FY)	Details of improvements in environmental and social impacts
R&D	NIL	NIL	NIL
Capex	25	20	The Company had purchased Sortex A machines that uses high resolution cameras to detect either light or dark defects. This includes detecting either color defects in your products or removing foreign materials. This helps to increase quality of product that is safe.
			The company has also installed water effluent treatment plant that is used to treat waste water.
			Also, the company has chosen to minimize the use of single use plastics. As a result, the Company has brought jar packaging in its Tanoush and 10X range to reduce the use of single use plastics.

2. a. Does the entity have procedures in place for sustainable sourcing? (Yes/No)

Yes, the company is exclusively deal with processing of rice and procurement of rice is made majorly from Farmers and certified grower groups. The company chooses its suppliers through standard operating procedures.

b. If yes, what percentage of inputs were sourced sustainably?

100% of our inputs are sourced sustainably.

3. Describe the processes in place to safely reclaim your products for reusing, recycling and disposing at the end of life, for (a) Plastics (including packaging) (b) E-waste (c) Hazardous waste and (d) other waste

(a) Plastics (including packaging):

GRM continues to reuse jute bags instead of plastic bags for the store of rice and paddy.

(b) E-waste

E-waste are not generated by the company.

(c) Hazardous waste and other waste:

Hazardous waste and other waste are also not reused or recycled. All such waste generated by the Company is disposed using government approved recyclers / vendors.

4. Whether Extended Producer Responsibility (EPR) is applicable to the entity's activities (Yes / No). If yes, whether the waste collection plan is in line with the Extended Producer Responsibility (EPR) plan submitted to Pollution Control Boards? If not, provide steps taken to address the same

Yes, EPR is applicable to the company. The company has valid license issued by Haryana State Pollution Control Board.



PRINCIPLE 3 Businesses should respect and promote the well-being of all employees, including those in their value chain

ESSENTIAL INDICATORS

1. a. Details of measures for the well-being of employees:

				% of Emp	oloyees d	overed b	У				
Category	Total (A)		Health surance		Accident surance		aternity Benefits		ternity enefits		ay Care acilities
		Number (B)	% (B/A)	Number (C)	% (C/A)	Number (D)	% (D/A)	Number (E)	% (E/A)	Number (F)	% (F/A)
				Р	ermanen	t Employ	ees				
Male	105	58	55.24%	58	55.24%	0	0	0	0	0	0
Female	0	0	0	0	0	0	0	0	0	0	0
Total	105	58	55.24%	58	55.24%	0	0	0	0	0	0
				Other t	han Pern	nanent Ei	nployees	3			
Male	0	0	0	0	0	0	0	0	0	0	0
Female	0	0	0	0	0	0	0	0	0	0	0
Total	0	0	0	0	0	0	0	0	0	0	0

b. Details of measures for the well-being of workers:

				% of Emp	oloyees	covered b	у				
Category	Total (A)	Hea Insur		Accid Insura		Mate Bene	-	Pater Bene	•	Day C Facilit	
		Number (B)	% (B/A)	Number (C)	% (C/A)	Number (D)	% (D/A)	Number (E)	% (E/A)	Number (F)	% (F/A)
				Р	ermaneı	nt Employ	ees				
Male	75	58	77.33 %	58	77.33 %	0	0	0	0	0	0
Female	0	0	0	0	0	0	0	0	0	0	0
Total	75	58	77.33%	58	77.33%	0	0	0	0	0	0
				Other t	han Per	manent E	mployee	s			
Male	312	0	0	0	0	0	0	0	0	0	0
Female	0	0	0	0	0	0	0	0	0	0	0
Total	312	0	0	0	0	0	0	0	0	0	0

2. Details of retirement benefits, for Current FY and Previous Financial Year:

Benefits	FY 2022-2	3 Current Fin	ancial Year	FY 2021-22 Previous Financial Year					
_	No. of employees covered as a % of total employees	No. of workers covered as a % of total workers	Deducted and deposited with the authority (Y/N/N.A.)	No. of employees covered as a % of total employees	No. of Workers covered as a % of total workers	Deducted and deposited with the authority (Y/N/N.A.)			
PF	27.61%	27.61%	Υ	24.21%	24.21%	Y			
Gratuity	100%	100%	NA	100%	100%	NA			
ESI	-	55.24%	Υ	-	55.78%	Y			
Others– please specify	-	-	NA	-	-	NA			

3. Accessibility of workplaces

Are the premises / offices of the entity accessible to differently abled employees and workers, as per the requirements of the Rights of Persons with Disabilities Act, 2016? If not, whether any steps are being taken by the entity in this regard?

Yes, the premises / offices of Artemis are accessible to differently abled employees and workers, as per the requirements of the Rights of Persons with Disabilities Act, 2016.

However, the Company has no employees/worker who is differently abled.

4. Does the entity have an equal opportunity policy as per the Rights of Persons with Disabilities Act, 2016? If so, provide a web-link to the policy

Yes, the Company does have an equal opportunity policy as per the Rights of Persons with Disabilities Act, 2016. The link to the policy are available on: https://www.grmrice.com/.

5. Return to work and Retention rates of permanent employees and workers that took parental leave:

Gender	Permanent Em	ployees	Permanent Workers		
	Return to work rate	Retention rate	Return to work rate	Retention rate	
Male	100	100	100	100	
Female	-	-			
Other	-	-	-		
Total	100%	100%	100%	100%	



6. Is there a mechanism available to receive and redress grievances for the following categories of employees and worker? If yes, give details of the mechanism in brief:

Category	Yes/No	If yes, give details of the mechanism in brief.
Permanent Workers	Yes	
Other than Permanent		
Workers	Yes	Details are provided in the note below
Permanent Employees	Yes	Details are provided in the note below
Other than Permanent		
Employees	Yes	

Permanent workers and other than permanent workers are raise their concerns through their supervisors.

Permanent Employees and Other than Permanent employees are raise their concerns through HR or HOD or Plant Head.

7. Membership of employees and worker in association(s) or Unions recognised by the listed entity:

There are no association(s) or unions that are recognized by the Company and there are no instances of collective bargaining for wages, worker/employee rights, etc. during the current or previous financial year.

8. Details of training given to employees and workers:

Category	Total	С	FY 20 urrent Fin	22-23 ancial Year		Total	Previ	FY 2021 ous Fina		ar
			On Health & Safety Measures		On Skill Upgradation		On Health & Safety Measures		On Skill Upgradation	
		No.	%	No.	%		No.	%	No.	%
				Employe	es					
Male	105	105	100	105	100	95	95	100	95	100
Female	0	0	0	0	0	C	0	0	0	0
Total	105	105	100	105	100	95	95	100	95	100
				Worke	rs					
Male	387	75	19.37	75	19.37	345	69	20	69	20
Female	0	0	0	0	0	C	0	0	0	0
Total	387	75	19.37	75	19.37	345	69	20	69	20

Safety parameters Health and Safety training includes Fire and Safety, Food defense, Hazardous analysis, Labelling and packaging etc. Since these are mandatory, the organisation ensures that every employee/worker attends these training programs every year.

9. Details of performance and career development reviews of employees and worker:

Category	FY 2022-23 FY 2021-2							
	(Curre	(Previou	ıs Financi	ial Year)				
	Total	No.	%	Total	No.	%		
	(A)	(B)	(B/A)	(C)	(D)	(D/C)		
	Employee	es						
Male	105	105	100	95	95	100		
Female	0	0	0	0	0	0		
Total	105	105	100	95	95	100		
	Workers	;						
Male	387	387	100	345	345	100		
Female	0	0	0	0	0	0		
Total	387	387	100	345	345	100		

All employees are subject to annual performance and career development reviews on completion of at least six months of service in the organisation.

10. Health and safety management system:

a. Whether an occupational health and safety management system has been implemented by the entity? (Yes/No). If yes, the coverage such system?

Yes, an occupational health and safety management system has been implemented which includes all employees including contractual workers.

b. What are the processes used to identify work-related hazards and assess risks on a routine and non-routine basis by the entity?

Work related hazards are identified, risk assessments in place along with authority to work and permit to work system. The company is HACCP approved company. For Raw Material and Finished goods, the product is tested for pesticide residues and bromide ion from external NABL or EIA approved labs. Food grade polythene liners with suppliers certificate (CoA) used.

For raw water, the company has well placed RO System. Process water is tested for pesticide residue, heavy metal & toxic substances contamination from external NABL approved laboratory to ensure portability and safety.

c. Whether you have processes for workers to report the work related hazards and to remove themselves from such risks. (Y/N)

Yes, GRM has an established incident reporting mechanism for both routine and non-routine jobs and provides safety related training / in-service training to staff.

d. Do the employees/ worker of the entity have access to non-occupational medical and healthcare services? (Yes/ No)

Yes



11. Details of safety related incidents, in the following format:

Safety Incident	Category	FY 2022-23	FY 2021-22
		Current Financial Year	Previous Financial Year
Lost Time Injury Frequency Rate (LTIFR) (per	Employee	0	0
1 million person hours worked)	Worker	0	0
Total recordable work-related injuries	Employee	0	0
	Worker	0	0
Number of fatalities	Employee	0	0
	Worker	0	0
High consequence work-related injury or ill-	Employee	0	0
health (excluding fatalities)	Worker	0	0

12. Describe the measures taken by the entity to ensure a safe and healthy work place

The measures taken by the Organisation to ensure a safe and healthy work place include the following:

- i. Monitoring the Hazard Surveillance Program at regular intervals by different stakeholders of the departments concerned;
- ii. Monitoring Risk Assessments, Risk Analysis and implementation of Mitigation Strategies;
- iii. Safety awareness events conducted.
- iv. Conducting mock drills at defined intervals;
- v. Third Party audits for ISO 45000.

13. Number of Complaints on the following made by employees and workers:

Category		FY 2022-23	FY 2021-22					
	(Cı	ırrent Financial Year	·)	(Pre	vious Financial Yea	r)		
	Filed during the year	Pending resolution at the end of year	Remarks	Filed during the year	Pending resolution at the end of year	Remarks		
Working								
Conditions	Employees	s and workers have no	ot made any	y complaints related to working conditior				
Health &		health and safety d	uring the cu	irrent or previo				
Safety								

14. Assessments for the year:

Category	% of your plants and offices that were assessed (by entity or statutory authorities or third parties)
Health and safety practices	100
Working Conditions	100

15. Provide details of any corrective action taken or underway to address safety-related incidents (if any) and on significant risks / concerns arising from assessments of health & safety practices and working conditions

There were no recordable events arising from assessments of health and safety practices and working conditions that required any corrective action, hence this question is not applicable.

PRINCIPLE 4 Businesses should respect the interests of and be responsive to all its stakeholders.

ESSENTIAL INDICATORS

1. Describe the processes for identifying key stakeholder groups of the entity

The Company has mapped its stakeholders-external as well as internal. Internal Stakeholders are management, employees, farmers and shareholders while external stakeholders are suppliers, vendors, customers, partners and Government authorities etc. The company has also constituted the stakeholder relationship committee.

2. List stakeholder groups identified as key for your entity and the frequency of engagement with each stakeholder group:

Stakeholder		Channels of communication (E-mail, SMS, Newspaper, Pamphlets, Advertisement, Community Meetings, Notice Board, Website, Other)	Frequency of engagement (Annually/ Half yearly/Quarterly/ others – please specify)	Purpose and scope of engagement including key topics and concerns raised during such engagement
Employees	No	Emails, noticeboards, various communications from HR etc.	As and when required	For providing information, compensation related benefits, health and safety related issues etc.
Shareholders	No	Shareholder's meeting, stock exchange communications, press releases, company website etc.	Annual, quarterly, and ongoing (depending on nature of the communication)	To present information on financial performance and business strategy. To keep them up to date on developments in the Company and Industry. And to understand shareholder/investor issues on various matters that impact the Company.
Government/ Regulatory Authorities	No	Newspapers, press releases regulatory filings	As and when required	For statutory compliances, to understand policies in various areas, to obtain support from authorities for resolution of issues.
Suppliers/ Vendors/ Contractors	No	E-mail, tele- communication, in person	Ongoing	For ease of doing business and social practices.
Media	No	Press releases, Panel discussions	Ongoing	Dissemination of news on good practices, awards and achievements, new initiatives undertaken by the organisation, highlight issues.



PRINCIPLE 5 Businesses should respect and promote human rights

ESSENTIAL INDICATORS

1. Employees and workers who have been provided training on human rights issues and policy(ies) of the entity, in the following format:

Category		FY 2022-23			FY 2021-22	
	Curr	ent Financial Ye	Previo	ous Financial Y	ear	
	Total (A)	No. of employees/ workers covered (B)	% (B/A)	Total (C)	No. of employees/ workers covered (D)	% (D/C)
		Employees				
Permanent	105	105	100	95	95	100
Other than permanent	0	0	0	0	0	0
Total Employees	105	105	100	95	95	100
		Workers				
Permanent	75	75	100	69	69	100
Other than permanent	312	105	33.65	276	95	34.42
Total Employees	387	182	47.02	345	164	47.53

Orientation programmes are mandatory for all new employees; they address various human rights issues such as sexual harassment, child labour, forced/ involuntary labour, anti-discriminatory practices, etc. These aspects of human rights are also included in the Company's Code of Conduct.

2. Details of minimum wages paid to employees and workers, in the following format:

Category		FY	2022-2	3			F	Y 2022-2	23	
		Current Financial Year					Current Financial Year			
	Total	E	qual to	M	ore than	Total	E	qual to	M	ore than
	(A)	Minimum			m Wage	(D)	Minimum			m Wage
		No. (B) %	% (B/A)	No. (C)	% (C/A)		No. (E) %	% (E/D)	No. (F)	% (F/D)
				Emplo	yees					
Permanent										
Male	105	0	0	105	100%	95	0	0	95	100%
Female	0	0	0	0	0	0	0	0	0	0
Other than										
permanent										
Male	0	0	0	0	0	0	0	0	0	0
Female	0	0	0	0	0	0	0	0	0	0
				Work	ers					
Permanent										
Male	75	0	0	75	100%	69	0	0	69	100%
Female	0	0	0	0	0	0	0	0	0	0
Other than										
permanent										
Male	312	0	0	312	100%	345	0	0	345	100%
Female	0	0	0	0	0	0	0	0	0	0

3. Details of remuneration/salary/wages, in the following format:

		Male		Female
	Number	Median remuneration/ salary/wages of respective category	Number	Median remuneration/ salary/ wages of respective category
Board of Directors(BoD)	1	168 Lakhs	1	96 Lakhs
Key Managerial Personnel	2	50.50 Lakhs	0	0
Employees other than BoD and KMP	105	294.93 Lakhs	0	0
Workers	387	1029.96 Lakhs	0	0

Mr. Balveer Singh was Company Secretary till the close of working hours of August, 22, 2022 and Mr. Manish Kumar was appointed as Company Secretary from August 23, 2022.

4. Do you have a focal point (Individual/ Committee) responsible for addressing human rights impacts or issues caused or contributed to by the business? (Yes/No)

Yes, the company has "Grievance Redressal Policy" in place to address the human rights impacts or issues caused or contributed by the business. The Company have various human rights centric policies; Stakeholder Engagement Policy, Code of Conduct, Whistle Blower Policy, that form the backbone to address human rights related to the organizational activities.



5. Describe the internal mechanisms in place to redress grievances related to human rights issues

The organisation has various policies such as "Whistle Blower Policy", "Employee Grievance Policy", "Code of Conduct" and "Prevention of Sexual Harassment" that address various human rights issues. Written complaints received from aggrieved persons are addressed in accordance with the procedures laid down in these policies.

6. Number of Complaints on the following made by employees and workers:

Category		FY 2022-23			FY 2021-22		
	Cı	Current Financial Year			Previous Financial Year		
	Filed	Pending	Remark	Filed	Pending	Remarks	
	during the year	resolution at the end of year		During resolution at the year the end of year			
Sexual Harassment	0	0	NA	0	0	NA	
Discrimination at workplace	0	0	NA	0	0	NA	
Child Labour	0	0	NA	0	0	NA	
Forced Labour/ Involuntary Labour	0	0	NA	0	0	NA	
Wages	0	0	NA	0	0	NA	
Other human rights related issues	0	0	NA	0	0	NA	

7. Mechanisms to prevent adverse consequences to the complainant in discrimination and harassment cases

GRM's culture supports respect and dignity for all employees. There are various mechanisms to protect the complainant, the most prominent one being maintaining confidentiality. So as to prevent any adverse impact to the complainant, the complainant's identity is kept confidential to the maximum extent possible. Whistle blower policy also details to conduct the inquiry in strict confidentiality and in a fair & unbiased manner to ensure complete fact finding. Correspondingly, the Ombudsman and the audit committee maintain confidentiality of the whistle blower and witnesses who provide information.

8. Do human rights requirements form part of your business agreements and contracts? (Yes/No)

Yes.

9. Assessments for the year

	% of your plants and offices that were assessed (by entity or statutory authorities or third parties)
Child labour	The Company's offices have not been subject to any
Forced/involuntary labour	such assessment by the entity or statutory authorities or third parties in relation to child labour, forced/
Sexual Harassment	involuntary labour, sexual harassment, discrimination
Discrimination at workplace	at workplace and wages, or any such related matters.
Wages	
Ohers- Please specify	

10. Provide details of any corrective actions taken or underway to address significant risks / concerns arising from the assessments at Question 9 above

This question is not applicable based on the response to Question 9 above.

PRINCIPLE 6: Businesses should respect and make efforts to protect and restore the environment

ESSENTIAL INDICATORS

1. Details of total energy consumption (in Joules or multiples) and energy intensity, in the following format:

Parameter	FY 2022-23	FY 2021-22
	(Current Financial Year)	(Previous Financial Year)
Total electricity consumption (A) – in giga joules	23046.10	26181.18
Total fuel consumption (B) – in giga joules	12618.95	6670.30
Energy consumption through other sources (C)	0	0
Total energy consumption (A+B+C)	35665.05	32851.48
Energy intensity per rupee of turnover	0.28	0.28
(Total energy consumption/ turnover in rupees)*		
*Turneyer in runeee lekke		

^{*}Turnover in rupees lakhs

Note: Indicate if any independent assessment/ evaluation/assurance has been carried out by an external agency? (Y/N) If yes, name of the external agency. No

2. Does the entity have any sites / facilities identified as designated consumers (DCs) under the Performance, Achieve and Trade (PAT) Scheme of the Government of India? (Y/N) If yes, disclose whether targets set under the PAT scheme have been achieved. In case targets have not been achieved, provide the remedial action taken, if any

The entity does not have any sites/ facilities identified as designated consumers (DCs) under the Performance, Achieve and Trade (PAT) Scheme of the Government of India, hence this question is not applicable.

3. Provide details of the following disclosures related to water, in the following format:

Parameter	FY 2022-23	FY 2021-22
	(Current Financial Year)	(Previous Financial Year)
Water withdrawal by source (in kilolitres)		
(i) Surface water	0	0
(ii) Groundwater	102463	67011
(iii) Third party water	0	0
(iv) Seawater / desalinated water	0	0
(v) Others	0	0
Total volume of water withdrawal (in kilolitres)	102463	67011
(i + ii + iii + iv + v)		
Total volume of water consumption (in kilolitres)	0.80	0.60
Water intensity per rupee of turnover		
(Water consumed / turnover)*		
*Turnover in runges lakhs		

*Turnover in rupees lakhs



Note: Indicate if any independent assessment/ evaluation/assurance has been carried out by an external agency? (Y/N) If yes, name of the external agency.

No independent assessment/ evaluation/assurance has been carried out by an external agency during the current or previous year.

4. Has the entity implemented a mechanism for Zero Liquid Discharge? If yes, provide details of its coverage and implementation

The Company has not implemented a mechanism for Zero Liquid Discharge.

5. Please provide details of air emissions (other than GHG emissions) by the entity, in the following format:

Parameter	Please specify unit	FY 2021-22 (Previous Financial Year)	FY 2022-23 (Current Financial Year)
NOx	μg/m3	40.2	38.5
Sox	μg/m3	12.7	14.8
Particulate matter (PM)	μg/m3	15.2	23
Persistent organic pollutants (POP)	NA	NA	NA
Volatile organic compounds (VOC)	NA	NA	NA
Hazardous air pollutants (HAP)	NA	NA	NA
Others – please specify	NA	NA	NA

6. Provide details of greenhouse gas emissions (Scope 1 and Scope 2 emissions) & its intensity, in the following format:

The Company has not calculated this aspect.

Parameter	Unit	FY 2021-22	FY 2022-23
Total Scope 1 emissions (Break-up of the GHG into CO2, CH4, N2O, HFCs, PFCs,	Metric tonnes of CO2 equivalent	(Previous Financial Year) -	(Current Financial Year) -
SF6, NF3, if available)			
Total Scope 2 emissions (Break-up of the GHG into CO2, CH4, N2O, HFCs, PFCs, SF6, NF3, if available)	Metric tonnes of CO2 equivalent	-	-
Total Scope 1 and Scope 2	-	-	-
emissions per rupee of turnover Total Scope 1 and Scope 2 emission intensity (optional) – the relevant metric may be selected by the entity	-	-	

Note: Indicate if any independent assessment/ evaluation/assurance has been carried out by an external agency? (Y/N) If yes, name of the external agency.

No, there was no assessment done by external agency in the previous financial year.

7. Does the entity have any project related to reducing Green House Gas emission? If Yes, then provide details

The Company has not undertaken any specific project related to reducing Green House Gas emissions. However, the company has well placed Electro-static precipitator that helps in reducing Green House Gas emission. The electrically charged dust is accumulated on the collected electrode by and electrical field. The collect dust is removed by rapping hammer (dry ESP), scraping brush (dry ESP), or flushing water (wet ESP).

The Company have also installed Wet bath scrubber. These scrubbers are air pollution control devices that use liquid to remove particular matter or gases from an industrial exhaust or flue gas stream.

8. Provide details related to waste management by the entity, in the following format:

Parameter	FY 2021-22 (Previous Financial Year)	FY 2022-23 (Current Financial Year)
Total Waste generated (in metric tonnes)	(* ************************************	(
Plastic waste (A)	Nil	Nil
E-waste (B)	Nil	Nil
Bio-medical waste (C)	Nil	Nil
Construction and demolition waste (D)	Nil	Nil
Battery waste (E)	Nil	Nil
Radioactive waste (F)	Nil	Nil
Other Hazardous waste. Please specify, if any – waste lube oil-M3. (G)	Nil	Nil
Other Non-hazardous waste generated (H) . Please specify, if any. (Break-up by composition i.e. by materials relevant to the sector)	Nil	Nil
Total (A+B + C + D + E + F + G + H)	Nil	Nil
For each category of waste generated, total waste recoperations (in metric tonnes)	overed through recycling, re	e-using or other recovery
Category of waste	Nil	Nil
(i) Recycled	Nil	Nil
(ii) Re-used	Nil	Nil
(iii) Other recovery operations	Nil	Nil
Total	Nil	Nil
For each category of waste generated, total waste disp	osed by nature of disposal n	nethod (in metric tonnes)*
Category of waste		
(i) Incineration	Nil	Nil
(ii) Landfilling	Nil	Nil
(iii) Other disposal operations	Nil	Nil
Total	Nil	Nil

Note: Indicate if any independent assessment/ evaluation/assurance has been carried out by an external agency? (Y/N) If yes, name of the external agency.

No independent assessment/ evaluation/assurance has been carried out by an external agency during the current or previous year.



9. Briefly describe the waste management practices adopted in your establishments. Describe the strategy adopted by your company to reduce usage of hazardous and toxic chemicals in your products and processes and the practices adopted to manage such wastes

The company is HACCP approved company. For Raw Material and Finished goods, the product is tested for pesticide residues and bromide ion from external NABL or EIA approved labs. Food grade polythene liners with suppliers certificate (CoA) used.

For raw water, the company has well placed RO System. Process water is tested for pesticide residue, heavy metal & toxic substances contamination from external NABL approved laboratory to ensure portability and safety.

10. If the entity has operations/offices in/around ecologically sensitive areas (such as national parks, wildlife sanctuaries, biosphere reserves, wetlands, biodiversity hotspots, forests, coastal regulation zones etc.) where environmental approvals/clearances are required, please specify details in the following format:

S. No. Location of operations/ offices Type of operations	Whether the conditions of environmental approval / clearance are being complied with? (Y/N) If no, the reasons thereof and corrective action taken, if any.
---	---

This question is not applicable as the Company does not have operations / offices in / around ecologically sensitive areas where environmental approvals/ clearances are required.

11. Details of environmental impact assessments of projects undertaken by the entity based on applicable laws, in the current financial year:

Name and	EIA	Date	Whether conducted by	Whether conducted by	Relevant
brief details of	Notification		independent external	independent external	Web link
project	No.		agency (Yes / No)	agency (Yes / No)	

No new project/s was undertaken during the current financial year which required an environmental impact assessment, hence this question is not applicable.

12. Is the entity compliant with the applicable environmental law/ regulations/ guidelines in India; such as the Water (Prevention and Control of Pollution) Act, Air (Prevention and Control of Pollution) Act, Environment Protection Act and rules thereunder (Y/N). If not, provide details of all such non-compliances, in the following format:

S. No.	Specify the law/	Provide details	Any fines / penalties / action taken	Corrective action
	regulation/ guidelines	of the non-	by regulatory agencies such as	taken, if any
	which was not	compliance	pollution control boards or by	
	complied with		courts	

The company is compliant with all applicable environmental laws/ regulations/ guidelines in India.

PRINCIPLE 7: Businesses, when engaging in influencing public and regulatory policy, should do so in a manner that is responsible and transparent

ESSENTIAL INDICATORS

1. a. Number of affiliations with trade and industry chambers/ associations

The Company is affiliated with 5 (Five) trade and industry chambers / associations.

b. List the top 10 trade and industry chambers/ associations (determined based on the total members of such body) the entity is a member of/ affiliated to:

S. No.	Name of the trade and industry chambers/associations	Reach of trade and industry chambers/ associations (State/National)
1	Haryana Chamber of Commerce & Industry	State
2	Haryana Rice Export Association	State
3	Federation of Indian Export Organisation (FIEO)	National
4	All India Rice Export Association	National
5	Agricultural & Processed Food Products Export Development Authority (APEDA)	National

2. Provide details of corrective action taken or underway on any issues related to anti- competitive conduct by the entity, based on adverse orders from regulatory authorities

The Company has not received any adverse order from regulatory authorities related to anti-competitive conduct by the entity, hence this question is not applicable.

PRINCIPLE 8: Businesses should promote inclusive growth and equitable development

ESSENTIAL INDICATORS

1. Details of Social Impact Assessments (SIA) of projects undertaken by the entity based on applicable laws, in the current financial year:

	Name and brief details of project	SIA Notification No.	Date of notification	Whether conducted by independent external agency (Yes/No)	Results communicated in public domain (Yes/No)	Relevant Web link
--	-----------------------------------	----------------------------	----------------------	---	--	----------------------

Not applicable, as the Company has not undertaken any projects during the current financial year that require social impact assessments under applicable laws.

2. Provide information on project(s) for which ongoing Rehabilitation and Resettlement (R&R) is being undertaken by your entity, in the following format:

S. No.	Name of Project for which R&R is ongoing	State	District	No. of Project Affected Families (PAFs)	% of PAFs covered by R&R	Amounts paid to PAFs in the FY (In INR)	
Not applicable							



3. Describe the mechanisms to receive and redress grievances of the community

GRM has a policy that recognises its responsibility to listen to the suggestions, complaints, or grievances of the community with which it engages, and attempts to resolve their concerns. This policy is formulated to provide community members with a formal avenue to communicate their grievances directly.

Persons with grievance, can approach the Company at info@grmrice.com to submit their complaints. The Company strives to support all community members in feeling safe and heard.

4. Percentage of input material (inputs to total inputs by value) sourced from suppliers:

	FY 2022-23	FY 2021-22
	(Current Financial Year)	(Previous Financial Year)
Directly sourced from MSMEs/ small producers	2.20	3.21
Sourced directly from within the district and	29.47	27.75
neighbouring districts		

PRINCIPLE 9: Businesses should engage with and provide value to their consumers in a responsible manner

ESSENTIAL INDICATORS

1. Describe the mechanisms in place to receive and respond to consumer complaints and feedback

All complaints or grievances are addressed immediately and resolved at the earliest. All complaints should be sent to our customer service team/ relevant accounts manager. For any complaints or feedback and suggestions consumer can directly contact the company telephonically or through e-mail. Any specific consumer issues can also be raised to the sales representative or channel partner with whom the customer is dealing and is in constant contact with.

2. Turnover of products and/ services as a percentage of turnover from all products/service that carry information about:

	As a percentage to total turnover
Environmental and social parameters relevant to the product	
Safe and responsible usage	100%
Recycling and/or safe disposal	

3. Number of consumer complaints in respect of the following:

Category		FY 2022-23		FY 2021-22			
	Current Financial Year			Previous Financial Year			
	Received	Pending	Remarks	Received	Pending	Remarks	
	during	resolution at		during	resolution at		
	the year	the end of year		the year the end of yea		r	
Delivery of essential	0	0	NA	0	0	NA	
services							
Data privacy	0	0	NA	0	0	NA	
Advertising	0	0	NA	0	0	NA	
Cyber -security	0	0	NA	0	0	NA	
Restrictive Trade Practices	0	0	NA	0	0	NA	
Unfair Trade Practices	0	0	NA	0	0	NA	
Other	0	0	NA	0	0	NA	

4. Details of instances of product recalls on account of safety issues:

Instances	Number	Reasons for recall	
Voluntary Recall	0	0	
Forced Recalls	0	0	

5. Does the entity have a framework/ policy on cyber security and risks related to data privacy? (Yes/ No) No, the Company does not have any policy on cyber security and risks related to data privacy.

Yes, the Company has a framework / policy on cyber security and risks related to data privacy. The policy are available on the website of the company www.grmrice.com.

6. Provide details of any corrective actions taken or underway on issues relating to advertising, and delivery of essential services; cyber security and data privacy of customers; re-occurrence of instances of product recalls; penalty / action taken by regulatory authorities on safety of products / services

No issues have been reported during the year related to any of the above.



INDEPENDENT AUDITORS' REPORT

To the Members of GRM OVERSEAS LIMITED

Report on the Audit of the Standalone Ind AS Financial Statements

Opinion

We have audited the accompanying Standalone Ind AS Financial Statements of GRM OVERSEAS LIMITED ("the Company"), which comprise the Balance Sheet as at 31st March 2023, and the Statement of Profit and Loss (including other comprehensive income), Statement of Changes in Equity and Statement of Cash Flows for the year then ended, and notes to the Standalone Ind AS Financial Statements, including a summary of significant accounting policies and other explanatory information (hereinafter referred to as "the Standalone Ind AS Financial Statements").

In our opinion and to the best of our information and according to the explanations given to us, the aforesaid Standalone Ind AS Financial Statements give the information required by the Companies Act, 2013 ("the Act") in the manner so required and give a true and fair view in conformity with the accounting principles generally accepted in India, of the state of affairs of the Company as at 31st March 2023, and profit (including other comprehensive income), changes in equity and its cash flows for the year ended on that date.

Basis for Opinion

We conducted our audit in accordance with the Standards on Auditing (SAs) specified under Section 143(10) of the Act. Our responsibilities under those SAs are further described in the Auditor's Responsibilities for the Audit of the Standalone Ind AS Financial Statements section of our report. We are independent of the Company in accordance with the Code of Ethics issued by the Institute of Chartered Accountants of India together with the ethical requirements that are relevant to our audit of the Standalone Ind AS Financial Statements under the provisions of the Act and the Rules thereunder, and we have fulfilled our other ethical responsibilities in accordance with these requirements and the Code of Ethics. We believe that the audit evidence we have obtained is sufficient and appropriate to provide a basis for our opinion.

Key Audit Matters

Key audit matters ('KAM') are those matters that, in our professional judgment, were of most significance in our audit of the Standalone Ind AS Financial Statements of the current period. These matters were addressed in the context of our audit of the Standalone Ind AS Financial Statements as a whole, and in forming our opinion thereon, and we do not provide a separate opinion on these matters.

We have determined that there are no key audit matters to communicate in our report.

Information Other than the Standalone Ind AS Financial Statements and Auditor's Report Thereon

The Company's management and Board of Directors are responsible for the other information. The other information comprises the information included in the Company's annual report, but does not include the Standalone Ind AS Financial Statements and our auditors' report thereon.

Our opinion on the Standalone Ind AS Financial Statements does not cover the other information and we do not express any form of assurance conclusion thereon.

In connection with our audit of the Standalone Ind AS Financial Statements, our responsibility is to read the other information and, in doing so, consider whether the other information is materially inconsistent with the Standalone Ind AS Financial Statements or our knowledge obtained in the audit or otherwise appears to be materially misstated. If, based on the work we have performed, we conclude that there is a material misstatement of this other information, we are required to report that fact. We have nothing to report in this regard.

Management's Responsibility for the Standalone Ind AS Financial Statements

The Company's management and Board of Directors are responsible for the matters stated in Section 134(5) of the Act with respect to the preparation of these Standalone Ind AS Financial Statements that give a true and fair view of the state of affairs, profit / loss (including other comprehensive income), changes in equity and cash flows of the Company in accordance with the accounting principles generally accepted in India, including the Indian Accounting Standards (Ind AS) specified under Section 133 of the Act. This responsibility also includes maintenance of adequate accounting records in accordance with the provisions of the Act for safeguarding of the assets of the Company and for preventing and detecting frauds and other irregularities; selection and application of appropriate accounting policies; making judgments and estimates that are reasonable and prudent; and design, implementation and maintenance of adequate internal financial controls that were operating effectively for ensuring the accuracy and completeness of the accounting records, relevant to the preparation and presentation of the Standalone Ind AS Financial Statements that give a true and fair view and are free from material misstatement, whether due to fraud or error.

In preparing the Standalone Ind AS Financial Statements, management and Board of Directors are responsible for assessing the Company's ability to continue as a going concern, disclosing, as applicable, matters related to going concern and using the going concern basis of accounting unless management either intends to liquidate the Company or to cease operations, or has no realistic alternative but to do so.

Board of Directors is also responsible for overseeing the Company's financial reporting process.

Auditor's Responsibilities for the Audit of the Standalone Ind AS Financial Statements

Our objectives are to obtain reasonable assurance about whether the Standalone Ind AS Financial Statements as a whole are free from material misstatement, whether due to fraud or error, and to issue an auditor's report that includes our opinion. Reasonable assurance is a high level of assurance, but is not a guarantee that an audit conducted in accordance with SAs will always detect a material misstatement when it exists.

Misstatements can arise from fraud or error and are considered material if, individually or in the aggregate, they could reasonably be expected to influence the economic decisions of users taken on the basis of these Standalone Ind AS Financial Statements.

As part of an audit in accordance with SAs, we exercise professional judgment and maintain professional skepticism throughout the audit. We also:

- Identify and assess the risks of material misstatement of the Standalone Ind AS Financial Statements,
 whether due to fraud or error, design and perform audit procedures responsive to those risks, and obtain
 audit evidence that is sufficient and appropriate to provide a basis for our opinion. The risk of not detecting
 a material misstatement resulting from fraud is higher than for one resulting from error, as fraud may
 involve collusion, forgery, intentional omissions, misrepresentations, or the override of internal control.
- Obtain an understanding of internal control relevant to the audit in order to design audit procedures that are appropriate in the circumstances. Under Section 143(3) (i) of the Act, we are also responsible for expressing our opinion on whether the company has adequate internal financial controls with reference to Standalone Ind AS Financial Statements in place and the operating effectiveness of such controls.



- Evaluate the appropriateness of accounting policies used and the reasonableness of accounting estimates and related disclosures made by management.
- Conclude on the appropriateness of management's use of the going concern basis of accounting and, based on the audit evidence obtained, whether a material uncertainty exists related to events or conditions that may cast significant doubt on the Company's ability to continue as a going concern. If we conclude that a material uncertainty exists, we are required to draw attention in our auditor's report to the related disclosures in the Standalone Ind AS Financial Statements or, if such disclosures are inadequate, to modify our opinion. Our conclusions are based on the audit evidence obtained up to the date of our auditors' report. However, future events or conditions may cause the Company to cease to continue as a going concern.
- Evaluate the overall presentation, structure and content of the Standalone Ind AS Financial Statements, including the disclosures, and whether the Standalone Ind AS Financial Statements represent the underlying transactions and events in a manner that achieves fair presentation.

We communicate with those charged with governance regarding, among other matters, the planned scope and timing of the audit and significant audit findings, including any significant deficiencies in internal control that we identify during our audit.

We also provide those charged with governance with a statement that we have complied with relevant ethical requirements regarding independence, and to communicate with them all relationships and other matters that may reasonably be thought to bear on our independence, and where applicable, related safeguards.

From the matters communicated with those charged with governance, we determine those matters that were of most significance in the audit of the Standalone Ind AS Financial Statements of the current period and are therefore the key audit matters. We describe these matters in our auditors' report unless law or regulation precludes public disclosure about the matter or when, in extremely rare circumstances, we determine that a matter should not be communicated in our report because the adverse consequences of doing so would reasonably be expected to outweigh the public interest benefits of such communication.

Report on Other Legal and Regulatory Requirements

- 1. As required by the Companies (Auditors' Report) Order, 2020 ("the Order") issued by the Central Government of India in terms of Section 143(11) of the Act, we give in "Annexure A" a statement on the matters specified in paragraphs 3 and 4 of the Order, to the extent applicable.
- 2. As required by Section 143(3) of the Act, we report that:
 - (a) We have sought and obtained all the information and explanations which to the best of our knowledge and belief were necessary for the purposes of our audit.
 - (b) In our opinion, proper books of account as required by law have been kept by the Company so far as it appears from our examination of those books.
 - (c) The Balance Sheet, the Statement of Profit and Loss (including other comprehensive income), the Statement of Changes in Equity and the Statement of Cash Flows dealt with by this Report are in agreement with the books of account.
 - (d) In our opinion, the aforesaid Standalone Ind AS Financial Statements comply with the Ind AS specified under Section 133 of the Act.

- (e) On the basis of the written representations received from the directors as on 31st March 2023 taken on record by the Board of Directors, none of the directors is disqualified as on 31st March 2023 from being appointed as a director in terms of Section 164(2) of the Act.
- (f) With respect to the adequacy of the internal financial controls with reference to Standalone Ind AS Financial statements of the Company and the operating effectiveness of such controls, refer to our separate Report in "Annexure B".
- (g) With respect to the other matters to be included in the Auditors' Report in accordance with Rule 11 of the Companies (Audit and Auditors) Rules, 2014, as amended, in our opinion and to the best of our information and according to the explanations given to us:
 - i. The Company does not have any pending litigations which would impact its financial position in its Standalone Ind AS Financial Statements;
 - ii. The Company did not have any long-term contracts including derivatives contracts for which there were any material foreseeable losses;
 - iii. There has been no delay in transferring amounts, required to be transferred, to the Investor Education and Protection Fund by the Company; and
 - iv. a. The management has represented that, to the best of its knowledge and belief, no funds have been advanced or loaned or invested (either from borrowed funds or share premium or any other sources or kind of funds) by the Company to or in any other persons or entities, including foreign entities ("Intermediaries"), with the understanding, whether recorded in writing or otherwise, that the Intermediary shall:
 - directly or indirectly lend or invest in other persons or entities identified in any manner whatsoever ("Ultimate Beneficiaries") by or on behalf of the Company or
 - provide any guarantee, security or the like to or on behalf of the Ultimate Beneficiaries;
 - b. The management has represented, that, to the best of its knowledge and belief, no funds have been received by the Company from any persons or entities, including foreign entities ("Funding Parties"), with the understanding, whether recorded in writing or otherwise, that the Company shall:
 - directly or indirectly, lend or invest in other persons or entities identified in any manner whatsoever ("Ultimate Beneficiaries") by or
 - on behalf of the Funding Party or provide any guarantee, security or the like from or on behalf of the Ultimate Beneficiaries; and
 - c. Based on such audit procedures as considered reasonable and appropriate in the circumstances, nothing has come to our notice that has caused us to believe that the representations under sub clause (iv) (a) and (iv) (b) above contain any material misstatement.
 - v. The dividend declared and paid by the Company during the year and until the date of this report is in compliance with Section 123 of the Act.



- vi. Proviso to Rule 3(1) of the Companies (Accounts) Rules, 2014 for maintaining books of account using accounting software which has a feature of recording audit trail (edit log) facility is applicable to the Company with effect from April 1, 2023, and accordingly, reporting under Rule 11(g) of Companies (Audit and Auditors) Rules, 2014 is not applicable for the financial year ended March 31, 2023.
- 3. With respect to the matter to be included in the Auditors' Report under section 197(16) of the Act:

In our opinion and according to the information and explanations given to us, the remuneration paid/payable by the Company to its directors during the current year is in accordance with the provisions of Section 197 of the Act. The remuneration paid/payable to any director is not in excess of the limit laid down under Section 197 of the Act. The Ministry of Corporate Affairs has not prescribed other details under Section 197(16) which are required to be commented upon by us.

For Vinod Kumar & Associates
Chartered Accountants
FRN-002304N

Sd/-Mukesh Dadhich Partner

M.No. 511741

UDIN: 23511741BGTHHP6278

Date: 24th May 2023 Place: New Delhi

Annexure A to the Independent Auditors' Report

With reference to the Annexure A referred to in the Independent Auditors' Report to the members of the Company on the Standalone Ind AS Financial Statements for the year ended 31st March 2023, we report the following:

- i. In respect of the Company's Property, Plant and Equipment and Intangible Assets:
 - (a) (A) The company has maintained proper records showing full particulars, including quantitative details and situation of Property Plant & Equipment's and relevant details of right-of-use assets.
 - (a) (B) The Company has maintained proper records showing full particulars of Intangible Assets.
 - (b) Property Plant & Equipment have been physically verified by the management at reasonable intervals and no material discrepancies have been noticed on physical verification as confirmed by the management. In our opinion, this periodicity of physical verification is reasonable having regard to the size of the Company and the nature of its Property Plant & Equipment.
 - (c) According to the information and explanations given to us and on the basis of our examination of the records of the company, the title deeds of all immovable properties (other than properties where the company is the lessee and the lease agreements are duly executed in favor of the lessee), disclosed in the Standalone Ind AS Financial statements are held in the name of the Company as at the balance sheet date.
 - (d) According to the information and explanations given to us and on the basis of our examination of the records of the company, the company has not revalued its Property, Plant and Equipment (including Right of Use assets) and intangible assets during the year.
 - (e) According to the information and explanations given to us and on the basis of our examination of the records of the company, no proceedings have been initiated or are pending against the company as at March 31, 2023 for holding any benami property under the Benami Transactions (Prohibition) Act, 1988 (45 of 1988) and rules made thereunder.
- (ii) (a) The company has been regular in following the procedures of physical verification of inventories which is reasonable and adequate in relation to the size of the company and the nature of its business. No discrepancies were noticed on verification between the physical stocks and the book records that were 10% or more in the aggregate for each class of inventory.
 - (b) According to the information and explanations given to us and on the basis of our examination of the records of the Company, the company has been sanctioned working capital limits in excess of five crore rupees, in aggregate, from banks on the basis of security of current assets. In our opinion, the quarterly returns or statements filed by the company with such banks are in agreement with the books of account of the Company.
- (iii) The Company has not provided guarantee or security or granted any loans or advances in the nature of loans, secured or unsecured to companies, firms, Limited Liability Partnerships and other parties during the year. Accordingly, clause 3(iii)(a), (c) to (f) of the Order are not applicable.
 - In respect of reporting related to clause 3(iii) (b), the investments made are not prejudicial to the company's interest.



- (iv) In our opinion and according to the information and explanations given to us, the company has complied with the provisions of Section 185 and 186 of the companies Act, with respect to the loans and investments made, securities and guarantees given.
- (v) In our opinion and according to the information and explanations given to us, the Company has not accepted any deposit or amounts which are deemed to be deposits. Thus, clause 3(v) of the Order is not applicable.
- (vi) The Central Government has not specified maintenance of cost records under sub-section (1) of Section 148 of the companies act, in respect of Company's products. Accordingly, the provisions of clause 3(vi) of the Order are not applicable.
- (vii) (a) According to the information and explanations given to us and on the basis of our examination of the records of the Company, amounts deducted/ accrued in the books of account in respect of undisputed statutory dues including Goods and Services Tax, provident fund, employees' state insurance, incometax, sales-tax, service tax, duty of customs, duty of excise, value added tax, cess and other material statutory dues have been regularly deposited during the year by the Company with the appropriate authorities.

According to the information and explanations given to us, no undisputed amounts payable in respect of Goods and Services Tax, provident fund, employees' state insurance, income-tax, sales-tax, service tax, duty of customs, duty of excise, value added tax, cess and other material statutory dues were in arrears as at March 31, 2023 for a period of more than six months from the date they became payable except employees' state insurance aggregating to Rs.1,06,762/- and provident fund aggregating to Rs.2,27,420/- pertains upto September, 2022 is not deposited till the date of signing of the report.

- (b) According to the information and explanations and records of the company, there are no material statutory dues referred to in sub clause (a) above which have not been deposited with the appropriate authorities on account of any dispute.
- (viii) According to the information and explanations given to us and on the basis of our examination of the records of the Company, the company has not surrendered or disclosed any transactions, previously unrecorded as income in the books of account, in the tax assessments under the Income Tax Act, 1961 as income during the year.
- (ix) (a) According to the information and explanations given to us and on the basis of our examination of the records of the Company, the Company has not defaulted in the repayment of loans or other borrowings or in the payment of interest thereon to any lender during the year.
 - (b) According to the information and explanations given to us and on the basis of our examination of the records of the Company, the company has not been declared wilful defaulter by any bank or financial institution or other lender.
 - (c) According to the information and explanations given to us and on the basis of our examination of the records of the Company, term loans were applied for the purpose for which the loans were obtained.
 - (d) According to the information and explanations given to us and on the basis of our examination of the records of the Company, funds raised on short term basis have not been utilised during the year for long term purposes.

- (e) According to the information and explanations given to us and on the basis of our examination of the records of the Company, company has not taken any funds from any entity or person on account of or to meet the obligations of its subsidiaries, associates or joint ventures.
- (f) According to the information and explanations given to us and on the basis of our examination of the records of the Company, the company has not raised loans during the year on the pledge of securities held in its subsidiaries, joint ventures or associate companies.
- (x) (a) According to the information and explanations given to us and on the basis of our examination of the records of the Company, the Company has not raised any moneys by way of initial public offer or further public offer (including debt instruments) during the year. Accordingly, the provisions of clause 3(x)(a) of the Order are not applicable.
 - (b) According to the information and explanations given to us and on the basis of our examination of the records of the Company, the Company has not made any preferential allotment or private placement of shares or convertible debentures (fully, partially or optionally convertible) during the Year. Accordingly, the provisions of clause 3(x)(b) of the Order are not applicable.
- (xi) (a) According to the information and explanations given to us and on the basis of our examination of the records of the Company, no fraud by the Company and no fraud on the Company has been noticed or reported during the course of our audit.
 - (b) According to the information and explanations given to us, No report under sub-section (12) of section 143 of the Companies Act has been filed by the auditor in Form ADT-4 as prescribed under rule 13 of Companies (Audit and Auditors) Rules, 2014 with the Central Government during the year and up to the date of signing of this report.
 - (c) According to the information and explanations given to us, the company has not received any whistle blower complaints during the year. Accordingly, clause(xi)(c) of the order is not applicable.
- (xii) In our opinion and according to the information and explanations given to us, the Company is not a Nidhi company. Accordingly, clause 3(xii) of the Order is not applicable.
- (xiii) According to the information and explanations given to us and based on our examination of the records of the Company, transactions with the related parties are in in compliance with Section 177 and 188 of the Companies Act, 2013 where applicable and the details of such transactions have been disclosed in the Standalone Ind AS Financial statements as required by the applicable Indian accounting standards.
- (xiv) (a) According to the information and explanations given to us and based on our examination of the records of the Company, in our opinion, the company has an internal audit system commensurate with the size and nature of its business. However, the internal audit system needs to be strengthened.
 - (b) We have considered the reports of the Internal Auditors for the period under audit issued to the company during the year in determining the nature, timing and extent of our audit procedures.
- (xv) According to the information and explanations given to us and based on our examination of the records of the company, the company has not entered into any non-transactions with directors or persons connected with him. Accordingly, clause 3(xv) of the Order is not applicable.



- (xvi) (a) In our opinion, the Company is not required to be registered under section 45-IA of the Reserve Bank of India Act, 1934. Hence, reporting under clause 3(xvi)(a), (b) and (c) of the Order is not applicable.
 - (b) In our opinion, there is no core investment company within the Group (as defined in the Core Investment Companies (Reserve Bank) Directions, 2016) and accordingly reporting under clause 3(xvi)(d) of the Order is not applicable.
- (xvii) The company has not incurred cash losses during the financial year covered by our audit and in the immediately preceding financial year.
- (xviii) There has been no resignation of the statutory auditors of the company during the year. Accordingly, clause 3(xviii) of the Order is not applicable.
- (xix) On the basis of the financial ratios, ageing and expected dates of realisation of financial assets and payment of financial liabilities, other information accompanying the Standalone Ind AS Financial statements and our knowledge of the Board of Directors and management plans and based on our examination of the evidence supporting the assumptions, nothing has come to our attention, which causes us to believe that any material uncertainty exists as on the date of the audit report indicating that Company is not capable of meeting its liabilities existing at the date of balance sheet as and when they fall due within a period of one year from the balance sheet date. We, however, state that this is not an assurance as to the future viability of the Company. We further state that our reporting is based on the facts up to the date of the audit report and we neither give any guarantee nor any assurance that all liabilities falling due within a period of one year from the balance sheet date, will get discharged by the Company as and when they fall due.
- (xx) (a) There are no unspent amounts towards corporate social responsibility (CSR) in respect of other than ongoing projects requiring a transfer to a Fund specified in Schedule VII to the Companies Act in compliance with second proviso to sub-section (5) of Section 135 of the said Act. Accordingly, clause 3(xx)(a) of the Order is not applicable for the year.
 - (b) There are no unspent amounts towards corporate social responsibility (CSR) in respect of any ongoing projects requiring a transfer to special account in compliance with provisions of sub-section (6) of Section 135 of the said Act. Accordingly, clause 3(xx)(b) of the Order is not applicable for the year.

For Vinod Kumar & Associates Chartered Accountants FRN-002304N

> Sd/-Mukesh Dadhich Partner

> > M.No. 511741

UDIN: 23511741BGTHHP6278

Date: 24th May 2023 Place: New Delhi

Annexure B to the Independent Auditors' Report

(Referred to in paragraph 2(f) under 'Report on Other Legal and Regulatory Requirements' section of our report of even date)

Report on the Internal Financial Controls under Clause (i) of Sub-section 3 of Section 143 of the Companies Act, 2013 ("the Act")

We have audited the internal financial controls with reference to Standalone Ind AS Financial Statements of **GRM Overseas Limited** ("the Company") as of 31st March 2023 in conjunction with our audit of the Standalone Ind AS Financial Statements of the Company for the year ended on that date.

Management's Responsibility for Internal Financial Controls

The Company's management is responsible for establishing and maintaining internal financial controls based on the internal control with reference to Standalone Ind AS Financial Statements criteria established by the Company considering the essential components of internal control stated in the Guidance Note on Audit of Internal Financial Controls Over Financial Reporting (the "Guidance Note") issued by the Institute of Chartered Accountants of India ("ICAI"). These responsibilities include the design, implementation and maintenance of adequate internal financial controls that were operating effectively for ensuring the orderly and efficient conduct of its business, including adherence to the Company's policies, the safeguarding of its assets, the prevention and detection of frauds and errors, the accuracy and completeness of the accounting records, and the timely preparation of reliable financial information, as required under the Act.

Auditor's Responsibility

Our responsibility is to express an opinion on the Company's internal financial controls with reference to Standalone Ind AS Financial Statements based on our audit. We conducted our audit in accordance with the Guidance Note and the Standards on Auditing, issued by ICAI and deemed to be prescribed under Section 143(10) of the Act, to the extent applicable to an audit of internal financial controls, both applicable to an audit of Internal Financial Controls and, both issued by ICAI. Those Standards and the Guidance Note require that we comply with ethical requirements and plan and perform the audit to obtain reasonable assurance about whether adequate internal financial controls with reference to Standalone Ind AS Financial Statements was established and maintained and if such controls operated effectively in all material respects.

Our audit involves performing procedures to obtain audit evidence about the adequacy of the internal financial control system with reference to Standalone Ind AS Financial Statements and their operating effectiveness. Our audit of internal financial controls with reference to Standalone Ind AS Financial Statements included obtaining an understanding of internal financial controls with reference to Standalone Ind AS Financial Statements, assessing the risk that a material weakness exists, and testing and evaluating the design and operating effectiveness of internal control based on the assessed risk. The procedures selected depend on the auditor's judgement, including the assessment of the risks of material misstatement of the Standalone Ind AS Financial Statements, whether due to fraud or error.

We believe that the audit evidence we have obtained is sufficient and appropriate to provide a basis for our audit opinion on the Company's internal financial controls system with reference to Standalone Ind AS Financial Statements.



Meaning of Internal Financial Controls with reference to Standalone Ind AS Financial Statements

A company's internal financial control with reference to Standalone Ind AS Financial Statements is a process designed to provide reasonable assurance regarding the reliability of financial reporting and the preparation of Standalone Ind AS Financial Statements for external purposes in accordance with generally accepted accounting principles. A company's internal financial control with reference to Standalone Ind AS Financial Statements includes those policies and procedures that (1) pertain to the maintenance of records that, in reasonable detail, accurately and fairly reflect the transactions and dispositions of the assets of the company; (2) provide reasonable assurance that transactions are recorded as necessary to permit preparation of Standalone Ind AS Financial Statements in accordance with generally accepted accounting principles, and that receipts and expenditures of the company are being made only in accordance with authorisations of management and directors of the company; and (3) provide reasonable assurance regarding prevention or timely detection of unauthorised acquisition, use, or disposition of the company's assets that could have a material effect on the Standalone Ind AS Financial Statements.

Inherent Limitations of Internal Financial Controls with reference to Standalone Ind AS Financial Statements

Because of the inherent limitations of internal financial controls with reference to Standalone Ind AS Financial Statements, including the possibility of collusion or improper management override of controls, material misstatements due to error or fraud may occur and not be detected. Also, projections of any evaluation of the internal financial controls with reference to Standalone Ind AS Financial Statements to future periods are subject to the risk that the internal financial control with reference to Standalone Ind AS Financial Statements may become inadequate because of changes in conditions, or that the degree of compliance with the policies or procedures may deteriorate.

Opinion

In our opinion, the Company has, in all material respects, an adequate internal financial controls system with reference to Standalone Ind AS Financial Statements and such internal financial controls with reference to Standalone Ind AS Financial Statements were operating effectively as at 31st March 2023, based on the internal control with reference to Standalone Ind AS Financial Statements criteria established by the Company considering the essential components of internal control stated in the Guidance Note issued by the ICAI.

For Vinod Kumar & Associates
Chartered Accountants

FRN-002304N

Sd/-Mukesh Dadhich Partner

M.No. 511741

UDIN: 23511741BGTHHP6278

Date: 24th May 2023 Place: New Delhi



Standalone Balance Sheet as at 31st March, 2023

(Amount in lakhs unless otherwise stated)

			ss otherwise stated)
Particulars	Notes	As at 31st March, 2023	As at 31st March, 2022
ASSETS		,	, , , , , , , , , , , , , , , , , , ,
Non-current assets		0.704.44	0.007.07
(a) Property, plant and equipment	3	3,721.41	3,627.27
(b) Financial assets i. Investments	4	112.08	10.00
ii. Other financial assets	5	112.00	9.97
(c) Other non-current asset	6	75.97	77.80
Total non-current assets		3,909.46	3,725.04
Current assets		3,303.40	3,723.04
(a) Inventories	7	30,829.61	19,043.27
(b) Financial assets	, , , , , , , , , , , , , , , , , , ,	30,023.01	13,040.21
i. Investments	8	41.41	12.39
ii. Trade receivables	9	39,981.09	40,452.18
iii. Cash and cash equivalents	10	111.10	324.54
iv. Other bank balances	11	33.27	15.18
v. Other financial asset	12	420.64	659.34
(c) Current Tax Asset (Net)	13	55.24	53.51
(d) Other current assets	14	736.83	1,181.95
Total current assets	17	72,209.19	61,742.36
TOTAL ASSETS		76,118.65	65,467.40
EQUITY AND LIABILITIES		70,110.03	00,407.40
Equity			
(a) Equity share capital	15	1,200.00	1,200.00
(b) Other equity	16	24,308.45	19,220.11
Total equity	10	25,508.45	20,420.11
Liabilities		20,000.40	20,420.11
Non-current liabilities			
(a) Financial liabilities			
i. Borrowings	17	33.81	44.33
(b) Provisions	18	33.18	28.40
(c) Deferred tax liability (net)	19	162.40	167.57
Total non current liabilities	- 10	229.38	240.30
Current liabilities		220100	210100
(a) Financial liabilities			
i. Borrowings	20	40,635.91	33,101.34
ii. Trade payable	21	10,000101	33,131131
Dues of micro enterprises and small enterprises		435.07	538.52
2. Dues of creditor other than micro enterprises and			
small enterprises		6,813.64	7,212.92
iii. Other financial liabilities	22	110.39	1,941.27
(b) Other current liabilities	18	5.44	12.32
(c) Provisions	23	1,501.76	663.61
(d) Current tax liabilities (net)	24	878.61	1337.01
Total current liabilities		50,380.82	44,806.99
TOTAL EQUITY AND LIABILITIES		76,118.65	65,467.40
Statement of significant accounting policies	1 & 2		

122 • ANNUAL REPORT 2022-23

The accompanying summary of significant accounting policies and other explanatory notes are an integral part of the standalone financial statements.

As per our report of even date attached

For Vinod Kumar & Associates Chartered Accountants

Firm Registration No. 002304N

FOR AND ON BEHALF OF THE BOARD DIRECTORS

Sd/-Sd/-Sd/-Mukesh DadhichMamta GargAtul GargPartnerDirectorManaging DirectorMembership No. 511741DIN :05110727DIN : 02380612

Place: Delhi

Date : 24th May, 2023 Sd/
Vedant Garg Manish Kumar

Chief Financial Officer Company Secretary

CGXPG3398E M. No. F7990



Standalone Statement of profit and loss for the year ended 31st March, 2023

(Amount in lakhs unless otherwise stated)

			ss otnerwise stated)
Particulars	Notes	Year ended	Year ended
Innama		31st March 2023	31st March 2022
Income Revenue from operation	25	126,246.34	109,842.20
Other income	26	1,184.03	3,696.35
TOTAL INCOME	20	127,430.37	113,538.55
Expenses		,	
Cost of material consumed	27	114,809.75	94,763.13
Changes in inventories of finished goods, Stock-in-Trade	28	(10,391.55)	(7,281.01)
and Work-in- Progress		,	
Employee benefit expense	29	688.55	632.12
Finance costs	30	1,915.62	1,273.48
Depreciation and amortisation expense	31	367.80	302.45
Other expenses	32	12,579.79	13,232.61
TOTAL EXPENSES		119,969.96	102,922.78
PROFIT BEFORE TAX		7,460.41	10,615.77
Tax expense:			
- Current tax	33	2,109.80	2,730.65
- Earlier year	33	-	7.91
- Deferred tax	19	(5.82)	(6.41)
TOTAL TAX EXPENSE		2,103.98	2,732.15
PROFIT FOR THE YEAR		5,356.43	7,883.62
OTHER COMPREHENSIVE INCOME (OCI)			
(A) (i) that will not be reclassified to profit & loss			
(a) Remeasurement gain/(loss) on defined benefit plans		3.53	3.35
(ii) Income tax relating to items that will not be reclassified to profit & loss		(0.89)	(0.84)
(B) (i) that will not be reclassified to profit & loss			
(a) Unrealised Gain on Current Investment		(0.98)	1.78
(ii) Income tax on items that will be reclassified to profit or loss		0.25	(0.45)
Total Other Comprehensive Income//Local for the			
Total Other Comprehensive Income/(Loss) for the Year (Net of Tax)		1.91	3.84
TOTAL COMPREHENSIVE INCOME FOR THE YEAR		5,358.34	7,887.46
Earning per equity share (₹)	34	•	•
Equity share of face value of ₹ 2 each			
Basic		8.93	13.17
Diluted		8.93	13.17

Statement of significant accounting policies

1 & 2

The accompanying summary of significant accounting policies and other explanatory notes are an integral part of the standalone financial statements.

As per our report of even date attached

For Vinod Kumar & Associates Chartered Accountants

FOR AND ON BEHALF OF THE BOARD DIRECTORS

Firm Registration No. 002304N

Sd/-Sd/-Sd/-Mukesh DadhichMamta GargAtul GargPartnerDirectorManaging DirectorMembership No. 511741DIN :05110727DIN : 02380612

Place: Delhi

Date : 24th May, 2023 Sd/Vedant Garg Manish Kumar
Chief Financial Officer Company Secretary

CGXPG3398E M. No. F7990



Standalone Statement of Cash Flow for the year ended 31st March 2023

Sr. No.	Particulars	Year ended 31st March, 2023	Year ended 31st March, 2022
A)	Cash flow from operating activities		
	Net Profit before taxation	7,460.41	10,615.77
	Adjustment for :		
	Depreciation and amortisation	367.80	302.45
	Provision for diminution in value of investment	- (2.42)	142.18
	Amount Written Back	(3.46)	(3.24)
	Rental Income	(1.20)	(1.20)
	Finance cost	1643.02	1,082.47
	Interest received	(2.82)	(0.84)
	(Profit) / Loss on sale of Mutual Fund	-	(1.96)
	(Profit) / Loss on sale of Property, Plant & equipment (Net)	20.04	25.98
	Operating profit/(loss) before working capital changes	9,483.79	12,161.61
	Adjustment for: Changes in assets and liabilities		
	Inventories, loans, other financial assets and other assets	(11,786.35)	(9,970.44)
	Trade receivables and other assets	1,157.17	(13,720.74)
	Trade payables and other liabilities	(1,494.01)	1,634.23
	Cash flows generated from/(used in) operations	(2,639.39)	(9,895.34)
	Taxes paid (net)	(2,568.20)	(1,401.56)
	Net cash flow generatedf from/ (used in) operating activities (A)	(5,207.59)	(11,296.90)
B)	Cash flow from investing activities		
	Purchase of property, plant and equipment	(509.24)	(470.77)
	Proceeds from sale of Mutual Fund	-	126.95
	Investment in Mutual Fund	(30.00)	(124.99)
	Investment in GRM Foodkraft Pvt. Ltd.	(102.08)	-
	Sale of property, plant and equipment	27.25	21.00
	Rental Income	1.20	1.20
	(Investments) / Realisation in Bank Deposits	(6.82)	(0.35)
	Interest Received	2.82	0.84
	Net cash generated from / (used) in investing activities (B)	(616.87)	(446.12)
C)	Cash flow from financing activities		
	Proceeds from long-term borrowings (Net)	1.78	59.85
	Proceeds from Share Capital	-	6.00
	Proceeds from Securities Premium	-	176.25
	Proceeds from short-term borrowings (Net)	7,522.27	14,333.24
	Finance cost	(1,643.02)	(1,082.47)
	Dividend	(270.00)	(1,590.00)
	Net cash flow generated from / (used in) financing activities (C)	5,611.03	11,902.87

D)	Net increase/ (decrease) in cash and cash equivalents	(213.43)	159.85
,	(A+B+C)	,	
E)	Cash and cash equivalents as at the beginning of the year	324.54	164.69
F)	Cash and cash equivalents as at the end of the year	111.10	324.55
	Component of cash and cash equivalents		
	Balance with banks	101.66	315.11
	Cash in hand	9.44	9.43
	Total	111.10	324.54

The above standalone statement of cash flows has been prepared in accordance with 'Indirect method' as set out in the Ind AS 7 on 'Statement of Cash Flows', as specified in the Section 133 of the Companies Act, 2013 read with Rule 7 of the Companies (Accounts) Rule, 2014.

The accompanying summary of significant accounting policies and other explanatory notes are an integral part of the standalone financial statements.

As per our report of even date attached

For Vinod Kumar & Associates Chartered Accountants

Firm Registration No. 002304N

FOR AND ON BEHALF OF THE BOARD DIRECTORS

Sd/-	Sd/-	Sd/-
Mukesh Dadhich	Mamta Garg	Atul Garg
Partner	Director	Managing Director
Membership No. 511741	DIN:05110727	DIN: 02380612
D. D. II.		

Place: Delhi

Date : 24th May, 2023

Sd/
Vedant Garg

Chief Financial Officer

CGXPG3398E

Manish Kumar

Company Secretary

M. No. F7990



Statement of changes in Equity for the year ended 31st March, 2023

a) Equity Share Capital

F.Y. 2022-23			(An	(Amount in lakhs unless otherwise stated)
Balance at the begning of the Current reporting period i.e 1st April, 2022	Changes in equity share captal due to prior period errors	Restated Balance at the beginning of current reporting Period	Changes in equity share capital during the current year	Balance at the end of the reporting period 31st March, 2023
1,200.00	-	1,200.00	•	1,200.00
F.Y. 2021-22			(An	Amount in lakhs unless otherwise stated)
Balance at the begning of the Previous reporting period i.e 1st April, 2021	Changes in equity share captal due to prior period errors	Restated Balance at the beginning of Previous reporting Period	Changes in equity share capital during the Previous year	Balance at the end of the reporting period 31st March, 2022
394.00	1	394.00	806.00	1,200.00

b) Other equity

			eserve & Surp	Reserve & Surplus (refer note 16)					Other	
	Investment		Forfeiture	Forfeiture					Income- Unrealised	
	Allowance Reserve	Securities premium	Share Capital Reserve	Share Premium Reserve	Revaluation Reserve	General Reserve	Share Warrants	Retained Earnings	Gain on current investment	Total
Balance as at the 1st April, 2021	0.16	1,058.43	59.08	59.08	194.85	544.57	60.75	11,568.88	0.61	0.61 13,546.42
(+/-) Change in accounting policy/Prior period										
errors	•	1	1	•	•	1	1	'	•	1
(+/-) Restated balance at the beginning										
of previous reporting period	•	1	1	•	•	1	•	1	•	1
(+) Profit for the year	1	1	1				ı	7,883.62	'	7,883.62
(+) Other comprehensive income										
for the year#	•	1	1	•	1		1	2.51	1.33	3.84
(+/-) Transfer to retained earnings	ı			1	1			'	1	'
(+) Proceeds from Share warrants	1	'	'	1	1	'	'	'	'	'
(+) Proceeds from Issue of Equity Share										
Capital	1	237.00	1	•	1		1	•	1	237.00
(-) Converted to share capital	1	•					60.75			60.75
(-) Bonus shares issued	•	800.00								800.00
(-) Dividends	1	'	'	1	1	'	'	1,590.00	1	1,590.00
Balance as at 31st March, 2022	0.16	495.43	59.08	59.08	194.85	544.57		17,865.01	1.94	1.94 19,220.12

		œ	eserve & Surp	Reserve & Surplus (refer note 16)					Other Comprehensive	
									-emooul	
	Investment Allowance	Securities	Forfeiture Share Capital	Forfeiture Share Premium	Revaluation	General	Share	Retained	Unrealised Gain on current	
	Reserve	premium	Reserve	Reserve	Reserve	Reserve	Warrants	Earnings	investment	Total
Balance as at 1st April, 2022	0.16	495.43	59.08	59.08	194.85	544.57		17,865.01	1.94	19,220.12
(+/-) Change in accounting policy/Prior period										
errors	'	1	1	•	1	1	1	'	•	1
(+/-) Restated balance at the beginning of										
previous reporting period	•	1	1	•	1	1	•	1	•	1
(+) Profit for the year	1		1	1	1			5,356.43	•	5356.43
(+) Other comprehensive income for the year#	•	'	'	1	1	'	•	2.64	(0.73)	1.91
(+/-) Transfer to retained earnings	•	1	,	1	•	'	'	'	•	'
(+) Proceeds from Share warrants	•	'	1	1		•	•	'	1	1
(+) Proceeds from Issue of Equity Share										
Capital	1	1	1	1	1		1	'	'	0.00
(-) Converted to share capital	•		1	1	1		•	'	1	0.00
(-) Bonus shares issued	•	•	'	1	1	'	•	'	1	'
(-) Dividends	•	•	1	1	1			270.00	1	270.00
Balance as at 31st March, 2023	0.16	495.43	59.08	59.08	194.85	544.57	•	22,954.08	1.21	1.21 24,308.46

#The amount of other comprehensive income for the year is represented net of tax

The accompanying summary of significant accounting policies and other explanatory notes are an integral part of the standalone financial statements.

As per our report of even date attached

FOR AND ON BEHALF OF THE BOARD DIRECTORS For Vinod Kumar & Associates

Firm Registration No. 002304N

Chartered Accountants

Mukesh Dadhich Sd/-

Membership No. 511741 Partner

Date: 24th May, 2023 Place: Delhi

Sd/-Manish Kumar

Sd/-

Vedant Garg

Chief Financial Officer

CGXPG3398E

Atul Garg Managing Director DIN: 02380612

Sd/-

Sd/-

Mamta Garg Director DIN:05110727

M. No. F7990 Company Secretary



NOTE FORMING PART OF STANDALONE FINANCIAL STATEMENT FOR THE YEAR ENDED 31ST MARCH, 2023

1. CORPORATE INFORMATION

GRM OVERSEAS LIMITED (the 'Company') was incorporated in India as a limited company under 'The Companies Act, 1956' vide certificate of incorporation no. 55-64007 dt.03 January, 1995. Certificate of Commencement of Business was obtained by company on January 10, 1995. The company is engaged primarily in the business of milling, processing and marketing of branded/non-branded basmati rice in the domestic and overseas market. The company is listed on Bombay Stock Exchange & National Stock Exchange of India.

2. SIGNIFICANT ACCOUNTING POLICIES

i. Basis of Accounting and Statement of compliance

These Standalone financial statements have been prepared in accordance with the Indian Accounting Standards (referred to as "Ind AS") prescribed under section 133 of the Companies Act, 2013 read with the Companies (Indian Accounting Standards) Rules as amended from time to time.

ii. Functional and Presentation currency

The Company's Standalone financial statement are presented in Indian Rupees (Rs.), which is also its functional currency and all amounts have been rounded to nearest lakhs unless otherwise indicated.

iii. Basis of preparation and presentation

The Standalone financial statements have been prepared on accrual and going concern basis. The accounting policies are applied consistently to all the periods presented in the standalone financial statements. All assets and liabilities have been classified as current and non-current as per the Company's normal operating cycle (which has been taken as 12 months. Company's Standalone financial statements are presented in Indian Rupees, which is also its functional currency.

iv. Basis of Measurement

These Standalone financial statements are prepared under the historical cost convention except for certain class of financial assets/ liabilities, share based payments and net liability for defined benefit plans that are measured at fair value. The accounting policies adopted are the same as those which were applied for the previous financial year.

v. Use of estimates and Judgements

The preparation of Standalone financial statement is in conformity with the recognition and measurement principles of IND AS which requires the management to make judgments, estimates and assumptions in the application of accounting policies that affect the reported amount of assets, liabilities, disclosures of contingent liabilities as at the date of Standalone financial statements and the reported amounts of income and expenses for the period presented. Actual results may differ from these estimates. The company has a policy to review these estimates and underlying assumption on an ongoing basis. Revision to accounting estimates are recognized in the period in which the estimates are revised and future periods are affected.

vi. RECENT INDIAN ACCOUNTING STANDARDS (IND AS) Pronouncements

Ministry of Corporate Affairs ("MCA") notifies new standard or amendments to the existing standards under Companies (Indian Accounting Standards) Rules as issued from time to time. On March 31, 2023, MCA amended the Companies (Indian Accounting Standards) Amendment Rules, 2023, applicable from April 1, 2023, as below:

Ind AS 1 - Presentation of Financial Statements

This amendment requires the entities to disclose their material accounting policies rather than their significant accounting policies. The effective date for adoption of this amendment is annual periods beginning on or after April 1, 2023. The Company has evaluated the amendment and the impact of the amendment is insignificant in the standalone financial statements.

Ind AS 8 - Accounting Policies, Changes in Accounting Estimates and Errors

This amendment has introduced a definition of 'accounting estimates' and included amendments to Ind AS 8 to help entities distinguish changes in accounting policies from changes in accounting estimates. The effective date for adoption of this amendment is annual periods beginning on or after April 1, 2023. The Company has evaluated the amendment and there is no impact on its standalone financial statements.

Ind AS 12 - Income Taxes

This amendment has narrowed the scope of the initial recognition exemption so that it does not apply to transactions that give rise to equal and offsetting temporary differences. The effective date for adoption of this amendment is annual periods beginning on or after April 1, 2023. The Company has evaluated the amendment and there is no impact on its standalone financial statement.

Summary of Significant Accounting Policies

A. Property, plant and equipment

"Freehold land is carried at historical cost. All other items of Property, plant and equipment are stated at cost, net of trade discount, rebates and recoverable taxes less accumulated depreciation and impairment losses, if any. Such cost includes purchase price, borrowing cost and any cost directly attributable to bring the assets to its working condition for its intended use. Subsequent costs are included in the carrying amount of the respective Property, plant & equipment or recognized as a separate asset, as appropriate, only when it is probable that future economic benefits associated with the item will flow to the entity and the cost can be measured reliably. Depreciation of these assets commences when the assets are ready for their intended use which is generally on commissioning. Items of property, plant and equipment are depreciated in a manner that amortizes the cost of the assets after commissioning, less its residual value (5% of Original cost), over their useful lives as specified in Schedule II of the Companies Act, 2013 on a straight line basis. Gains or losses arising from derecognition of Property, plant & equipment are measured as the difference between the net disposal proceeds and the carrying amount of the Property, plant & equipment and are recognized in the Standalone statement of profit and loss when the Property, plant & equipment is derecognized. The Company has elected to continue with the carrying value of all of its property, plant and equipment at the transition date and use that carrying value as the deemed cost of the property, plant and equipment."



B. Inventories

Items of inventories are measured at lower of cost and net realizable value after providing for obsolescence, if any, except in case of scrap, which is valued at net realizable value. Cost of inventories comprises of cost of purchase, cost of conversion and other costs including manufacturing overheads net of recoverable taxes incurred in bringing them to their respective present location and condition. Cost of raw materials, stores and spares, packing materials, trading and other products are determined on weighted average basis.

C. Intangible assets

Intangible Assets are stated at cost of acquisition net of recoverable taxes, trade discount and rebates less accumulated amortization /depletion and impairment loss, if any. Such cost includes purchase price, borrowing costs, and any cost directly attributable to bringing the asset to its working condition for the intended use. Subsequent costs are included in the asset's carrying amount or recognised as a separate asset, as appropriate, only when it is probable that future economic benefits associated with the item will flow to the entity and the cost can be measured reliably. Intangible assets are amortized using straight line method based on management estimate of useful life of the assets.

D. Contingencies/Provisions

Provision is recognized when the Company has a present obligation as a result of past event; it is probable that an outflow of resources embodying economic benefits will be required to settle the obligation, in respect of which a reliable estimate can be made. Provisions are not discounted to its present value and are determined based on best estimate of the expenditure required to settle the obligation at the Balance Sheet date. These are reviewed at each Balance Sheet date and adjusted to reflect the current best estimate.

Contingent liabilities are disclosed when there is a possible obligation arising from past events, the existence of which will be confirmed only by the occurrence or non-occurrence of one or more uncertain future events not wholly within the control of the Company or a present obligation that arises from past events where it is either not probable that an outflow of resources will be required to settle or a reliable estimate of the amount cannot be made.

E. Leases

The Company, as a lessee, recognises a right-of-use asset and a lease liability for its leasing arrangements, if the contract conveys the right to control the use of an identified asset. The contract conveys the right to control the use of an identified asset, if it involves the use of an identified asset and the Company has substantially all of the economic benefits from use of the asset and has right to direct the use of the identified asset. The cost of the right-of-use asset shall comprise of the amount of the initial measurement of the lease liability adjusted for any lease payments made at or before the commencement date plus any initial direct costs incurred. The right-of-use assets is subsequently measured at cost less any accumulated depreciation, accumulated impairment losses, if any and adjusted for any remeasurement of the lease liability. The right-of-use assets is depreciated using the straight-line method from the commencement date over the shorter of lease term or useful life of right-of-use asset.

F. Cash and cash equivalents

The cash & cash equivalents comprises of Cash in hand, Cash at banks and Short term deposits. The Company considers all short term highly liquid financial instruments, which are readily convertible into known amounts of cash that are subject to an insignificant risk of change in value and having original maturities of three months or less from the date of purchase, to be cash equivalents. Cash and cash equivalents consist of balances with banks which are unrestricted for withdrawal and usages.

G. Borrowing Cost

"Borrowings costs directly attributable to the acquisition, construction or production of qualifying assets, which are assets that necessarily take a substantial period of time to get ready for their intended use or sale, are added to the cost of those assets, until such time as the assets are substantially ready for the intended use or sale.

Investment income earned on temporary investment of specific borrowings pending their expenditure on qualifying assets is recognized in the Standalone statement of profit and loss. Discounts or premiums and expenses on the issue of debt securities are amortized over the term of the related securities and included within borrowing costs. Premiums payable on early redemptions of debt securities, in lieu of future finance costs, are recognized as borrowing costs.

All other borrowing costs are recognized as expenses in the period in which it is incurred."

H. Impairment of property, plant and equipment and intangible assets

"Goodwill and intangible assets that have an indefinite useful life are not subject to amortization and are tested annually for impairment or more frequently if events or changes in circumstances indicate that they might be impaired. Others assets are tested for impairment whenever events or changes in circumstances indicate that the carrying amount may not be recoverable. An impairment loss is recognized for the amount by which the asset's carrying amount exceeds its recoverable amount. The recoverable amount is the higher of an asset's fair value less costs of disposal and value in use. For the purpose of assessing impairment, assets are grouped at the lowest level for which there are separately identifiable cash inflows which are largely independent of the cash inflows from other assets or group of assets (cash-generating units). Non-financial assets other than goodwill that suffered an impairment are reviewed for possible reversal of the impairment at the end of each reporting period."

I. Employee Benefits Expense

Short Term Employee Benefits obligation

All employee benefits payable wholly within twelve months of rendering the service are classified as short-term employee benefits. The undiscounted amount of short term employee benefits expected to be paid in exchange for the services rendered by employees are recognised as an expense during the period when the employees render the services. These benefits include compensated absences and performance incentives.

Other long-term Employee Benefit obligations

The liabilities for earned leave which are not expected to be settled wholly within 12 months after the end of the period in which the employees render the related service are measured on the basis of independent actuarial valuation certificate as the present value of the expected future payments to be made in respect of service provided by the employees upto the end of the reporting period.



Defined Contribution Plans

A defined contribution plan is a post-employment benefit plan under which the Company pays specified contributions to a separate entity. The Company makes specified monthly contributions towards Provident Fund, Superannuation Fund and Pension Scheme. The Company's contribution is recognised as an expense in the Standalone Statement of Profit and Loss during the period in which the employee renders the related service.

Defined Benefit Plans

The Company pays gratuity to the eligible employees in accordance with the payment of Gratuity act, 1972. The liability recognized in the balance sheet in respect of defined benefit gratuity plan is the present value of the defined benefit obligation at the end of the reporting period. The defined benefit obligations are calculated at the end of the reporting period by actuaries using the projected unit credit method. Re-measurement of defined benefit plans in respect of post-employment are charged to the Other Comprehensive Income.

J. Distribution of Dividend

Dividends paid are recognised in the period in which the interim dividends are approved by the Board of directors, or in respect of the final dividend when approved by shareholders.

K. Note on Govt. Grants & Subsidy

i. The Company may receive government grants that require compliance with certain conditions related to the Company's operating activities or are provided to the Company by way of financial assistance on the basis of certain qualifying criteria.

Government grants are recognised when there is reasonable assurance that the grant will be received upon the Company complying with the conditions attached to the grant.

Accordingly, government grants:

- a. related to or used for assets, are deducted from the carrying amount of the asset.
- b. related to incurring specific expenditures are taken to the Standalone Statement of Profit and Loss on the same basis and in the same periods as the expenditure incurred.
- c. by way of financial assistance on the basis of certain qualifying criteria are recognised as they become receivable.

In the unlikely event that a grant previously recognised is ultimately not received, it is treated as a change in estimate and the amount cumulatively recognised is expensed in the Standalone Statement of Profit and Loss.

L. Tax Expenses

The tax expense for the period comprises current and deferred tax. Tax is recognised in the Standalone statement of Profit and Loss, except to the extent that it relates to items recognised in the comprehensive income or in equity. In which case, the tax is also recognised in other comprehensive income or equity.

- Current tax: Current tax assets and liabilities are measured at the amount expected to be recovered from or paid to the taxation authorities, based on tax rates and laws that are enacted or substantively enacted at the Balance sheet date.

- **Deferred tax:** Deferred tax is recognised on temporary differences between the carrying amounts of assets and liabilities in the Standalone financial statements and the corresponding tax bases used in the computation of taxable profit. Deferred Tax Assets are recognized to the extend it is probable that the taxable profit will be available against which the deductible temporary differences, and carry forward of unused tax losses can be utilized. Deferred tax liabilities and assets are measured at the tax rates that are expected to apply in the period in which the liability is settled or the asset realised, based on tax rates (and tax laws) that have been enacted or substantively enacted by the end of the reporting period. The carrying amount of deferred tax liabilities and assets are reviewed at the end of each reporting period.

M. Foreign Exchange Transaction and translation

Items included in the Standalone financial statements are measured using the currency of the primary economic environment in which the entity operates ('the functional currency'). The Standalone financial statements are presented in Indian Rupee (INR), which is Company's functional and presentation currency. Foreign currency transactions are translated into the functional currency using the exchange rate prevailing on the date of transaction. Monetary assets and liabilities denominated in foreign currencies are translated at the functional currency closing rates of exchange at the reporting date. Exchange differences arising on settlement or translation of monetary items are recognised in Standalone Statement of Profit and Loss except to the extent of exchange differences which are regarded as an adjustment to interest costs on foreign currency borrowings that are directly attributable to the acquisition or construction of qualifying assets, are capitalized as cost of assets. Non-monetary items that are measured in terms of historical cost in a foreign currency are recorded using the exchange rates at the date of the transaction. Non-monetary items measured at fair value in a foreign currency are translated using the exchange rates at the date when the fair value was measured. The gain or loss arising on translation of non-monetary items measured at fair value is treated in line with the recognition of the gain or loss on the change in fair value of the item.

N. Revenue recognition

- i. Revenue is recognised when control of the products being sold has transferred to the customer and when there are no longer any unfulfilled obligations to the customer. This is generally on delivery to the customer but depending on individual customer terms, this can be at the time of dispatch, delivery or upon formal customer acceptance, goods under physical possession of customer. This is considered the appropriate point where the performance obligations in our contracts are satisfied as Company no longer have control over the inventory. Revenue is measured based on transaction price, which is the fair value of the consideration received or receivable, stated net of discounts, returns and Indirect Taxes. No element of financing is present in the pricing arrangement. Settlement terms range from cash-on-delivery to credit terms ranging upto 180 days.
- ii. Dividend Income is recorded when the right to receive payment is established.
- iii. Interest income is recognised using the effective interest method.



O. Financial Instruments

Financial Assets

- Initial Recognition & Measurement At initial recognition, the Company measures financial assets at its fair value plus, in the case of a financial assets not at fair value through profit or loss, transaction cost that are directly attributable to the acquisition of the financial asset. Transaction cost of financial assets carried at fair value through profit or loss are expensed off in the Standalone statement of profit or loss. Assets that are held for collection of contractual cash flows where those cash flows represent solely payments of principal and interest are measured at amortized cost. A gain or loss on a debt investment that is subsequently measured at amortized cost and is not part of a hedging relationship is recognised in profit or loss when the assets is derecognized or impaired. Interest income from these financial assets is included in finance income using the effective interest rate method.
- **Investment** The Company account for its investments in subsidiaries, associates and joint venture at cost and all other equity investments are measured at fair value, with value changes recognised in Standalone Statement of Profit and Loss, except for those equity investments for which the Company has elected to present the value changes in Other Comprehensive Income.
- Impairment of financial assets The Company assesses on a forward looking basis the expected credit losses associated with its assets carried at amortized cost. The impairment methodology applied depends on whether there has been a significant increase in credit risk. For trade receivables Company applies simplified approach which requires expected lifetime losses to be recognised from initial recognition of the receivables.

Financial liabilities

- Initial recognition and measurement

All financial liabilities are recognized at fair value and in case of loans, net of directly attributable cost. Fees of recurring nature are directly recognised in the Standalone Statement of Profit and Loss as finance cost.

- Subsequent measurement

Financial liabilities are carried at amortized cost using the effective interest method. For trade and other payables maturing within one year from the balance sheet date, the carrying amounts approximate fair value due to the short maturity of these instruments.

Derecognition of financial instruments -The Company derecognizes a financial asset when the contractual rights to the cash flows from the financial asset expire or it transfers the financial asset and the transfer qualifies for derecognition under Ind AS 109. A financial liability (or a part of a financial liability) is derecognized from the Company's Balance Sheet when the obligation specified in the contract is discharged or cancelled or expires.

P. Earning per Share

Basic Earning per share is calculated by dividing the profit attributable to owners of the Company by the weighted average number of equity shares outstanding during the financial year, The Company did not have any potentially dilutive securities in any of the years presented.

Q. Costs and expenses are recognised when incurred and have been classified according to their nature.

Notes to standalone financial statements for the year ended 31st March, 2023

3. Property, Plant & Equipment and Intangible Assets

_
ਰੂ
æ
Ø
st
Φ
<u>.s</u>
≥
Ę
ഉ
ţ
O
Ś
S
=
=
£
$\overline{\mathbf{z}}$
g
.⊑
Ξ
₪
⋾
2
╚
⋖
$\overline{}$

				Property,	Property, plant and equipment	ipment						
	Own Assets								Rig	Right-of-Use Assets	Intangible Assets	
Particulars	Land (Freehold)	Factory	Office Building	Plant and machinery	Office equipments	Computers	Computer - Server & Network	Furniture and fittings	Vehicle	Land	Software	Total
Gross Block					-							
Balance as at 1st April 2021	228.16	1,365.19	45.00	3,205.84	34.05	10.21	1	128.07	522.13	329.40	1.30	5,869.36
Additions	1	1	'	105.69	4.65	4.37	1	36.19	216.92	102.95	1	470.77
Disposals	-	1		40.00	11.99	1.97	1	62.73	52.72			169.40
Balance as at 31st March 2022	228.16	1,365.19	45.00	3,271.53	26.71	12.61	•	101.53	686.33	432.36	1.30	6,170.73
Balance as at 1 April 2022	228.16	1,365.19	45.00	3,271.53	26.71	12.61		101.53	686.33	432.36	1.30	6,170.73
Additions during the year	32.25	112.89		262.57	5.91	1.78	4.35	29.50	59.99			509.24
Disposals during the year	1	•		75.57	•	•			7.38			82.95
Balance as at 31st March, 2023	260.41	1,478.08	45.00	3,458.53	32.62	14.39	4.35	131.03	738.94	432.36	1.30	6,597.02
Accumulated depreciation												
Balance as at 1st April 2021	1	219.22	1.44	1,790.65	19.81	7.36		62.71	253.49	7.85	06:0	2,363.44
Depreciation/Amortisation during the year	1	43.23	0.71	162.48	4.55	2.07	ı	11.65	72.81	4.54	0.40	302.45
Accumulated Depreciation on Disposal	1	ı	ı	6.43	11.52	1.87	ı	52.11	50.50	1		122.43
Balance as at 31st March 2022	1	262.46	2.15	1,946.71	12.83	7.56	•	22.25	275.80	12.40	1.30	2,543.46
Balance as at 1st April 2022	1	262.46	2.15	1,946.71	12.83	7.56		22.25	275.80	12.40	1.30	2,543.46
Depreciation/Amortisation during the year	1	49.77	0.80	213.25	5.35	2.29	0.32	10.57	80.65	4.80		367.80
Accumulated Depreciation on Disposal	1	ı	'	28.64	ı	ı	ı	ı	7.01	'	ı	35.65
Balance as at 31st March, 2023	ı	312.23	2.95	2,131.32	18.18	9.85	0.32	32.82	349.44	17.20	1.30	2,875.61
Net Block												
Balance as at 31st March 2022	228.16	1,102.74	42.85	1,324.82	13.88	5.05	•	79.28	410.53	419.96		3,627.27
Balance as at 31st March, 2023	260.41	1,165.86	42.05	1,327.21	14.44	4.54	4.03	98.21	389.50	415.16		3,721.41



Notes to standalone financial statements for the year ended 31st March, 2023

(Amount in lakhs unless otherwise stated)

'		,
	As at	As at
Investments (non-current)	31st March, 2023	31st March, 2022
Investment Measured at Cost		
In Equity share of Subsidiary Companies		
Unquoted fully paid up		
1,70,000 (P.Y. 1,70,000) Equity share fully paid up @ 1 GBP		
(1 GBP = Rs. 83.64 in GRM International Holding Ltd.	142.18	142.18
Less: Provision for diminution in value of investment in GRM		
International holding Ltd.	142.18	142.18
Unquoted investments in equity instruments of subsidiaries at	112.08	10.00
Amortised Cost: 1,08,900 (P.Y. 1,00,000) Equity shares fully		
paid up @ ₹10/- face value in GRM Foodkraft Private Limited		
Net Investment	112.08	10.00
Aggregate amount of unquoted Investment	254.26	152.18
Aggregate amount of Provision for diminution in value of unquoted investment	142.18	142.18
	Investment Measured at Cost In Equity share of Subsidiary Companies Unquoted fully paid up 1,70,000 (P.Y. 1,70,000) Equity share fully paid up @ 1 GBP (1 GBP = Rs. 83.64 in GRM International Holding Ltd. Less: Provision for diminution in value of investment in GRM International holding Ltd. Unquoted investments in equity instruments of subsidiaries at Amortised Cost: 1,08,900 (P.Y. 1,00,000) Equity shares fully paid up @ ₹10/- face value in GRM Foodkraft Private Limited Net Investment Aggregate amount of unquoted Investment Aggregate amount of Provision for diminution in value of	Investments (non-current) Investment Measured at Cost In Equity share of Subsidiary Companies Unquoted fully paid up 1,70,000 (P.Y. 1,70,000) Equity share fully paid up @ 1 GBP (1 GBP = Rs. 83.64 in GRM International Holding Ltd. Less: Provision for diminution in value of investment in GRM International holding Ltd. Unquoted investments in equity instruments of subsidiaries at Amortised Cost: 1,08,900 (P.Y. 1,00,000) Equity shares fully paid up @ ₹10/- face value in GRM Foodkraft Private Limited Net Investment Aggregate amount of unquoted Investment Aggregate amount of Provision for diminution in value of 112.08

(Amount in lakhs unless otherwise stated)

		As at	As at
5	Other financial assets (non-current)	31st March, 2023	31st March, 2022
	Bank deposit with more than 12 months maturity*	-	9.97
	Total		9.97

^{*}The deposit are restricted as they are held as margin money deposit against guarantees given by the company

(Amount in lakhs unless otherwise stated)

		As at	As at
6	Other non-current asset	31st March, 2023	31st March, 2022
	Unsecured- considered good unless otherwise stated		
	Capital Advances	4.70	39.99
	Security deposit	71.27	37.81
	Total	75.97	77.80

		As at	As at
7	Inventories*^	31st March, 2023	31st March, 2022
	Raw Materials and components	9,400.07	8,005.28
	Finished Goods	20,243.10	10,407.99
	Stock in Trade	-	0.00
	Stores & Spares	1,077.31	607.89
	Others	109.13	22.11
	Total	30,829.61	19,043.27

^{*}Inventories have been hypothecated with SBI and Union bank Of India against working capital limits, refer note 20 for details.

^{*}Part of Raw Material/Finished Goods has also been pledged with SBI, Yes bank, IDBI bank against warehousing funding, refer note 20 for details.

^{*}Finished Goods includes stock in transit Rs. 49.79 lakhs (PY: Nil)

1,666.94

653.35

12.45

(Amount in lakhs unless otherwise stated)

1,202.33

13.50

		As at	As at
8 Investments (current)		31st March, 2023	31st March, 2022
Investment measured a Comprehensive Incom	at Fair Value through Other e (FVTOCI)		
80,943.361 units (P.Y.: No Union Corporate Bond	Nil) (NAV : Rs.12.8829) in Mutual Fund Fund- Quoted	10.43	-
99,985.001 units (P.Y. : 9 Fund - Union Hybrid Equ	99,985.001) (NAV : Rs. 9.38) in Mutual uity Fund - Quoted	18.76	12.39
1,99,980.001 units (P.Y. Union Multicap Fund- Qu	: Nil) (NAV : Rs 12.22) in Mutual Fund - uoted	12.22	-
Total		41.41	12.39
		As at	As at
9 Trade receivables*		31st March, 2023	31st March, 2022
Unsecured, Considere	d Good		
Trade Receivables		39,981.09	40,452.18
Total		39,981.09	40,452.18

9.1 Includes dues from subsidiary

GRM Foodcraft Pvt. Ltd.

GRM International Holding Ltd. UK

GRM Foods USA Inc (step down subsidiary)

Trade receivables ageing schedule for the year ended as at March 31, 2023:						
Particulars	Outstanding for following periods from due date of payme					payment
	Less than	6 months	1 - 2 Year	2 - 3	More than	Total
	6 months	- 1 Year		Year	3 Year	
(i) Undisputed Trade receivables –	37,191.95	1,309.23	1,356.24	110.17	13.50	39,981.09
considered good						
(ii) Undisputed Trade Receivables	-	-	-	-	-	-
 Which has significant increase in 						
credit risk.						
(iii) Undisputed Trade Receivables –	-	-	-	-	-	-
Credit Impaired						
(iv) Disputed Trade Receivables-	-	-	-	-	-	-
considered good						
(v) Disputed Trade Receivables –	-	-	-	-	-	-
Which has significant increase in						
credit risk.						
(vi) Disputed Trade Receivables-	-	-	-	-	-	-
Credit Impaired						
Total	37,191.95	1,309.23	1,356.24	110.17	13.50	39,981.09

^{*}Trade receivables have been hypothecated with State Bank of India & Union Bank of India against working capital limits.



Trade receivables ageing schedule for the year ended as at March 31, 2022:						
Particulars	Outstanding for following periods from due date of payment					
	Less than 6 months	6 months - 1 Year	1 - 2 Year	2 - 3 Year	More than 3 Year	Total
(i) Undisputed Trade receivables – considered good	35,301.14	4,029.90	1,121.14	-	-	40,452.18
(ii) Undisputed Trade Receivables– Which has significant increase in credit risk.	-	-	-	-	-	-
(iii) Undisputed Trade Receivables – Credit Impaired	-	-	-	-	-	-
(iv) Disputed Trade Receivables- considered good	-	-	-	-	-	-
(v) Disputed Trade Receivables – Which has significant increase in credit risk.	-	-	-	-	-	-
(vi) Disputed Trade Receivables- Credit Impaired	-	-	-	-	-	-
Total	35,301.14	4,029.90	1,121.14	-	-	40,452.18

		As at	As at
10	Cash and cash equivalents	31st March, 2023	31st March, 2022
	Balance with Bank		
	-in current accounts	101.66	315.11
	Cash/ cheques in hand	9.44	9.43
	Total	111.10	324.54

(Amount in lakhs unless otherwise stated)

		As at	As at
11	Other bank balances	31st March, 2023	31st March, 2022
	Term deposit with maturity for more than 3 months but less than 12 months		
	- Fixed deposits*	23.49	6.70
	Unclaimed Dividend Account	9.78	8.48
	Total	33.27	15.18

^{*}The deposit amounting to INR 10.43 lakhs (PY: Nil) are restricted as they are held as margin money deposit against guarantees given by the company.

	As at	As at
12 Other financial asset (current)	31st March, 2023	31st March, 2022
Export Incentives Receivable	362.10	527.76
Other Receivable	8.54	131.57
Security deposit	50.00	-
Total	420.64	659.34

(Amount in lakhs unless otherwise stated
--

		As at	As at
13	Current Tax Asset	31st March, 2023	31st March, 2022
	Current Tax Asset (Net)	55.24	53.51
	Total	55.24	53.51

		As at	As at
14	Other current assets	31st March, 2023	31st March, 2022
	Considered good		
	Advances to suppliers	16.13	9.56
	Prepaid expenses	33.21	43.88
	Balance with statutory / government authorities	686.07	1,126.91
	Other advance	1.42	1.60
	Total	736.83	1,181.95

(Amount in lakhs unless otherwise stated)

15	Share capital	31st	As at March, 2023	31st N	As at March, 2022
		No. of Shares	Amount	No. of Shares	Amount
	Authorised share capital				
	Equity shares of Rs.2 each (P.YRs. 2 each	100,000,000	2,000.00	100,000,000	2,000.00
	Total	100,000,000	2,000.00	100,000,000	2,000.00
	Issued, subscribed and fully paid-up				
	Equity shares of Rs.2 each fully paid (P.YRs. 2 each)	60,000,000	1,200.00	60,000,000	1,200.00
	Total	60,000,000	1,200.00	60,000,000	1,200.00

a) Reconciliation of the number of shares outstanding is set out below:

(Amount in lakhs unless otherwise stated)

Particulars	31st	As at March, 2023	31st I	As at March, 2022
	No. of Shares	Amount	No. of Shares	Amount
Equity Shares				
Shares at the beginning of the year	60,000,000	1,200.00	3,940,000	394.00
Add: issued during the year	-	-	60,000	6.00
Add: Bonus Shares issued during the year (2:1)#	-	-	8,000,000	800.00
Add: Subdivision of equity shares during the year (1 into 5)^	-	-	48,000,000	-
Total	60,000,000	1,200.00	60,000,000	1,200.00

b) Terms/rights attached to equity shares

The Company has only one class of equity shares, having a par value of Rs. 2 per share. All shares rank pari passu with respect to dividend, voting rights and other terms. Each shareholder is entitled to one vote per share. The dividend proposed by the Board of Directors is subject to approval of shareholders in the ensuing



Annual General Meeting, except in case of interim dividend. The repayment of equity share capital in the event of liquidation and buy back of shares are possible subject to prevalent regulations. In the event of liquidation, normally the equity shareholders are eligible to receive the remaining assets of the Company after distribution of all preferential amounts, in proportion to their shareholding.

c) Details of Equity shareholders holding more than 5% shares

(Amount in lakhs unless otherwise stated)

		`		,
		As at		As at
Particulars	319	st March, 2023	31st	t March, 2022
	No. of Shares	% of shares	No. of Shares	% of shares
		held		held
Equity shares of Rs. 2 each, fully				
paid up held by				
Hukam Chand Garg	15,003,000	25.01%	15,003,000	25.01%
Mamta Garg	13,925,295	23.21%	14,095,500	23.49%
Atul Garg	14,101,490	23.50%	14,101,490	23.50%

d) In the period of five years immediately preceding March 31, 2023:

In Previous financial year 2021-22, 80,00,000 equity shares fully paid up has been issued by way of Bonus Shares.

e) Shares held by promoters at March 31, 2023

S.	Duomotoulo Nomo	31st	As at March, 2023	31st	As at March, 2022	% Change
No	Promoter's Name	No. of Shares	% of total	No. of Shares	% of total	in the year
			shares		shares	
1	Hukam Chand Garg	15,003,000	25.01%	15,003,000	25.01%	-
2	Mamta Garg	13,925,295	23.21%	14,095,500	23.49%	-0.28%
3	Atul Garg	14,101,490	23.50%	14,101,490	23.50%	-

f) Shares held by promoters at March 31, 2022

S.		31st	As at March, 2022	31st	As at March. 2021	% Change in
No	Promoter's Name	No. of Shares	% of total	No. of Shares	% of total	the year
			shares		shares	
1	Hukam Chand Garg	15,003,000	25.01%	1,000,200	25.39%	-0.38%
2	Mamta Garg	14,095,500	23.49%	909,250	23.08%	0.42%
3	Atul Garg	14,101,490	23.50%	911,800	23.14%	0.36%

^In Previous financial year 2021-22, One (1) equity shares of face value of Rs.10/- each was sub-divided into Five (5) equity shares of face value of Rs.2/- each pursuant to shareholders approval dated 25.10.2021 and 11.11.2021 as "record date" for the said purpose. Accordingly, share capital of the Company comprises of 6,00,00,000 equity shares of face value of Rs.2/- each.

In Previous financial year 2021-22, the Board of Directors of the Company at its meeting held on 17.07.2021 had issued and allotted 80,00,000 fully paid up equity shares as bonus equity shares, in the ratio of (2:1) i.e. 2 (two) new fully paid up Equity Share of GRM Overseas Ltd for every 1 (One) existing fully paid up equity share of the Company. Consequently, the paid-up equity share capital of the Company increased to Rs. 12,00,00,000 divided into 1,20,00,000 equity shares .

		As at	As at
16	Other Equity	31st March, 2023	31st March, 2022
	Reserve & Surplus		
	Securities Premium (A)		
	Opening Balance	495.43	1,058.43
	(+) Proceeds from Issue of Equity Share Capital	-	237.00
	(-) Bonus shares issued	-	800.00
	Closing Balance	495.43	495.43
	Other Reserves		
	Investment Allowance Reserve (B)		
	Opening Balance	0.16	0.16
	(+) Addition	-	-
	(-) Deduction	-	-
	Closing Balance	0.16	0.16
	Forfeiture Share Capital Reserve (C)		
	Opening Balance	59.08	59.08
	(+) Addition	-	-
	(-) Deduction	-	-
	Closing Balance	59.08	59.08
	Forfeiture Share Premium Reserve (D)		
	Opening Balance	59.08	59.08
	(+) Addition	-	-
	(-) Deduction	-	-
	Closing Balance	59.08	59.08
	Revaluation Reserve (E)		
	Opening Balance	194.85	194.85
	(+) Addition	-	-
	(-) Deduction	-	-
	Closing Balance	194.85	194.85
	General Reserve (F)		
	Opening Balance	544.57	544.57
	(+) Addition	-	-
	(-) Deduction	-	-
	Closing Balance	544.57	544.57
	Retained Earning (G)		
	Balance as at the beginning of the year	17,865.00	11,568.88
	Profit for the year	5,356.43	7,883.62
	Opening OCI reserve on remeasurement of employee benefit obligation	-	-
	Actuarial gain on account of remeasurement of employee benefit plan (Net of Tax)	2.64	2.51
	Less: Dividend paid during the year	270.00	1,590.00
	Balance as at the end of the year	22,954.07	17,865.00



Other Comprehensive Income (H)		
Unrealised gain on current investment		
Balance as at the beginning of the year	1.94	0.61
Other Comprehensive Income/losses (Net of Tax)	(0.73)	1.33
Balance as at the end of the year	1.21	1.94
Share warrants (I)		
Balance as at the beginning of the year	-	60.75
Issue of share warrants	-	-
Conversion of share warrants	-	(60.75)
Balance as at the end of the year	-	-
Total (A+B+C+D+E+F+G+H+I)	24,308.45	19,220.11

Nature and purpose of reserves:

Investment Allowance Reserve - This reserve created as per Income Tax Act, 1961.

Securities Premium - Securities Premium Reserve represents premium received on issue of shares at a premium. The reserves can be utilised in accordance with section 52 of Companies Act, 2013

Forfeiture Share Capital Reserve - This represents amount forfeited from a member who fails to pay any call, or installment of call.

Forfeiture Share Premium Reserve - This represents premium amount forfeited from a member who fails to pay any call, or installment of call.

Revaluation Reserve - Revaluation reserve represents increase in fair value of an item of property, plant and equipment less any subsequent accumulated depreciation and subsequent accumulated impairment losses.

General Reserve: The general reserve is a free reserve which is used from time to time to transfer profits from retained earnings for appropriation purposes. As the general reserve is created by a transfer from one component of equity to another and is not an item of other comprehensive income, item included in the general reserve will not be reclassified subsequently to statement of profit and loss. Mandatory transfer to general reserve is not required under the Companies Act, 2013.

Share Warrant: Share warrants were converted to share capital within 6 months from date of allottment of warrant.

17	Long Term Borrowings	As at 31st March, 2023	As at 31st March, 2022
	Secured Loan at amortised cost	,	•
	Term Loan from bank*	77.33	74.29
	Less: Current Maturities of Long term borrowings	43.52	29.96
	Total	33.81	44.33

* Term Loan from bank includes -

				Installment	
Sr.		No. of EMI	Rate of	Amount	
No.	Particular	To be paid	Interest	(in Lakhs)	Security
1	Car Loan (Balance	39	8.60%	0.97	Hypothecation of
	as on 31.03.23 is Rs. 33 Lakhs)				Motor Car
2	Car Loan (Balance	15	7.54%	3.11	Hypothecation of
	as on 31.03.23 is				Motor Car
	Rs. 44.33 Lakhs)				

		As at	As at
18	Provision	31st March, 2023	31st March, 2022
	Provision for employee benefits (Refer note 29.1 to 29.4)		
	Gratuity payable	38.62	40.71
		38.62	40.71
	Includes -		
	Current	5.44	12.32
	Non Current	33.18	28.40
	Total	38.62	40.71



		As at	As at
19 De	eferred Tax Liabilities (Net)	31st March, 2023	31st March, 2022
Th	ne movement on the deferred tax account is as follows:		
At	the beginning of the year	167.57	172.69
Ch	narge/(credit) to statement of Profit and Loss	(5.82)	(6.41)
Ch	narge to Other Comprehensive Income	0.64	1.29
At	the end of the year	162.39	167.57

		Recognised		I	Recognised		
		in		As at	in		As at
	As at	Statement		31st	Statement		31st
	1 April	of profit	Recognised	March,	of profit	Recognised	March,
Particular	2021	and loss	in OCI	2022	and loss	in OCI	2023
Deferred tax liability (Net)							
Deferred tax liability:							
Impact of difference between tax depreciation and depreciation charged for the financial reporting	182.57	(3.94)	-	178.63	(10.14)	-	168.49
Remeasurment of defined benefit liability(Asset)	0.58	-	0.84	1.42	-	0.89	2.31
Change in Fair value of Investment	-	-	0.45	0.45	-	(0.25)	0.20
Total deferred tax liability (A)	183.15	(3.94)	1.29	180.50	(10.14)	0.64	171.00
Deferred tax asets:							
Disallowance under the Income Tax Act, 1961	10.46	2.47	-	12.93	(4.33)	-	8.60
Total deferred tax assets (B)	10.46	2.47	-	12.93	(4.33)	-	8.60
Deferred Tax Liability (Net) (A - B)	172.69	(6.41)	1.29	167.57	(5.82)	0.64	162.39

7			
As at	As at		
31st March, 2023	31st March, 2022		
30,615.83	24,597.92		
43.52	31.22		
-	_		
3.07	-		
4,484.57	4,077.43		
5,488.92	4,394.77		
40,635.91	33,101.34		
	31st March, 2023 30,615.83 43.52 - 3.07 4,484.57 5,488.92		

*Working capital limit from banks includes pledge limit against Warehouse Receipts. These limits are secured by hypothecation of stocks of raw materials, stock in process, finished goods, stores, consumable stores and book debts etc; such credits from banks are also secured by charge on all the present and future asset of the Company and further guaranteed by Promoter Directors. The Export Credit facilities are repayable on demand and carries net interest @ 2.50 to 5% per annum (after subvention).

Warehouse financing is a way for businesses to borrow money secured by their inventories. Inventories used as collateral is moved and stored at a designated facility. The warehoused goods are inspected and certified by a collateral manager to ensure the borrower owns the inventory used to back the loan. Warehouse limit facility carry interest @ 6-9% per annum.

^ Indian rupee loans from corporates and related parties carries interest @ 7% per annum (P.Y. 7% per annum) and Interest is payable onquarterly basis. Also refer note 41 for related parties details.

		As at	As at
21	Trade payables	31st March, 2023	31st March, 2022
	Total outstanding dues of Micro enterprises and Small enterprises	435.07	538.52
	Total outstanding dues of creditors other than Micro enterprises and Small enterprises	6,813.64	7,212.92
	Total	7,248.71	7,751.44



Trade payables ageing schedule for the year ended as at March 31, 2023						
Particulars	Outstanding for following periods from due date of payment					
	Less than	1 - 2 Year	2 - 3	More than	Total	
	1 Year		Year	3 Year		
MSME	435.07	-	-	-	435.07	
Others	5,498.54	1,315.10	-	-	6,813.64	
Disputed dues to MSME	-	-	-	-	-	
Disputed dues to others	-	_	-	-	-	
Total	5,933.61	1,315.10	-	-	7,248.71	

Trade payables ageing schedule for the year ended as at March 31, 2022

Particulars	Outstanding for following periods from due date of payment					
	Less than 1 Year	1 - 2 Year	2 - 3 Year	More than 3 Year	Total	
MSME	538.52	-	-	-	538.52	
Others	7,212.43	0.49	-	-	7,212.92	
Disputed dues to MSME	-	-	-	-	0.00	
Disputed dues to others	-	-	-	-	0.00	
Total	7,750.95	0.49	-	-	7,751.43	

a. The information regarding Micro, small & medium enterprises have been determined to the extent such parties have been identified on the basis of information available with the company

		As at	As at
	Particulars	31st March, 2023	31st March, 2022
Α	(i) Principal amount remaining unpaid	435.07	538.52
	(ii) Interest amount remaining unpaid	1.83	1.95
В	Interest paid by the company in terms of section 16 of Micro, Small and medium enterprises development Act, 2006, along with amount of payment made to supplier beyond the appointed days.	-	-
С	Interest due and payable for the period of delay in making payment (which have been paid but beyond the appointed day during the period) but without adding interest specified under the Micro, Small and Medium enterprises act, 2006.		-
D	Interest accrued and remaining unpaid	1.83	1.95
E	Interest remaining due and payable even in the succeeding years, until such date when the interest dues as above are actually paid to small enterprises.	-	-

		As at	As at
22	Other current financial liabilities	31st March, 2023	31st March, 2022
	Business Promotion Expenses Payable	-	1,586.99
	Creditors for capital goods	2.56	0.60
	Unclaimed dividend	9.76	8.37
	Book Overdrafts	65.64	-
	Other payables	32.43	345.31
	Total	110.39	1,941.27

		As at	As at
23	Other current liabilities	31st March, 2023	31st March, 2022
	Advance from customer	1,254.02	110.34
	Statutory dues payable	74.24	113.95
	Other Payables:		
	Electricity Expenses	49.71	56.62
	Payable to Auditors	7.16	7.62
	Employees Benefits payable	33.09	28.94
	Others	83.54	346.14
	Total	1,501.76	663.61

		As at	As at
24	Current tax liabilities (net)	31st March, 2023	31st March, 2022
	Provision for taxation (Netted off advance taxes)	878.61	1,337.01
	Total	878.61	1,337.01

(Amount in lakhs unless otherwise stated)

		As at	As at
25	Revenue from operations	31st March, 2023	31st March, 2022
	Sale of Goods		
	Rice-Exports	105,235.78	89,269.28
	Rice-Domestic	18,425.02	18,171.88
	Other operating revenue	2,585.54	2,401.04
	Total	126,246.34	109,842.20

(Amount in lakhs unless otherwise stated)

		As at	As at
26	Other income	31st March, 2023	31st March, 2022
	Interest Income	2.82	0.84
	Rental Income	1.20	1.20
	Profit on sale of Mutual Fund	-	1.96
	Exchange Gain (Net)	1,160.53	2,334.16
	Liability Written back	3.46	1,328.32
	Other non operating Income	16.02	29.87
	Total	1,184.03	3,696.35

27	Cost of materials consumed	As at 31st March, 2023	As at 31st March, 2022
	Opening Stock	8,005.28	5,315.85
	Add: Purchases	116,204.54	97,452.56
	Total	124,209.82	102,768.41
	Deduct: Closing Stock	9,400.07	8,005.28
	Total	114,809.75	94,763.13



	Changes in inventories of finished goods, Stock-in-Trade	As at	As at
28	and Work-in- Progress	31st March, 2023	31st March, 2022
	Opening Stock		
	Finished Goods	10,407.99	3,222.39
	Stock in Trade	-	380.61
	Stores & Spares	607.89	8.46
	Others	22.11	145.53
	Deduct : Closing Stock		
	Finished Goods	20,243.10	10,407.99
	Stores & Spares	1,077.31	607.89
	Others	109.13	22.11
	Total	(10,391.55)	(7,281.01)

(Amount in lakhs unless otherwise stated)

		As at	As at
29	Employee benefit expenses	31st March, 2023	31st March, 2022
	Salaries and wages	673.22	620.51
	Contribution to provident and other funds	10.14	9.82
	Staff welfare expense	5.19	1.79
	Total	688.55	632.12

(Amount in lakhs unless otherwise stated)

Reconciliation of opening and closing balance of defined	As at	As at
29.1 benefit obligation	31st March, 2023	31st March, 2022
	Gratuity	Gratuity
Obligation at beginning of year	40.71	34.42
Current service cost	8.29	7.14
Interest cost	2.95	2.50
Actuarial (gain) / loss	(3.53)	(3.35)
Benefits paid	(9.80)	_
Obligation at year end	38.62	40.71

29.2 Expense recognised during the year In Income Statement	As at 31st March, 2023	As at 31st March, 2022
	Gratuity	Gratuity
Current Service Cost	8.29	7.14
Interest Cost	2.95	2.50
Return on Plan Assets	-	-
Net Cost	11.25	9.63
In Other Comprehensive Income		
Actuarial (Gain) / Loss	(3.53)	(3.35)
Return on Plan Assets	-	-
Net (Income) / Expense for the period recognised in OCI	(3.53)	(3.35)

	As at	As at
29.3 The defined benefit obligations shall mature as follows:	31st March, 2023	31st March, 2022
Year 1	5.44	12.32
Year 2	0.86	0.69
Year 3	2.01	0.74
Year 4	1.75	1.44
Year 5	0.82	1.29
Next 6 years	27.75	24.24

(Amount in lakhs unless otherwise stated)

20.4 Activid Accumuntion	As at	As at
29.4 Acturial Assumption	31st March, 2023 Gratuity	31st March, 2022 Gratuity
Discount rate (per annum)	7.25% p.a.	7.25% p.a.
Salary growth rate (per annum)	5.00% p.a.	5.00% p.a.
Withdrawal rate (per annum)	5.00% p.a.	5.00% p.a.
Mortality	IALM 2012-14	IALM 2012-14

(Amount in lakhs unless otherwise stated)

		As at	As at
30	Finance costs	31st March, 2023	31st March, 2022
	Interest On Term Loan	5.42	5.86
	Interest On Working Capital Limit	1,002.81	530.59
	Interest On Other Loans	634.79	546.02
	Interest - Others	123.60	2.75
	Other Borrowing Costs	149.00	188.26
	Total	1,915.62	1,273.48

		As at	As at
31	Depreciation and amortisation	31st March, 2023	31st March, 2022
	Depreciation on Property, plant and equipment	367.80	302.05
	Amortisation of intangible assets	-	0.40
	Total	367.80	302.45



	As at	As at
32 Other expenses	31st March, 2023	31st March, 2022
Power and Fuel	701.16	721.68
Repairs		
- Repairs to Building	13.46	11.54
- Repairs to Machinery	188.17	181.64
- Repairs Others	50.20	15.46
Rent	87.91	59.04
Business Promotion Expenses	92.60	511.57
Rates and Taxes	220.80	158.85
Insurance	296.52	289.92
Freight, Transport and Delivery	291.20	219.02
Shipping & Forwarding	5,908.94	5,824.04
Packing Expenses	3,317.72	3,888.06
Payment to auditor (exclusive of GST)	7.54	6.75
Professional Charges	130.40	38.72
CSR Expense (Refer note no. 42)	136.00	82.00
Charity and Donation	12.05	3.04
Contractor Charges	867.96	846.58
Loss on sale of Property, Plant & Equipment	20.04	25.98
Provision for diminution in value of investment	-	142.18
Miscellaneous Expenses	237.12	206.54
Total	12,579.79	13,232.61

Payment to auditor (exclusive of GST)

	As at	As at
Particulars	31st March, 2023	31st March, 2022
As auditor:		
Audit Fee	6.00	6.00
Tax Audit Fee	0.50	0.50
Other matters (Certificates, Tax etc.)	1.04	0.25
Total	7.54	6.75

33	TAXATION	As at 31st March, 2023	As at 31st March, 2022
	Income tax recognised in Statement of Profit and Loss		
а	Current tax	2,109.80	2,730.65
b	Adjustment for earlier years	-	7.91
С	Deferred tax	(5.82)	(6.41)
	Total income tax expenses recognised in the current year	2,103.98	2,732.15
	The income tax expenses for the year can be reconciled to the accounting profit as follows:		
	Profit Before tax	7,460.41	10,615.77
	Applicable Tax Rate	25.17%	25.17%
	Computed Tax Expense	1,877.64	2,671.78
	Tax effect of:		
	Exempted income	-	-
	Non-deductible expenses	232.16	58.87
	Adjustment of Tax on other Comprehensive Income	-	-
	Total	2,109.80	2,730.65
	Tax adjustment related to earlier years	0.00	7.91
	Current Tax Provision - (A)	2,109.80	2,738.56
	Incremental Deferred Tax Liability on account of Tangible and Intangible Assets	(10.14)	(3.94)
	Incremental Deferred Tax Asset on account of Financial Assets and Other Items	(4.33)	2.47
	Deferred tax Provision (B)	(5.82)	(6.41)
	Tax Expenses recognised in Statement of Profit and Loss (A+B)	2,103.98	2,732.15
	Effective Tax Rate	28.20%	25.74%

(Amount in lakhs unless otherwise stated)

		As at	As at
34	Earnings per share	31st March, 2023	31st March, 2022
i.	Profit after taxation available to equity shareholders (in Rs.)	535,642,596	788,361,660
ii.	Weighted average number of equity shares used in calculating basic EPS (Numbers)	60,000,000	59,855,342
iii.	Effect of dilutive issue of shares	-	-
iv.	Weighted average number of equity shares used in calculating Diluted EPS (Numbers)	60,000,000	59,855,342
V.	Basic earnings per share (₹)	8.93	13.17
vi.	Diluted earnings per share (₹)	8.93	13.17

Note - During the previous financial year 2021-22, the company has issued bonus shares in the ratio of 2:1 and also sub-divided equity share of face value of Rs. 10/- per share into five equity shares of face value of Rs. 2/- per share. Consequently, the basic and diluted earnings per share have been computed for all the periods presented in the Standalone Ind AS Financial Statements of the Company on the basis of the new number of equity shares in accordance with Ind AS 33 - Earnings per Share.



		(
		Year ended	Year ended
35	Fair value measurement hierarchy	31st March, 2023	31st March, 2022
		Carrying Amount	Carrying Amount
	Financial Assets at amortised Cost		
	Trade Receivables	39,981.09	40,452.18
	Other financial assets	420.64	669.31
	Investments	112.08	10.00
	Cash & cash equivalents	111.10	324.54
	Other bank balances	33.27	15.18
	Financial Assets at fair value through OCI		
	Investments	41.41	12.39
	Financial Liabilities at amortised cost		
	Borrowings	40,669.72	33,145.67
	Trade payables	7,248.72	7,751.44
	Other financial liabilities	110.39	1,941.27

Financial risk management

The Company has exposure to the following risks arising from financial instruments:

A) Credit risk

Credit risk is the risk of financial loss to the Company if a customer or counterparty to a financial instrument fails to meet its contractual obligations, and arises principally from the Company's receivables from customers and investments in debt securities. The carrying amount of financial assets represents the maximum credit exposure.

- trade receivables.
- other current financial Assets

a) Credit risk management

The Company assesses and manages credit risk based on internal credit rating system, continuously monitoring defaults of customers and other counterparties, identified either individually or by the company, and incorporates this information into its credit risk controls. Internal credit rating is performed for each class of financial instruments with different characteristics. The Company assigns the following credit ratings to each class of financial assets based on the assumptions, inputs and factors specific to the class of financial assets.

A: Low

B: Medium

C: High

Assets under credit risk -

	Year ended	Year ended
Description	31st March, 2023	31st March, 2022
A: Low		
Investments	153.49	22.39
Other Financial Assets	420.64	669.31
Cash and cash equivalents	111.10	324.54
Other bank balances	33.27	15.18
Trade receivables	39,981.09	40,452.18

Cash and cash equivalents and other bank balances

Credit risk related to cash and cash equivalents and bank deposits is managed by only accepting highly rated banks and diversifying bank deposits and accounts in different banks.

Trade receivables

The Company closely monitors the credit-worthiness of the debtors through internal systems that are configured to define credit limits of customers, thereby, limiting the credit risk to pre-calculated amounts. The Company assesses increase in credit risk on an ongoing basis for amounts receivable that become past due and default is considered to have occurred when amounts receivable become past due one year.

Other financial assets measured at amortised cost

Other financial assets measured at amortised cost includes loans and advances to employees, security deposits and others. Credit risk related to these other financial assets is managed by monitoring the recoverability of such amounts continuously, while at the same time internal control system in place ensure the amounts are within defined limits.

B) Liquidity risk

Prudent liquidity risk management implies maintaining sufficient cash and marketable securities and the availability of funding through an adequate amount of committed credit facilities to meet obligations when due. Due to the nature of the business, the Company maintains flexibility in funding by maintaining availability under committed facilities. Management monitors rolling forecasts of the Company's liquidity position and cash and cash equivalents on the basis of expected cash flows. The Company takes into account the liquidity of the market in which the company operates.

Maturities of financial liabilities

The tables below analyze the Company's financial liabilities into relevant maturity of the Company based on their contractual maturities for all non-derivative financial liabilities.

The amounts disclosed in the table are the contractual undiscounted cash flows. Balances due within 12 months equal their carrying balances as the impact of discounting is not significant.

(Amount in lakhs unless otherwise stated)

			<u> </u>		
31-Mar-23	Less than 1 year	1-2 year	2-4 Year	4-7 Year	Total
Borrowings	40,635.91	19.15	14.67	-	40,669.72
Trade payable	5,933.61	1,315.10	-	-	7,248.71
Other financial liabilities	110.39	-	-	-	110.39
Total	46,679.92	1,334.25	14.67	-	48,028.83

(Amount in lakhs unless otherwise stated)

31-Mar-22	Less than 1 year	1-2 year	2-4 Year	4-7 Year	Total
Borrowings	33,101.34	35.13	9.20	-	33,145.67
Trade payable	7,751.44	-	-	-	7,751.44
Other financial liabilities	1,941.27	-	-	-	1,941.27
Total	42,794.05	35.13	9.20	-	42,838.38

C) Market risk

Market risk is the risk that changes in market prices – such as foreign exchange rates, interest rates and equity prices – will affect the Company's income or the value of its holdings of financial instruments. The objective of market risk management is to manage and control market risk exposures within acceptable parameters, while optimizing the return.



a) Foreign currency risk

The Company is exposed to foreign exchange risk arising from foreign currency transactions, primarily with respect to the US Dollar. Foreign exchange risk arises from recognised assets and liabilities denominated in a currency that is not the functional currency of the Company.

(i) Exposure to currency risk

The Company's exposure to foreign currency risk at the end of the reporting period expressed in INR are as follows.

(Amount in lakhs unless otherwise stated)

Particulars	In foreign currency		In Indian rupe		
Financial assets	March 31, 2023	March 31, 2023	March 31, 2023	March 31, 2022	
Trade receivables	187.24	136.53	15,394.37	10,349.66	
USD	11.80	15.73	1,202.33	1,565.64	
GBP	0.22	328.97	19.54	27,850.22	
EURO	1,043.78	-	23,355.70	_	
Total financial assets	1,243.04	481.22	39,971.94	39,765.52	
Other financial liabilities					
USD	19.10	20.93	1,570.72	1,586.99	
Total financial liabilities	19.10	20.93	1,570.72	1,586.99	

(ii) Foreign currency sensitivity

The following tables demonstrate the sensitivity to a reasonably possible change in exchange rates of USD, with all other variables held constant. The impact on the Company's profit before tax is due to changes in the fair value of monetary assets and liabilities including non-designated foreign currency derivatives. Although the derivatives have not been designated in a hedge relationship, they act as an economic hedge and will offset the underlying transactions when they occur. Accordingly, no sensitivity analysis in respect of such loans is given. The Company's exposure to foreign currency changes for all other currencies is not material.

(Amount in lakhs unless otherwise stated)

Currency	Change in rate	Effect on profit before tax	
		31-03-2023	31-03-2022
USD	Appreciation in INR by 5%	691.18	438.13
GBP	Appreciation in INR by 5%	60.12	78.28
EURO	Appreciation in INR by 5%	0.98	1,392.51
AED	Appreciation in INR by 5%	1,167.79	_
USD	Depreciation in INR by 5%	(691.18)	(438.13)
GBP	Depreciation in INR by 5%	(60.12)	(78.28)
EURO	Depreciation in INR by 5%	(0.98)	(1,392.51)
AED	Depreciation in INR by 5%	(1,167.79)	_

A positive number represents decrease in profits while a negative number represents increase in profits.

b) Interest rate risk

Interest rate risk is the risk that the fair value or future cash flows of a financial instrument will fluctuate because of changes in market interest rates. The Company does not have any non current obligations with floating rate of interest. The Company has floating rate of interest in respect of current borrowings.

Interest rate Sensitivity Analysis

The following table demonstrates the sensitivity to a reasonable possible change in interest rates on that portion of loans and borrowings affected. With all other variables held constant, the Company's profit before taxes is affected through the impact on floating rate borrowings, as follows:

Particulars	Inc/(Dec) in basis points	Effect on profit before taxes
31/03/2023		
Long Term Borrowings	50.00	(0.17)
Long Term Borrowings	(50.00)	0.17
Short Term Borrowings	50.00	(203.18)
Short Term Borrowings	(50.00)	203.18
31/03/2022		
Long Term Borrowings	50.00	(0.22)
Long Term Borrowings	(50.00)	0.22
Short Term Borrowings	50.00	(165.51)
Short Term Borrowings	(50.00)	165.51

⁻ The Positive amount represents increase in profits while a negative amount represents decrease in profits.

⁻ The assumed movement in basis points for the interest rate sensitivity analysis is based on the currently observable market environment.



The Following are analytical ratio for the year ended on March 31st, 2023 and March 31st, 2022

ratio (in Current Assets 72,209.19 quity Total Debt 40,669.72 aryice Earning 6,749.04 ge Ratio available for debt service (1) s) debt service (1) ry Cost of Goods 115,941.19 rar Ratio Sold (4) sold (4) sold (4) rar Ratio Sales 126,246.34 ar Ratio s) On Net Sales 126,246.34 in %) In %) Earning before 9,103.42	9.19 61,742.36 9.72 33,145.67			2022	2022	202	Variance	Reasons
quity Total Debt 40,669.72 n times) srvice Earning 6,749.04 ge Ratio available for s) debt service (1) sr Ratio debt service (1) sr Ratio Sold (4) sr Ratio Sold (4) sr Ratio Sales 126,246.34 sr Ratio Net Sales 126,246.34 sr Ratio Net Profit 5,356.43 in %) on Retio Net Profit 5,356.43 on Earning before 9,103.42		Current Liabilities	50,380.82	44,806.99	1.43	1.38	4.01%	Ϋ́
ge Ratio available for solution debt service (1) Ty Cost of Goods 115,941.19 Ty Cost of Goods 115,941.19 Sold (4) Not Ratio Sold (5) Sold (6) Sold (749.04 The service (1) Sold (74) Sol		Shareholder's Equity	25,508.45	20,420.11	1.59	1.62	-1.78%	V A
ry Cost of Goods 115,941.19 sr Ratio sold (4) sr Ratio s) sr Ratio	9.04 7,562.35	Debt Service	41,677.95	33,682.12	0.16	0.22	-27.88%	Ratio decrease due to incease in usage of Working capital limit.
eceivable Sales 126,246.34 ar Ratio s) An In %) Earning before 9,103.42	1.19 99,372.87	Average Inventory	24,936.44	14,058.05	4.65	7.07	-34.23%	Ratio decrease due to increase in stock during the year
ar Ratio s) And Ratio Net Sales 126,246.34 ar Ratio S) On Net Profit 5,356.43 fit Ratio Net Profit 5,356.43 on Earning before 9,103.42	3.34 109,842.20	AverageTrade Receivable	40,216.63	33,999.90	3.14	3.23	-2.83%	NA
on Earning before 9,103.42	54 97,452.56	Average Trade payable	7,500.08	6,017.59	15.49	16.19	-4.33%	NA
On Net Profit 5,356.43 In %) fit Ratio Net Profit 5,356.43 on Earning before 9,103.42	34 109,842.20	Average Working Capital (3)	19,381.87	13,616.95	6.51	8.07	-19.25%	NA
fit Ratio Net Profit 5,356.43 on Earning before 9,103.42	7,883.62	Average Shareholder Equity	22,964.28	17,180.27	23.33%	45.89%	-49.17%	Ratio decrease due to decrease in profit in comparison to previous year.
on Earning before 9,103.42	7,883.62	Net Sales	126,246.34	109,842.20	4.24%	7.18%	-40.88%	Ratio decrease due to decrease in profit in comparison to sales during the year.
Capital Interest & taxes Employed (in %)	11,698.23	Capital Employed (2)	25,737.83	20,660.41	35.37%	56.62%	-37.53%	Ratio decrease due to decrease in profit in comparison to previous year.
Return on Income 2.08 Livestment generated from invested funds (5)	4.13	Average Investment (6)	87.94	83.75	2.37%	4.93%	-51.96%	Ratio decrease due to decrease in income from investment during the year.

Earning available for debt service: Net Profit after Taxes + depreciation + Interest on Term Loan + Other Adjustment like loss on sale of fixed assets + interest on Working Capital Capital Employed: Tangible Net Worth + Total Debt +Deferred tax liability
Working Capital: Current Assets - Current Liabilities
Cost of goods sold: Sale - Gross Profit
Income generated from invested funds include interest on fixed deposit and realised gain on Mutual Fund
Investmets include Fixed Deposit

36. Ratios

37. Other Statutory Information

- 1. The Company do not have any Benami property, where any proceeding has been initiated or pending against the Company for holding any Benami property.
- 2. The Company do not have any transactions with struck off companies under Section 248 of the Companies Act, 2013 or Section 560 of Companies Act, 1956.
- 3. The Company has not traded or invested in Crypto currency or Virtual Currency during the financial year.
- 4. The Company has not advanced or loaned or invested funds to any other person or entity, including foreign entities (Intermediaries) with the understanding that the Intermediary shall:
- 5. directly or indirectly lend or invest in other persons or entities identified in any manner whatsoever by or on behalf of the Company (Ultimate Beneficiaries); or
- 6. provide any guarantee, security or the like to or on behalf of the Ultimate Beneficiaries.
- 7. The Company has not received any fund from any person or entity, including foreign entities (Funding Party) with the understanding (whether recorded in writing or otherwise) that the Company shall:
- 8. (a) directly or indirectly lend or invest in other persons or entities identified in any manner whatsoever by or on behalf of the Funding Party (Ultimate Beneficiaries); or
- 9. (b) provide any guarantee, security or the like on behalf of the Ultimate Beneficiaries.
- 10. The Company has not any such transaction which is not recorded in the books of accounts that has been surrendered or disclosed as income during the year in the tax assessments under the Income Tax Act, 1961 (such as, search or survey or any other relevant provisions of the Income Tax Act, 1961.
- 11. The Company has not been declared a wilful defaulter by any bank or financial institution or other lender (as defined under the Companies Act, 2013) or consortium thereof, in accordance with the guidelines on wilful defaulters issued by the Reserve Bank of India.

38. Capital management

The Company's capital management objectives are:

- to ensure the Company's ability to continue as a going concern.
- to provide an adequate return to shareholders.

The Company monitors capital on the basis of the carrying amount of equity less cash and cash equivalents as presented on the face of balance sheet. Management assesses the Company's capital requirements in order to maintain an efficient overall financing structure while avoiding excessive leverage. This takes into account the subordination levels of the Company's various classes of debt. The Company manages the capital structure and makes adjustments to it in the light of changes in economic conditions and the risk characteristics of the underlying assets. In order to maintain or adjust the capital structure, the Company may adjust the amount of dividends paid to shareholders, return capital to shareholders, issue new shares, or sell assets to reduce debt. The Company's adjusted net debt to equity ratio as at year end were as follows:

	As at	As at
Particulars	31st March, 2023	31st March, 2022
Total borrowings	40,669.72	33,145.67
Less: cash and cash equivalents	111.10	324.54
Net borrowings	40,558.62	32,821.13
Total equity	25,508.45	20,420.11
Adjusted net borrowings to equity ratio	1.59	1.61



39. Events after the reporting period

No Event occurred after the reporting period.

40. Note for Contingent assets / Liabilities

(Amount in lakhs unless otherwise stated)

	As at	As at
Contingent Liabilities & Commitments	31st March, 2023	31st March, 2022
Contingent Liabilities :		
Claim against the company not acknowledged as debt guarantees	-	_
Corporate Guarantee for Subsidiary Loan	750.00	750.00
Other money for which the company is contingently liable	-	_
Commitments		
Estimated amount of contracts remaining to be executed on capital account and not provided for	-	-
Uncalled liability on shares and other investments party paid	-	-
Other commitments (specify nature)	-	-
Total	750.00	750.00

41. Related Party Disclosures:

The list of related parties as identified by the management is as under:

Subsidiary GRM International Holdings Ltd. UK

GRM Foodkraft Private Limited

Fellow Subsidiary GRM Foods USA Inc

Key Managerial Personnel Mr. Atul Garg Managing Director

Mr. Hukam Chand Garg Director Smt. Mamta Garg Director

Mr. Rattan Lal Mittal Chief Financial Officer (CFO)

Upto- 28th September 2021

Mr. Manish Kumar Company Secretary

from 22nd August 2022

Mr. Vedant Garg Chief Financial Officer (CFO)

From- 29th September 2021

Enterprises over which KMP

Exercise significant influence M/s Eros Agro & Farms Pvt. Ltd.

M/s Rohit Buildtech Pvt. Ltd. Hukum Chand Garg HUF

Person related to KMP's Mrs. Jugpati devi Wife of Mr. Hukam Chand Garg

Following transactions were carried out with related parties in the ordinary course of business for the Year ended 31st March 2023:

(Amount in lakhs unless otherwise stated)

	: : :		L					
Nature of	Subsidiary / Fe	Subsidiary / Fellow Subsidiary		Enterprises over which KMP		Key Manageriai		Relative of Key Managerial
transaction			Exercise signi	Exercise significant influence		personnel		personnel
	Year ended	Year ended	Year ended	Year ended	Year ended	Year ended	Year ended	Year ended
	31 March 2023	31 March 2022	31 March 2023	31 March 2022	31 March 2023	31 March 2022	31 March 2023	31 March 2022
Sale of								
Finished								
Goods(export)	162.22	484.48	-	1	-	-	-	•
Sale of								
Finished								
Goods								
(Domestic)	15,224.30	17,162.60	-	1	-	-	-	1
Sale of Packing								
Material								
(Domestic)	1	3.64	•	ı	•	1	1	1
Rent Received	1.20	1.20	1	ı	1	•	1	1
Investment	102.08	10.00	•	ı	,	•	1	1
Unsecured								
Loans								
- Amount								
received	-	-	287.00	1,057.72	1,341.50	1,448.05	-	1
- Amount repaid	1	1	148.00	228.51	550.50	1,870.00	1	1
- Interest								
accrued	1	1	297.94	255.87	336.85	290.15	1	1
Rent Paid	1	-	56.40	40.05	14.40	8.10	14.40	8.10
Remuneration#	1	1	•	I	365.61	319.26	1	36.00
Balance								
(Payable)/ Receivable as								
at year end	129.73	2,332.74	(4,484.57)	(4,077.43)	(5,488.93)	(4,394.77)	•	•

Remuneration paid to KMP's does not include the provision made for gratuity and leave benefits, as they are determined on an actuarial basis for all the employees together.



42. Disclosure relating to Corporate Social Responsibility (CSR) Expenditure

(Amount in lakhs unless otherwise stated)

	(*	obb offici whoe stated)
Particulars	For the year ended	For the year ended
	March 31, 2023	March 31, 2022
(i) Gross amount required to be spent by the Company during	135.00	81.09
the year		
	135.00	81.09
(ii) Amount spent during the year ending on March 31, 2023:		
Construction / acquisition of any asset		
Construction of Medical Institute's Building through	-	-
Indraprastha Global Education and Research Foundation		
2. On purposes other than (1) above		
Upliftment of Farmers through Sansthanam Abhay Daanam	136.00	-
 Promoting Health Care through Sansthanam Abhay Daanam 		51.00
Promoting Skill Development Centre through Shri Madhav	-	31.00
Sewa Nayas		
 Promoting Health Care through Nitya Foundation & Indra 		
Prastha Global		
iii) Short fall at the end of the year	-	-
iv) Details of related party transactions, e.g., contribution to a trust		
controlled by the company in relation to CSR expenditure as per		
Ind AS 24, Related Party Disclosures		
v) Where a provision is made with respect to a liability incurred		
by entering into a contractual obligation, the movements in the		
provision during the year shall be shown separately		

- **43.** The previous year figures have been regrouped/ reclassified, wherever necessary to conform to the current year presentation.
- **44.** The Company is predominantly engaged in the single business segment of food sector.

45. Approval of financial Statements

The financial statements were approved by the board of directors on 24th May, 2023.

For Vinod Kumar & Associates Chartered Accountants

FOR AND ON BEHALF OF THE BOARD DIRECTORS

Firm Registration No. 002304N

Sd/-Sd/-Sd/-Mukesh DadhichMamta GargAtul GargPartnerDirectorManaging DirectorMembership No. 511741DIN :05110727DIN : 02380612

Place: Delhi

Date: 24th May, 2023 Sd/Vedant Garg Manish Kumar
Chief Financial Officer Company Secretary

CGXPG3398E M. No. F7990

INDEPENDENT AUDITORS' REPORT

To the Members of GRM OVERSEAS LIMITED

Report on the Audit of the Consolidated Ind AS Financial Statements

Opinion

We have audited the accompanying Consolidated Ind AS Financial Statements of GRM OVERSEAS LIMITED (hereinafter referred to as "the Holding Company"), and its subsidiaries (the Holding Company and its subsidiaries together referred to as "the Group") which comprise the consolidated Balance sheet as at 31st March, 2023, and the consolidated Statement of Profit and Loss (including other comprehensive income), consolidated statement of Changes in Equity and consolidated Statement of Cash Flow for the year then ended, and notes to the Consolidated Ind AS Financial Statements, including a summary of significant accounting policies and other explanatory information (hereinafter referred to as "the Consolidated Ind AS Financial Statements").

In our opinion and to the best of our information and according to the explanations given to us and based on the consideration of report of other auditor on separate financial statements and on the other financial information of the subsidiaries, referred to in the Other Matters paragraph below, the aforesaid Consolidated Ind AS Financial Statements give the information required by the Companies Act, 2013, as amended ("the Act") in the manner so required and give a true and fair view in conformity with the accounting principles generally accepted in India, of the consolidated state of affairs of the Group as at 31st March, 2023, its consolidated profit and other comprehensive income, consolidated cash flows and the consolidated statement of changes in equity for the year then ended.

Basis for Opinion

We conducted our audit of the Consolidated Ind AS Financial Statements in accordance with the Standards on Auditing (SAs), as specified under section 143(10) of the Act. Our responsibilities under those SAs are further described in the 'Auditor's Responsibilities for the Audit of the Consolidated Ind AS Financial Statements' section of our report. We are independent of the Group in accordance with the 'Code of Ethics' issued by the Institute of Chartered Accountants of India together with the ethical requirements that are relevant to our audit of the consolidated Ind AS financial statements under the provisions of the Act and the Rules thereunder, and we have fulfilled our other ethical responsibilities in accordance with these requirements and the Code of Ethics. We believe that the audit evidence we have obtained is sufficient and appropriate to provide a basis for our audit opinion on the Consolidated Ind AS Financial Statements.

Key Audit Matters

Key audit matters ('KAM') are those matters that, in our professional judgment, were of most significance in our audit of the Consolidated Ind AS Financial Statements for the financial year ended 31st March, 2023. These matters were addressed in the context of our audit of the Consolidated Ind AS Financial Statements as a whole, and in forming our opinion thereon, and we do not provide a separate opinion on these matters.

We have determined that there are no key audit matters to communicate in our report.

Information other than the Financial Statements and Auditor's Report thereon

The Holding Company's management and Board of Directors are responsible for the other information. The other information comprises the information included in the Holding Company's Annual report, but does not include the Consolidated Ind AS Financial Statements and our auditor's report thereon.



Our opinion on the Consolidated Ind AS Financial Statements does not cover the other information and we do not express any form of assurance conclusion thereon.

In connection with our audit of the Consolidated Ind AS Financial Statements, our responsibility is to read the other information and, in doing so, consider whether such other information is materially inconsistent with the Consolidated Ind AS Financial Statements or our knowledge obtained in the audit or otherwise appears to be materially misstated. If, based on the work we have performed, we conclude that there is a material misstatement of this other information, we are required to report that fact. We have nothing to report in this regard.

Responsibilities of Management & those charged with Governance for the Consolidated Ind as Financial Statements

The Holding Company's management and Board of Directors are responsible for the preparation and presentation of these Consolidated Ind AS Financial Statements in terms of the requirements of the Act that give a true and fair view of the consolidated financial position, consolidated financial performance including other comprehensive income, consolidated cash flows and consolidated statement of changes in equity of the Group in accordance with the accounting principles generally accepted in India, including the Indian Accounting Standards (Ind AS) specified under section 133 of the Act read with the Companies (Indian Accounting Standards) Rules, 2015, as amended. The respective management and Board of Directors of the entities included in the Group are responsible for maintenance of adequate accounting records in accordance with the provisions of the Act for safeguarding the assets of each entity and for preventing and detecting frauds and other irregularities; the selection and application of appropriate accounting policies; making judgments and estimates that are reasonable and prudent; and the design, implementation and maintenance of adequate internal financial controls, that were operating effectively for ensuring the accuracy and completeness of the accounting records, relevant to the preparation and presentation of the Consolidated Ind AS Financial Statements that give a true and fair view and are free from material misstatement, whether due to fraud or error, which have been used for the purpose of preparation of the Consolidated Ind AS Financial Statements by the management and Board of Directors of the Holding Company, as aforesaid.

In preparing the Consolidated Ind AS Financial Statements, the respective management and Board of Directors of the entities included in the Group are responsible for assessing the ability of each entity to continue as a going concern, disclosing, as applicable, matters related to going concern and using the going concern basis of accounting unless the respective management and Board of Directors, either intends to liquidate the entity or to cease operations, or has no realistic alternative but to do so.

Those respective Board of Directors of the entities included in the Group are responsible for overseeing the financial reporting process of each entity.

Auditor's Responsibilities for the Audit of The Consolidated Ind As Financial Statements

Our objectives are to obtain reasonable assurance about whether the Consolidated Ind AS Financial Statements as a whole are free from material misstatement, whether due to fraud or error, and to issue an auditor's report that includes our opinion. Reasonable assurance is a high level of assurance, but is not a guarantee that an audit conducted in accordance with SAs will always detect a material misstatement when it exists. Misstatements can arise from fraud or error and are considered material if, individually or in the aggregate, they could reasonably be expected to influence the economic decisions of users taken on the basis of these Consolidated Ind AS Financial Statements.

As part of an audit in accordance with SAs, we exercise professional judgment and maintain professional scepticism throughout the audit. We also:

- Identify and assess the risks of material misstatement of the Consolidated Ind AS Financial Statements, whether due to fraud or error, design and perform audit procedures responsive to those risks, and obtain audit evidence that is sufficient and appropriate to provide a basis for our opinion. The risk of not detecting a material misstatement resulting from fraud is higher than for one resulting from error, as fraud may involve collusion, forgery, intentional omissions, misrepresentations, or the override of internal control.
- Obtain an understanding of internal control relevant to the audit in order to design audit procedures that are appropriate in the circumstances. Under section 143(3)(i) of the Act, we are also responsible for expressing our opinion on the internal financial control with reference to the Consolidated Ind AS Financial Statements and operating effectiveness of such controls based on our audit.
- Evaluate the appropriateness of accounting policies used and the reasonableness of accounting estimates and related disclosures made by managements and Board of Directors of the Holding Company.
- Conclude on the appropriateness of managements and Board of Directors of the Holding Company use of the going concern basis of accounting in preparation of Consolidated Ind AS Financial Statement and, based on the audit evidence obtained, whether a material uncertainty exists related to events or conditions that may cast significant doubt on the appropriateness of this assumption. If we conclude that a material uncertainty exists, we are required to draw attention in our auditor's report to the related disclosures in the Consolidated Ind AS Financial Statements or, if such disclosures are inadequate, to modify our opinion. Our conclusions are based on the audit evidence obtained up to the date of our auditor's report. However, future events or conditions may cause the Group to cease to continue as a going concern.
- Evaluate the overall presentation, structure and content of the Consolidated Ind AS Financial Statements, including the disclosures, and whether the Consolidated Ind AS Financial Statements represent the underlying transactions and events in a manner that achieves fair presentation.
- Obtain sufficient appropriate audit evidence regarding the financial information of such entities within the Group of which we are the independent auditors and whose financial information we have audited, to express an opinion on the Consolidated Ind AS Financial Statements. We are responsible for the direction, supervision and performance of the audit of the financial statements of such entities included in the Consolidated Ind AS Financial Statements of which we are the independent auditors. For the other entities included in the Consolidated Ind AS Financial Statements, which have been audited by other auditors, such other auditors remain responsible for the direction, supervision and performance of the audits carried out by them. We remain solely responsible for our audit opinion.

We communicate with those charged with governance of the Holding Company and such other entities included in the Consolidated Ind AS Financial Statements of which we are the independent auditors regarding, among other matters, the planned scope and timing of the audit and significant audit findings, including any significant deficiencies in internal control that we identify during our audit.

We also provide those charged with governance with a statement that we have complied with relevant ethical requirements regarding independence, and to communicate with them all relationships and other matters that may reasonably be thought to bear on our independence, and where applicable, related safeguards.

From the matters communicated with those charged with governance, we determine those matters that were of most significance in the audit of the Consolidated Ind AS Financial Statements for the financial year ended 31st March, 2023 and are therefore the key audit matters. We describe these matters in our auditor's report unless



law or regulation precludes public disclosure about the matter or when, in extremely rare circumstances, we determine that a matter should not be communicated in our report because the adverse consequences of doing so would reasonably be expected to outweigh the public interest benefits of such communication.

Other Matter

- (a) We did not audit the consolidated financial statement of one subsidiary company included in the Consolidated Ind AS Financial Statement, whose financial statements reflects total assets of 502.24 lakh as at 31st March 2023, total revenues of ₹ 687.80 lakh, total net profit/(loss) after tax of (₹ 103.54 lakh), total comprehensive income/(loss) of (₹ 124.26 lakh), and cash flows net of ₹ (210.15 Lakh) for the year ended on that date, as considered in the Consolidated Ind AS Financial Statement. These financial statement have been audited by other auditor whose audit report have been furnished to us by the management, and our opinion in so far as it relates to the amounts and disclosures included in respect of this subsidiary is based solely on the audit report of such other auditors, and the procedures performed by us as stated in auditor's responsibility para above.
- (b) Further, above subsidiary, is located outside India, whose financial Statements have been prepared in accordance with accounting principles generally accepted in India, and which have been audited by other auditor under standard of auditing applicable in India. Our opinion on the Consolidated Ind AS Financial Statements, in so far as it relates to the balances and affairs of the subsidiary located outside India and our report in terms of sub-sections (3) of Section 143 of the Act, in so far as it relates to the aforesaid subsidiary, is based on the report of other auditor and audited by us.

Our opinion above on the Consolidated Ind AS Financial Statements, and our report on Other Legal and Regulatory Requirements below, is not modified in respect of the above matters with respect to our reliance on the work done and the reports of the other auditors.

Report on other Legal and Regulatory Requirements

- 1. With respect to the matters specified in paragraphs 3(xxi) and 4 of the Companies (Auditor's Report) Order, 2020 (the "Order"/ "CARO") issued by the Central Government in terms of Section 143(11) of the Act, to be included in the Auditor's report, according to the information and explanations given to us, and based on the CARO report issued by us for the holding company and its subsidiary company included in the Consolidated Ind AS financial statements of the holding company, to which reporting under CARO is applicable, we report that there are no qualifications or adverse remarks in its CARO report.
- 2. As required by Section 143(3) of the Act, based on our audit, and on the consideration of report of the other auditors on separate financial statements and the other financial information of subsidiaries, as noted in the 'Other Matter' paragraph we report, to the extent applicable, that:
 - (a) We / the other auditors whose report we have relied upon, have sought and obtained all the information and explanations which to the best of our knowledge and belief were necessary for the purposes of our audit of the aforesaid Consolidated Ind AS Financial Statements;
 - (b) In our opinion, proper books of account as required by law relating to preparation of the aforesaid consolidation of the financial statements have been kept so far as it appears from our examination of those books and reports of the other auditors;
 - (c) The Consolidated Balance Sheet, the Consolidated Statement of Profit and Loss including the Statement of Other Comprehensive Income, the Consolidated Cash Flow Statement and Consolidated Statement of Changes in Equity dealt with by this Report are in agreement with the relevant books of account maintained for the purpose of preparation of the Consolidated Ind AS Financial Statements;

- (d) In our opinion, the aforesaid Consolidated Ind AS Financial Statements comply with the Ind AS specified under Section 133 of the Act.
- (e) On the basis of the written representations received from the directors of the Holding Company as on 31st March, 2023 taken on record by the Board of Directors of the Holding Company and on the basis of written representation received by the management from Directors of its subsidiary which are incorporated in India as on 31st March 2023, none of the directors of the Group's companies incorporated in India is disqualified as on 31st March, 2023 from being appointed as a director in terms of Section 164 (2) of the Act;
- (f) With respect to the adequacy of the internal financial controls with reference to these Consolidated Ind AS Financial Statements of the Holding Company and its subsidiary company incorporated in India and the operating effectiveness of such controls, refer to our separate Report in "Annexure 1" to this report;
- 3. With respect to the other matters to be included in the Auditor's Report in accordance with Rule 11 of the Companies (Audit and Auditors) Rules, 2014, as amended, in our opinion and to the best of our information and according to the explanations given to us:
 - i. The Group does not have any pending litigations which would impact its financial position in its Consolidated Ind AS Financial Statements;
 - ii. The Group did not have any long-term contracts including derivatives contracts for which there were any material foreseeable losses;
 - iii. There has been no delay in transferring amounts, required to be transferred, to the Investor Education and Protection Fund by the Holding Company; and
 - iv. (a) The management has represented that, to the best of its knowledge and belief, no funds have been advanced or loaned or invested (either from borrowed funds or share premium or any other sources or kind of funds) by the Holding Company or its subsidiary company incorporated in India to or in any other persons or entities, including foreign entities ("Intermediaries"), with the understanding, whether recorded in writing or otherwise, that the Intermediary shall:
 - directly or indirectly lend or invest in other persons or entities identified in any manner whatsoever ("Ultimate Beneficiaries") by or on behalf of the Holding Company or its subsidiary company incorporated in India; or
 - provide any guarantee, security or the like to or on behalf of the Ultimate Beneficiaries;
 - (b) The management has represented, that, to the best of its knowledge and belief, no funds have been received by the Holding Company or its subsidiary company incorporated in India from any persons or entities, including foreign entities ("Funding Parties"), with the understanding, whether recorded in writing or otherwise, that the Holding Company or its subsidiary company incorporated in India shall:
 - directly or indirectly, lend or invest in other persons or entities identified in any manner whatsoever ("Ultimate Beneficiaries") by or on behalf of the Funding Parties; or
 - provide any guarantee, security or the like from or on behalf of the Ultimate Beneficiaries.



- (c) Based on such audit procedures as considered reasonable and appropriate in the circumstances, nothing has come to our notice that has caused us to believe that the representations under sub-clause (iv) (a) and (iv) (b) contain any material misstatement.
- v. The dividend declared and paid by the Holding Company during the year and until the date of this report is in compliance with Section 123 of the Act.
- vi. Proviso of Rule 3(1) of the Companies (Accounts) Rules, 2014 for maintaining books of account using accounting software which has a feature of recording audit trail (edit log) facility is applicable to the Holding company and its subsidiary company which are incorporated in India with effect from 01st April, 2023, and accordingly, reporting under Rule 11 (g) of Companies (Audit and Auditors) Rules, 2014 is not applicable for the financial year ended 31st March, 2023.
- 4. With respect to the matter to be included in the Auditors' Report under section 197(16) of the Act:

In our opinion and according to the information and explanations given to us, the remuneration paid/payable during the current year by the Holding Company and its subsidiary which are incorporated in India to its directors in accordance with the provisions of Section 197 of the Act read with Schedule V to the Act. The Ministry of Corporate Affairs has not prescribed other details under Section 197(16) which are required to be commented upon by us.

For Vinod Kumar & Associates Chartered Accountants FRN-002304N

> Sd/-Mukesh Dadhich Partner

> > M.No. 511741

UDIN: 23511741BGTHHR2301

Date: 24th May 2023 Place: New Delhi

Annexure 1

To the Independent Auditor's Report of even date on the Consolidated Ind AS Financial Statements of GRM OVERSEAS LIMITED for the year ended 31st March 2023.

REPORT ON THE INTERNAL FINANCIAL CONTROLS UNDER CLAUSE (i) OF SUB-SECTION 3 OF SECTION 143 OF THE COMPANIES ACT, 2013 ("THE ACT")

(Referred to in paragraph 2(f) under "Reports on Other Legal and Regulatory Requirements" section of our report of even date)

In conjunction with our audit of the Consolidated Ind AS Financial Statements of GRM Overseas Limited (herein referred to as "the Holding Company") as of and for the year ended 31st March, 2023, we have audited the internal financial controls with reference to the Consolidated Ind AS Financial Statements of the Holding Company and such companies incorporated in India under the Companies Act, 2013 which are its subsidiary company, as of that date.

Management's Responsibility for Internal Financial Controls

The Respective Company's management and the Board of Directors are responsible for establishing & maintaining internal financial controls with reference to Consolidated Ind AS Financial Statements based on the criteria established by the respective company considering the essential components of internal control stated in the Guidance Note. These responsibilities include the design, implementation and maintenance of adequate internal financial controls that were operating effectively for ensuring the orderly and efficient conduct of its business, including adherence to the respective company's policies, the safeguarding of its assets, the prevention and detection of frauds and errors, the accuracy and completeness of the accounting records, and the timely preparation of reliable financial information, as required under the Companies Act, 2013 (herein referred to as "the Act").

Auditor's Responsibility

Our responsibility is to express an opinion on the internal financial controls with reference to Consolidated Ind AS Financial Statements based on our audit. We conducted our audit in accordance with the Guidance Note on Audit of Internal Financial Controls Over Financial Reporting (the "Guidance Note") and the Standards on Auditing, both, issued by Institute of Chartered Accountants of India, and deemed to be prescribed under section 143(10) of the Act, to the extent applicable to an audit of internal financial controls with reference to Consolidated Ind AS Financial Statements. Those Standards and the Guidance Note require that we comply with ethical requirements and plan and perform the audit to obtain reasonable assurance about whether adequate internal financial controls with reference to Consolidated Ind AS Financial Statements was established and maintained and if such controls operated effectively in all material respects.

Our audit involves performing procedures to obtain audit evidence about the adequacy of the internal financial controls with reference to these Consolidated Ind AS Financial Statements and their operating effectiveness. Our audit of internal financial controls with reference to Consolidated Ind AS Financial Statements included obtaining and understanding of internal financial controls with reference to Consolidated Ind AS Financial Statements, assessing the risk that a material weakness exists, and testing and evaluating the design and operating effectiveness of internal control based on the assessed risk. The procedures selected depend on the auditor's judgement, including the assessment of the risks of material misstatement of the consolidated Ind AS financial statements, whether due to fraud or error.

We believe that the audit evidence we have obtained is sufficient and appropriate to provide a basis for our audit opinion on the internal financial controls with reference to Consolidated Ind AS Financial Statements.



Meaning of Internal Financial Controls with Reference to Consolidated Ind As Financial Statements

A company's internal financial control over financial reporting with reference to these Consolidated Ind AS Financial Statements is a process designed to provide reasonable assurance regarding the reliability of financial reporting and the preparation of consolidated Ind AS financial statements for external purposes in accordance with generally accepted accounting principles. A company's internal financial controls over financial reporting with reference to Consolidated Ind AS Financial Statements includes those policies and procedures that (1) pertain to the maintenance of records that, in reasonable detail, accurately and fairly reflect the transactions and dispositions of the assets of the company; (2) provide reasonable assurance that transactions are recorded as necessary to permit preparation of consolidated Ind AS financial statements in accordance with generally accepted accounting principles, and that receipts and expenditures of the company are being made only in accordance with authorisations of management and directors of the company; and (3) provide reasonable assurance regarding prevention or timely detection of unauthorised acquisition, use, or disposition of the company's assets that could have a material effect on the consolidated Ind AS financial statements.

Inherent Limitations of Internal Financial Controls with Reference to these Consolidated Ind As Financial Statements

Because of the inherent limitations of internal financial controls with reference to Consolidated Ind AS Financial Statements, including the possibility of collusion or improper management override of controls, material misstatements due to error or fraud may occur and not be detected. Also, projections of any evaluation of the internal financial controls with reference to these Consolidated Ind AS Financial Statements to future periods are subject to the risk that the internal financial controls with reference to Consolidated Ind AS Financial Statements may become inadequate because of changes in conditions, or that the degree of compliance with the policies or procedures may deteriorate.

Opinion

In our opinion, the Holding Company and such companies incorporated in India which are its subsidiary company, have, in all material respects, adequate internal financial controls with reference to Consolidated Ind AS financial statements and such internal financial controls were operating effectively as at 31 March 2023, based on the internal financial controls with reference to consolidated Ind AS financial statements criteria established by such companies considering the essential components of such internal controls stated in the Guidance Note on Audit of Internal Financial Controls Over Financial Reporting issued by the Institute of Chartered Accountants of India (the "Guidance Note").

For Vinod Kumar & Associates
Chartered Accountants
FRN-002304N

Sd/-Mukesh Dadhich Partner M.No. 511741

UDIN: 23511741BGTHHR2301

Date: 24th May 2023 Place: New Delhi



Consolidated Balance Sheet as at 31st March, 2023

		Amount in laking unic	ss otherwise stated)
Particulars	Notes	As at 31st March, 2023	As at 31st March, 2022
ASSETS		010t Maron, 2020	O TOT MICHOTI, EULE
Non-current assets			
(a) Property, plant and equipment	3	3,771.47	3,668.83
(b) Other Intangible Assets (c) Goodwill on Consolidation	3	42.37	49.97
(c) Goodwill on Consolidation (d) Financial assets		39.43	<u>-</u>
		1 100 00	156.00
(i) Investments	4	1,182.00	156.00
(ii) Other financial assets	5	70.00	9.97
(e) Other non-current asset	6	76.00	77.83
Total non-current assets		5,111.27	3,962.60
Current assets			
(a) Inventories	7	31,296.51	19,535.24
(b) Financial assets			
(i) Investments	8	41.41	12.39
(ii) Trade receivables	9	40,265.62	40,408.66
(iii) Cash and cash equivalents	10	313.93	761.30
(iv) Other bank balances	11	48.27	15.18
(v) Other financial asset	12	421.96	713.45
(c) Current Tax Asset (Net)	13	55.24	
(d) Other current assets	14	846.93	1,290.22
Total current assets		73,289.87	62,736.44
TOTAL ASSETS		78,401.14	66,699.04
EQUITY AND LIABILITIES			
Equity			
(a) Equity share capital	15	1,200.00	1,200.00
(b) Other equity	16	26,199.62	19,365.81
(c) Non Controlling Interest	10	107.93	89.39
Total equity		27,507.55	20,655.20
Total equity		21,501.55	20,033.20
LIABILITIES			
Non-current liabilities			
(a) Financial liabilities			
(i) Borrowings	17	33.80	44.33
(b) Provisions	18	35.81	28.40
(c) Deferred tax liability (net)	19	266.11	168.72
Total non current liabilities		335.72	241.45
Current liabilities			
(a) Financial liabilities			
(i) Borrowings	20	41,277.34	33,790.98
(ii) Trade payable	21		,
Total outstanding dues of Micro enterprises & small enterprises		744.97	538.52
Total outstanding dues of creditors other than Micro enterprises & small enterprises		6,864.28	7,397.16

TOTAL EQUITY AND LIABILITIES		78,401.14	66,699.04
Total Current Habilities		30,337.87	45,002.59
Total current liabilities		50,557.87	45,802.39
(d) Current tax liabilities (net)	24	1,071.56	1,398.16
(c) Other current liabilities	23	483.88	723.98
(b) Provisions	18	5.45	12.32
(iii) Other financial liabilities	22	110.39	1,941.27

Statement of significant accounting policies

1& 2

The accompanying summary of significant accounting policies and other explanatory notes are an integral part of the consolidated financial statements.

As per our report of even date attached

For Vinod Kumar & Associates Chartered Accountants

FOR AND ON BEHALF OF THE BOARD DIRECTORS

Firm Registration No. 002304N

Sd/-Sd/-Sd/-Mukesh DadhichMamta GargAtul GargPartnerDirectorManaging DirectorMembership No. 511741DIN :05110727DIN : 02380612

Place: Delhi

Date: 24th May, 2023 Sd/- Sd/-

Vedant Garg Manish Kumar
Chief Financial Officer Company Secretary

CGXPG3398E M. No. F7990



Consolidated Statement of profit and loss for the year ended 31st March, 2023

		Amount in lakhs unle	
Particulars	Notes	Year ended	Year ended
Income		31st March 2023	31st March 2022
Revenue From Operations	25	137,946.21	113,427.46
Other Income	26	1,275.50	3,708.59
TOTAL INCOME		139,221.71	117,136.05
Expenses			
Cost of material consumed	27	123,998.90	95,389.92
Changes in inventories of finished goods, Stock in trade &	28	(10,366.48)	(5,920.37)
Work in Progress		, ,	
Employee benefit expense	29	799.55	701.46
Finance costs	30	1,982.40	1,299.59
Depreciation and amortisation expense	31	378.63	313.29
Other expenses	32	13,688.73	13,988.54
TOTAL EXPENSES		130,481.73	105,772.43
Profit Before Tax		8,739.98	11,363.62
Tax expense:			
- Current tax	33	2,459.61	2,908.64
- Earlier year	33	-	7.91
- Deferred tax	19	(5.86)	(5.24)
TOTAL TAX EXPENSE		2,453.75	2,911.31
PROFIT FOR THE YEAR		6,286.23	8,452.31
Other Comprehensive Income		0,200.20	<u> </u>
(A) (i) Items that will not be reclassified to profit & loss			
(a) Remeasurement gain/(loss) on defined benefit plans		3.53	3.35
(b) Foreign Currency Translation Reserve		(20.71)	4.38
		` ,	
(ii) Income tax on items that will not be reclassified		(0.89)	(0.84)
to profit & loss			
(B) (i) Items that will be reclassified to Profit & Loss		4.005.00	4.70
(a) Unrealised gain on current investments		1,025.02	1.78
(ii) Income tax on items that will be reclassified to profit & loss		(102.35)	(0.45)
Total Other Comprehensive Income/(Loss) for the year (Net of Tax)		904.60	8.22
Total Comprehensive Income for the year		7,190.83	8,460.53
Total Comprehensive meeting for the year		7,100100	
Profit/(loss) for the period attributable to			
- Owners of the Company		6,267.69	8,383.90
- Non-controlling interests		18.54	68.41
		6,286.23	8,452.31
Other comprehensive income/(loss) for the period attributable to		·	·
- Owners of the Company		904.60	8.22
- Non-controlling interests		-	-
		904.60	8.22

Total comprehensive income/(loss) for the period attributable to			
- Owners of the Company		7,172.29	8,392.12
- Non-controlling interests		18.54	68.41
		7,190.83	8,460.53
Earning per equity share of face value of ₹ 2 each	34		
Basic (in ₹)		10.45	14.01
Diluted (in ₹)		10.45	14.01

Statement of significant accounting policies

1 & 2

The accompanying summary of significant accounting policies and other explanatory notes are an integral part of the consolidated financial statements.

As per our report of even date attached

For Vinod Kumar & Associates

FOR AND ON BEHALF OF THE BOARD DIRECTORS

Chartered Accountants

Firm Registration No. 002304N

Sd/-	Sd/-	Sd/-
Mukesh Dadhich	Mamta Garg	Atul Garg
Partner	Director	Managing Director
Membership No. 511741	DIN:05110727	DIN: 02380612
Diagon Della:		

Place: Delhi

Date: 24th May, 2023 Sd/-Sd/-

Vedant Garg Manish Kumar Chief Financial Officer Company Secretary CGXPG3398E

M. No. F7990



Consolidated Statement of Cash Flow for the year ended 31st March, 2023

Sr.		Year ended	Year ended
No.	Particulars	31st March, 2023	31st March, 2022
A)	Cash flow from operating activities		
	Net Profit before taxation	8,739.98	11,363.62
	Adjustment for:	070.00	0.40.00
	Depreciation and amortisation	378.63	313.29
	Amount written back	(3.46)	(3.24)
	Goodwill on Consolidation	(39.43)	
	Foreign currency translation adjustment	(20.71)	4.38
	Interest Received	(69.69)	(14.29)
	Finance cost	(1,693.95)	1,299.59
	(Profit) / Loss on sale of Mutual Fund	-	(1.96)
	Preacquisiton Profits	(68.46)	-
	(Profit) / Loss on sale of Property, Plant & Equipment (Net)	20.04	25.98
	Operating Profit/(loss) before working capital changes	7,242.95	12,987.37
	Adjustment for: Changes in Assets & Liabilities		
	Inventories, loans, other financial assets and other assets	(11,761.27)	(8,609.80)
	Trade receivables and other assets	826.52	(16,030.05)
	Trade payables and other liabilities	(2,393.33)	1,617.45
	Cash flow generated from/(used in) operations	(6,085.13)	(10,035.03)
	Taxes paid (net)	2,786.20	1,534.85
	Net cash flow generated from /(used in) operating activities (A)	(8,871.33)	(11,569.88)
	The cash now generated non-Ausea in operating activities (A)	(0,071.00)	(11,000.00)
B)	Cash flow from investing activities		
	Purchase of Property, plant and equipment	(520.96)	(478.39)
	Proceeds from sale of Mutual Fund	(320.30)	126.95
	Purchase of Investment		(156.00)
		27.05	,
	Sale of Property, plant and equipment	27.25	21.00
	Investments in Mutual fund	(30.00)	(124.99)
	Investments / Realisation in Bank Deposits	(21.82)	(0.35)
	Interest Received	69.69	14.29
	Net cash flow generated from /(used in) investing activities (B)	(475.84)	(597.49)
C)	Cash flow generated from financing activities		
	Proceeds from Share Capital	-	6.72
	Proceeds from long-term borrowings (Net)	1.78	59.85
	Proceeds from short-term borrowings (Net)	7,474.06	15,022.89
	Finance Cost	1,693.95	(1,299.59)
	Proceeds from Securities Premium	1,093.93	256.75
		(270.00)	
	Dividend	(270.00)	(1,590.00)
	Net cash flow generated from /(used in) financing activities (C)	8,899.79	12,456.62
D)	Net increase/ (decrease) in cash and cash equivalents	(447.37)	289.25
Ε,	(A+B+C) Cash and each equivalents as at the hoginning of the year	764.20	470 OF
E)	Cash and cash equivalents as at the beginning of the year	761.30	472.05
F)	Cash and cash equivalents as at the end of the year	313.93	761.30

Sd/-

Component of cash and cash equivalents		
Balance with banks	300.01	749.52
Cash in hand	13.92	11.78
Total	313.93	761.30

The above consolidated statement of cash flow has been prepared in accordance with 'Indirect method' as set out in the Ind AS 7 on 'Statement of Cash Flow', as specified in the Section 133 of the Companies Act, 2013.

This accompanying summary of significant accounting policies & other explanatory notes are an intergeral part of the consolidated financial statements.

As per our report of even date attached

For Vinod Kumar & Associates Chartered Accountants

Firm Registration No. 002304N

FOR AND ON BEHALF OF THE BOARD DIRECTORS

Sd/-	Sd/-	Sd/-
Mukesh Dadhich	Mamta Garg	Atul Garg
Partner	Director	Managing Director
Membership No. 511741	DIN:05110727	DIN: 02380612
Place: Delhi		

Date : 24th May, 2023 Sd/Vedant Garg
Chief Financial Officer

Vedant Garg Manish Kumar nancial Officer Company Secretary CGXPG3398E M. No. F7990



Statement of changes in Equity for the year ended 31st March, 2023

F.Y. 2022-23

			(Amount in	(Amount in lakhs unless otherwise stated)
Balance at the beginning of the Current reporting period i.e 1st April, 2022	Changes in equity share capital due to prior period errors	Restated Balance at the beginning of current reporting Period	Changes in equity share capital during the current year	Balance at the end of the reporting period 31st March, 2023
1,200.00	,	1,200.00	•	1,200.00
F.Y. 2021-22			(Amount in	(Amount in lakhs unless otherwise stated)
Balance at the beginning of the Previous reporting period i.e 1st April, 2021	Changes in equity share capital due to prior period errors	Restated Balance at the beginning of Previous reporting Period	Changes in equity share capital during the Previous year	Balance at the end of the reporting period 31st March, 2022
394.00	•	394.00	806.00	1,200.00

b) Other equity

			Reser	ve & Surplu	Reserve & Surplus (refer note 13)	13)				OCI		
Particulars	Investment Securities Allowance premium Reserve account	Securities premium account	Forfeiture Share Capital Reserve	Capital Reserve	Forfieture Share Premium Reserve	Revaluation Reserve	General Reserve	Share Warrants	Retained Earnings	Foreign Currency Translation Reserve	Unrealised Gain on investment	Total
Balance as at the 1st April, 2021	0.16	1,070.05	59.08	•	59.08	194.85	544.57	60.75	11,282.59	(164.81)	0.61	13,106.95
(+/-) Change in accounting policy/ Prior period errors	1				'	1	1			ı	1	'
(+/-) Restated balance at the beginning of previous reporting period	1	ı	1	1	ı	•	•	1	ı	1	1	ı
(+) Profit for the year	•		•			-	•	•	8,383.90	-	-	8,383.90
(+) Other comprehensive Income for the year #	•	•	1	'	•	•	1	1	2.51	1	1.33	3.84
(+/-) Transfer to retained earnings	•	1	•	1	1	•	1	1	•	•	1	•
(+) Proceeds from Share Warrants	•	•	•	•	•	•	•	•	•	•	•	•
(+) Proceeds from issue of Equity Share Capital		317.50	•	•	'	1	'	'		ı	1	317.50
(-) Foreign Currency translation difference	•	•	'	•	'	1	'	'		4.38		4.38
(-) Converted to share capital	•	•	•	•	•	•	1	(60.75)	-	•		(60.75)
(-) Bonus shares issued	•	(800.00)	•	1	1	•	1	•	-	•	-	(800.00)
(-) Dividends	'	1	•	1	1	•	1		(1,590.00)	•		(1,590.00)
Balance as at 31st March, 2022	0.16	587.55	59.08	•	59.08	194.85	544.57	•	18,079.00	(160.43) 1.94	1.94	19,365.81

Manish Kumar

Vedant Garg

Chief Financial Offier

CGXPG3398E

Company Secretary

M. No. A59007

Balance as at the 1st April, 2022	0.16	587.55	59.08	59.08	194.85	544.57		18,079.00	(160.43)	1.94	19,365.81
(+/-) Change in accounting policy/ Prior period errors							'	ı			1
(+/-) Restated balance at the beginning of previous reporting period			,	1	1		1	1	ı	1	1
(+) Profit for the year							•	6,267.69	00:00		6,267.69
(+) Other comprehensive Income for the year#			1			ı	1	2.64	1	922.67	925.31
(+/-)Transfer to retained earnings	•	•								•	•
(+) Proceeds from Share Warrants											'
(+) Proceeds from Issue of Equity Share Capital							'	ı			1
(+) Foreign Currency translation difference	•	•	1	•	ı	ı	ı	ı	(20.71)	ı	(20.71)
(-) Converted to share capital	•	•			•		•		•	•	•
(-) Bonus shares issued											'
(-) Preacquisition profits								(68.46)			(68.46)
(-) Dividends	•	•					•	(270.00)			(270.00)
Balance as at 31st March, 2023	0.16	587.55	29.08	59.08	194.85	544.57	•	24,010.87	(181.14)	924.61	26,199.62

The amount of other comprehensive income for the year is represented net of tax.

This accompanying summary of significant accounting policies & other explanatory notes are an intergeral part of the consolidated financial statements.

As per our report of even date attached

300000 A 000000000000000000000000000000	-/100	-/08
Charlered Accountants		700 I+ A
Firm Registration No. 002304N	Mainta Garg Director	Atul Garg Managing Director

DIN: 02380612

DIN: 05110727

For and on behalf of the Board of Directors

Sd/-

CA Mukesh Dadhich

Partner Membership No. 511741

Place: New Delhi

Date: 24th May, 2023



NOTES FORMING PART OF CONSOLIDATED FINANCIAL STATEMENT FOR THE YEAR ENDED ON 31ST MARCH, 2023

1. CORPORATE INFORMATION

GRM OVERSEAS LIMITED (the 'Holding Company') was incorporated in India as a limited company under 'The Companies Act, 1956' vide certificate of incorporation no. 55-64007 dt.03 January, 1995. Certificate of Commencement of Business was obtained by company on January 10, 1995. The company is engaged primarily in the business of milling, processing and marketing of branded/nonbranded basmati rice in the domestic and overseas market. The company is listed on Bombay Stock Exchange and National Stock Exchange of India.

The Holding Company and its subsidiaries (jointly referred as the "group") considered in consolidated financial statement are:

Sr.		Country of	Proportion (%) o	f equity interest
	Name of the Company	Incorporation	31st March, 2023	31st March, 2022
	Subsidiary Company			
1	GRM International Holding Ltd. (U.K)	United Kingdom	100%	100%
2	GRM Fine Foods Inc.	United States	100%	100%
	(Stepdown Subsidiary) (USA)			
3	GRM Foodkraft Pvt Ltd	India	94.70%	86.96%

2. SIGNIFICANT ACCOUNTING POLICIES

i. Basis of Accounting and Statement of compliance

These consolidated financial statements have been prepared in accordance with the Indian Accounting Standards (referred to as "Ind AS") prescribed under section 133 of the Companies Act, 2013 read with the Companies (Indian Accounting Standards) Rules as amended from time to time.

ii. Functional and Presentation currency

The Company's consolidated financial statement are presented in Indian Rupees (Rs.), which is also its functional currency and all amounts have been rounded off to the nearest lakhs unless otherwise indicated.

iii. Basis of preparation and presentation

The Consolidated financial statements have been prepared on accrual and going concern basis. The accounting policies are applied consistently to all the periods presented in the Consolidated financial statements. All assets and liabilities have been classified as current and non-current as per the Company's normal operating cycle (which has been taken as 12 months. Company's Consolidated financial statements are presented in Indian Rupees, which is also its functional currency.

iv. Basis of Measurement

These Consolidated financial statements are prepared under the historical cost convention except for certain class of financial assets/ liabilities, share based payments and net liability for defined benefit plans that are measured at fair value. The accounting policies adopted are the same as those which were applied for the previous financial year.

v. Basis of Consolidation

The Consolidated financial statements (CFS) include the standalone financial statements of GRMOVERSEAS LIMITED (the "holding Company") and its subsidiaries (collectively, the Group) accounted for under equity method.

The Consolidated financial statements are prepared by adopting uniform accounting policies for like transactions and other events in similar circumstances and are presented to the extent possible, in the same manner as the Holding Company's separate financial statements unless stated otherwise.

The consolidated financial statements have been prepared on the following basis:

The Consolidated financial statements of the Holding Company and its subsidiary are combined on a line by line basis by adding together like items of assets, liabilities, equity, incomes, expenses and cash flows, after fully eliminating intra-group balances and intra-group transactions.

Eliminate the carrying amount of the parent's investment in each subsidiary and the parent's portion of equity of each subsidiary. The difference between the parent's investments in the subsidiary companies over the parent's portion of equity of the subsidiaries on the date of investment is recognized in the Consolidated financial statements as goodwill or capital reserve.

In case of foreign subsidiaries, revenue items are consolidated at the average rate prevailing during the year. All assets and liabilities are converted at rates prevailing at the end of the year. Any exchange difference arising on consolidation is recognised in the Foreign Currency Translation Reserve (FCTR).

Profit or loss and each component of other comprehensive income (OCI) are attributed to the equity holders of the parent of the Group and to the non-controlling interests, even if this results in the noncontrolling interests having a deficit balance.

Non-Controlling Interest's share of profit/loss of consolidated subsidiaries for the year is identified and adjusted against the income of the Group in order to arrive at the net income attributable to shareholders of the Company.

Non-Controlling Interest's share of net assets of consolidated subsidiaries is identified and presented in the Consolidated Balance Sheet separate from liabilities and the equity of the Holding Company's shareholders.

Goodwill arising on consolidation is stated at cost less impairment losses, where applicable. On disposal of a subsidiary, attributable amount of goodwill is included in the determination of the profit or loss recognized in the Consolidated Statement of Profit and Loss.

vi. Use of estimates and Judgements

The preparation of Consolidated financial statement is in conformity with the recognition and measurement principles of IND AS which requires the management to make judgments, estimates and assumptions in the application of accounting policies that affect the reported amount of assets, liabilities, disclosures of contingent liabilities as at the date of Consolidated financial statements and the reported amounts of income and expenses for the period presented. Actual results may differ from these estimates. The company has a policy to review these estimates and underlying assumption on an ongoing basis. Revision to accounting estimates are recognized in the period in which the estimates are revised and future periods are affected.



vii. RECENT INDIAN ACCOUNTING STANDARDS (IND AS)

Ministry of Corporate Affairs ("MCA") notifies new standard or amendments to the existing standards under Companies (Indian Accounting Standards) Rules as issued from time to time. On March 31, 2023, MCA amended the Companies (Indian Accounting Standards) Amendment Rules, 2023, applicable from April 1, 2023, as below:

Ind AS 1 - Presentation of Financial Statements

This amendment requires the entities to disclose their material accounting policies rather than their significant accounting policies. The effective date for adoption of this amendment is annual periods beginning on or after April 1, 2023. The Company has evaluated the amendment and the impact of the amendment is insignificant in the consolidated financial statements.

Ind AS 8 - Accounting Policies, Changes in Accounting Estimates and Errors

This amendment has introduced a definition of 'accounting estimates' and included amendments to Ind AS 8 to help entities distinguish changes in accounting policies from changes in accounting estimates. The effective date for adoption of this amendment is annual periods beginning on or after April 1, 2023. The Company has evaluated the amendment and there is no impact on its consolidated financial statements.

Ind AS 12 - Income Taxes

This amendment has narrowed the scope of the initial recognition exemption so that it does not apply to transactions that give rise to equal and offsetting temporary differences. The effective date for adoption of this amendment is annual periods beginning on or after April 1, 2023. The Company has evaluated the amendment and there is no impact on its consolidated financial statement.

viii. Summary of Significant Accounting Policies

A. Property, plant and equipment

Freehold land is carried at historical cost. All other items of Property, plant and equipment are stated at cost, net of trade discount, rebates and recoverable taxes less accumulated depreciation and impairment losses, if any. Such cost includes purchase price, borrowing cost and any cost directly attributable to bring the assets to its working condition for its intended use. Subsequent costs are included in the asset's carrying amount or recognized as a separate asset, as appropriate, only when it is probable that future economic benefits associated with the item will flow to the entity and the cost can be measured reliably. Depreciation of these assets commences when the assets are ready for their intended use which is generally on commissioning. Items of property, plant and equipment are depreciated in a manner that amortizes the cost of the assets after commissioning, less its residual value (5% of Original cost), over their useful lives as specified in Schedule II of the Companies Act, 2013 on a straight line basis. Gains or losses arising from de-recognition of Property, plant & equipment are measured as the difference between the net disposal proceeds and the carrying amount of the asset and are recognized in the statement of profit and loss when the asset is derecognized. The Company has elected to continue with the carrying value of all of its property, plant and equipment at the transition date and use that carrying value as the deemed cost of the property, plant and equipment.

B. Inventories

Items of inventories are measured at lower of cost and net realizable value after providing for obsolescence, if any, except in case of scrap, which is valued at net realizable value. Cost of inventories comprises of cost of purchase, cost of conversion and other costs including manufacturing overheads net of recoverable taxes incurred in bringing them to their respective present location and condition. Cost of raw materials, stores and spares, packing materials, trading and other products are determined on weighted average basis.

C. Intangible assets

Intangible Assets are stated at cost of acquisition net of recoverable taxes, trade discount and rebates less accumulated amortization /depletion and impairment loss, if any. Such cost includes purchase price, borrowing costs, and any cost directly attributable to bringing the asset to its working condition for the intended use. Subsequent costs are included in the asset's carrying amount or recognised as a separate asset, as appropriate, only when it is probable that future economic benefits associated with the item will flow to the entity and the cost can be measured reliably. Intangible assets are amortized using straight line method based on management estimate of useful life of the assets.

D. Contingencies / Provisions

Provision is recognized when the Company has a present obligation as a result of past event; it is probable that an outflow of resources embodying economic benefits will be required to settle the obligation, in respect of which a reliable estimate can be made. Provisions are not discounted to its present value and are determined based on best estimate of the expenditure required to settle the obligation at the Balance Sheet date. These are reviewed at each Balance Sheet date and adjusted to reflect the current best estimate.

Contingent liabilities are disclosed when there is a possible obligation arising from past events, the existence of which will be confirmed only by the occurrence or non-occurrence of one or more uncertain future events not wholly within the control of the Company or a present obligation that arises from past events where it is either not probable that an outflow of resources will be required to settle or a reliable estimate of the amount cannot be made.

E. Leases

The Company, as a lessee, recognises a right-of-use asset and a lease liability for its leasing arrangements, if the contract conveys the right to control the use of an identified asset. The contract conveys the right to control the use of an identified asset, if it involves the use of an identified asset and the Company has substantially all of the economic benefits from use of the asset and has right to direct the use of the identified asset. The cost of the right-of-use asset shall comprise of the amount of the initial measurement of the lease liability adjusted for any lease payments made at or before the commencement date plus any initial direct costs incurred. The right-of-use assets is subsequently measured at cost less any accumulated depreciation, accumulated impairment losses, if any and adjusted for any re-measurement of the lease liability. The right-of-use assets is depreciated using the straight-line method from the commencement date over the shorter of lease term or useful life of right-of-use asset.



F. Cash and cash equivalents

The cash & cash equivalents comprises of Cash in hand, Cash at banks and Short term deposits. The Company considers all short term highly liquid financial instruments, which are readily convertible into known amounts of cash that are subject to an insignificant risk of change in value and having original maturities of three months or less from the date of purchase, to be cash equivalents. Cash and cash equivalents consist of balances with banks which are unrestricted for withdrawal and usages.

G. Borrowing Cost

Borrowings costs directly attributable to the acquisition, construction or production of qualifying assets, which are assets that necessarily take a substantial period of time to get ready for their intended use or sale, are added to the cost of those assets, until such time as the assets are substantially ready for the intended use or sale.

Investment income earned on temporary investment of specific borrowings pending their expenditure on qualifying assets is recognized in the Consolidated statement of profit and loss. Discounts or premiums and expenses on the issue of debt securities are amortized over the term of the related securities and included within borrowing costs. Premiums payable on early redemptions of debt securities, in lieu of future finance costs, are recognized as borrowing costs.

All other borrowing costs are recognized as expenses in the period in which it is incurred.

H. Impairment of property, plant and equipment and intangible assets

Goodwill and intangible assets that have an indefinite useful life are not subject to amortization and are tested annually for impairment or more frequently if events or changes in circumstances indicate that they might be impaired. Others assets are tested for impairment whenever events or changes in circumstances indicate that the carrying amount may not be recoverable. An impairment loss is recognized for the amount by which the asset's carrying amount exceeds its recoverable amount. The recoverable amount is the higher of an asset's fair value less costs of disposal and value in use. For the purpose of assessing impairment, assets are grouped at the lowest level for which there are separately identifiable cash inflows which are largely independent of the cash inflows from other assets or group of assets (cash-generating units). Non-financial assets other than goodwill that suffered an impairment are reviewed for possible reversal of the impairment at the end of each reporting period.

I. Employee Benefits Expense

Short Term Employee Benefits obligation

All employee benefits payable wholly within twelve months of rendering the service are classified as short-term employee benefits. The undiscounted amount of short term employee benefits expected to be paid in exchange for the services rendered by employees are recognised as an expense during the period when the employees render the services. These benefits include compensated absences and performance incentives.

Other long-term Employee Benefit obligations

The liabilities for earned leave which are not expected to be settled wholly within 12 months after the end of the period in which the employees render the related service are measured on the basis of independent actuarial valuation certificate as the present value of the expected future payments to be made in respect of service provided by the employees upto the end of the reporting period.

Defined Contribution Plans

A defined contribution plan is a post-employment benefit plan under which the Company pays specified contributions to a separate entity. The Company makes specified monthly contributions towards Provident Fund, Superannuation Fund and Pension Scheme. The Company's contribution is recognised as an expense in the Consolidated Statement of Profit and Loss during the period in which the employee renders the related service.

Defined Benefit Plans

The Company pays gratuity to the eligible employees in accordance with the payment of Gratuity act, 1972. The liability recognized in the balance sheet in respect of defined benefit gratuity plan is the present value of the defined benefit obligation at the end of the reporting period. The defined benefit obligations are calculated at the end of the reporting period by actuaries using the projected unit credit method. Re-measurement of defined benefit plans in respect of post-employment are charged to the Other Comprehensive Income.

J. Distribution of Dividend

Dividends paid are recognised in the period in which the interim dividends are approved by the Board of directors, or in respect of the final dividend when approved by shareholders.

K. Note on Government Grants & Subsidy

The Company may receive government grants that require compliance with certain conditions related to the Company's operating activities or are provided to the Company by way of financial assistance on the basis of certain qualifying criteria.

Government grants are recognised when there is reasonable assurance that the grant will be received upon the Company complying with the conditions attached to the grant.

Accordingly, government grants:

- related to or used for assets, are deducted from the carrying amount of the asset.
- related to incurring specific expenditures are taken to the Consolidated Statement of Profit and Loss on the same basis and in the same periods as the expenditures incurred.
- by way of financial assistance on the basis of certain qualifying criteria are recognised as they become receivable.

In the unlikely event that a grant previously recognised is ultimately not received, it is treated as a change in estimate and the amount cumulatively recognised is expensed in the Consolidated Statement of Profit and Loss.

L. Tax Expenses

The tax expense for the period comprises current and deferred tax. Tax is recognised in the Consolidated statement of Profit and Loss, except to the extent that it relates to items recognised in the comprehensive income or in equity. In which case, the tax is also recognised in other comprehensive income or equity.

- Current tax: Current tax assets and liabilities are measured at the amount expected to be recovered from or paid to the taxation authorities, based on tax rates and laws that are enacted or substantively enacted at the Balance sheet date.



- Deferred tax: Deferred tax is recognised on temporary differences between the carrying amounts of assets and liabilities in the Consolidated financial statements and the corresponding tax bases used in the computation of taxable profit. Deferred Tax Assets are recognized to the extend it is probable that the taxable profit will be available against which the deductible temporary differences, and carry forward of unused tax losses can be utilized. Deferred tax liabilities and assets are measured at the tax rates that are expected to apply in the period in which the liability is settled or the asset realised, based on tax rates (and tax laws) that have been enacted or substantively enacted by the end of the reporting period. The carrying amount of deferred tax liabilities and assets are reviewed at the end of each reporting period.

M. Foreign Exchange Transaction and translation

Items included in the Consolidated financial statements are measured using the currency of the primary economic environment in which the entity operates ('the functional currency'). The Consolidated financial statements are presented in Indian Rupee (INR), which is Company's functional and presentation currency. Foreign currency transactions are translated into the functional currency using the exchange rate prevailing on the date of transaction. Monetary assets and liabilities denominated in foreign currencies are translated at the functional currency closing rates of exchange at the reporting date. Exchange differences arising on settlement or translation of monetary items are recognised in Consolidated Statement of Profit and Loss except to the extent of exchange differences which are regarded as an adjustment to interest costs on foreign currency borrowings that are directly attributable to the acquisition or construction of qualifying assets, are capitalized as cost of assets. Non-monetary items that are measured in terms of historical cost in a foreign currency are recorded using the exchange rates at the date of the transaction. Non-monetary items measured at fair value in a foreign currency are translated using the exchange rates at the date when the fair value was measured. The gain or loss arising on translation of non-monetary items measured at fair value is treated in line with the recognition of the gain or loss on the change in fair value of the item.

N. Revenue recognition

- i. Revenue is recognised when control of the products being sold has transferred to the customer and when there are no longer any unfulfilled obligations to the customer. This is generally on delivery to the customer but depending on individual customer terms, this can be at the time of dispatch, delivery or upon formal customer acceptance, goods under physical possession of customer. This is considered the appropriate point where the performance obligations in our contracts are satisfied as Company no longer have control over the inventory. Revenue is measured based on transaction price, which is the fair value of the consideration received or receivable, stated net of discounts, returns and Indirect Taxes. No element of financing is present in the pricing arrangement. Settlement terms range from cash-on-delivery to credit terms ranging upto 180 days.
- ii. Dividend Income is recorded when right to receive payment is established.
- iii. Interest Income is recognized using effective interest method.

O. Financial Instruments

Financial Assets

- Initial Recognition & Measurement At initial recognition, the Company measures financial assets at its fair value plus, in the case of a financial assets not at fair value through profit or loss, transaction cost that are directly attributable to the acquisition of the financial asset. Transaction cost of financial assets carried at fair value through profit or loss are expensed off in the Consolidated statement of profit or loss. Assets that are held for collection of contractual cash flows where those cash flows represent solely payments of principal and interest are measured at amortized cost. A gain or loss on a debt investment that is subsequently measured at amortized cost and is not part of a hedging relationship is recognised in profit or loss when the assets is derecognized or impaired. Interest income from these financial assets is included in finance income using the effective interest rate method.
- **Investment** The Company account for its investments in subsidiaries, associates and joint venture at cost and all other equity investments are measured at fair value, with value changes recognised in Consolidated Statement of Profit and Loss, except for those equity investments for which the Company has elected to present the value changes in Other Comprehensive Income.
- Impairment of financial assets The Company assesses on a forward looking basis the expected credit losses associated with its assets carried at amortized cost. The impairment methodology applied depends on whether there has been a significant increase in credit risk. For trade receivables Company applies simplified approach which requires expected lifetime losses to be recognised from initial recognition of the receivables.

Financial liabilities

- Initial recognition and measurement

All financial liabilities are recognized at fair value and in case of loans, net of directly attributable cost. Fees of recurring nature are directly recognised in the Consolidated Statement of Profit and Loss as finance cost.

-Subsequent measurement

Financial liabilities are carried at amortized cost using the effective interest method. For trade and other payables maturing within one year from the balance sheet date, the carrying amounts approximate fair value due to the short maturity of these instruments.

Derecognition of financial instruments -The Company derecognizes a financial asset when the contractual rights to the cash flows from the financial asset expire or it transfers the financial asset and the transfer qualifies for derecognition under Ind AS 109. A financial liability (or a part of a financial liability) is derecognized from the Company's Balance Sheet when the obligation specified in the contract is discharged or cancelled or expires.

P. Earning per Share

Basic Earning per share is calculated by dividing the profit attributable to owners of the Company by the weighted average number of equity shares outstanding during the financial year, adjusted for bonus elements in equity shares issued during the year. The Company did not have any potentially dilutive securities in any of the years presented.

Q. Costs and expenses are recognised when incurred and have been classified according to their nature.



Notes to Consolidated financial statements for the year ended 31st March, 2023

3. Property, Plant & Equipment and Intangible Assets

Particulars					Property, plant and equipment	nt and equip	ment				Intandible	
					Own Assets					Right-of-Use Assets	Assets	Total
	Land (Freehold)	Factory	Office Building	Computers	Computers - Server & Network	Furniture and fittings	Vehicle	Office equipments	Plant and machinery	Land	Software	assets
Gross Block	,	•		-					-	-1	-	
Balance as at 1st April 2021	228.16	1,365.19	45.00	10.21	1	129.74	522.13	35.72	3,241.78	329.40	66.81	5,974.14
Additions				4.37		36.19	216.92	5.13	112.83	102.95		478.39
Disposals		1	•	1.97	1	62.73	52.72	11.99	40.00			169.40
Balance as at 31st March 2022	228.16	1,365.19	45.00	12.61	ı	103.20	686.33	28.86	3,314.60	432.36	66.81	6,283.13
Balance as at 1 April 2022	228.16	1,365.19	45.00	12.61	•	103.20	686.33	28.86	3,314.60	432.36	66.81	6,283.13
Additions during the year	32.25	112.89		1.78	4.35	29.50	71.71	5.91	262.57	1		520.96
Disposals during the year					•		7.38	•	75.57	1	•	82.94
Balance as at 31st March 2023	260.41	1,478.08	45.00	14.39	4.35	132.70	750.66	34.77	3,501.60	432.36	66.81	6,721.15
Accumulated depreciation												
Balance as at 1st April 2021		219.22	1.44	7:37		64.26	253.49	19.81	1,791.54	7.85	8.49	2,373.47
Depreciation/Amortisation during the year	1	43.23	0.71	2.07	ı	11.59	72.81	5.01	164.96	4.54	8.36	313.28
Accumulated Depreciation on Disposal		'		1.87	'	52.11	50.50	11.52	6.43	'	,	122.43
Balance as at 31st March 2022		262.46	2.15	7.56	•	23.74	275.80	13.29	1,950.07	12.40	16.84	2,564.33
Balance as at 1st April 2022	ı	262.46	2.15	7.56	ı	23.74	275.80	13.29	1,950.07	12.40	16.84	2,564.33
Depreciation/Amortisation during the year	1	49.77	0.80	2.29	0.32	10.66	80.65	5.76	215.98	4.80	7.60	378.63
Accumulated Depreciation on Disposal	'	ı		ı	1	ı	7.01		28.64	•	1	35.65
Balance as at 31st March 2023	•	312.23	2.95	9.85	0.32	34.40	349.46	19.05	2,137.40	17.20	24.44	2,907.31
Net Block												
Balance as at 31st March 2022	228.16	1,102.74	42.85	5.05		79.46	410.52	15.57	1,364.53	419.96	49.97	3,718.80
Balance as at 31st March	260.41	1,165.86	42.05	4.54	4.03	98.30	401.21	15.72	1,364.20	415.16	42.37	3,813.84

Notes to consolidated financial statements for the year ended 31st March, 2023

(Amount in lakhs unless otherwise stated)

4 Non Current Investment	As at 31st March, 2023	As at 31st March, 2022
Investment measured at Fair Value through Other		
Comprehensive Income:		
Investments in Equity Instruments		
Unquoted fully paid up		
10 (P.Y. 10 Shares) Unquoted Equity Shares fully paid up @ face value Rs 10 each at a premium of Rs. 157.58, in Tobox Ventures Private Limited. Fair value Rs. 1270/-	0.13	0.02
Investments in Preference shares		
93,079 (P.Y. 93,079 shares) Unquoted Compulsory Convertible Preference Shares fully paid up @ face value Rs. 10 each at a premium of Rs. 157.58, in Tobox Ventures Private Limited. Fair value Rs. 1270/-	1,181.87	155.98
Total	1,182.00	156.00
Aggregate amount of unquoted investment	1,182.00	156.00

Terms for conversion of CCPS:

The Pre-Series A1 CCPS may at any time be converted to Equity Shares of the Company at the option of the holder of such Pre-Series A1 CCPS. The Pre-Series A1 CCPS will be compulsorily converted into Equity Shares not later than the earlier of any of the following events:

- (i) the occurrence of a Liquidation Event, if conversion is necessary by the terms of the liquidation event;
- (ii) upon the filing of the draft red herring prospectus or the red herring prospectus, whichever is required by applicable law in connection with an IPO; or
- (iii) a day prior to expiry of 20 (twenty) years from the Closing Date;

and at the end of such period at mentioned in Clause 5.1 of the offer letter, the outstanding CCPS shall stand automatically converted into Equity Shares. Each Pre-Series A1 CCPS shall be converted into Equity Shares at a conversion ratio of 1:1("Conversion Ratio") based on an initial price equal to the Investor Subscription Price of Pre-Series A1 CCPS ("Conversion Price").

(Amount in lakhs unless otherwise stated)

5 Other financial assets (non-current)	As at 31st March, 2023	As at 31st March, 2022
Bank deposit with more than 12 months maturity*#	-	9.97
Total	-	9.97

^{*} The deposit are restricted as they are held as margin money deposit against guarantees given by the holding company.

Includes interest accrued but not due

* The deposits were restricted as they are held as margin money deposit against guarantees given by the company.



(Amount in lakhs unless otherwise stated)

6	Other non-current asset	As at 31st March, 2023	As at 31st March, 2022
	Unsecured- considered good unless otherwise stated		
	Capital Advances	4.70	39.99
	Security deposit	71.30	37.84
	Total	76.00	77.83

(Amount in lakhs unless otherwise stated)

		As at	As at
7	Inventories*^	31st March, 2023	31st March, 2022
	Raw Materials and components	9,400.07	8,005.28
	Finished goods	20,710.00	10,407.99
	Stock in Trade	-	491.97
	Stores and spares	1,077.31	22.11
	Others	109.13	607.89
	Total	31,296.51	19,535.24

^{*} Inventories of Holding and Subsidiary company have been hypothecated with SBI & Union Bank of india against working capital limits, refer note 20 for details.

(Amount in lakhs unless otherwise stated)

8	Investments (current)	As at 31st March, 2023	As at 31st March, 2022
	Investment measured at Fair Value through Other Comprehensive Income (FVTOCI)		
	80,943.361 units (P.Y.: Nil) (NAV : 12.8829) in Mutual Fund - Union Corporate Bond Fund- Quoted	10.43	-
	99,985.001 units (P.Y. : 99,985.001) in Mutual Fund - Union Hybrid Equity Fund - Quoted	18.76	12.39
	1,99,980.001 units (P.Y. : Nil) in Mutual Fund - Union Multicap Fund- Quoted	12.22	-
	Total	41.41	12.39

		As at	As at
9	Trade receivables*	31st March, 2023	31st March, 2022
	Unsecured, Considered Good		
	Trade Receivable	40,265.62	40,408.66
	Total	40,265.62	40,408.66

^{*} Trade receivables of Holding and Subsidiary company have been hypothecated with State Bank of India & Union Bank of India against working capital limits.

^{*} Part of Raw Material / Finished goods of Holding company has also been pledged with SBI, Yes Bank, IDBI Bank against warehouse funding, refer note 20 for details

[^] Finished Goods includes stock in transit Rs. 49.79 lakhs (PY Rs. Nil).

Trade receivables ageing schedule for the year ended as on March 31, 2023:

(Amount in lakhs unless otherwise stated)

	Outstand	ing for follo	wing period	s from due	e date of p	ayment
Particulars	Less than 6 months	6 months - 1 Year	1 - 2 Year	2 - 3 Year	More than 3 Year	Total
(i) Undisputed Trade receivables – considered good	37,449.76	1,325.51	1,370.71	119.64	-	40,265.62
(ii) Undisputed Trade Receivables – Which has significant increase in credit risk	-	-	-	-	-	-
(iii) Undisputed Trade Receivables – Credit Impaired						-
(iv) Disputed Trade Receivables- considered good	-	-	-	-	-	-
(v) Disputed Trade Receivables- Which has significant increase in credit risk.	-	-	-	-	-	-
(vi) Disputed Trade Receivables- Credit Impaired	-	-	-	-	-	-
Total	37,449.76	1,325.51	1,370.71	119.64	-	40,265.62

Trade receivables ageing schedule for the year ended as on March 31, 2022:

Outstanding for follow				wing periods from due date of payment			
Particulars	Less than 6 months	6 months - 1 Year	1 - 2 Year	2 - 3 Year	More than 3 Year	Total	
(i) Undisputed Trade receivables – considered good	36,557.58	3,815.37	31.35	4.36	-	40,408.66	
(ii) Undisputed Trade Receivables – Which has significant increase in credit risk	-	-	-	-	-	-	
(iii) Undisputed Trade Receivables – Credit Impaired	-	-	-	-	-	-	
(iv) Disputed Trade Receivables- considered good	-	-	-	-	-	-	
(v) Disputed Trade Receivables- Which has significant increase in credit risk.	-	-	-	-	-	-	
(vi) Disputed Trade Receivables- Credit Impaired	-	-	-	-	-	-	
Total	36,557.58	3,815.37	31.35	4.36	-	40,408.66	



(Amount in lakhs unless otherwise stated)

	As at	As at
10 Cash and cash equivalents	31st March, 2023	31st March, 2022
Balances with Banks		
- in current accounts	300.01	749.52
Cash/cheques in hand	13.92	11.78
Total	313.93	761.30

(Amount in lakhs unless otherwise stated)

		As at	As at
11	Other bank balances	31st March, 2023	31st March, 2022
-	Term deposit with maturity for more than 3 months but less		
	than 12 months		
	- Fixed deposits	38.49	6.70
	Unclaimed Dividend Account	9.78	8.48
	Total	48.27	15.18

^{*} The deposit amounting to INR 10.43 lakhs(PY Nil) are restricted as they are held as margin money deposit against guarantees given by the holding company.

Includes interest accrued but not due

(Amount in lakhs unless otherwise stated)

		As at	As at
12	Other financial asset (current)	31st March, 2023	31st March, 2022
	Export Incentives Receivable	362.10	527.76
	Security Deposit- Other Financial Assets	50.00	
	Interest accrued	0.77	-
	Other Advance	0.54	_
	Other Receivable	8.55	185.69
	Total	421.96	713.45

(Amount in lakhs unless otherwise stated)

		As at	As at
13	Current Tax Asset	31st March, 2023	31st March, 2022
	Current Tax Asset (Net)	55.24	_
	Total	55.24	_

		As at	As at
14	Other current assets	31st March, 2023	31st March, 2022
	Considered good		
	Balance with statutory / government authorities	723.57	1,153.27
	Advances to suppliers	68.91	70.61
	Prepaid expenses	52.62	63.21
	Other advance	1.83	3.13
	Total	846.93	1,290.22

(Amount in lakhs unless otherwise stated)

15	Share capital	31ct	As at March, 2023	31ct N	As at flarch, 2022
13	Share capital	No. of Shares	Amount	No. of Shares	Amount
	Authorised share capital				
	Equity shares of Rs.2 each (P.Y. Rs. 2)	100,000,000	2000	100,000,000	2000
	Total	100,000,000	2,000	100,000,000	2,000
	Issued, subscribed and fully paid-up				
	Equity shares of Rs.2 each fully paid (P.Y. Rs. 2)	60,000,000	1,200	60,000,000	1200
	Total	60,000,000	1,200	60,000,000	1,200

a) Reconciliation of the number of shares outstanding is set out below:

(Amount in lakhs unless otherwise stated)

		As at		As at
Particulars	31st M	March, 2023	31st Ma	arch, 2022
Equity Shares				
Shares at the beginning of the year	60,000,000	1,200	3,940,000	394
Add: further issued during the year	-	-	60,000	6
Add: Bonus Share issued during the year (2:1)#	-	-	8,000,000	800
Add: Subdivision of equity shares during the year (1 into 5)^	-	-	48,000,000	-
Total	60,000,000	1,200	60,000,000	1200

b) Terms/rights attached to equity shares

The Holding Company has only one class of equity shares, having a par value of Rs. 2 per share. All shares rank pari passu with respect to dividend, voting rights and other terms. Each shareholder is entitled to one vote per share. The dividend proposed, if any, by the Board of Directors is subject to approval of shareholders in the ensuing Annual General Meeting, except in case of interim dividend. The repayment of equity share capital in the event of liquidation and buy back of shares are possible subject to prevalent regulations. In the event of liquidation, normally the equity shareholders are eligible to receive the remaining assets of the Holding Company after distribution of all preferential amounts, in proportion to their shareholding.

c) Details of Equity shareholders holding more than 5% shares

		A1	,	A = -1
		As at		As at
Particulars	31st March, 2023		31s	t March, 2022
	No. of Shares	% of shares	No. of Shares	% of shares
		held		held
Hukam Chand Garg	15,003,000	25.01%	15,003,000	25.01%
Mamta Garg	13,925,295	23.21%	14,095,500	23.49%
Atul Garg	14,101,490	23.50%	14,101,490	23.50%



d) In the period of five years immediately preceding March 31, 2023:

During the previous financial year, 80,00,000 equity share fully paid up has been issued by way of bonus shares.

e) Shares held by promoters at March 31, 2023:

S. No. Promoter's Name	As at 31st	March, 2023	As at 31s	t March, 2022	% Change in the year
	No. of Shares	% of total shares	No. of Shares	% of total shares	
1 Hukam Chand Garg	15,003,000	25.01%	15,003,000	25.01%	-
2 Mamta Garg	13,925,295	23.21%	14,095,500	23.49%	-0.28%
3 Atul Garg	14,101,490	23.50%	14,101,490	23.50%	-

f) Shares held by promoters at March 31, 2022:

S. Promoter's Name	As at 31st March, 2022 As at 31st March, 2021		As at 31st March, 2022		% Change in the year
	No. of Shares	% of total shares	No. of Shares	% of total shares	
1 Hukam Chand Garg	15,003,000	25.01%	1,000,200	25.39%	-0.38%
2 Mamta Garg	14,095,500	23.49%	909,250	23.08%	0.42%
3 Atul Garg	14,101,490	23.50%	911,800	23.14%	0.36%

[^] In Previous financial year 2021-22, One (1) equity shares of face value of Rs.10/- each was sub-divided into Five (5) equity shares of face value of Rs.2/- each pursuant to shareholders approval dated 25.10.2021 and 11.11.2021 as "record date" for the said purpose. Accordingly, share capital of the Company comprises of 6,00,00,000 equity shares of face value of Rs.2/- each.

In Previous financial year 2021-22, the Board of Directors of the Company at its meeting held on 17.07.2021 had issued and allotted 80,00,000 fully paid up equity shares as bonus equity shares, in the ratio of (2:1) i.e. 2 (two) new fully paid up Equity Share of GRM Overseas Ltd for every 1 (One) existing fully paid up equity share of the Company. Consequently, the paid-up equity share capital of the Company increased to Rs. 12,00,00,000 divided into 1,20,00,000 equity shares.

•	011	As at	As at
6	Other Equity	31st March, 2023	31st March, 2022
	Reserve & Surplus		
	Securities Premium (A)		
	Opening Balance	587.55	1,070.05
	(+) Proceeds from Issue of Equity Share Capital	-	317.50
	(-) Bonus Share issued	-	(800.00)
	Closing Balance	587.55	587.55
	Other Reserves :		
	Investment Allowance Reserve (B)		
	Opening Balance	0.16	0.16
	(+) Addition	-	-
	(-) Deduction	-	-
	Closing Balance	0.16	0.16
	Forfeiture Share Capital Reserve (C)		
	Opening Balance	59.08	59.08
	(+) Addition	-	-
	(-) Deduction	-	-
	Closing Balance	59.08	59.08
	Forfeiture Share Premium Reserve (D)		
	Opening Balance	59.08	59.08
	(+) Addition	-	
	(-) Deduction	-	-
	Closing Balance	59.08	59.08
	Revaluation Reserve (E)		
	Opening Balance	194.85	194.85
	(+) Addition	-	-
	(-) Deduction	-	-
	Closing Balance	194.85	194.85
	General Reserve (F)		
	Opening Balance	544.57	544.57
	(+) Addition	-	5-7-01
	(-) Deduction		
	Closing Balance	544.57	544.57
	2.22	V 1 1.01	3.7.01
	Total	1,445.29	1,445.29



Retained Earning (G)		
Balance as at the beginning of the year	18,078.99	11,282.59
Profit for the year	6,267.69	8,383.90
Opening OCI reserve on remeasurement of employee benefit obligation	-	-
Actuarial gain on account of remeasurement of employee penefit plan (Net of Tax)	2.64	2.51
ess: Dividend paid during the year	270.00	1,590.00
Less: Preacquisition Profits	68.46	
Balance as at the end of the year	24,010.86	18,078.99
Other Comprehensive Income (H)		
Unrealised gain on current investment		
Balance as at the beginning of the year	1.94	0.61
Other Comprehensive Income/losses (Net of Tax)	922.67	1.33
Balance as at the end of the year	924.61	1.94
Foreign Currency Translation Reserve (I)		
Balance as at the beginning of the year	(160.43)	(164.81)
Other Comprehensive Income/losses	(20.71)	4.38
Balance as at the end of the year	(181.14)	(160.43)
Share warrants (J)		
Balance as at the beginning of the year	-	60.75
ssue of share warrants	-	-
Conversion of share warrants	-	(60.75)
Balance as at the end of the year	-	
Total (A+B+C+D+E+F+G+H+I+J)	26,199.62	19,365.81

Nature and purpose of reserves :

Investment Allowance Reserve: This reserve created as per Income Tax Act, 1961.

Securities Premium: Securities Premium Reserve represents premium received on issue of shares at a premium. The reserves can be utilised in accordance with section 52 of Companies Act, 2013

Forfeiture Share Capital Reserve: This represents amount forfeited from a member who fails to pay any call, or installment of call.

Forfeiture Share Premium Reserve: This represents premium amount forfeited from a member who fails to pay any call, or installment of call.

Revaluation Reserve: Revaluation reserve represents increase in fair value of an item of property, plant and equipment less any subsequent accumulated depreciation and subsequent accumulated impairment losses.

General Reserve: The general reserve is a free reserve which is used from time to time to transfer profits from retained earnings for appropriation purposes. As the general reserve is created by a transfer from one component of equity to another and is not an item of other comprehensive income, item included in the general reserve will not be reclassified subsequently to statement of profit and loss. Mandatory transfer to general reserve is not required under the Companies Act, 2013.

Foreign currency translation Reserve: Foreign currency translation reserve arise as a result of translating the financial statement items from the functional currency into the presentational currency using the exchange rate at the reporting date.

Share Warrant: Share warrants were converted to share capital within 6 month from the date of allotment warrant.

17	Long Term Borrowings	As at 31st March, 2023	As at 31st March, 2022
	Secured Loan		
	Term Loan from bank*	63.76	74.29
	Less: Current Maturities of Long Term Borrowings	29.96	29.96
	Total	33.80	44.33

* Term Loan from bank includes

S. No.	Particular	No. of EMI	Rate of Interest	Instalment Amount (in Lakhs)	Security
1	Car Loan (Balance as on 31.03.23 is Rs. 33 Lakhs)	39	8.60%	0.97	Hypothecation of Motor Car
2	Car Loan (Balance as on 31.03.23 is Rs. 44.33 Lakhs)	15	7.54%	3.11	Hypothecation of Motor Car

(Amount in lakhs unless otherwise stated)

		As at	As at
18	Provision	31st March, 2023	31st March, 2022
	Provision for employee benefits (Refer note 29.1 to 29.4)		
	Gratuity payable	41.26	40.71
		41.26	40.71
	Includes-		
	Current	5.45	12.32
	Non Current	35.81	28.40
	Total	41.26	40.71

		As at	As at
19	Deferred Tax Liabilities (Net)	31st March, 2023	31st March, 2022
	The movment on the deferred tax account is as follows:		
	At the beginning of the year	168.72	172.67
	Charge/(credit) to statement of Profit and Loss	(5.85)	(5.24)
	Charge to Other Comprehensive Income	103.24	1.29
	At the end of the year	266.11	168.72



Particular	As at 1 April 2021	Provided during the year	Recognised in OCI	As at 1 April 2022	Recognised in Statement of Profit & Loss		As at 31st March 2023
Deferred tax liability (Net)							
Deferred tax liability:							
Impact of difference between tax depreciation and depreciation charged for the financial reporting	182.57	(3.03)	-	179.53	(9.32)	-	170.21
Remeasurment of defined benefit Liability(Asset)	0.58	-	0.84	1.42	-	0.89	2.31
Change in Fair value of Investment	-	-	0.45	0.45	-	102.35	102.80
Total deferred tax liability (A)	183.15	(3.03)	1.29	181.40	(9.32)	103.24	275.32
Deferred tax asets:							
Disallowance of Bonus under the Income Tax Act, 1961	10.47	2.21	-	12.68	(4.13)	-	8.55
Disallowance of Gratuity under the Income Tax Act, 1961	-	-	-	-	0.66	-	0.66
Total deferred tax assets (B)	10.47	2.21	-	12.68	(3.47)	-	9.21
Deferred Tax Liability (Net) (A - B)	172.67	(5.24)	1.29	168.72	(5.85)	103.24	266.11

		As at	As at
20	Borrowings (current)	31st March, 2023	31st March, 2022
	Loans Secured- Repayable on demand		
	Working capital limit from bank*	31,257.26	25,287.57
	Current maturities of long term borrowings	43.52	31.22
	Other Short Term Borrowing (Unsecured)		
	Other Short Term Borrowing	3.07	_
	Loans Unsecured- Repayable on demand:		
	Loan from related party		
	Inter-corporate loans^	4,484.57	4,077.43
	Loans from related parties^	5,488.92	4,394.76
	Total	41,277.34	33,790.98

*Working capital limit from banks includes pledge limit against Warehouse Receipts. These limits are secured by hypothecation of stocks of raw materials, stock in process, finished goods, stores, consumable stores and book debts etc of the Holding and Subsidiary Company; such credits from banks are also secured by charge on all the present and future asset of the Holding and Subsidiary Company and further guaranteed by Promoter Directors. The Export Credit facilities are repayable on demand and carries net interest @ 2.50 to 5% per annum (after subvention).

Warehouse financing is a way for businesses to borrow money secured by their inventories. Inventories used as collateral is moved and stored at a designated facility. The warehoused goods are inspected and certified by a collateral manager to ensure the borrower owns the inventory used to back the loan. Warehouse limit facility carry interest @ 6-9% per annum.

^ Indian rupee loans from corporates and related parties carries interest @ 7% per annum (P.Y. 7% per annum) and Interest is payable on quarterly basis. Also refer note 41 for related parties details.

(Amount in lakhs unless otherwise stated)

		As at	As at
21	Trade payables	31st March, 2023	31st March, 2022
	Total outstanding dues of Micro enterprises and Small enterprises	744.97	538.52
	Total outstanding dues of creditors other than Micro enterprises and Small enterprises	6,864.28	7,397.16
	Total	7,609.25	7,935.68

Trade payables ageing schedule for the year ended as on March 31, 2023:

Particulars	articulars Outstanding for following periods from due date of payment				
	Less than 1 Year	1 - 2 Year	2 - 3 Year	More than 3 Year	Total
MSME	744.66	0.31	-	-	744.97
Others	5,535.68	1,328.60	-	-	6,864.28
Disputed dues to - MSME	-	-	-	-	_
Disputed dues to - Others	-	-	-	-	_
Total	6,280.34	1,328.91	-	-	7,609.25



Trade payables ageing schedule for the year ended as on March 31, 2022:

Particulars	Outstanding for following periods from due date of payment						
_	Less than 1 Year	1 - 2 Year	2 - 3 Year	More than 3 Year	Total		
MSME	538.52	-	-	-	538.52		
Others	7,385.13	12.03	-	-	7,397.16		
Disputed dues to - MSME	-	-	-	-	_		
Disputed dues to - Others	-	-	-	-	_		
Total	7,923.65	12.03	-	-	7,935.68		

The Micro, Small and Medium Enterprises Development (MSME) Act, 2006:

The information regarding Micro, Small and medium enterprises have been determined to the extent such parties have been identified on the basis of information available with the company.

Particulars	As at 31st March, 2023	As at 31st March, 2022
A(i) Principal amount remaining unpaid	744.97	538.52
A(i) Interest amount remaining unpaid	2.08	1.95
B. Interest paid by the company in terms of section 16 of Micro, Small and medium enterprises development Act, 2006, along with amount of payment made to supplier beyond the appointed days.		-
C. Interest due and payable for the period of delay in making payment (which have been paid but beyond the appointed day during the period) but without adding interest specified under the Micro, Small and Medium enterprises act, 2006	_	-
D. Interest accrued and remaining unpaid	-	-
E. Interest remaining due and payable even in the succeeding years, until such date when the interest dues as above are actually paid to small enterprises.	-	-

		As at	As at
22	Other current financial liabilities	31st March, 2023	31st March, 2022
	Business Promotion Expenses Payable	-	1,586.99
	Creditors for capital goods	2.56	0.60
	Unclaimed dividend	9.76	8.37
	Book Overdrafts	65.64	_
	Other payables	32.43	345.31
	Interest Payable	0	0.00
	Donation Expense Payable	0	0.00
	Total	110.39	1,941.27

		(Amount in lakins unle	ss otherwise stated)		
22	Other current lightlities	As at	As at		
23	Other current liabilities	31st March, 2023	31st March, 2022		
	Advance from customer	197.49	123.01		
	Statutory dues payable	92.50	128.44		
	Other Payables:	40.74	FC CO		
	Electricity Expenses	49.71	56.62		
	Payable to Auditors	9.41	7.62		
	Employees Benefits payable	43.79	36.81		
	Others	90.98	371.48		
	Total	483.88	723.98		
		(Amount in lakhs unle	ss otherwise stated)		
24	Current tax liabilities (net)	As at 31st March, 2023	As at 31st March, 2022		
	Provision for taxation (Netted off towards advance taxes)	1,071.56	1,398.16		
	Total	1,071.56	1,398.16		
		(Amount in lakhs unle	ss otherwise stated)		
		Year ended	Year ended		
25	Revenue from operations	31st March, 2023	31st March, 2022		
	Sale of Products	·	· · · · · · · · · · · · · · · · · · ·		
	Rice-Exports	105,761.36	91,096.13		
	Rice-Domestic	29,599.31	19,930.28		
	Other operating revenues	2,585.54	2,401.05		
	Total	137,946.21	113,427.46		
	(Amount in lakhs unless otherwise stated)				
		Year ended	Year ended		
26	Other income	31st March, 2023	31st March, 2022		
	Interest income	69.69	14.29		
	Profit on sale of Mutual Fund	-	1.96		
	Exchange Gain (Net)	1,160.53	2,334.16		
	Liability Written Back	3.46	1,328.32		
	Other Non Operating Income	41.82	29.86		
	Total	1,275.50	3,708.59		
		(Amount in lakhs unle	ss otherwise stated)		
27	Cost of materials consumed	Year ended	Year ended		
	Jost of materials consumed	31st March, 2023	31st March, 2022		
	Opening Stock	8,005.28	5,315.85		
	Add: Purchases	125,393.69	98,079.35		
	Total	133,398.97	103,395.20		
	Deduct: Closing Stock	9,400.07	8,005.28		
	Total	123,998.90	95,389.92		



28	Changes in inventory of finished goods & Traded Goods	Year ended 31st March, 2023	Year ended 31st March, 2022
	Finished Goods		
	Opening Stock		
	Finished Goods	10,407.99	3,222.38
	Stock in trade	491.97	2,233.22
	Stores & Spares	22.11	8.46
	Others	607.89	145.53
	Deduct: Closing Stock		
	Finished Goods	20,710.00	10,407.99
	Stock in trade	-	491.97
	Stores & Spares	1,077.31	22.11
	Others	109.13	607.89
	Total	(10,366.48)	(5,920.37)
		(Amount in lakhs unle	ss otherwise stated)

		Year ended	
29	Employee benefit expenses	31st March, 2023	31st March, 2022
	Salaries, wages and bonus	782.42	689.40
	Contribution to provident and other funds	11.94	10.27
	Staff welfare expense	5.19	1.79
	Total	799.55	701.46

(Amount in lakhs unless otherwise stated)

Reconciliation of opening and closing balance of defined 29.1 benefit obligation	Year ended 31st March, 2023	Year ended 31st March, 2022
	Gratuity	Gratuity
Obligation at beginning of year	40.71	34.43
Current service cost	8.29	7.13
Interest cost	2.95	2.50
Actuarial (gain) / loss	(3.53)	(3.35)
Benefits paid	(9.80)	-
Obligation at year end	38.62	40.71

29.2 Expenses recognised during the year	Year ended 31st March, 2023	Year ended 31st March, 2022
	Gratuity	Gratuity
Current Service Cost	8.29	7.13
Interest Cost	2.95	2.50
Return on Plan Assets	-	-
Net Cost	11.25	9.63
In Other Comprehensive Income		
Actuarial (Gain) / Loss	(3.53)	(3.35)
Return on Plan Assets	-	-
Net (Income) / Expense for the period recognised in OCI	(3.53)	(3.35)

The defined benefit obligations shall mature after year 29.3 ended March 31, 2020 as follows:	Year ended 31st March, 2023	Year ended 31st March, 2022
Year 1	5.44	12.32
Year 2	0.86	0.69
Year 3	2.01	0.74
Year 4	1.75	1.44
Year 5	0.82	1.29
Next 6 years	27.75	24.24

(Amount in lakhs unless otherwise stated)

	Year ended	Year ended
29.4 Actuarial assumptions	31st March, 2023	31st March, 2022
	Gratuity	Gratuity
Discount rate (per annum)	7.25% p.a.	7.25% p.a.
Salary growth rate (per annum)	5.00% p.a.	5.00% p.a.
Withdrawal rate (per annum)	5.00% p.a.	5.00% p.a.
Mortality	IALM 2012-14	IALM 2012-14

(Amount in lakhs unless otherwise stated)

		Year ended	Year ended
30	Finance costs	31st March, 2023	31st March, 2022
	Interest On Term Loan	5.42	5.86
	Interest On Working capital Limits	1,053.74	541.54
	Interest On Other Loans	634.79	546.02
	Interest - Others	132.01	8.15
	Other borrowing cost	156.44	198.02
	Total	1,982.40	1,299.59

		Year ended	Year ended
31	Depreciation and amortisation	31st March, 2023	31st March, 2022
	Depreciation on Property, plant and equipment	371.03	304.93
	Amortisation of intangible assets	7.60	8.36
	Total	378.63	313.29



32	Other expenses	Year ended 31st March, 2023	Year ended 31st March, 2022
	Power and Fuel	703.22	723.48
	Repairs to		
	- Repair to Building	13.46	11.54
	- Repair to Machinery	188.17	181.64
	- Repairs to Others	50.20	15.65
	Rent	93.83	59.04
	Business Promotion Expenses	363.52	888.78
	Rates and Taxes	224.47	173.56
	Insurance	305.82	299.45
	Labour Charges	29.03	38.35
	Freight, Transport and Delivery	582.55	469.03
	Shipping & Forwarding	5,908.94	5,824.04
	Packing Expenses	3,317.72	3,888.06
	Rebate & Discounts	-	19.70
	Advertisement	146.62	88.34
	Payment to auditor (Exclusive of GST)	15.38	13.35
	Professional Charges	194.18	83.69
	CSR Expense (Refer note no. 42)	146.70	82.00
	Charity and Donation	12.26	3.04
	Contractor Charges	867.96	846.58
	Loss on Sale of Property, Plant & Equipment	20.04	25.98
	Brokerage & Commission	218.11	
	Miscellaneous Expenses	286.55	253.24
	Total	13,688.73	13,988.54

Payment to auditor (Exclusive of GST) (Amount in lakhs unless otherwise stated)

	Year ended	Year ended
Particulars	31st March, 2023	31st March, 2022
As auditor:		
Audit Fee	13.84	12.40
Tax Audit Fee	0.50	0.70
Other matters (Certificates, Tax etc.)	1.04	0.25
Total	15.38	13.35

33	TAXATION	Year ended 31st March, 2023	Year ended 31st March, 2022
33	Income tax recognised in Statement of Profit and Loss	31St Warch, 2023	31St Warch, 2022
— а	Current tax	2,459.61	2,908.64
<u>—</u>	Deferred tax	(5.86)	(5.24)
	Adjustment of earlier year taxes	(0.00)	7.91
	Total income tax expenses recognised in the current year	2,453.75	2,911.31
	The income tax expenses for the year can be reconciled	_,	
	to the accounting profit as follows:		
	Profit before tax	8,739.98	11,363.62
	Applicable Tax Rate	25.17%	25.17%
	Computed Tax Expense	2,199.68	2,860.00
	Tax effect of:		
	Exempted income	-	-
	Non-deductible expenses	259.93	48.64
	Adjustment of Tax on other Comprehensive Income	-	-
	Total	2,459.61	2,908.64
	Tax adjustment related to earlier years	0.00	7.91
	Current Tax Provision - (A)	2,459.61	2,916.55
	One time Deferred tax adjustment due to availment of tax benefit under section 115BAA	-	-
	Incremental Deferred Tax Liability on account of Tangible and Intangible Assets	(9.32)	(3.03)
	Incremental Deferred Tax Asset on account of Financial Assets and Other Items	(3.46)	2.21
	Current Year Losses /(Profits) of foreign subsidiaries for which no deferred tax asset was recognised	-	-
	Deferred tax Provision (B)	(5.86)	(5.24)
	Tax Expenses recognised in Statement of Profit and Loss (A+B)	2,453.75	2,911.31
	Effective Tax Rate	28.08%	25.62%

34	Earnings per share	Year ended 31st March, 2023	Year ended 31st March, 2022
(i)	Profit after taxation available to equity shareholders	6,267.69	8,383.90
(ii)	Weighted average number of equity shares used in calculating basic EPS (Numbers)	600.00	598.55
(iii)	Effect of dilutive issue of shares	-	_
(iv)	Weighted average number of equity shares used in calculating Diluted EPS (Numbers)	600.00	598.55
(v)	Basic earnings per share	10.45	14.01
(vi)	Diluted earnings per share	10.45	14.01



Note:

Note- In Previous financial year 2021-22, the holding company has issued bonus shares in the ratio of 2:1 and also sub-divided equity share of face value of Rs. 10/- per share into five equity shares of face value of Rs. 2/- per share. Consequently, the basic and diluted earnings per share have been computed for all the periods presented in the Consolidated Ind AS Financial Statements of the Holding Company on the basis of the new number of equity shares in accordance with Ind AS 33 – Earnings per Share.

(Amount in lakhs unless otherwise stated)

		Year ended	Year ended
35	Fair value measurement hierarchy	31st March, 2023	31st March, 2022
		Carrying Amount	Carrying Amount
	Financial Assets at amortised Cost		
	Trade Receivables	40,265.62	40,408.66
	Other financial asset	421.96	723.42
	Investment	1,182.00	156.00
	Cash & Cash Equivalents	313.93	761.30
	Other Bank Balances	48.27	15.18
	Financial Assets at fair value through OCI		
	Investments	41.41	12.39
	Financial Liabilities at amortised cost		
	Borrowings	41,311.15	33,835.31
	Trade payables	7,609.25	7,935.68
	Other financial liabilities	110.39	1,941.27

Financial risk management

The Group has exposure to the following risks arising from financial instruments:

A) Credit risk

Credit risk is the risk of financial loss to the Group if a customer or counterparty to a financial instrument fails to meet its contractual obligations, and arises principally from the Group's receivables from customers and investments in debt securities. The carrying amount of financial assets represents the maximum credit exposure.

- trade receivables.
- other current financial Assets

a Credit risk management

The Group assesses and manages credit risk based on internal credit rating system, continuously monitoring defaults of customers and other counterparties, identified either individually or by the company, and incorporates this information into its credit risk controls. Internal credit rating is performed for each class of financial instruments with different characteristics. The Group assigns the following credit ratings to each class of financial assets based on the assumptions, inputs and factors specific to the class of financial assets.

A: Low B: Medium C: High

Assets under credit risk

(Amount in lakhs unless otherwise stated)

Description	Year ended 31st March, 2023	Year ended 31st March, 2022
A: Low		
Investments	1,223.40	168.39
Other Financial Assets	421.96	723.42
Cash and cash equivalents	313.93	761.30
Other bank balances	48.27	15.18
Trade receivables	40,265.62	40,408.66

Cash and cash equivalents and other bank balances

Credit risk related to cash and cash equivalents and bank deposits is managed by only accepting highly rated banks and diversifying bank deposits and accounts in different banks.

Trade receivables

The Group closely monitors the credit-worthiness of the debtors through internal systems that are configured to define credit limits of customers, thereby, limiting the credit risk to pre-calculated amounts. The Group assesses increase in credit risk on an ongoing basis for amounts receivable that become past due and default is considered to have occurred when amounts receivable become past due one year.

Other financial assets measured at amortised cost

Other financial assets measured at amortised cost includes loans and advances to employees, security deposits and others. Credit risk related to these other financial assets is managed by monitoring the recoverability of such amounts continuously, while at the same time internal control system in place ensure the amounts are within defined limits.

B) Liquidity risk

Prudent liquidity risk management implies maintaining sufficient cash and marketable securities and the availability of funding through an adequate amount of committed credit facilities to meet obligations when due. Due to the nature of the business, the Group maintains flexibility in funding by maintaining availability under committed facilities. Management monitors rolling forecasts of the Group's liquidity position and cash and cash equivalents on the basis of expected cash flows. The Group takes into account the liquidity of the market in which the group operates.

Maturities of financial liabilities

The tables below analyze the Group's financial liabilities into relevant maturity of the group based on their contractual maturities for all non-derivative financial liabilities.

The amounts disclosed in the table are the contractual undiscounted cash flows. Balances due within 12 months equal their carrying balances as the impact of discounting is not significant.

31-Mar-23	Less than 1 year	1 - 2 Year	2 - 4 Year	4 - 7 Year	Total
Borrowings	41,277.34	19.15	14.67	-	41,311.16
Trade payable	6,319.83	1,318.44	-	-	7,638.27
Other financial liabilities	110.39	-	-	-	110.39
Total	47,707.56	1,337.59	14.67	-	49,059.82



31-Mar-22	Less than 1 year	1 - 2 Year	2 - 4 Year	4 - 7 Year	Total
Borrowings	33,790.98	35.13	9.20	-	33,835.31
Trade payable	7,935.68	-	-	-	7,935.68
Other financial liabilities	1,941.27	-	-	-	1,941.27
Total	43,667.92	35.13	9.20	-	43,712.25

C) Market risk

Market risk is the risk that changes in market prices – such as foreign exchange rates, interest rates and equity prices – will affect the Group's income or the value of its holdings of financial instruments. The objective of market risk management is to manage and control market risk exposures within acceptable parameters, while optimizing the return.

a) Foreign currency risk

The Group is exposed to foreign exchange risk arising from foreign currency transactions, primarily with respect to the US Dollar. Foreign exchange risk arises from recognised assets and liabilities denominated in a currency that is not the functional currency of the Group.

(i) Exposure to currency risk

The Group's exposure to foreign currency risk at the end of the reporting period expressed in INR are as follows.

(Amount in lakhs unless otherwise stated)

Particulars	lı	n foreign currency	ı	In Indian rupees
Financial assets	March 31, 2023	March 31, 2022	March 31, 2023	March 31, 2023
Trade receivables				
USD	187.07	136.36	15,380.87	10,337.59
EURO	0.22	328.97	19.54	27,850.22
EURO	1,043.78	-	23,355.70	-
Total financial assets	1,231.07	465.33	38,756.11	38,187.81
Other financial liabilities				
USD	19.10	20.93	1,570.72	1,586.99
Total financial liabilities	19.10	20.93	1,570.72	1,586.99

(ii) Foreign currency sensitivity

The following tables demonstrate the sensitivity to a reasonably possible change in exchange rates of USD, with all other variables held constant. The impact on the Group's profit before tax is due to changes in the fair value of monetary assets and liabilities including non-designated foreign currency derivatives. Although the derivatives have not been designated in a hedge relationship, they act as an economic hedge and will offset the underlying transactions when they occur. Accordingly, no sensitivity analysis in respect of such loans is given. The Group's exposure to foreign currency changes for all other currencies is not material.

Currency	Change in rate	Effect	on profit before tax
		31-03-2023	31-03-2022
USD	Appreciation in INR by 5%	690.51	437.53
EURO	Appreciation in INR by 5%	0.98	1,392.51
AED	Appreciation in INR by 5%	52.19	-
USD	Depreciation in INR by 5%	(690.51)	(437.53)
EURO	Depreciation in INR by 5%	(0.98)	(1,392.51)
AED	Depreciation in INR by 5%	(52.19)	-

A positive number represents decrease in profits while a negative number represents increase in profits.

b) Interest rate risk

Interest rate risk is the risk that the fair value or future cash flows of a financial instrument will fluctuate because of changes in market interest rates. The Group does not have any non current obligations with floating rate of interest. The Group has floating rate of interest in respect of current borrowings.

Interest rate Sensitivity Analysis

The following table demonstrates the sensitivity to a reasonable possible change in interest rates on that portion of loans and borrowings affected. With all other variables held constant, the Group's profit before taxes is affected through the impact on floating rate borrowings, as follows:

(Amount in lakhs unless otherwise stated)

	`	,
Particulars	Inc/(Dec) in basis points	Effect on profit before taxes
31/03/2023		
Long Term Borrowings	50.00	(0.17)
Long Term Borrowings	(50.00)	0.17
Short Term Borrowings	50.00	(206.39)
Short Term Borrowings	(50.00)	206.39
31/03/2022		
Long Term Borrowings	50.00	(0.22)
Long Term Borrowings	(50.00)	0.22
Short Term Borrowings	50.00	(168.95)
Short Term Borrowings	(50.00)	168.95

36. Capital management

The Group's capital management objectives are:

- to ensure the Group's ability to continue as a going concern.
- to provide an adequate return to shareholders.

The Group monitors capital on the basis of the carrying amount of equity less cash and cash equivalents as presented on the face of balance sheet. Management assesses the Group's capital requirements in order to maintain an efficient overall financing structure while avoiding excessive leverage. This takes into account the subordination levels of the Group's various classes of debt. The Group manages the capital structure and makes adjustments to it in the light of changes in economic conditions and the risk characteristics of the underlying assets. In order to maintain or adjust the capital structure, the Group may adjust the amount of dividends paid to shareholders, return capital to shareholders, issue new shares, or sell assets to reduce debt. The Group's adjusted net debt to equity ratio as at year end were as follows:



Particulars	31-03-2023	31-03-2022
Total borrowings	41,311.15	33,835.31
Less: cash and cash equivalents	313.93	761.30
Net borrowings	40,997.21	33,074.01
Total equity	27,507.55	20,655.20
Adjusted net borrowings to equity ratio	1.49	1.60

37. Events after the reporting period

No event occurred after the reporting period.

38. Note For Continget assets & Liabilities

Contingent Liabilities & Commitments	For the year ended	For the year ended
	31st March, 2023	31st March, 2022
Contingent Liabilities :		-
Claim against the company not acknowledged as debt guarantees	-	-
Corporate Guarantee for subsidiary loan	750.00	750.00
Other money for which the company is contingently liable	-	
Commitments		-
Estimated amount of contracts remaining to be executed on	-	-
capital account and not provided for		
Uncalled liability on shares and other investments party paid	-	-
Other commitments (specify nature)	-	
Total	750.00	750.00

39. RatiosThe Following are analytical ratio for the year ended on March 31st, 2023 and March 31st, 2022.

Particulars	Numerator	Denominator	31st March 2023	31st March, 2022	Variance	Reasons
Current ratio (in times)	Current Assets	Current Liabilities	1.45	1.37	5.83%	Not Significant
Debt Equity Ratio (in times)	Total Debt	Shareholder's Equity	1.50	1.64	-8.32%	Not Significant
Debt Service Coverage Ratio (in times)	Earning available for debt service (1)	Debt Service	0.19	0.24	-20.86%	Not Significant
Inventory Turnover Ratio	Cost of Goods Sold (4)	Average Inventory	4.94	6.67	-26.02%	Ratio decrease due to increase in inventory during the year
Trade receivable Turnover Ratio (in times)	Sales	Average Trade Receivable	3.42	3.45	-1.01%	Not Significant
Trade Payable Turnover Ratio (In times)	Purchases	Average Trade payable	16.13	15.74	2.48%	Not Significant
Net Capital Turnover Ratio (in times)	Net Sales	Average Working Capital (3)	6.96	8.44	-17.61%	Not Significant
Return On Equity (In %)	Net Profit	Average Shareholder Equity	0.26	49.46%	-47.22%	Ratio decrease due to decrease in profit during the year
Net Profit Ratio (in %)	Net Profit	Net Sales	0.05	7.45%	-38.85%	Ratio decrease due to decrease in profit during the year
Return on Capital Employed (in %)	Earning before interest & taxes	Capital Employed (2)	0.37	59.61%	-37.14%	Ratio decrease due to increase in capital employed during the year
Return on Investment	Income generated from invested funds (5)	Average Investment (6)	0.00	4.93%	-93.94%	Ratio decrease due to increase in fair value of investment as per last valuation report.

- (1) Earning available for debt service: Net Profit after Taxes + depreciation + Interest on Term Loan + Other Adjustment like loss on sale of fixed assets+Interest on Working capital limit
- (2) Capital Employed: Tangible Net Worth + Total Debt +Deferred tax liability
- (3) Working Capital: Current Assets Current Liabilities
- (4) Cost of goods sold: Sale Gross Profit
- (5) Income generated from invested funds include interest on fixed deposit and realised/ unrealised gain on Mutual Fund
- (6) Investments include Fixed Deposit



40. Other Statutory Information

- i. The Group do not have any Benami property, where any proceeding has been initiated or pending against the Group for holding any Benami property.
- ii. The Group do not have any transactions with struck off companies under Section 248 of the Companies Act, 2013 or Section 560 of Companies Act, 1956.
- iii. The Group has not traded or invested in Crypto currency or Virtual Currency during the financial year.
- iv. The Group has not advanced or loaned or invested funds to any other person or entity, including foreign entities (Intermediaries) with the understanding that the Intermediary shall:
 - a) directly or indirectly lend or invest in other persons or entities identified in any manner whatsoever by or on behalf of the Group (Ultimate Beneficiaries); or
 - b) provide any guarantee, security or the like to or on behalf of the Ultimate Beneficiaries.
- v. The Group has not received any fund from any person or entity, including foreign entities (Funding Party) with the understanding (whether recorded in writing or otherwise) that the Group shall :
 - a) directly or indirectly lend or invest in other persons or entities identified in any manner whatsoever by or on behalf of the Funding Party (Ultimate Beneficiaries); or
 - b) provide any guarantee, security or the like on behalf of the Ultimate Beneficiaries.
- vi. The Group has not any such transaction which is not recorded in the books of accounts that has been surrendered or disclosed as income during the year in the tax assessments under the Income Tax Act, 1961 (such as, search or survey or any other relevant provisions of the Income Tax Act, 1961.
- vii. The Group has not been declared a wilful defaulter by any bank or financial institution or other lender (as defined under the Companies Act, 2013) or consortium thereof, in accordance with the guidelines on wilful defaulters issued by the Reserve Bank of India.
- viii. Quarterly statements filed with banks are in agreement with books of accounts of holding company and subsidiary company incorporated in India.

41. Related Party Disclosures:

The list of related parties as identified by the management is as under:

Key Managerial Personnel (KMP) Mr. Atul Garg Managing Director

Mr. Hukam Chand Garg Director Smt. Mamta Garg Director

Mr. Rattan Lal Mittal Chief Financial Officer (CFO) Upto

- 28th September 2021

Mr. Balveer Singh
Company Secretary upto Aug. 2022
Mr. Manish Kumar
Company Secretary from Aug. 2022
Mr. Vedant Garg
Chief Financial Officer (CFO) From

- 29th September 2021

Enterprises over which KMP Exercise significant influence

M/s Eros Agro & Farms Pvt. Ltd.

M/s Rohit Buildtech Pvt. Ltd. Hukum Chand Garg HUF

Person related to KMP's Mrs. Jugpati devi Wife of Mr. Hukam Chand Garg

Following transactions were carried out with related parties in the ordinary course of business for the Year ended 31st March 2023 :

(Amount in lakhs unless otherwise stated)

Nature of transaction	· K	over which MP Exercise ant influence	Key	/ Managerial personnel		lative of Key I personnel*
	Year ended 31 March 2023	Year ended 31 March 2022	Year ended 31 March 2023	Year ended 31 March 2022	Year ended 31 March 2023	Year ended 31 March 2022
Unsecured Loans						
- Amount received	287.00	1,057.72	1,341.50	1,448.05	-	-
- Amount repaid	148.00	228.51	550.50	1,870.00	-	-
- Interest accrued	297.94	255.87	336.85	290.15	-	-
Rent paid	56.40	40.05	14.40	8.10	14.40	8.10
Remuneration#	-	-	365.61	319.26	-	36.00
Balance (Payable)/ Receivable as at year end	(4,484.57)	(4,077.43)	(5,488.93)	(4,394.76)	-	-

[#] Remuneration paid to KMP's does not include the provision made for gratuity and leave benefits, as they are determined on an actuarial basis for all the employees together.

42. Disclosure relating to Corporate Social Responsibility (CSR) Expenditure

(Amount in	n lakns unless of	nerwise stated)
Particulars	For the year ended March 31, 2023	For the year ended March 31, 2022
(i) Gross amount required to be spent by the Group during the year	145.63	81.09
	145.63	81.09
(ii) Amount spent during the year ending on March 31, 2023:		
Construction / acquisition of any asset		
 Construction of Medical Institute's Building through Indraprastha Global Education and Research Foundation 	-	-
2. On purposes other than (1) above		
 Upliftment of farmers through Sansthanam Abhay Daanam 	136.00	-
 Promoting Health Care through Sansthanam Abhay Daanam 	-	51.00
 Promoting Skill Development Centre through Shri Madhav Sewa Nayas 	-	31.00
 Promoting education of poor children through Vidyapeeth Education Trust 	5.70	
 Construction of School through Round Table India Trust 	5.00	-
iii) Short fall at the end of the year	-	-
(iv) Details of related party transactions, e.g., contribution to a trust controlled by the group in relation to CSR expenditure as per Ind AS 24, Related Party Disclosures	-	-
(iii) Amount spent during the year ending on March 31, 2021:	-	-
Construction / acquisition of any asset	-	-
2. On purposes other than (1) above	-	-
 Promoting Health Care through Nitya Foundation & Indra Prastha Global 	-	-
(v) Where a provision is made with respect to a liability incurred by entering into a contractual obligation, the movements in the provision during the year shall be shown separately	-	-



43. Interest in other entities

Disclosure As Per Ind As 112 "disclosure of Interest In other Entities"

a) Subsidiaries

The group's subsidiaries as at march, 2023 are set out as below. Unless otherwise stated, they have share capital consisting solely of equity shares that are held directly by group. The country of incorporation or registration is also their principal place of business and effective ownership is set out below:

S.no.	Name of Entity	Country of Incorporation	Principal Activities	Owen	Effective ership(%)		ontrolling iterest (%)
				2023	2022	2023	2022
	Subsidiary of GRM Overseas Limited						
1.	GRM International Holding Ltd.	U.K.	Distribution of Rice	100.00%	100.00%	-	-
2.	GRM Foodkraft Pvt.Ltd.	India	Distribution of Rice	94.70%	86.96%	5.30%	13.04%
	Subsidiary of GRM International Holdings Limited						
1.	GRM Fine Foods Inc.	U.S.A	Distribution of Rice	100.00%	100.00%	-	-

NON CONTROLLING INTEREST

Set out below is summarised financial information for subsidiary that has non-controlling interest. The amounts disclosed for each subsidiary are before inter-company eliminations

Particulars	GRM nternational Holdings Ltd. UK	Holdings Ltd. UK	GRM Foodkraft Private Limited	rivate Limited	GRM Fine Foods Inc. USA	ds Inc. USA
	As at 31st March, 2023	As at 31st March, 2022	As at 31st March, 2023	As at 31st March, 2022	As at 31st March, 2023	As at 31st March, 2022
Current Assets	451.88	1,054.97	2,986.82	2,344.33	7.99	7.37
Current Liabilities	1,185.20	1,672.16	1,280.26	1,643.54	13.50	12.45
Net Current Assets/Liabilities	(733.33)	(617.19)	1,706.56	700.79	(5.51)	(5.08)
Non-Current assets	48.34	56.02	1,232.13	197.55	•	1
Non-Current Liabilities	•	•	106.34	1.15	•	1
Net Non-Current Assets/Liabilities	48.34	56.02	1,125.79	196.40	•	1
Net Assets	(684.99)	(561.17)	2,832.35	897.19	(5.51)	(5.08)
Accumulated NCI	•	•	107.93	89.39	•	1
Summarised statement of profit and loss for the year ended	of profit and loss for	the year ended			(Amount in lakhs unless otherwise stated)	ss otherwise stated)
Particulars	GRM nternational Holdings Ltd. UK	Holdings Ltd. UK	GRM Foodkraft Private Limited	rivate Limited	GRM Fine Foods Inc. USA	ds Inc. USA
	As at 31st March, 2023	As at 31st March, 2022	As at 31st March, 2023	As at 31st March, 2022	As at 31st March, 2023	As at 31st March, 2022
Total income	687.80	2,311.33	26,491.26	18,938.09	1	
Profit/(loss) for the year	(103.54)	(18.08)	1,011.76	524.48		
Other comprehensive income/ (expense)	(20.28)	4.53	923.40	•	(0.43)	(0.15)
Total comprehensive income/ (expense)	(123.83)	(13.55)	1,935.16	524.48	(0.43)	(0.15)
Profit/(loss) allocated to NCI	•	•	18.54	68.41	•	1
Summarised cash flows for the year ended	for the year ended			')	(Amount in lakhs unless otherwise stated)	ss otherwise stated)
Particulars	GRM nternational Holdings Ltd	Holdings Ltd. UK	GRM Foodkraft Private Limited	rivate Limited	GRM Fine Foods Inc. USA	ds Inc. USA
	As at 31st March, 2023	As at 31st March, 2022	As at 31st March, 2023	As at 31st March, 2022	As at 31st March, 2023	As at 31st March, 2022
Cash flows from/(used in) operating Activities	(210.28)	95.35	122.80	(566.15)	0.65	0.23
Cash flows from/(used in) investing activities	•	•	(11.72)	(163.62)		1
Cash flows from/(used in) financing activities	(0.53)	(0.68)	(114.14)	759.92		1
Net increase/ (decrease) in cash and cash equivalents	(210.80)	94.67	(3.05)	30.15	0.65	0.23



44. Additional information, as required under schedule III of Companies Act, 2013 of entities consolidated as Subsidiary as at 31st March, 2023:

				,		1110011111	ל אווספווי וון ופועוס פוווספס פווס אוסס פיניס	יווסס סימיסמ)
c	Net Assets, i.e., total assets minus total liabilities	otal assets bilities	Share in Profit & Loss	ž Loss	Share in Other Comprehensive Income	ner Income	Share in Total Comprehensive Income	ital Income
S. Name of Entity No.	As a % of Consolidated Net Assets	Amount	As a % of Consolidated Profit or Loss	Amount	As a % of Consolidated OCI	Amount	As a % of Total Comprehensive Income	Amount
Parent								
1 GRM Overseas Limited	92.73%	25,508.46	85.21%	5,356.43	0.21%	1.91	74.52%	5,358.34
Subsidiaries								
1 GRM International Holdings Limited	-2.49%	(684.99)	-1.65%	(103.54)	-2.24%	(20.28)	-1.72%	(123.83)
2 GRM Fine Foods Inc.	-0.02%	(5.51)	0.00%		-0.05%	(0.43)	-0.01%	(0.43)
3 GRM Foodkraft Pvt Ltd	10.30%	2,832.35	16.09%	1,011.76	102.08%	923.40	26.91%	1,935.16
Non controlling interest	0.39%	107.93	0.29%	18.54	0.00%		0.26%	18.54
Adjustment on consolidation	-0.91%	(250.69)	0.05%	3.04	0.00%	(00:00)	0.04%	3.04
Total	100%	27,507.55	400%	6,286.23	100%	904.60	100%	7,190.83

Additional information, as required under schedule III of Companies Act, 2013 of entities consolidated as Subsidiary as at 31st March, 2022:

c	Net Assets, i.e., total assets minutotal liabilities	al assets minus llities	Share in Profit & Loss	it & Loss	Share in Other Comprehensive Income	Other ive Income	Share in Total Comprehensive Income	ו Total ive Income
No. Name of Entity	As a % of Consolidated Net Assets	Amount	As a % of Consolidated Profit or Loss	Amount	As a % of Consolidated OCI	Amount	As a % of Total Comprehensive Income	Amount
Parent								
1 GRM Overseas Limited	98.86%	20,420.11	93.27%	7,883.62	46.73%	3.84	93.23%	7,887.46
Subsidiaries								
1 GRM International Holdings Limited	-2.72%	(561.17)	-0.21%	(18.08)	55.12%	4.53	3 -0.16%	(13.55)
2 GRM Fine Foods Inc.	-0.02%	(5.08)	%00.0	ı	-1.83%	(0.15)	0.00%	(0.15)
3 GRM Foodkraft Pvt Ltd	4.34%	897.19	6.21%	524.48	%00.0	•	- 6.20%	524.48
Non controlling interest	0.43%	89.39	0.81%	68.41	%00.0	'	- 0.81%	68.41
Adjustment on consolidation	%06:0-	(185.24)	%20.0-	(6.12)	-0.02%	(0.00)	%20.0- ((6.12)
Total	100%	20,655.20	100%	8,452.31	100%	8.22	100%	8.460.53

- **45.** The previous year figures have been regrouped/ reclassified, wherever necessary to conform to the current year presentation.
- **46.** The Group is predominantly engaged in the single business segment of food sector.
- 47. Approval of Financial Statements.

The financial statements were approved by the board of directors of the holding company on 24th May, 2023.

As per our report of even date For and on behalf of the board of Directors

For Vinod Kumar & Associates

Chartered AccountantsSd/-Sd/-Firm Registration No. 002304NMamta GargAtul GargDirectorManaging Director

DIN: 05110727 DIN: 02380612

Sd/-

CA Mukesh Dadhich

PartnerSd/-Sd/-Membership No. 511741Vedant GargManish KumarPlace: New DelhiChief Financial OffierCompany Secretary

Date: 24th May, 2022 CGXPG3398E M. No. F7990



GRM OVERSEAS LIMITED

CIN: L71899DL1995PLC064007

Regd. Office: 128, First Floor, Shiva Market,

Pitampura, Delhi - 110034. Website: www.grmrice.com

Email: Investor.relations@grmrice.com Phone: 011-47330330

NOTICE

NOTICE is hereby given that the 29th Annual General Meeting ("AGM") of the Members of GRM Overseas Limited (the "Company") will be held on Tuesday, September 26, 2023 at 12:30 P.M through Video Conferencing ("VC")/Other Audio Visual Means ("OAVM") to transact the following business:

ORDINARY BUSINESS:

1. (A) Adoption of the Audited Standalone Financial Statements as at 31st March, 2023

To receive, consider and adopt the Audited Standalone Financial Statements for the financial ended 31st March, 2023, together with Reports of Auditors and Directors thereon.

(B) Adoption of the Consolidated Audited Financial Statements as at 31st March, 2023

To receive, consider and adopt the Consolidated Audited Financial Statement for the financial ended 31st March, 2023, together with Reports of Auditors thereon.

2. To Confirm the Payment of Interim Dividend

To confirm the payment of interim dividend on equity shares for the year ended March 31, 2023

3. Re-appointment of Retiring Director

To consider appointment of a Director in place of Mr. Hukam Chand Garg (DIN: 00673276) who retires by rotation and being eligible, offers himself for reappointment."

4. To Appoint Statutory Auditors and to fix their remuneration and in this regard, to consider and if thought fit, to pass the following resolution as an Ordinary Resolution:

To appoint Statutory Auditors and fix their remuneration and in this regard to consider and if

thought fit, to pass, with or without modification(s), the following resolution as an Ordinary Resolution:

"RESOLVED THAT pursuant to the provisions of Section 139, 142 and other applicable provisions, if any, of the Companies Act, 2013, read with the Companies (Audit and Auditors) Rules, 2014, (including any statutory modification(s) or reenactment(s) thereof for the time being in force),M/s. Mehra Goel & Co, Chartered Accountants (FRN-000517N), be and is hereby appointed as Statutory Auditors of the Company, to hold office from the conclusion of this Annual General Meeting until the conclusion of the 34th Annual General Meeting of the Company, at such remuneration etc., as may be mutually agreed between the Board of Directors of the Company and the Auditors"

SPECIAL BUSINESS:

5. To Approve Re-appointment of Mr. Atul Garg (DIN: 02380612) as Managing Director of the Company

To consider and, if thought fit, to pass the following resolution as an Ordinary Resolution:

"RESOLVED THAT pursuant to the provisions of Section 196, 197, 198, 203, Schedule V and other applicable provisions, if any, of the Companies Act, 2013 and Companies (Appointment and Remuneration of Managerial Personnel) Rules, 2014 and any other rules made thereunder and applicable provisions, if any, of SEBI (Listing Obligations and Disclosure Requirements) Regulations, 2015 or any other law applicable to the Company for time being in force (including any amendment(s), statutory modification(s) or re-enactment(s) thereof for the time being in force and in accordance with relevant provisions of the Articles of Association of the Company, and upon recommendations of Nomination and Remuneration Committee and Board of Directors of the Company (hereinafter referred to as the 'Board') the consent of the Members be and is hereby accorded for re-appointment of Mr. Atul Garg (DIN: 02380612) as Managing Director of the Company for a further period of five (5) years with effect from 28th May, 2024 on such terms and conditions and at such remuneration, as detailed in the explanatory statement attached hereto.

"RESOLVED FURTHER THAT the Board of Directors of the Company be and is hereby authorised to do all acts and take all such steps as may be necessary, proper or expedient to give effect to this resolution."

6.To Approve Re-appointment of Mrs. Mamta Garg (DIN: 05110727) as Executive Director of the Company.

To consider and if thought fit, to pass with or without modification(s), the following resolution as a Special Resolution:

"RESOLVED THAT pursuant to the provisions of Sections 196, 197 and other applicable provisions of the Companies Act, 2013, rules, circulars, orders and notifications issued thereunder (including any statutory modification(s) or re-enactment thereof for the time being in force), read with Schedule V of the Companies Act, 2013, approval of the members of the Company be and is hereby accorded to the reappointment of Mrs. Mamta Garg (DIN: 05110727) as a Executive Director of the Company for a period of 5 (five) years with effect from 25th August, 2023 on the terms and conditions and at such remuneration, as detailed in the explanatory statement attached hereto.

"RESOLVED FURTHER THAT the Board of Directors of the Company be and is hereby authorised to do all acts and take all such steps as may be necessary, proper or expedient to give effect to this resolution."

7. To Re-Appoint Mr. Raj Kumar Garg (DIN: 08213680) as Independent Director of the Company

To consider and if thought fit, to pass with or without modification(s), the following resolution as a Special Resolution:

"RESOLVED THAT pursuant to the provisions of Sections 149, 152 and other applicable provisions of the Companies Act, 2013 ("the Act") read with the Rules made thereunder and applicable provisions of the SEBI (Listing Obligations and Disclosure Requirements) Regulations, 2015, ("the LODR Regulations") [including any statutory modification(s) or re-enactment(s) thereof, for the time being in force], and Articles of Association of the Company, approval and recommendation of the Nomination

and Remuneration Committee, and that of the Board, Mr. Raj Kumar Garg (DIN: 08213680), who holds office as an independent director up to 28th September, 2023 be and is hereby reappointed as an independent director, not liable to retire by rotation, for a second term of 5 (five) years with effect from 29th September, 2023 up to 28th September, 2028.

"RESOLVED FURTHER THAT the Board of Directors of the Company be and is hereby authorised to do all acts and take all such steps as may be necessary, proper or expedient to give effect to this resolution."

Place: Panipat Date: 22.08.2023

By Order of the Board of Directors GRM Overseas Limited

Sd/-Atul Garg Chairman & Managing Director DIN: 02380612

Registered Office:

T (+91) 011-47330330 E investor.relations@grmrice.com CIN L74899DL1995PLC064007 W www.grmrice.com



NOTES:

- 1. The Government of India, Ministry of Corporate Affairs has allowed conducting Annual General Meeting through Video Conferencing (VC) or OtherAudio Visual Means (OAVM) and dispended the personal presence of the members at the meeting. Accordingly, the Ministry of Corporate Affairs issued Circular No. 14/2020 dated 8th April, 2020, Circular No. 17/2020 dated 13th April, 2020 and Circular No. 20/2020 dated 5th May, 2020 and Circular No. 02/2021 dated 13th January, 2021 and Circular No. 21/2021 dated December 14, 2021, 02/2022 dated 5th May 2022 and 10/2022 dated December 28, 2022 ("MCA Circulars") and Circular No. SEBI/ HO/CFD/CMD2/CIR/P/2021/11 dated January 15, 2021 and Circular No. SEBI/ HO/DDHS/P/ CIR/2022/0063 dated 13th May, 2022 and SEBI/HO/CRD/PoD-2/P/CIR/2023/4 dated 5th January, 2023 issued by the Securities Exchange Board of India ("SEBI Circular") prescribing the procedure and manner of conducting the Annual General Meeting through VC/OVAM. In terms of the said circulars, the 29th Annual General Meeting ("AGM") of the Members will be held through VC/OAVM. Hence, Members can attend and participate in the AGM through VC/OAVM only.
- The Explanatory Statement pursuant to Section 102 of the Companies Act, 2013 ("the Act") with respect to the Special Business under Item Nos.05 to 07 as set out in the Notice is annexed hereto.
- 3. Pursuant to the provisions of the Act, a member entitled to attend and vote at the AGM is entitled to appoint a proxy to attend and vote on his/ her behalf and the proxy need not be a Member of the Company. In terms of MCA Circulars, since physical attendance of Members has been dispensed with, there is no requirement of appointment of proxies. Accordingly, the facility for appointment of proxies by the Members under Section 105 of the Act, will not be available for the AGM and, hence, the Proxy Form and Attendance Slip are not annexed to this Notice.
- 4. The Board of Directors has appointed Mr. Devesh Arora, Practicing Company Secretary

- (M. NO. 49034, CP No. 17860) as the Scrutinizer to scrutinize the voting and remote e-voting process in a fair and transparent manner.
- 5. Corporate/Institutional members (i.e. other than individuals, HUF, NRI, etc) are required to send scanned copy of its Board or governing body resolution/authorization etc., authorizing its representative to attend AGM on its behalf and to vote through remote e-voting. The said Resolution/Authorization be sent to the Scrutinizer by email through its registered email address to daa.office1@gmail.com with a copy marked to evoting@nsdl.co.in.
- In case of joint holders attending the Meeting, only such joint holder who is higher in the order of names will be entitled to vote.
- 7. Pursuant to the provisions of Section 108 of the Companies Act, 2013 read with Rule 20 of the Companies (Management and Administration) Rules, 2014 (as amended) and Regulation 44 of SEBI (Listing Obligations & Disclosure Requirements) Regulations 2015 (as amended), and MCA and SEBI Circulars, the Company is providing facility of remote e-voting to its Members in respect of the business to be transacted at the AGM. For this purpose, the Company has entered into an agreement with National Securities Depository Limited (NSDL) for facilitating voting through electronic means, as the authorized agency. The facility of casting votes by a member using remote e-voting system as well as venue voting on the date of the AGM will be provided by NSDL.
- 8. For ease of conduct, members who would like to ask questions/express their views on the items of the business to be transacted at the meeting can send in their questions/ comments in advance mentioning their name, demat account number/ folio number, email id, mobile number at Investor.relations@grmrice. com. The same will be replied by the Company suitably. Those Members who have registered themselves as a speaker will only be allowed to express their views/ask questions during the AGM. The Company reserves the right to restrict the number of speakers depending on the availability of time for the AGM.

- 9. The Registers of Members and Share Transfer Books of the Company will remain closed from Wednesday, September 20, 2023 to Tuesday, September 26, 2023 (both days inclusive) for the purpose of annual closure of books.
- 10. In compliance with the aforesaid MCA and SEBI Circulars, the Notice of the AGM along with the Annual Report 2022-23 is being sent only through electronic mode to those Members whose email addresses are registered with the Company/ Depositories. Members may note that the Notice calling AGM along with the explanatory statement and Annual Report 2022-23 are available on the website of the Company at www. grmrice.com and on the website of the Stock Exchange i.e. BSE Limited at www.bseindia. com, NSE website www.nseindia.com and on the website of National Securities Depository Limited (NSDL) i.e. www.evoting.nsdl.com (the Authorised agency for providing voting through electronic means). The Company's web-link on the above will also be provided in advertisement being published in Financial Express (English edition) and Jansatta (Hindi edition).
- 11. As per Regulation 40 of SEBI (Listing Obligations and Disclosure Requirements) Regulations, 2015, as amended, securities of listed companies can be transferred only in dematerialized form with effect from 1st April, 2019, except in case of request received for transmission or transposition of securities. In view of this and to eliminate all risks associated with physical shares and for ease of portfolio management, members holding shares in physical form are requested to consider converting their holdings to dematerialized form. Members can contact the Company Secretary or Mas Services Limited, Company's Registrar and Share Transfer Agents ("RTA") (Tel. No. 011 26387281/82/83) for assistance in this regard.
- 12. Members who have not yet registered their e-mail addresses are requested to register the same with their Depository Participants ("DP") in case the shares are held by them in electronic form and with the Company/RTA in case the shares are held by them in physical form.

- 13. Members are requested to intimate changes, if any, pertaining to their name, postal address, e-mail address, telephone / mobile numbers, Permanent Account Number (PAN), mandates, nominations, power of attorney, etc., to their DPs if the shares are held by them in electronic form and to the Company/RTA if the shares are held by them in physical form.
- 14. For receiving all future correspondence (including Annual Report) from the Company electronically—

In case you have not registered your email ID with the Company/ Depositary, please follow below instructions to register your email ID for obtaining Annual Report for FY 2022-2023 and login details for e-voting.

Physical Send a signed request letter to
Holding Registrar and Transfer Agents of the
Company, MAS Services Limited at
info@masserv.com providing Folio
Number, Name of the Shareholder,
scanned copy of the Share Certificate
(Front and Back), PAN (Self attested
scanned copy of PAN Card), AADHAR

(Self attested scanned copy of Aadhar Card) with subject line (Register E-mail ID Folio No (Mention Folio No) of GRM Overseas Limited.

Demat Please contact your Depositary
Holding Participant (DP) and register your
email address as per the process
advised by DP.

15. In compliance with the aforesaid MCA Circulars and SEBI Circulars, Notice of the AGM along with the Annual Report 2022-23 is being sent by electronic mode to those Members whose e-mail addresses are registered with the Company / Depositories. Further, those members who have not registered their e-mail addresses and mobile nos. and in consequence could not be served the Notice of the AGM and Annual Report may temporarily get themselves registered with RTA by emailing for obtaining the same. Members are requested to support our commitment to environmental protection by choosing to receive the Company's communications through e-mail going forward.



- 16. In case a person has become a member of the Company after dispatch of the AGM Notice, but on or before the cut-off date for e-voting i.e. Tuesday, September 19, 2023, such person may obtain the User ID and Password from RTA by e-mail request on info@masserv.com.
- 17. With a view to helping us serve the members better, members who hold shares in identical names and in the same order of names in more than one folio are requested to write to the Company to consolidate their holdings in one folio.
- 18. In terms of Section 72 of the Companies Act, 2013 and the applicable provisions, the shareholders of the Company may nominate a person in whose name the shares held by him/ them shall vest in the event of his/their death. Shareholders desirous of availing this facility may submit the requisite nomination form.
- 19. Shareholders of the Company are informed that pursuant to the provisions of the Act and the relevant rules the amount of dividend which remains unpaid/unclaimed for a period of 7 years is transferred to the 'Investor Education & Protection Fund (IEPF)' constituted by the Central Govt. Accordingly the amount of dividend which remained unpaid/unclaimed for a period of 7 years for the year 2013-14 has already been transferred to IEPF. Shareholders who have not encashed their dividend warrant(s), for the years 2014-15 to 2022- 23 are requested to make claim with the Registrar & Share Transfer Agent of the Company immediately.

Further, pursuant to the provisions of Section 124(6) of the Act read with the relevant Rules made thereunder, shares on which dividend has not been paid or claimed for seven (7) consecutive years or more shall be transferred to the IEPF as notified by the Ministry of Corporate Affairs.

In accordance with the IEPF Rules, the Company has sent notices to all the Shareholders whose shares are due for transfer to the IEPF and has also published the details thereof in notices published in newspapers.

- The Members whose dividend/shares are transferred to the IEPF may claim the dividend/shares by making an application to the IEPF by following the procedure as detailed in the IEPF Rules and as enumerated on the website of IEPF at http://www.iepf.gov.in/IEPF/ refund.html.
- 20. In terms of SEBI Circular dated 09/12/2020, the depository shall send SMS/email alerts regarding the details of the upcoming AGM to the dematholders at least 2 days prior to the date of commencement of e-voting. Hence members are requested to update the mobile no./email ID with their respective depository participants.
- 21. SEBI has mandated the submission of Permanent Account Number (PAN) by every participant in securities market. Members holding shares in electronic form are, therefore, requested to submit their PAN to their Depository Participants with whom they are maintaining their demat account. Members holding shares in physical form can submit their PAN to the Company/Registrar.
- 22. The documents referred to in the proposed resolutions are available for inspection at its Registered Office of the Company during normal business hours on any working day except Saturdays, up to the date of meeting.
- 23. Instructions for e-voting and joining the AGM are as follows:

In terms of the provisions of section 108 of the Act, read with rule 20 of the Companies (Management and Administration) Rules, 2014, as amended (hereinafter called 'the Rules' for the purpose of this section of the Notice) and regulation 44 of the SEBI Listing Regulations, the Company is providing facility of remote e-voting to exercise votes on the items of business given in the Notice 29th Annual General Meeting (AGM) through electronic voting system, to members holding shares as on Tuesday, September 19, 2023 (end of day), being the cut-off date fixed for determining voting rights of members, entitled to participate in the remote e-voting process, through the e-voting platform provided by NSDL or to vote at the e-AGM.

THE INSTRUCTIONS FOR MEMBERS FOR REMOTE E-VOTING AND JOINING GENERAL MEETING ARE AS UNDER:-

The remote e-voting period begins on 23rd September 2023 at 09:00 A.M. and ends on 25th September, 2023 at 05:00 P.M. The remote e-voting module shall be disabled by NSDL for voting thereafter. The Members, whose names appear in the Register of Members / Beneficial Owners as on the record date (cut-off date) i.e. September 19, 2023, may cast their vote electronically. The voting right of shareholders shall be in proportion to their share in the paid-up equity share capital of the Company as on the cut-off date, being September 19, 2023.

How do I vote electronically using NSDL e-Voting system?

The way to vote electronically on NSDL e-Voting system consists of "Two Steps" which are mentioned below:

Step 1: Access to NSDL e-Voting system

A) Login method for e-Voting and joining virtual meeting for Individual shareholders holding securities in demat mode

In terms of SEBI circular dated December 9, 2020 on e-Voting facility provided by Listed Companies, Individual shareholders holding securities in demat mode are allowed to vote through their demat account maintained with Depositories and Depository Participants. Shareholders are advised to update their mobile number and email Id in their demat accounts in order to access e-Voting facility.

Login method for Individual shareholders holding securities in demat mode is given below:

Type of shareholders Login Method

Individual
Shareholders holding
securities in demat
mode with NSDL.

- 1. If you are already registered for NSDL IDeAS facility, please visit the e-Services website of NSDL. Open web browser by typing the following URL: https://eservices.nsdl.com/either on a Personal Computer or on a mobile. Once the home page of e-Services is launched, click on the "Beneficial Owner" icon under "Login" which is available under "IDeAS" section. A new screen will open. You will have to enter your User ID and Password. After successful authentication, you will be able to see e-Voting services. Click on "Access to e-Voting" under e-Voting services and you will be able to see e-Voting page. Click on options available against company name or e-Voting service provider NSDL and you will be re-directed to NSDL e-Voting website for casting your vote during the remote e-Voting period or joining virtual meeting & voting during the meeting.
- 2. If the user is not registered for IDeAS e-Services, option to register is available at https://eservices.nsdl.com. Select "Register Online for IDeAS" Portal or click at https://eservices.nsdl.com/SecureWeb/IdeasDirectReg.jsp
- 3. Visit the e-Voting website of NSDL. Open web browser by typing the following URL: https://www.evoting.nsdl.com/ either on a Personal Computer or on a mobile. Once the home page of e-Voting system is launched, click on the icon "Login" which is available under 'Shareholder/Member' section. A new screen will open. You will have to enter your User ID (i.e. your sixteen digit demat account number held with NSDL), Password/OTP and a Verification Code as shown on the screen. After successful authentication, you will be redirected to NSDL Depository site wherein you can see e-Voting page. Click on options available against company name or e-Voting service provider NSDL and you will be redirected to e-Voting website of NSDL for casting your vote during the remote e-Voting period or joining virtual meeting & voting during the meeting.



Individual
Shareholders holding
securities in demat
mode with CDSL

- 1. Existing users who have opted for Easi / Easiest, they can login through their user id and password. Option will be made available to reach e-Voting page without any further authentication. The URL for users to login to Easi / Easiest are https://web. cdslindia.com/myeasi/home/loginor www.cdslindia.com and click on New System Myeasi.
- 2. After successful login of Easi/Easiest the user will be also able to see the E Voting Menu. The Menu will have links of e-Voting service provider i.e. NSDL. Click on **NSDL** to cast your vote.
- 3. If the user is not registered for Easi/Easiest, option to register is available at https:// web.cdslindia.com/myeasi/Registration/EasiRegistration
- 4. Alternatively, the user can directly access e-Voting page by providing demat Account Number and PAN No. from a link in www.cdslindia.com home page. The system will authenticate the user by sending OTP on registered Mobile & Email as recorded in the demat Account. After successful authentication, user will be provided links for the respective ESP i.e. **NSDL** where the e-Voting is in progress.

(holding securities in demat mode) login through their

Individual Shareholders You can also login using the login credentials of your demat account through your Depository Participant registered with NSDL/CDSL for e-Voting facility. Once login, you will be able to see e-Voting option. Once you click on e-Voting option, you will be redirected to NSDL/CDSL Depository site after successful authentication, wherein depository participants you can see e-Voting feature. Click on options available against company name or e-Voting service provider-NSDL and you will be redirected to e-Voting website of NSDL for casting your vote during the remote e-Voting period or joining virtual meeting & voting during the meeting.

Important note: Members who are unable to retrieve User ID/ Password are advised to use Forget User ID and Forget Password option available at abovementioned website.

Helpdesk for Individual Shareholders holding securities in demat mode for any technical issues related to login through Depository i.e. NSDL and CDSL.

Login type	Helpdesk details
Individual	Members facing any technical issue in login can contact NSDL helpdesk by sending a
Shareholders holding securities in demat mode with NSDL	request at evoting@nsdl.co.in or call at toll free no.: 1800 1020 990 and 1800 22 44 30
Individual	Members facing any technical issue in login can contact CDSL helpdesk by sending
Shareholders holding securities in demat mode with CDSL	a request at helpdesk.evoting@cdslindia.com or contact at 022- 23058738 or 022-23058542-43

B) Login Method for shareholders other than Individual shareholders holding securities in demat mode and shareholders holding securities in physical mode.

How to Log-in to NSDL e-Voting website?

- Visit the e-Voting website of NSDL. Open web browser by typing the following URL: https://www.evoting. 1. nsdl.com/ either on a Personal Computer or on a mobile.
- 2. Once the home page of e-Voting system is launched, click on the icon "Login" which is available under 'Shareholder/Member' section.

3. A new screen will open. You will have to enter your User ID, your Password/OTP and a Verification Code as shown on the screen.

Alternatively, if you are registered for NSDL eservices i.e. IDEAS, you can log-in at https://eservices.nsdl. com/ with your existing IDEAS login. Once you log-in to NSDL eservices after using your log-in credentials, click on e-Voting and you can proceed to Step 2 i.e. Cast your vote electronically.

4. Your User ID details are given below:

Manner of holding shares i.e.	Your User ID is:
Demat (NSDL or CDSL) or Physica	l
a) For Members who hold shares in	8 Character DP ID followed by 8 Digit Client ID
demat account with NSDL.	For example if your DP ID is IN300*** and Client ID is 12*****
	then your user ID is IN300***12******.
b) For Members who hold shares in	16 Digit Beneficiary ID
demat account with CDSL.	For example if your Beneficiary ID is 12******* then your user
	ID is 12*********
c) For Members holding shares in	EVEN Number followed by Folio Number registered with the company
Physical Form.	For example if folio number is 001*** and EVEN is 101456 then user
	ID is 101456001***

- 5. Password details for shareholders other than Individual shareholders are given below:
 - a) If you are already registered for e-Voting, then you can user your existing password to login and cast your vote.
 - b) If you are using NSDL e-Voting system for the first time, you will need to retrieve the 'initial password' which was communicated to you. Once you retrieve your 'initial password', you need to enter the 'initial password' and the system will force you to change your password.
 - c) How to retrieve your 'initial password'?
 - (i) If your email ID is registered in your demat account or with the company, your 'initial password' is communicated to you on your email ID. Trace the email sent to you from NSDL from your mailbox. Open the email and open the attachment i.e. a .pdf file. Open the .pdf file. The password to open the .pdf file is your 8 digit client ID for NSDL account, last 8 digits of client ID for CDSL account or folio number for shares held in physical form. The .pdf file contains your 'User ID' and your 'initial password'.
 - (ii) If your email ID is not registered, please follow steps mentioned below in **process for those** shareholders whose email ids are not registered
- 6. If you are unable to retrieve or have not received the "Initial password" or have forgotten your password:
 - a) Click on "Forgot User Details/Password?" (If you are holding shares in your demat account with NSDL or CDSL) option available on www.evoting.nsdl.com.
 - b) **Physical User Reset Password?**" (If you are holding shares in physical mode) option available on www.evoting.nsdl.com.
 - c) If you are still unable to get the password by aforesaid two options, you can send a request at evoting@nsdl.co.in mentioning your demat account number/folio number, your PAN, your name and your registered address etc.
 - d) Members can also use the OTP (One Time Password) based login for casting the votes on the e-Voting system of NSDL.



- 7. After entering your password, tick on Agree to "Terms and Conditions" by selecting on the check box.
- 8. Now, you will have to click on "Login" button.
- 9. After you click on the "Login" button, Home page of e-Voting will open.

Step 2: Cast your vote electronically and join General Meeting on NSDL e-Voting system.

How to cast your vote electronically and join General Meeting on NSDL e-Voting system?

- 1. After successful login at Step 1, you will be able to see all the companies "EVEN" in which you are holding shares and whose voting cycle and General Meeting is in active status.
- 2. Select "EVEN" of company for which you wish to cast your vote during the remote e-Voting period and casting your vote during the General Meeting. For joining virtual meeting, you need to click on "VC/OAVM" link placed under "Join General Meeting".
- 3. Now you are ready for e-Voting as the Voting page opens.
- 4. Cast your vote by selecting appropriate options i.e. assent or dissent, verify/modify the number of shares for which you wish to cast your vote and click on "Submit" and also "Confirm" when prompted.
- 5. Upon confirmation, the message "Vote cast successfully" will be displayed.
- 6. You can also take the printout of the votes cast by you by clicking on the print option on the confirmation page.
- 7. Once you confirm your vote on the resolution, you will not be allowed to modify your vote.

General Guidelines for shareholders

- 1. Institutional shareholders (i.e. other than individuals, HUF, NRI etc.) are required to send scanned copy (PDF/JPG Format) of the relevant Board Resolution/ Authority letter etc. with attested specimen signature of the duly authorized signatory(ies) who are authorized to vote, to the Scrutinizer by e-mail to daa.office1@ gmail.com with a copy marked to evoting@nsdl.co.in.
- 2. It is strongly recommended not to share your password with any other person and take utmost care to keep your password confidential. Login to the e-voting website will be disabled upon five unsuccessful attempts to key in the correct password. In such an event, you will need to go through the "Forgot User Details/ Password?" or "Physical User Reset Password?" option available on www.evoting.nsdl.com to reset the password.
- 3. In case of any queries, you may refer the Frequently Asked Questions (FAQs) for Shareholders and e-voting user manual for Shareholders available at the download section of www.evoting.nsdl.com or call on toll free no.: 1800 1020 990 and 1800 22 44 30 or send a request at evoting@nsdl.co.in to our RTA at info@masserv.com

Process for those shareholders whose email ids are not registered with the depositories for procuring user id and password and registration of e mail ids for e-voting for the resolutions set out in this notice:

- In case shares are held in physical mode please send signed request with Folio No., Name of shareholder, scanned copy of any one share certificate (front and back), PAN (self attested scanned copy of PAN card), AADHAR (self attested scanned copy of Aadhar Card) by email to info@masserv.com.
- In case shares are held in demat mode, please update your email id with your depository. If you are an Individual shareholders holding securities in demat mode, you are requested to refer to the login method explained at step 1 (A) i.e. Login method for e-Voting and joining virtual meeting for Individual shareholders holding securities in demat mode.

- 3. Alternatively shareholder/members may send a request to evoting@nsdl.co.in for procuring user id and password for e-voting by providing above mentioned documents.
- 4. In terms of SEBI circular dated December 9, 2020 on e-Voting facility provided by Listed Companies. Individual shareholders holding securities in demat mode are allowed to vote through their demat account maintained with Depositories and Depository Participants. Shareholders are required to update their mobile number and email ID correctly in their demat account in order to access e-Voting facility.

THE INSTRUCTIONS FOR MEMBERS FOR e-VOTING ON THE DAY OF THE AGM ARE AS UNDER:-

- 1. The procedure for e-Voting on the day of the AGM is same as the instructions mentioned above for remote e-voting.
- 2. Only those Members/ shareholders, who will be present in the AGM through VC/OAVM facility and have not casted their vote on the Resolutions through remote e-Voting and are otherwise not barred from doing so, shall be eligible to vote through e-Voting system in the AGM.
- 3. Members who have voted through Remote e-Voting will be eligible to attend the AGM. However, they will not be eligible to vote at the AGM.
- 4. The details of the person who may be contacted for any grievances connected with the facility for e-Voting on the day of the AGM shall be the same person mentioned for Remote e-voting.

INSTRUCTIONS FOR MEMBERS FOR ATTENDING THE AGM THROUGH VC/OAVM ARE AS UNDER:

- 1. Member will be provided with a facility to attend the AGM through VC/OAVM through the NSDL e-Voting system. Members may access by following the steps mentioned above for Access to NSDL e-Voting system. After successful login, you can see link of "VC/OAVM link" placed under "Join General meeting" menu against company name. You are requested to click on VC/OAVM link placed under Join General Meeting menu. The link for VC/OAVM will be available in Shareholder/Member login where the EVEN of Company will be displayed. Please note that the members who do not have the User ID and Password for e-Voting or have forgotten the User ID and Password may retrieve the same by following the remote e-Voting instructions mentioned in the notice to avoid last minute rush.
- 2. Members are encouraged to join the Meeting through Laptops for better experience.
- 3. Further Members will be required to allow Camera and use Internet with a good speed to avoid any disturbance during the meeting.
- 4. Please note that Participants Connecting from Mobile Devices or Tablets or through Laptop connecting via Mobile Hotspot may experience Audio/Video loss due to Fluctuation in their respective network. It is therefore recommended to use Stable Wi-Fi or LAN Connection to mitigate any kind of aforesaid glitches.
- 5. Shareholders who would like to express their views/have questions may send their questions in advance mentioning their name demat account number/folio number, email id, mobile number at Investor.grm@gmail.com. The same will be replied by the company suitably.



General Instructions

- i. A person, whose name is recorded in the register of members or in the register of beneficial owners maintained by the depositories as on the cut-off date only shall be entitled to avail the facility of remote e- voting.
- ii. Mr. Devesh Arora, Practicing Company Secretary (Membership No. ACS- 49034 & CP No. 17860), has been appointed for as the Scrutinizer for providing facility to the members of the Company to scrutinize the voting and remote e-voting process in a fair and transparent manner.
- iii. The Chairman shall, at the AGM, at the end of discussion on the resolutions on which voting is to be held, allow voting with the assistance of scrutinizer, for all those members who are present VC / OAVM at the AGM but have not cast their votes by availing the remote e-voting facility.
- iv. The Scrutinizer shall after the conclusion of voting at the AGM, will first count the votes cast at the meeting and thereafter unblock the votes cast through remote e-voting in the presence of at least two witnesses not in the employment of the Company and shall make, not later than three days of the conclusion of the AGM, a consolidated scrutinizer's report of the total votes cast in favour or against, if any, to the Chairman or a person authorized by him in writing, who shall countersign the same and declare the result of the voting forthwith.

The Results declared along with the report of the Scrutinizer shall be placed on the website of the Company www.grmrice.com and on the website of NSDL immediately after the declaration of result by the Chairman or a person authorized by him in writing and communicated to the BSE Limited and National Stock Exchange of India.

Place: Panipat Date: 22.08.2023 By Order of the Board of Directors GRM Overseas Limited

Sd/-Atul Garg Chairman & Managing Director

DIN: 02380612

Registered Office:

T (+91) 011-47330330 E investor.relations@grmrice.com CIN L74899DL1995PLC064007 W www.grmrice.com

Annexure to the Notice Explanatory Statement Pursuant to Section 102 of the Companies Act, 2013

Item No. 04: Appointment of Statutory Auditor's

The members of the company at the 27th Annual General Meeting of the Company held on 28th September, 2021 approved the re-appointment of M/s. Vinod Kumar & Associates, Chartered Accountants as Statutory auditors of the company for a period of Two Years, to hold office from the conclusion of this Annual General Meeting till the conclusion of the 29th Annual General Meeting. So, the term of the current statutory auditors are expired.

Accordingly, the Company is required to appoint new Statutory Auditors. The Board of Directors at their meeting held on **22nd August**, **2023** and based on the recommendation of the Audit Committee, have recommended to the members appointment of M/s. Mehra Goel & Co., Chartered Accountants (Firm Registration No. 000517N), as Statutory Auditors of the Company, for a term of five consecutive years i.e. from the conclusion of this AGM till the conclusion of 34th Annual General Meeting of the Company at such remuneration as may be mutually agreed by the Board of Directors and the auditors.

The Audit Committee has taken into account the experience and expertise of the Auditors and recommended them to the Board for appointment M/s. Mehra Goel & Co., Chartered Accountants is a leading Chartered Accountancy firm rendering comprehensive professional services which include Audit, Management Consultancy, Tax Consultancy, Accounting Services, Manpower Management, Secretarial Services, etc. The team consists of distinguished Chartered Accountants, Corporate Financial Advisors and Tax Consultants. The firm represents a combination of specialized skills, which are geared to offers sound financial advice and personalized proactive services. Those associated with the firm have regular interaction with industry and other professionals which enables the firm to keep pace with contemporary developments and to meet the needs of its clients.

In accordance with the provisions of Sections 139, 141 and other applicable provisions, if any, of the Companies Act, 2013 ("the Act") read with the Companies (Audit and Auditors) Rules, 2014, the Securities and Exchange Board of India (Listing Obligations and Disclosure Requirements) Regulations, 2015, M/s. Mehra Goel & Co., Chartered Accountants have provided their consent and eligibility certificate to that effect that, their appointment, if made, would be in compliance with the applicable laws and guidelines. The profile of M/s. Mehra Goel & Co., Chartered Accountants as under:

- The firm is peer reviewed and registered with The Institute of Chartered Accountants of India and adheres
 to the professional audit standards established by the same. The training modules, auditing procedures,
 review mechanisms are in consonance with the international practices.
- The service portfolio of M/s. Mehra Goel & Co includes Audit, Taxation, Advisory, Management Consulting, Financial restructuring and Secretarial Services. The industry experience of Mehra Goel includes the core sectors of Steel, Telecom, Banking, energy and Automobiles. In addition, the firm has been working extensively in the textile exports, Chemicals and more recently in the BPO industry. The client base consists of Multinational Corporations, Indian Private Companies, Public Sector Enterprises, Joint Ventures, Non-Profit Organizations, Charitable and Religious Trusts, Educational Institutions, High net worth individuals and expatriates.



Additional information about Statutory Auditors pursuant to Regulation 36 of the Listing Regulations is provided below:

Particulars	Details
Proposed fees payable to the Statutory Auditor	Rs. 8,00,000
Terms of appointment	For a term of Five consecutive years from the conclusion of 29th AGM till the conclusion of 34th AGM.
Date of First Appointment on the Board	14.08.2018
In case of new Auditor, any material change in the fee payable to such auditor from that paid to the outgoing auditor along with the rationale for such change	There is no such material change in the fee payable to the new auditor. The term of current Statutory Auditors M/s Vinod Kumar & Associates will be expiring at the conclusion of the ensuing 29th Annual General Meeting. So, there is a need to change the auditor.
Basis of recommendation for appointment including the details in relation to and credentials of the Statutory Auditor(s) proposed to be appointed	The Firm complies with the eligibility criteria as per Companies Act, 2013 and has relevant experience as mentioned above.

Item No. 05: To Approve Re-appointment of Mr. Atul Garg as Managing Director of the Company

The terms of appointment of Mr. Atul Garg as the Managing Director of the company will expire on 27TH May, 2024. The Board of Directors (Board) of the Company at meeting held on 22nd August, 2023 based on the recommendation of the Nomination & Remuneration Committee, has approved the proposal of re-appointment of Mr. Atul Garg as the Managing Director of the Company for a period of five years with effect from 28th May, 2024 on the terms and conditions as stated below subject to the approval of the members in General Meeting.

The remuneration proposed will be within the limits permissible under Schedule V to the Act. Brief profile of Mr. Atul Garg is annexed to the notice. Keeping in view that Mr. Atul Garg has rich and varied experience in the Industry and has been involved in the operations since long time, it would be in the interest of the Company to continue the employment of Mr. Atul Garg as the Managing Director. The said draft Agreement, inter-alia, contain the following material terms and conditions:

- **A. Period:** Period of appointment is Five Years w.e.f. 28th May, 2024.
- B. Salary: The gross Salary will be Rs14,00,000/-per month including the Perquisites & Allowances
- C. Perquisites & Allowances: The following Perquisites & Allowances are included in gross salary
- i. House Rent Allowance: House Rent Allowance in accordance with the rules of the Company.
- ii. Medical Reimbursement: Expenses incurred for the appointee and his family subject to a ceiling of one month salary in one year.
- iii. Leave Travel Concession: As per rules of the Company.
- iv. Club Fees: Fees of club subject to maximum of two clubs. This will not include admission and life membership fees.
- v. Personal Accident Insurance: Personal Accident Insurance Cover as applicable in line with rules & policies of the Company.
- vi. Contribution to Provident Fund: As per Company rules.
- vii. Gratuity: As per Company rules subject to maximum of half months salary for each completed year of service
- viii. Encashment of leaves- As per rules of the Company at the end of tenure.

D. The terms and conditions of the said re-appointment and/or remuneration and/or agreement may be altered and varied from time to time, by the Board of Directors so as not to exceed the limits set out in Sections 196, 197 read with Schedule V of the Companies Act, 2013 (including any statutory modifications or re-enactment thereof), for the time being in force or any amendments or modifications that may be made thereto by the Central Government in that behalf from time to time, or any amendments hereto.

E. Information about the appointee:

Particulars	
Background Details	Mr. Atul Garg is the visionary behind GRM's commitment to producing high-quality products and creating an unparalleled brand experience. Armed with a degree in International Marketing from the University of West London, Mr. Garg began his career at GRM by immersing himself in the intricacies of milling and quality control to ensure that every grain met the highest standards.
	Through his customer-centric strategy, Mr. Garg leads his team to acquire actionable insights into their target audience by asking questions about how, when, and where their products and services can enhance their customers' lives. He is managing the day to day affairs of the Company with the assistance of the Board of Directors and executives of the Company
Past Remuneration drawn	14,00,000 Per Month
Remuneration proposed	There is no change in the remuneration.
Pecuniary relationship directly or indi-	The Managing Director have no pecuniary relationship directly
rectly with the Company or relationship	or indirectly with the Company except to the extent of their
with managerial personnel, if any	remuneration and shareholdings in the Company

Save and except Mr. Atul Garg and Mr. Hukam Chand Garg and Mrs. Mamta Garg relatives of Director, none of the other Directors / Key Managerial Personnel of the Company / their relatives are in anyway, concerned or interested, financially or otherwise, in the resolution set out at Item No. 5 of the Notice.

The Details of Directors seeking Appointment/ Re-appointment as required under Regulation 36 of SEBI (Listing Obligations and Disclosure Requirements), Regulations, 2015 are enclosed as **Annexure A**.

The Board recommends the resolution as set out at Item No. 5 of the Notice for approval of members as Special Resolution.

Item No. 06: To Approve Re-appointment of Mrs. Mamta Garg as Executive Director of the Company

The Board of Directors at their meeting held on 22nd August, 2023 and based on the recommendations of Nomination and Remuneration Committee has approved the re-appointment of Mrs. Mamta Garg as a Executive Director of the company, liable to retire by rotation for a further period of 5 (Five) Years w.e.f 22nd August, 2023, upon the terms and conditions contained in the draft Agreement to be entered into by the Company with her and subject to the approval of the members in General Meeting.

Mrs. Mamta Garg is an experienced professional with an extensive knowledge of the finance domain. She has continually proven to be instrumental in the day to day activities of the company. Mrs. Garg has consistently demonstrated a strong aptitude for optimizing financial performance and driving business growth

The Board recommends the Special Resolution under **Item No: 6** for approval by the Members. Except Mrs. Mamta Garg and Mr. Hukam Chand Garg and Mr. Atul Garg relatives of Director, no other Director(s) or Key Managerial Personnel of the Company or their relatives is concerned or interested, financial or otherwise.



In the Resolution set out at Item No. 6. Disclosure pursuant to regulation 36 of SEBI (Listing Obligations and Disclosure Requirements) Regulations, 2015 is set out in the 'Annexure A' to the Explanatory Statement. Other details as required under ICSI Secretarial Standard SS-2 are also included in the Corporate Governance Report of the Annual Report of the Company.

Item No. 07: To Approve Re-appointment of Mr. Raj Kumar Garg as Independent Director of the Company.

The first term of appointment of Mr. Raj Kumar Garg will be expired on 28th September, 2023. He is eligible for re-appointment as Independent Director of the company as per the provisions of SEBI (Listing Obligations and Disclosure requirements) regulations, 2015. The Nomination and Remuneration Committee (NRC), after taking into account the performance evaluation of Mr. Raj Kumar Garg during his first term of 5 (Five) years and considering his knowledge, expertise, experience and substantial contribution and time commitment, has recommended to the Board his reappointment for a second term of 5 (five) years.

The Board of Directors at their meeting held on 22nd August, 2023 and based on the recommendations of Nomination and Remuneration Committee has approved the re-appointment of Mr. Raj Kumar Garg as an Independent Director of the company for a further period of 5 (Five) Years w.e.f 29th September 2023.

Mr. Raj Kumar Garg fulfills the requirements of an independent director as laid down under Section 149(6) of the Act, and Regulation 16(1)(b) of the LODR Regulations.

The Board recommends the Special Resolution under **Item No: 7** for approval by the Members.

Except Mr. Raj Kumar Garg, no other Director(s) or Key Managerial Personnel of the Company or their relatives is concerned or interested, financial or otherwise, in the Resolution set out at Item No. 7. Disclosure pursuant to regulation 36 of SEBI (Listing Obligations and Disclosure Requirements) Regulations, 2015 is set out in the 'Annexure A' to the Explanatory Statement. Other details as required under ICSI Secretarial Standard SS-2 are also included in the Corporate Governance Report of the Annual Report of the Company.

Place: Panipat Date: 22.08.2023 By Order of the Board of Directors
GRM Overseas Limited

Sd/-Atul Garg Chairman & Managing Director DIN: 02380612

ANNEXURE A

DETAILS OF DIRECTORS SEEKING APPOINTMENT / RE-APPOINTMENT

Item No: 3 Re-Appointment of Mr. Hukam Chand Garg, who retires by Rotation and offer himself for Reappointment

Name of Director	Mr. Hukam Chand Garg
Qualification	Diploma holder in Engineering from Chandigarh University
Date of Birth	14/09/1943
Date of First Appointment on the Board	03.01.1995
Brief Profile, Nature of expertise in	Mr. Hukam Chand Garg is having more than 40 years of experience
specific functional areas	in the field of Rice Industry. He is founder Chairman of GRM
	Overseas Limited. He has been instrumental in turning the company
	into a global brand and the leader in Indian Industry. He plays a key
	role on the project implementation of the Company.
Name of the companies in which he	GRM Overseas Limited (Director)
holds Directorship as on 31.03.2023	Eros Agro & Farms Private Limited (Director)
along with the name of listed entities	
from which he has resigned in the past	He has not resigned as a Director from any listed entity in the past
three years	three years.
Name of the Committees in which he	Corporate Social Responsibility Committee (Chairperson)
holds Membership/ Chairmanship as on	
31.03.2023	
Inter-se Relationships between Directors	Mr. Atul Garg is son of Mr. Hukam Chand Garg and Mrs. Mamta
and Key Managerial Personnel	Garg is daughter in law of Mr. Hukam Chand Garg.

Item No: 5 Re-Appointment of Mr. Atul Garg as Managing Director of the Company

Name of Director	Mr. Atul Garg
Qualification	B.B.A
Date of Birth	06/10/1978
Date of First Appointment on the Board	14.02.2011
Brief Profile, Nature of expertise in specific functional areas	Mr. Atul Garg is the visionary behind GRM's commitment to producing high-quality products and creating an unparalleled brand experience. Armed with a degree in International Marketing from the University of West London, Mr. Garg began his career at GRM by immersing himself in the intricacies of milling and quality control to ensure that every grain met the highest standards. Through his customer-centric strategy, Mr. Garg leads his team to acquire actionable insights into their target audience by asking questions about how, when, and where their products and services can enhance their customers' lives. He is managing the day to day affairs of the Company with the assistance of the Board of Directors and executives of the Company
Name of the companies in which he	
holds Directorship as on 31.03.2023	Eros Agro & Farms Private Limited (Director)
along with the name of listed entities	Rohit Buildtech Private Limited (Director)
from which he has resigned in the past	GRM Foodkraft Private Limited (Director)
three years	
	He has not resigned as a Director from any listed entity in the past three years.



Name of the Committees in which he	Corporate Social Responsibility Committee (Member)
holds Membership/ Chairmanship as on	
31.03.2023	
Terms and Conditions of appointment	Terms and Conditions of appointment or reappointment are as
	per the Nomination and Remuneration Policy of the Company as
	displayed on the Company's website.
Inter-se Relationships between Directors	Mr. Hukam Chand Garg is Father of Mr. Atul Garg and Mr. Atul Garg
and Key Managerial Personnel	is brother in law of Mrs. Mamta Garg.

Item No: 6 :Re-Appointment of Mrs. Mamta Garg as Executive Director of the Company

Name of Director	Mrs. Mamta Garg
Qualification	M.com
Date of Birth	29/12/1972
Date of First Appointment on the Board	14.08.2019
Brief Profile, Nature of expertise in specific functional areas	Mrs. Mamta Garg is an experienced professional with an extensive knowledge of the finance domain. She has continually proven to be instrumental in the day to day activities of the company. Mrs. Garg has consistently demonstrated a strong aptitude for optimizing financial performance and driving business growth.
Name of the companies in which he holds Directorship as on 31.03.2023 along with the name of listed entities from which he has resigned in the past three years	Eros Agro & Farms Private Limited (Director) GRM Overseas Limited (Director) She has not resigned as a Director from any listed entity in the past three years.
Name of the Committees in which he holds Membership/ Chairmanship as on 31.03.2023	NIL
Terms and Conditions of appointment	Terms and Conditions of appointment or reappointment are as per the Nomination and Remuneration Policy of the Company as displayed on the Company's website
Inter-se Relationships between Directors and Key Managerial Personnel	Mr. Hukam Chand Garg is Father-in-law of Mrs. Mamta Garg and Mr. Atul Garg is brother in law of Mrs. Mamta Garg.

Item No: 7: Re-Appointment of Mr. Raj Kumar Garg as Independent Director of the Company

Name of Director	Mr. Raj Kumar Garg
Qualification	MBBS
Date of Birth	
Date of First Appointment on the Board	29.09.2018
Brief Profile, Nature of expertise in specific functional areas	Dr. Raj Kumar Garg is a MBBS and also hold MD degree. He has numerous senior positions as surgeon in various reputed private and government hospitals.
Name of the companies in which he holds Directorship as on 31.03.2023 along with the name of listed entities from which he has resigned in the past three years	GRM Overseas Limited (Independent Director) He has not resigned as a Director from any listed entity in the past three years.
Name of the Committees in which he holds Membership/ Chairmanship as on 31.03.2023	Audit Committee (Chairperson). Nomination and Remuneration Committee (Chairperson) Stakeholders Relationship Committee (Chairperson) Risk Management Committee (Chairperson)
Terms and Conditions of appointment	Terms and Conditions of appointment or reappointment are as per the Nomination and Remuneration Policy of the Company as displayed on the Company's website
Inter-se Relationships between Directors and Key Managerial Personnel	NIL



GRM OVERSEAS LIMITED

CIN: L74899DL1995PLC064007

Regd. Office: 128, First Floor, Shiva Market, Pitampura, Delhi - 110034.

Website: www.grmrice.com Email: investor.relations@grmrice.com Phone: 011-47330330