

30th January, 2024

BSE Limited

P J Towers, Dalal Street, Mumbai – 400001

Scrip Code: 542066

Dear Sir.

National Stock Exchange of India Limited

Exchange plaza,

Bandra-Kurla Complex, Bandra (E)

Mumbai - 400051

Scrip Code: ATGL

Sub: Submission of Media Release and Investor Presentation on Unaudited Financial Results (Standalone and Consolidated) for the quarter and nine months ended 31st December, 2023

In continuation to Outcome of Board Meeting dated 30th January, 2024, We hereby submit:

- 1. Media Release dated 30th January, 2024 on the Unaudited Financial Results (Standalone and Consolidated) for the quarter and nine months ended 31st December, 2023, as **Annexure "A"**.
- 2. Presentation on performance highlights of the Company for the Unaudited Financial Results (Standalone and Consolidated) of the Company for the quarter and nine months ended 31st December, 2023 as **Annexure "B"**.

The same is being uploaded on the Company's website at www.adanigas.com.

Kindly take the same on your records.

Thanking you,

Yours faithfully,
For Adani Total Gas Limited

Parag Parikh

Chief Financial Officer

Encl.: As above.

Adani Total Gas Limited (Formerly known as Adani Gas Ltd) Heritage Building, 8th floor, Ashram Road, Usmanpura, Ahmedabad-380014, Gujarat, India CIN: L40100GJ2005PLC046553 Tel +91 79 2754 1988 Fax +91 79 2754 2988 info@adani.com www.adanigas.com



Media Release

Adani Total Gas Q3 & 9MFY24 Results

Overall Volume up by 21% in Q3 & 13% in 9M Y-o-Y

CNG volume up by 24% in Q3 & 21% in 9M Y-o-Y

ATGL Crosses 500 CNG stations

PNG household increased to 7.79 lakh connections

Q3 EBITDA - INR 301 Cr, up 26% YoY

EV charging points spread to 10 states,46 cities

EDITOR'S SYNOPSIS

Operational Highlights 9MFY24 (Standalone):

- CNG Stations now increased to 505, added 45 New CNG Stations
- > Total PNG home at 7.79 lakh, added 74,501 new households on PNG
- ➤ Industrial & Commercial connections increased to 8,071 added 636 new consumers
- Completed ~ 11,712 Inch Km of Steel Pipeline
- Combined CNG and PNG volume of 633 MMSCM, increase of 13%

Financial Highlights 9MFY24 (Standalone) Y-o-Y:

- Revenue from Operations at INR 3,556 Cr
- > EBITDA of INR 846 Cr, increased by 20%
- > PBT of INR 655 Cr, increased by 14%
- > PAT at INR 488 Cr , increased by 15%

Financial Highlights Q3FY24 (Standalone) Y-o-Y:

- > Revenue from Operations at INR 1,243 Cr
- > EBITDA of INR 301 Cr, increased by 26%
- > PBT of INR 231 Cr, increased by 15%
- > PAT at INR 172 Cr, increased by 16%

Consolidated PAT: 9MFY24

Consolidated PAT at INR 500 Cr, increased by 11%



Pan India Footprint - 9MFY24 (With JV namely IOAGPL):

- CNG Stations network of 835, added 98 New CNG Stations
- > Total PNG home at 9.30 lakh, added 85,581 new households on PNG
- Industrial & Commercial connections increased to 8,781 added 760 new consumers
- Completed ~ 20,817 Inch Km of Steel Pipeline

Key Business updates

Adani TotalEnergies E-mobility Limited (ATEL)

- > 329 EV charging points have been commissioned across 10 states,46 cities
- Additional 1050+ EV charging points are under construction:
 - 300+ charge points to be built at 5 cities through city municipal corporations and
 - 750+ charge points at multiple cities is being partnered with various players which includes various EV fleets companies, Govt. Authorities, various tourism departments etc.
 - o With these EV network will be spread across which 20 states, 130 cities

Adani TotalEnergies Biomass Limited (ATBL)

- ➤ Phase-1 (225 Tonnes Per Day) of India's largest 600 TPD biomass plant in Barsana is expected to be commissioned by ATBL by end of March 2024.
- The preparatory work on 500 TPD municipal solid waste project awarded by Ahmedabad Municipal Corporation has already commenced.

LNG for Transport & Mining (LTM)

- ATGL is embarking on the opportunities in the LNG segment as a Transport fuel with building its 1st LNG Retail Outlet in Dahej, Gujarat which is expected to be commissioned by July 2024.
- ATGL has developed plan to setup LNG station network at various strategic location across Pan India.

Ahmedabad, 30th **January 2024**: Adani Total Gas Ltd ("ATGL"), India's leading City Gas Distribution company, announced today its operational and financial performance for the ninemonth ended and quarter ended 31st December 2023.

"With expansion of CGD infrastructure, together with ceasing opportunity in the areas of emobility, biomass and LNG for Transport & Mining (LTM), ATGL has once again delivered a double-digit growth in volumes of 13% Y-o-Y on nine months basis. The rise in volume coupled with efficient gas sourcing and an 'eye' on opex have led to increase in EBIDTA by 20% Y-o-Y in nine months. Company's present priority is to focus on providing easy access of natural gas in the form of PNG and CNG by fast tracking the infrastructure development in all our



Geographical Areas," said **Mr. Suresh P Manglani, ED & CEO of Adani Total Gas**. "With our consumer centricity approach, apart from e-mobility and biomass (CBG) we are now also embarking upon LNG for Transport & Mining (LTM). ATGL will provide decarbonizing solutions for various entities and help in reducing carbon footprint. Our strategy will be to offer a wider range of cleaner energy fuel to all our consumers".

Standalone Operational and Financial Highlights:

Particulars	UoM	9M FY24	9M FY23	% Change YoY	Q3 FY24	Q3 FY23	% Change YoY
Operational Performance							
Sales Volume	MMSCM	633	560	13%	224	186	21%
CNG Sales	MMSCM	408	338	21%	144	116	24%
PNG Sales	MMSCM	225	222	1%	80	70	15%
Financial Performance							
Revenue from Operations	INR Cr	3,556	3,486	2%	1,243	1,186	5%
Cost of Natural Gas	Rs Cr	2,391	2,501	-4%	824	856	-4%
Gross Profit	Rs Cr	1,165	985	18%	419	329	27%
EBITDA	INR Cr	846	702	20%	301	238	26%
Profit Before Tax	INR Cr	655	574	14%	231	201	15%
Profit After Tax	INR Cr	488	426	15%	172	148	16%

Results Commentary 9M FY24 (Y-o-Y)

- > CNG Volume increased by 21% Y-o-Y on account of the reduction in CNG prices along with network expansion of CNG stations.
- With recovery of PNG Industrial Volume and addition of new PNG connection in domestic and commercial, PNG Volume has increased by 1%
- Although the overall volume has increased by 13% Y-o-Y, Revenue from operations has increased by 2% due to reduction in gas cost especially APM gas as ATGL passed on the benefit of APM gas price reduction to consumers which resulted into lower sales price.
- ➤ EBITDA has increased by 20% Y-o-Y on account of higher volume and balanced price strategy.

Awards

- ATGL is awarded with Climate Action Programme (CAP) Committed category by CII of CAP 2.0 awards program for its commitment towards climate change initiatives.
- > ATGL won "Golden Peacock Award for HR Excellence" award 2023 for its HR best practices.



About Adani Total Gas

Given its gas distribution, ATGL is authorised in 33 Geographical Areas and plays a significant role in the nation's efforts to enhance the share of natural gas in its energy mix. Of the 52 GAs, 33 are owned by ATGL and the balance 19 GAs are owned by Indian Oil-Adani Gas Private Limited (IOAGPL) – a 50:50 joint venture between Adani Total Gas Limited and Indian Oil Corporation Limited. Further, ATGL has formed 2 wholly owned subsidiaries namely Adani TotalEnergies E-Mobility Ltd (ATEL) and Adani TotalEnergies Biomass Ltd (ATBL) for its E-Mobility and Biomass Business respectively. ATGL has also formed a 50:50 joint venture, namely Smart Meter Technologies Private Limited for its gas meter manufacturing business.

For more information, please visit https://www.adanigas.com/

For Media Queries:
Roy Paul I roy.paul@adani.com

For Investor Queries:

Priyansh Shah I priyansh.shah@adani.com





Adani Total Gas Limited



CGD | e-Mobility | Biomass

9M & Q3FY24

Earnings Presentation



Contents

Safety First at ATGL

01	ATGL Promoters Profile	
а	Adani Group	
b	TOTAL Group	
02	About Adani Total Gas Ltd (ATGL)	
03	New Businesses	
04	Operational and Financial Performance – 9M & Q3 FY24	
05	Sustainability Update	
06	Investment Rationale	
Annexure		



Health & Safety: A Precondition to Work in ATGL



Ensures Zero Fatality through robust safety measures & programs

Safety Awareness
Culture

Safety Strategy Sync to Business Strategy

Personal Safety

Process Safety

Transport Safety

Consumers

Safety is a Pre-condition to Work

Vendors



Risk Management Approach

Incident Management

Safety Audits

Asset Integrity & Reliability

Safety Performance

Safety First at ATGL

Employees

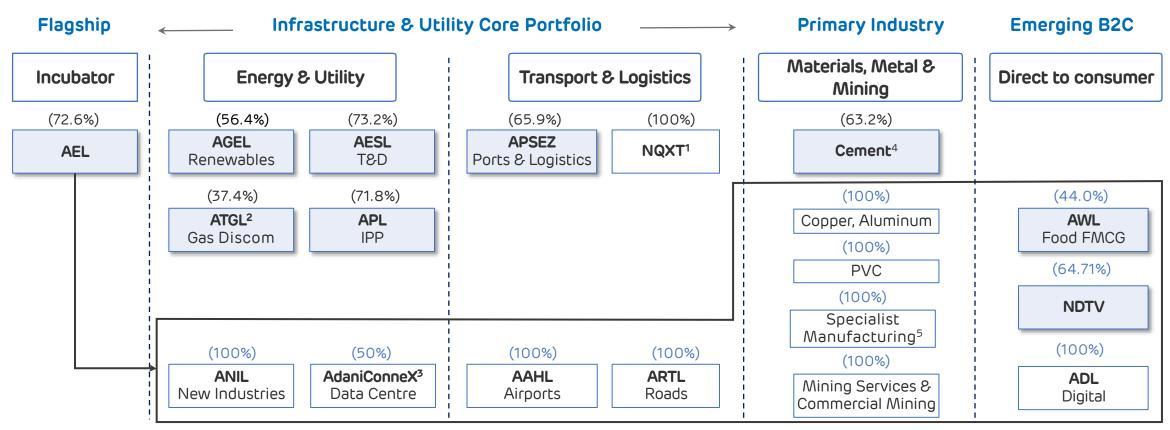


About Adani Group





adani



(%): Promoter equity stake in Adani Portfolio companies (%): AEL equity stake in its subsidiaries

A multi-decade story of high growth centered around infrastructure & utility core



Adani Portfolio: Decades long track record of industry best growth with national footprint

Secular growth with world leading efficiency National footprint with deep coverage adani adani Ports and Logistics Renewables Growth 3x 6 Growth 4x 6 **EBITDA 70%** 1,2 EBITDA 92% 1,4 adani adani **Energy Solutions** AEL APSEZ Growth 3x 6 Growth 1.4x 6 AGEL Adani's Core Infra. Platform -ATGL EBITDA 91% 1,3,5 EBITDA 19% 13 AESL **320 Mn** Userbase APL

Note: 1. Data for FY23; 2. Margin for indian ports business only, Excludes forex gains/losses; 3. EBITDA = PBT + Depreciation + Net Finance Costs – Other Income; 4. EBITDA Margin represents EBITDA earned from power supply 5. Operating EBITDA margin of transmission business only, does not include distribution business, 6. Growth pertains to expansion and development aligned with market growth. Growth of respective Adani portfolio company vs. Industry growth is as follows: APSEZ's cargo volume surged from 113 MMT to 339 MMT (13%) between 2014 and 2023, outpacing the industry's growth from 972 MMT to 1433 MMT (4%). AGEL's operational capacity expanded from 0.3 GW to 8.1 GW (60%) between 2016 and 2023, surpassing the industry's growth from 46 GW to 125 GW (15%). AESL's transmission length increased from 6,950 ckm to 19,779 ckm (16%) between 2016 and 2023, surpassing the industry's growth from 3,41,551 ckm to 4,71,341 ckm (5%). ATGL expanded its geographical areas from 6 to 52 (31%) between 2015 and 2023, outperforming the industry's growth from 62 to 293 (21%). PBT- Profit before tax, ATGL-Adani Enterprises Limited, APSEZ: Adani Ports and Special Economic Zone Limited, AESL: Adani Energy Solutions Limited, APSEZ: Adani Ports and Special Economic Zone Limited, AESL: Adani Energy Solutions Limited, APSEZ: Adani Ports and Special Economic Zone Limited, AESL: Adani Ports and Special Economic Zon

Adani Cement

1

Adani Portfolio: Repeatable, robust & proven transformative model of investment

Phase

Development



Operations



Post Operations

Center of Excellence

Project Management & Assurance Group

AIMSL1

Policy - Strategy - Risk

Capital Mgmt

Forex Currency Risk Management

Interest Rate Risk management

Activity

Origination Site Development

Construction

Operation

Redesigning capital structure

intelligence Viability analysis

Analysis & market

• Concessions & regulatory agreements

Longest Private HVDC

Site acquisition

- Sourcing & quality levels
- Asset Management plan

Energy Network Operation

Life cycle O&M planning

Operational phase funding consistent with asset life

Duration Risk Matching

of assets

- Strategic value
- Investment case development
- Equity & debt funding at

• Engineering & design

(Mundra - Mohindergarh)

project

India's Largest Commercial Port (at Mundra)



2,140 MW Hybrid cluster operationalized in Rajasthan in FY23

World's largest solar-

wind hybrid cluster



India's first and

Centralized continuous monitoring of plants across India on a single cloud based platform



Center (ENOC)

Governance & Assurance (ABEX -Adani Business Excellence)





Highest line availability

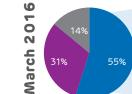
Line in Asia

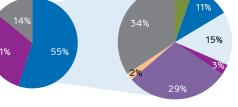












Pvt. Banks Bonds NBFCs & FIs

DII
 Global Int. Banks
 PSU - Capex LC



016

About Total Group



A Broad Energy Company



- TotalEnergies is a broad energy company committed to providing energy that is ever more affordable,
 clean, reliable and accessible to as many people as possible.
- More energy, fewer emissions: that is the dual challenge we must meet with our customers, stakeholders
 and society as a whole to contribute to our planet's sustainable development and effectively address the
 issue of climate change.
- TotalEnergies promote renewable, decarbonized energies, produce and market fuels, natural gas and electricity.
- TotalEnergies are investing massively in solar and wind power in order to become one of the top five producers of renewable energy by 2030.



To preserve the planet in the face of the climate challenge, TotalEnergies are moving together towards new energies.

Strengths



Our integrated business model

We are present across the entire value chain, from production to distribution

Our employees

100,000+ people representing 160 nationalities and 740+ professions
A diversity which is decisive for our competitiveness and attractiveness

Our global footprint

We are active in more than 130 countries



\$36.2bn

in adjusted net income in 2022



More than

3500

Researchers across 18 centers



8 millions customers served in our 14.600

14,600 service stations every day



30 % polymers produced from recycled materials by 2030

Key Figures



World No. 3
In liquified natural gas (LNG)



2.8 Mboe/day Production in 2022



150,000 charge points for electric vehicles



9 million gas and power customers in Europe



±\$1bn Invested in R&D 2021, of which 50% on carbon reduction and new energies

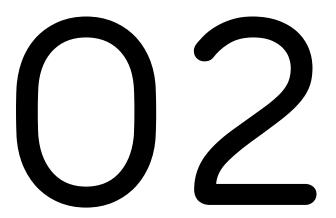


>100 GW production capacity for renewable electricity by 2030



invested in renewables in 2021

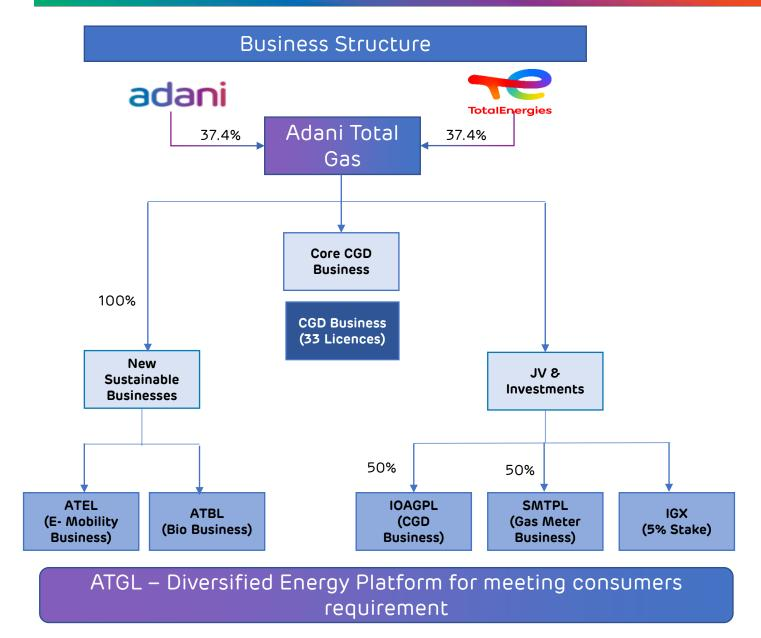




About Adani Total Gas Limited

ATGL: Diversified Energy Platform





ATGL Presence CGD 52* 124 Districts Covered 15 % 14 % Population Area covered# Bio 2 Plants Under Construction EV 329 Locations (10 States) Please refer annexure for list of all GAs

ATGL Existing GA



CGD: Stable Regulatory Framework



CGD Business includes creating City Gas Distribution Network and provide natural gas to Compressed Natural Gas (CNG) and Piped Natural Gas (PNG) segments



PNGRB - Regulator of CGD Business

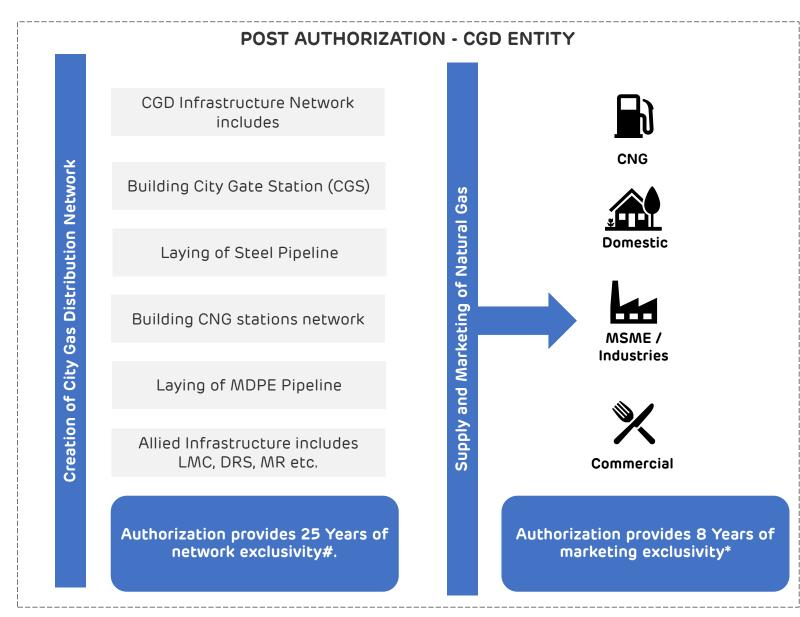
PNGRB regulates:

- Authorizations, Access Code and Exclusivity Regulations
- Capacity Determination & Service Regulations
- 3. Technical Standards & Specifications incl. safety standards
- Emergency Response & Disaster Management Plan

PNGRB does not regulate:

- 1. Gas selling price
- 2. Gas allocation for CNG and D-PNG
- 3. Network Planning

Stable and predictable regulatory framework



ATGL: Gas Sourcing and Pricing Mechanism



To promote adoption of city-gas networks, Gas allocation / supply to the CGD system placed under the no cut category, consequently giving CGD highest priority than other sectors

Priority Sectors for Gas allocation (in order of priority)

- City Gas Distribution (Domestic + CNG)
- Fertilizer
- Power
- **LPG Plants**
- Refinery / Petrochemicals
- Others



- Priority status for allocation
- All CGD operators to receive pooled gas from GAIL at uniform price
- Govt approved the revised formula with APM natural gas price as ~ 10% of monthly average Indian Crude Basket (For gas produced by ONGC & OIL nomination block)
- · This will be subject to Floor and Ceiling price at USD 4 and USD 6.5 per mmBtu respectively for 2 Yrs Post which escalation by USD 0.25 per mmBtu annually

Other Segments



MSME



Commercial



Gas

Sourcing at optimised pricing through RFPs and spot tenders



Contract pricing linked to diverse benchmarks including Brent, JKM, HH etc. providing protection in case of single index fluctuation

Multiple Suppliers mitigates dependency on single entity and mid course contract changes









Membership of IGX – Gas Trading HUB (ATGL also owns 5% equity stake)



PPAC - Petroleum Planning & Analysis Cell, CGD - City Gas Distribution; LPG - Liquified Petroleum Gas, CNG - Compressed Natural Gas, PNG - Piped Natural Gas, MMBTU - Metric Million British Thermal Unit, IGX - Indian Gas Exchange Ltd, MSME - Micro, Small & Medium Enterprises, RFP - Request for Proposal, JKM - Japan Korea Marker, HH - Henry Hub, APM - Administered price mechanism, OIL - Oil India Ltd, ONCG - Oil % Natural Gas Corporation

14 GA: Geographical Area

Consumer Segments - Core, Sticky & Sustainable



ATGL's Offerings

- √ 24X7 continuous supply
- ✓ Quick Service
- Response to Customers

- Regular Safety Checks
- ✓ Safe, clean and green supply chain



Domestic

Gradual Penetration like electricity, but once done, remains forever

Key Features

- Natural Gas is safer than LPG
- No storage requirements
- Space saving in kitchen
- No need for regulators' change
- Safe and clean operations



MSME

Penetration is fast but the pricing of gas and its adaptability are main challenges

Key Features

- No storage requirements
- Zero carbon supply chain
- Push for gas based economy by government (compelled)
- Good companies with ESG in focus (willing to adapt)



Commercial

Penetration is gradual along with Domestic connection

Key Features

- No requirement of LPG Bank
- Hence, no reticulation of pipelines (hazardeous)
- Use first and pay later (billing cycles)
- Storage space is saved
- Continuous supply of fuel



CNG

Large savings against Petrol & Diesel

Key Features

- Economical
- Wider availability
- Bouquet of CNG variants

Once converted to Natural Gas ,the consumer becomes Steady and Sustainable over a long period of time.

My Adani Gas App: 360° Digitalization for Consumers



Name Transfer

After Sales Service

Complaint Registration

Status of Application

Auto Save Data

New PNG Connection



e-KYC

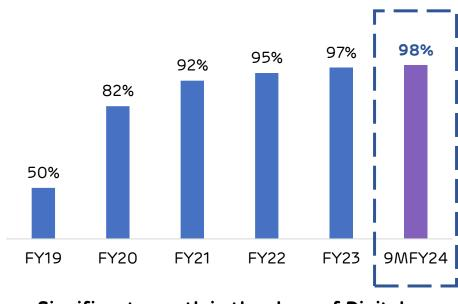
Faster Response Time

Meter Reading
Submission

Chatbot

Payment

Share of Digital Payment in all Consumer Transactions (%)



Significant growth in the share of Digital

Transactions on back of various consumer focused initiatives

Available in Hindi | English & Gujarati

> 24 x 7 Customer Support

> > Committed to Consumer Delightfulness


SOUL - Automation, Digitalization and Innovation, way of Life at ATGL

Key Operations











Emergency Response Management

GIS

SCADA

VTS


Solar Monitoring

Asset Life cycle Management

Gas Balancing

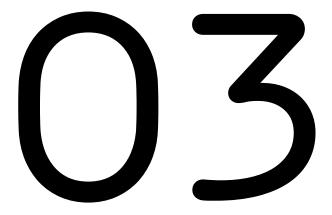
Customer Delight





Fuelling Growth Digitally





New Businesses

Adani TotalEnergies E-Mobility Limited (ATEL)



Network Portfolio (As on 31-Dec-2023)

329 Charge Points

10 States

~6.6 MW Installed Capacity

1050+ Charge Points under construction

Strategy & Focus

Plan to set up over 3000 charging points with a Mix of B2B and B2C Segment catering to all segments of EV Charging Options

- 300+ charge points to be built at 5 cities through city municipal corporations
- 750+ charge points at multiple cities is being partnered with various players which includes various EV fleets companies, Govt. Authorities, various tourism departments etc.

Key Strategic Partnerships



E-charging solutions at Educational Institutes



e-coach Charging Solution



Large Fleet Hubs (150+)



Wayside Amenities





Airport Cabs Charging Solution



Airport Cabs Charging Solution



Charging Hub Across the City

Adani TotalEnergies Biomass Limited (ATBL)



- ATEBL will be focusing on tapping the huge potential on Compressed Bio-gas and generation of organic Fertilizer across various location in India
- ATEBL to focus on MSW and Non-MSW segment and develop Plants with best of suitable technologies, Target to set up Zero Liquid Discharge / Nominal Discharge Plants accompanied with being Carbon Neutral from inception stage

Current Projects

Barsana Bio Plant - Non-MSW

 Constructing India's one of the largest Biomass project at Barsana, Uttar Pradesh

Biomass plant at Barsana, Near Mathura				
Plant Capacity	225 Tonnes Per Day of Feed Processing			
Output Capacity	~10,000 Kg per Day (Compressed Biogas)			
Primary Biomass	Cattle dung, Agri-waste			
Expected COD	March end 2024			
Location	Barsana, Mathura			

Ahmedabad Bio Project - MSW

In September 2023, ATGL has been awarded by AMC to Design Build Finance & Operate 500 TBD Bio-CNG Plant in Ahmedabad

Biomass plant at Ahmedabad				
Plant Capacity	500 Tonnes Per Day of Feed Processing			
Output Capacity	~16,000 Kg per Day (Compressed Biogas)			
Primary Biomass	Municipal Solid Waste			
Expected COD	FY25			
Location	Ahmedabad			





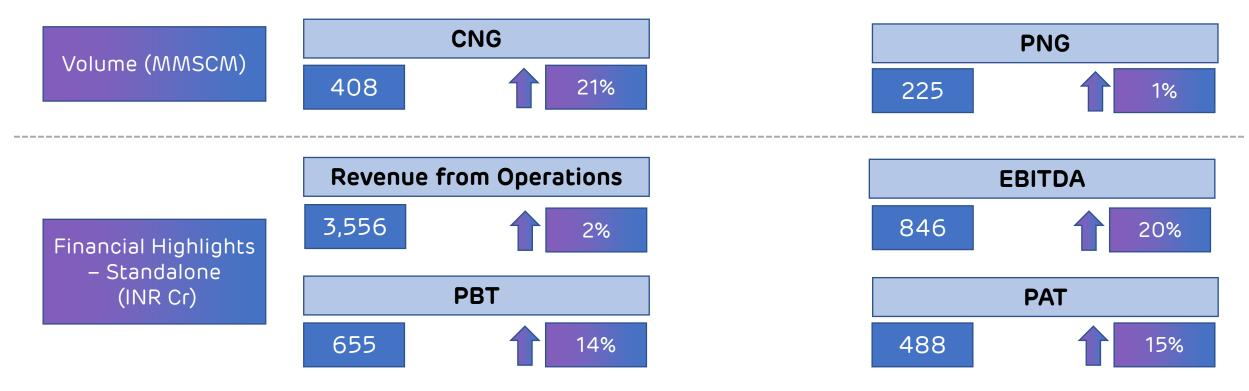
ATGL – Operational and Financial Performance – 9M & Q3FY24

Operational and Financial Highlights -9MFY24 - Y-o-Y



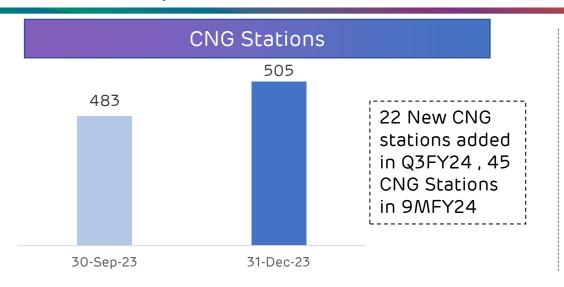
CGD - Operational Highlights

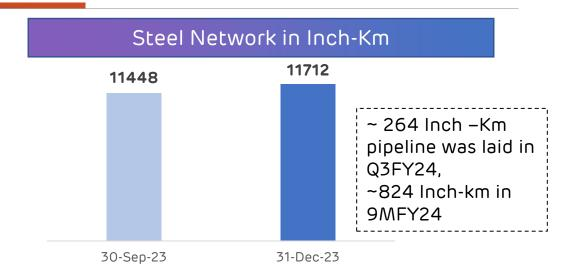
- > CNG Stations increased to 505, Added 45 CNG stations, with 100 being CODO/DODO stations
- Steel pipeline network increased to ~ 11,712 inch-km
- > 7.79 Lakh PNG Home Connection, ~74,501 homes connected to PNG
- PNG Commercial & Industrial connection Customers increased to 8,071

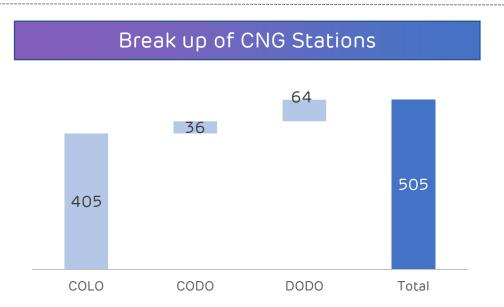


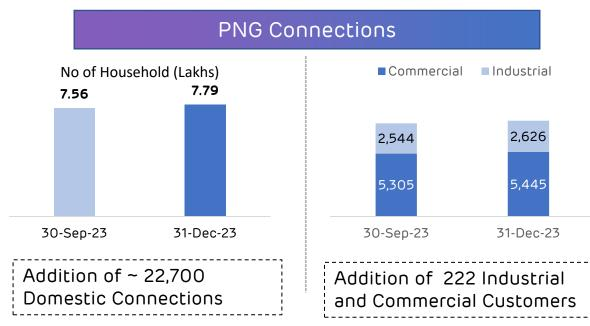
Infrastructure Update: As on 31 December 2023







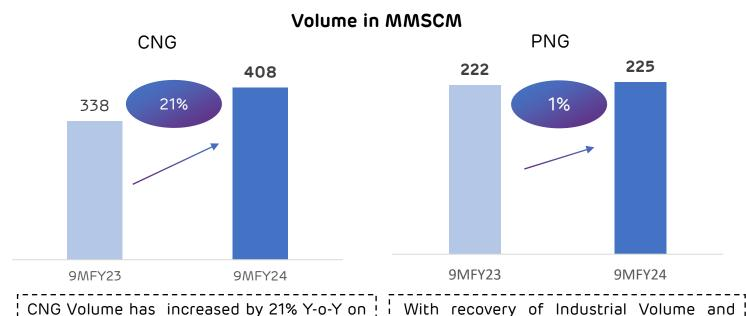




COLO - Co-Located

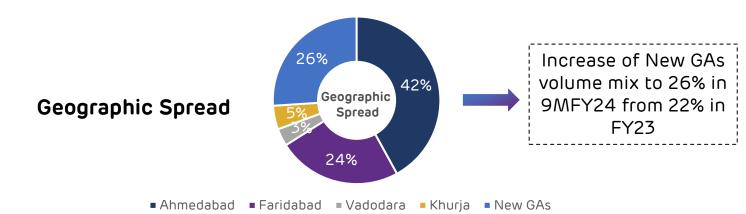
Volume & Gas Sourcing - 9MFY24 - Y-o-Y





CNG Volume has increased by 21% Y-o-Y on account of reduction in CNG prices along with network expansion of CNG stations

With recovery of Industrial Volume and addition of new Domestic & Commercial connection, PNG Volume increased by 1%



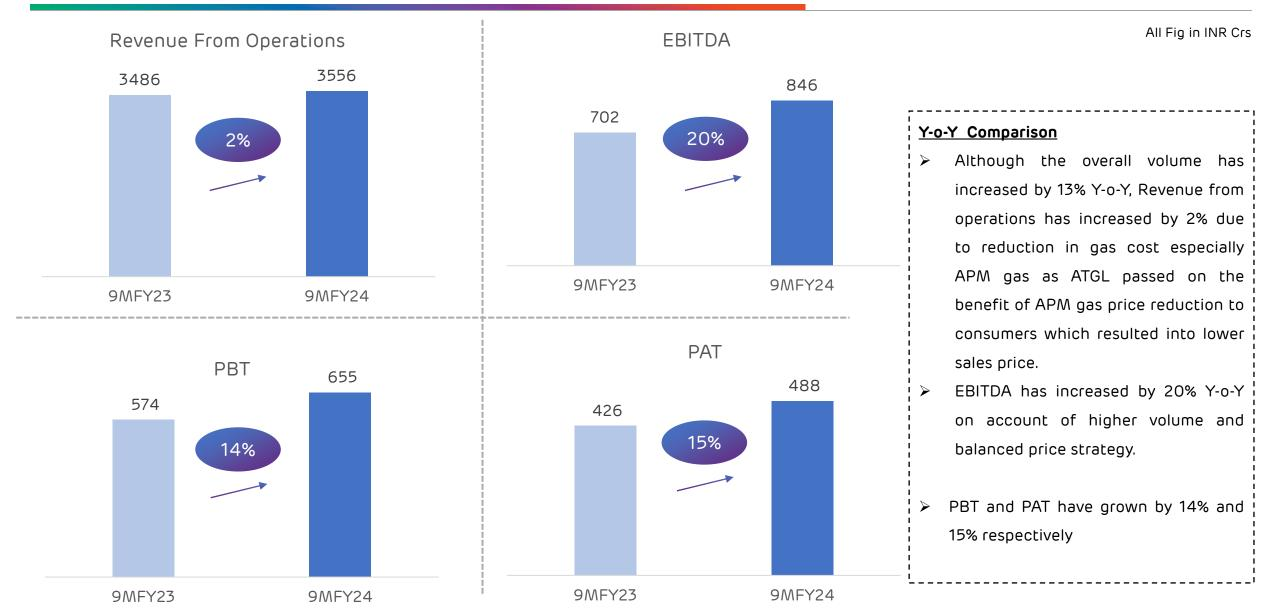
Gas Sourcing Update

- ATGL procured HPHT volumes (Domestic Gas) of
 ~0.35 MMSCMD for a period of 4 years
- HPHT price has reduced significantly to \$9.96/MMBTU w.e.f. 1st October 2023
- On account of higher CGD demand, there has been shortfall of ~22% in APM gas
- The shortfall of APM is being mitigated by competitively priced HPHT gas in ATGL portfolio

24

Key Financials -9MFY24 - Y-o-Y

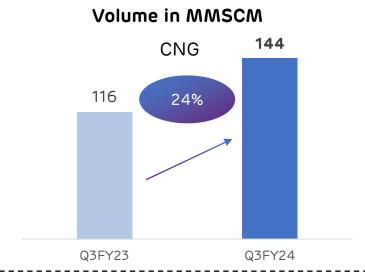




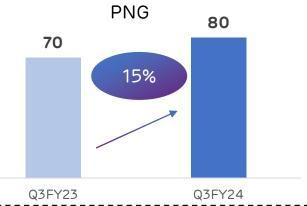
ADANI TOTAL GAS LIMITED

Volume & Financials -Q3FY24 - Y-o-Y

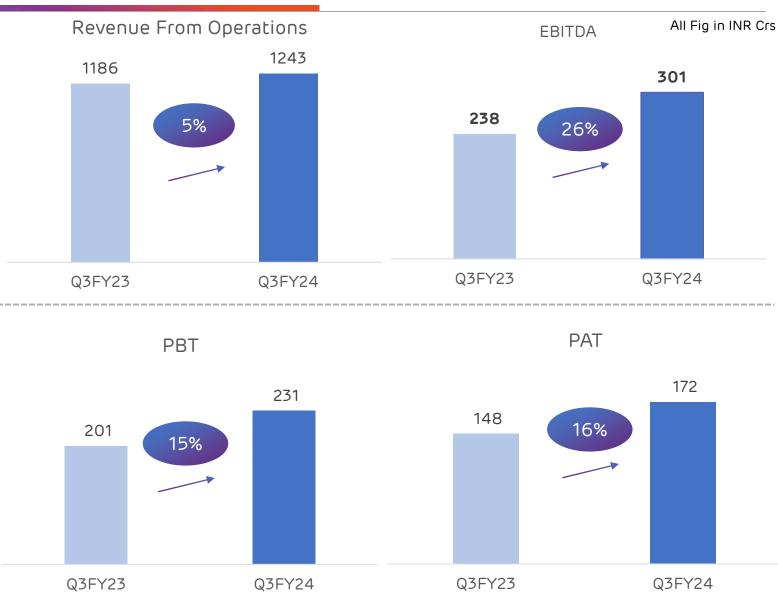




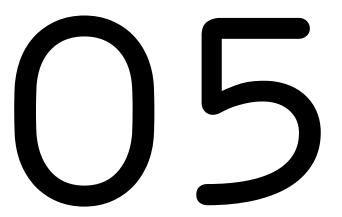
CNG Volume has increased by 24% Y-o-Y on account of reduction in CNG prices along with network expansion of CNG stations



PNG Volume has increased by 15% Y-o-Y mainly due to recovery in PNG industrial volume as ATGL offered better price proposition to its consumers







ESG Framework & Sustainability Update – 9MFY24

ATGL -Embarking towards Robust ESG Framework





Guiding principles



United Nations Global Compact

TCFD

Sustainable Development Goals

SBTi

GRI Standards

CDP disclosure

Policy Driven Governance

- Ε.
- Environment Policy
 - Environment Management System
- S
- Guidelines on Human Rights
- Corporate Social Responsibility Policy
- Occupational Health and Safety Policy
- G
- Code of Conduct Policy
- Board Diversity Policy
- · Related Party Transaction
- Whistle Blower Policy

Focus Areas (UNSDG)

- · GHG emission reduction
- Occupational Health & Safety
- Resource Conservation
- Local Procurement
- Stakeholder management
- Learning & Development
- Land use & Biodiversity

Our Commitment

- Solarizing of all our assets (Offices/CGS/CNG Station)
- Water conservation- Rain-water harvesting
- Replace Diesel run Cascade LCV/HCV to CNG
- Develop a Low Carbon Society Forestation and educate the community
- Paper less billing Help the environment by saving trees Implemented



Targets



Plant 2.7 Lakhs+ Trees, 120 school sessions/ year



1000+ Km of Methane leak detection survey



1.5 Mw of Solar by end of FY24



5 sites with Zero Waste to landfill Certification



Sustain 100% Decarbonization of Fleets

Key ESG Initiatives/Achievements



900 KWp Solar Installed

Adani Total Gas's

Corporate office

awarded with

IGBC "Gold"

Certification



1042 Km covered for methane leak detection & Repair



Golden Peacock award for HR Excellence



4500 Students
trained under
Greenmosphere
program



ATGL has received Climate Action Program – Committed

UN SDGs











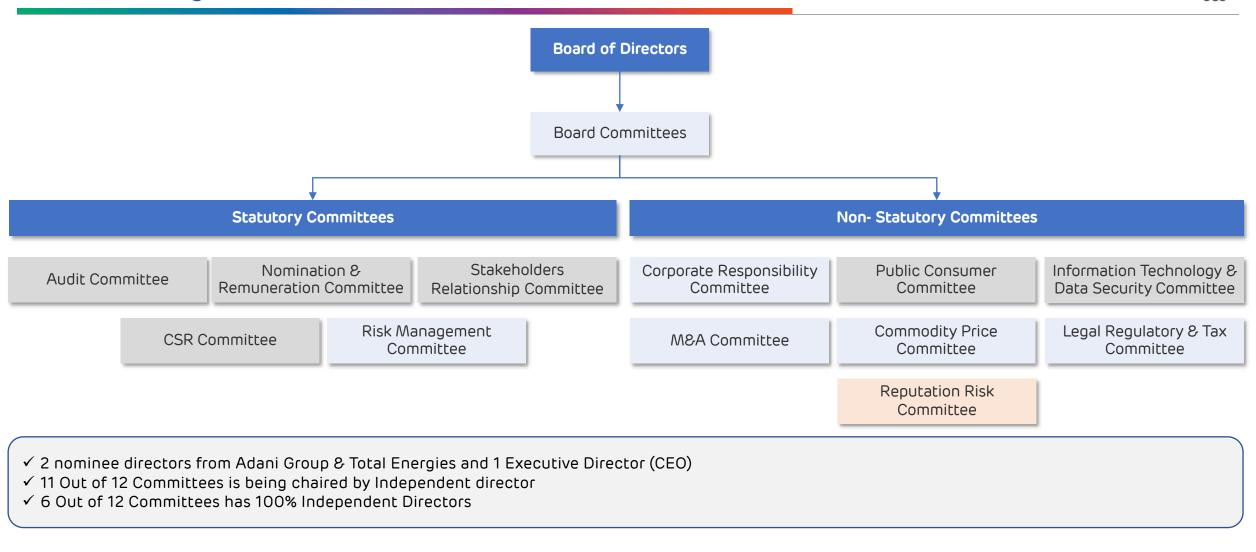






ATGL: Strong Governance Structure





Denotes 100% Independent Director
Committee

Chaired by Independent Director

Chaired by Non-Executive Director

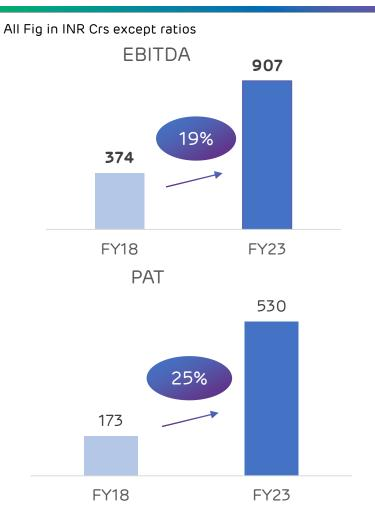
*Sub-Committee of Risk Management Committee



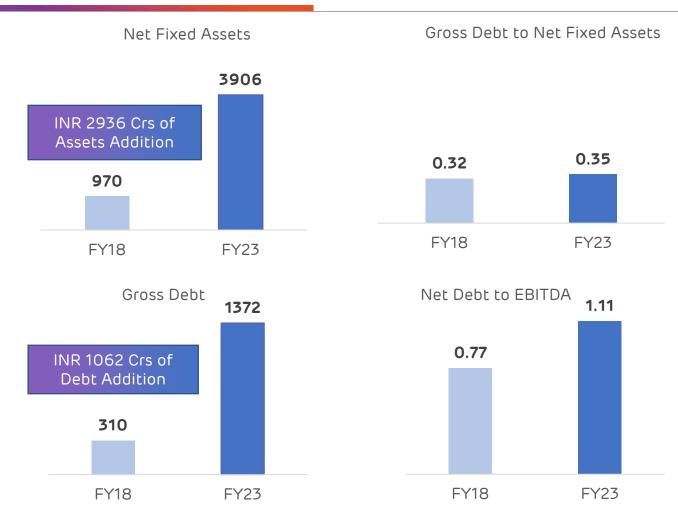
Rationale for Investment

ATGL: Strong Growth with Financial Discipline





Strong Operational Performance has led EBITDA growth of 19% CAGR and PAT of 25% CAGR



ATGL continues to have strong Balance sheet and follows robust financial prudence and has Net Debt to EBITDA ratio of 1.11 and Gross Debt to Fixed Assets at 0.35% which implies that assets are backed by lower leverage

ATGL: Well positioned for industry leading growth



Development ··

Operations

Value

Creation

Pan India presence

52 Geographical Areas
GAs spread pan India across 124
districts (incl. JVs¹)
>14% of India's population covered in
the GAs allocated

Strong Promoters

Adani & Total Energies² (37.4% each)
Provides significant synergies in both
project execution, fuel sourcing and
operations

Infrastructure Growth

Commissioned 19 GAs
18+ years of experience
Installed 11,712 inch-km of pipeline
505 CNG stations , PNG to over 7.87
lakh HHs + I&C units

Operational Excellence

Competitive Gas Sourcing

Flexible contracts to address volatility

Strong relationships with both

domestic & global suppliers

Centre of Excellence (COE) &

Technology enabled O&M

Digital platform - SOUL
Integrated Business Operations
Platform centre for monitoring entire
CGD network through SCADA

Customer Orientation

Reliability & Responsiveness
Focus on reliable gas supply,
Responsive consumer service coupled
with My AdaniGas app

Large Opportunity

Accelerated switch to natural gas
Strong uptick in adoption
Natural gas share in India's fuel mix to increase from 7% currently to 15% by 2030

ESG and Sustainability Focus

Greenmosphere: An initiative for carbon footprint reduction

Focus on expansion of low carbon verticals – EV Charging and Biogas.

High Return Ratios

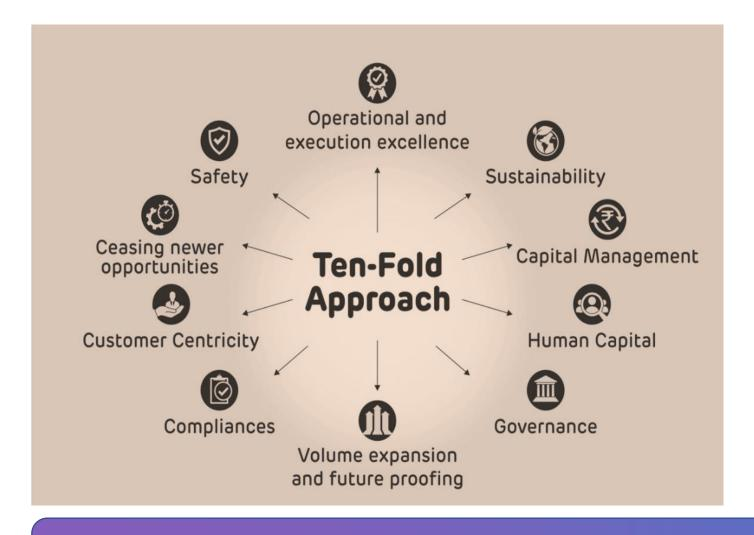
Balanced revenue mix enhances revenue visibility

Sequential roll-out & 4 existing matured GAs -> Internal accruals for capex resulting in faster payback

^{1. 50:50} JV between ATGL & Indian Oil Corporation Ltd. (IOAGPL) operates 19 GAs; 2. TotalEnergies Holdings SAS, worlds second largest LNG private player acquired 37.4% stake in ATGL in Feb-2020.

Our path of Growth with Goodness - 360°





Adani Total Gas: One of the Largest CGD player poised to leverage growth opportunity

The Ten-Fold Approach will Strengthen the Company's preparedness to address opportunities with de-risked speed

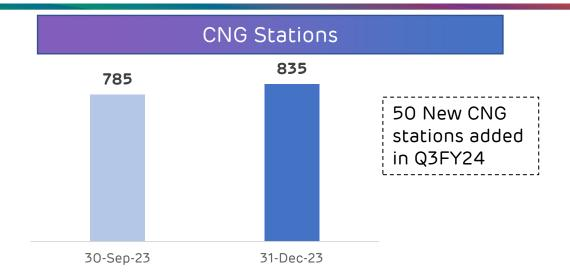
Building a Better Tomorrow through Expanding our Horizons to provide wider and Cleaner Energy to our consumers

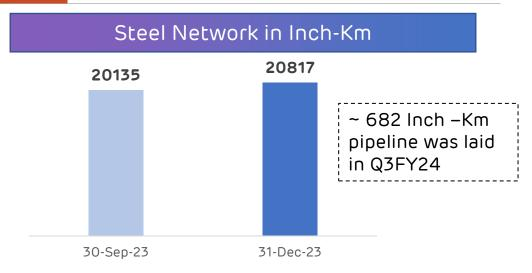


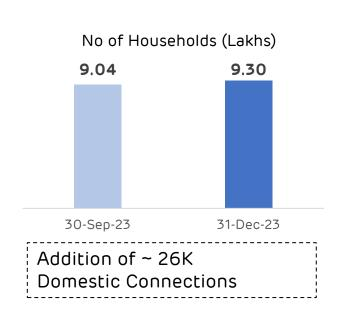
Annexure

Infrastructure Update - incl. JV - IOAGPL: As on 31 Dec 2023

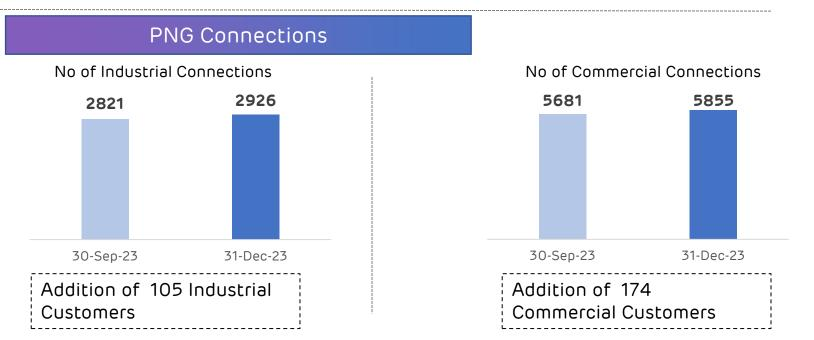








ADANI TOTAL GAS LIMITED



COLO - Co-Located

ATGL Key Financials: Income Statement Summary - Standalone (INR Cr)



	Quarter Ended			Nine Months Ended		Year Ended
Particulars	31-Dec-23	30-Sep-23	31-Dec-22	31-Dec-23	31-Dec-22	31-Mar-23
Revenue from Operations	1243	1178	1186	3556	3486	4683
Cost of good sold	824	775	856	2391	2501	3392
Operating & other expenses	131	124	99	350	310	421
Total Expenditure	955	899	955	2741	2811	3813
Op. EBIDTA	288	279	230	815	675	870
Other Income	13	10	8	31	27	37
EBIDTA	301	290	238	846	702	907
Interest Expenses	31	27	6	82	46	79
Depreciation & Amortization Expenses	38	37	31	108	82	113
Profit Before Tax	231	225	201	655	574	716
Total tax expense	59	57	53	168	148	186
Profit After Tax	172	168	148	488	426	530
Earning Per Share (In Rs.)	1.57	1.53	1.35	4.43	3.87	4.82

ATGL Key Financials: Income Statement Summary - Consolidated (INR Cr)



	Quarter Ended			Nine Months Ended		Year ended
Particulars	31-Dec-23	30-Sep-23	31-Dec-22	31-Dec-23	31-Dec-22	31-Mar-23
Revenue from Operations	1244	1179	1186	3558	3486	4683
Cost of goods sold	824	775	856	2392	2501	3392
Operating & other expenses	132	124	99	350	310	422
Total Expenditure	956	899	956	2742	2811	3814
Op.EBIDTA	288	280	230	816	675	870
Other Income	12	9	8	29	27	37
EBIDTA	300	289	238	845	702	907
Interest Expenses	31	27	6	82	46	78
Depreciation & Amortisation Expenses	39	38	31	109	82	113
PBT before share of profit from joint ventures	230	224	201	653	574	715
Share in Profit/ (Loss) from Joint Venture	5.4	5.7	2.1	13.7	23.3	17.4
Profit Before Tax	236	230	203	667	597	733
Total tax expense	59	57	53	168	148	186
Profit After Tax (Consolidated)	177	173	150	500	449	546
Earning Per Share (In Rs.)	1.61	1.57	1.37	4.54	4.08	4.97

ATGL: List of Location



ATGL GAs

	ATOL ONS	
S.No.	Geographical Area	State
1	Ahmedabad City and Daskroi Area	Gujarat
2	Vadodara (part)	Gujarat
3	Surendranagar (EAAA)	Gujarat
4	Barwala & Ranpur Talukas	Gujarat
5	Navsari (EAAA) , Surat (EAAA), Tapi (EAAA) & the Dangs	Gujarat
6	Kheda (EAAA) & Mahisagar	Gujarat
7	Porbandar	Gujarat
8	Burhanpur, Khandwa, Khargone and Harda districts	Madhya Pradesh
9	Alirajpur, Nandurbar and Barwani districts	Maharashtra and Madhya Pradesh
10	Akola, Hingoli and Washim districts	Maharashtra
11	Balasore, Bhadrak & Mayurbhanj	Odisha
11	Amravati and Yavatmal districts	Maharashtra
12	Bhandara, Gondiya and Garchiroli districts	Maharashtra
13	Chittorgarh (Other than Rawatbhata) & Udaipur Districts	Rajasthan
14	Bilwara & Bundi Districts	Rajasthan
15	Nuh & Palwal	Haryana
16	Bhiwani, Charkhi Dadri & Mahendragarh Districts	Haryana
17	Faridabad	Haryana
18	Khurja	Uttar Pradesh
19	Jhansi (EAAA), Bhind, Jalaun, Lalitpur and Datia	Uttar Pradesh, Madhya Pradesh
20	Tikamgarh, Niwari, Chattarpur and Panna districts	Madhya Pradesh
21	Anuppur, Bilaspur and Korba	Madhya Pradesh, Chhattisgarh
22	Gumla, Latehar, Lohardaga, Simdega, Garhwa and Khunti districts	Jharkhand
23	Jashpur, Raigarh, Janjgir-Champa and Mahasamund districts	Chhattisgarh
24	Mungeli, Bemetara, Durg, Balod and Dhamtari districts	Chhattisgarh
25	Kabirdham, Raj Nandgaon and Kanker districts	Chhattisgarh
26	Kokrajhar, Dhubri, South SalmaraMankachar and Goalpara districts	Assam
27	Baksa, Barpeta, Bongaigaon, Chirang, Nalbari and Bajali districts	Assam
28	Nagaon, Morigaon, Hojai, Karbi Anglong and West Karbi Anglong districts	Assam
29	Koraput, Malkangiri, and Nabarangpur districts	Odisha
31	Cuddalore, Nagapatinam & Tiruvarur Districts	Tamil Nadu
32	Tiruppur District	Tamil Nadu
33	Udupi District	Karnataka

IOAGPL GAs

S.No.	Geographical Area	State
1	Panchkula (EAAA), Sirmaur Districts, Shimla & Solan (EAAA) District	Haryana
2	Chandigarh	Chandigarh
3	Udham Singh Nagar	Uttarakhand
4	Panipat	Haryana
5	Allahabad (EAAA), Bhadohi & Kausambi Districts	Uttar Pradesh
6	Prayagraj	Uttar Pradesh
7	Bulandshahr (EAAA), Aligarh & Hathras Districts	Uttar Pradesh
8	Bulandshahar (Part)	Uttar Pradesh
9	Jaunpur and Ghazipur Districts	Uttar Pradesh
10	Gaya & Nalanda Districts	Bihar
11	Burdwan District	West Bengal
12	Dharwad	Karnataka
13	South Goa	Goa
14	Daman	Daman & Diu
15	Ernakulum	Kerala
16	Kozhikode & wayanad Districts	Kerala
17	Malappuram Districts	Kerala
18	Kannur, Kasargod & Mahe Districts	Kerala
19	Palakkad & Thrissur Districts	Kerala

ADANI TOTAL GAS LIMITED

Legal Disclaimer



Certain statements made in this presentation may not be based on historical information or facts and may be "forward-looking statements," including those relating to general business plans and strategy of Adani Total Gas Limited ("ATGL"), its future outlook and growth prospects, and future developments in its businesses and competitive and regulatory environment, and statements which contain words or phrases such as 'will', 'expected to', etc., or similar expressions or variations of such expressions. Actual results may differ materially from these forward-looking statements due to a number of factors, including future changes or developments in its business, its competitive environment, its ability to implement its strategies and initiatives and respond to technological changes and political, economic, regulatory and social conditions in India. This presentation does not constitute a prospectus, offering circular or offering memorandum or an offer, or a solicitation of any offer, to purchase or sell, any shares and should not be considered as a recommendation that any investor should subscribe for or purchase any of ATGL's shares. Neither this presentation nor any other documentation or information (or any part thereof) delivered or supplied under or in relation to the shares shall be deemed to constitute an offer of or an invitation by or on behalf of ATGL. ATGL, as such, makes no representation or warranty, express or implied, as to, and does not accept any responsibility or liability with respect to, the fairness, accuracy, completeness or correctness of any information or opinions contained herein. The information contained in this presentation, unless otherwise specified is only current as of the date of this presentation.

ATGL assumes no responsibility to publicly amend, modify or revise any forwardlooking statements, on the basis of any subsequent development, information or events, or otherwise. Unless otherwise stated in this document, the information contained herein is based on management information and estimates. The information contained herein is subject to change without notice and past performance is not indicative of future results. ATGL may alter, modify or otherwise change in any manner the content of this presentation, without obligation to notify any person of such revision or changes. No person is authorized to give any information or to make any representation not contained in and not consistent with this presentation and, if given or made, such information or representation must not be relied upon as having been authorized by or on behalf of ATGL. This presentation is strictly confidential. This presentation does not constitute an offer or invitation to purchase or subscribe for any securities in any jurisdiction, including the United States. No part of its should form the basis of or be relied upon in connection with any investment decision or any contract or commitment to purchase or subscribe for any securities. None of our securities may be offered or sold in the United States, without registration under the U.S. Securities Act of 1933, as amended, or pursuant to an exemption from registration therefrom. This presentation is confidential and may not be copied or disseminated, in whole or in part, and in any manner. This presentation contains translations of certain Rupees amounts into U.S. dollar amounts at specified rates solely for the convenience of the reader.

Investor Relations

Mr. Priyansh Shah

Investor Relations

Priyansh.shah@Adani.com

+91 79 6624 3054

ADANI TOTAL GAS LIMITED



THANKYEU