



# Automotive Axles Limited

22<sup>nd</sup> November, 2019

# **Snapshot FY19**



FY19: REVENUE - ₹1,942 Cr; EBIDTA - ₹228 Cr (11.7%); PBT - ₹181 Cr (9.3%)



MANUFACTURING LOCATIONS - 4 Manufacturing locations: Mysore, Jamshedpur, Pantnagar, Hosur



EQUITY SHARE: Meritor Inc, USA – 35.5%, Kalyani Group – 35.5%, Public – 29%



WORKFORCE - 2,000+ employees



CUSTOMERS – All major CV, specialty and defense OEMs

PRO

PRODUCTS – Axles, brakes and suspension systems



MARKET POSITION - #1 in Axles (independent) & #2 in Brakes





### **Diverse End Markets and Major Customers**

#### **Diverse End Markets**



#### **Major Customers**



🕖 Mahindra



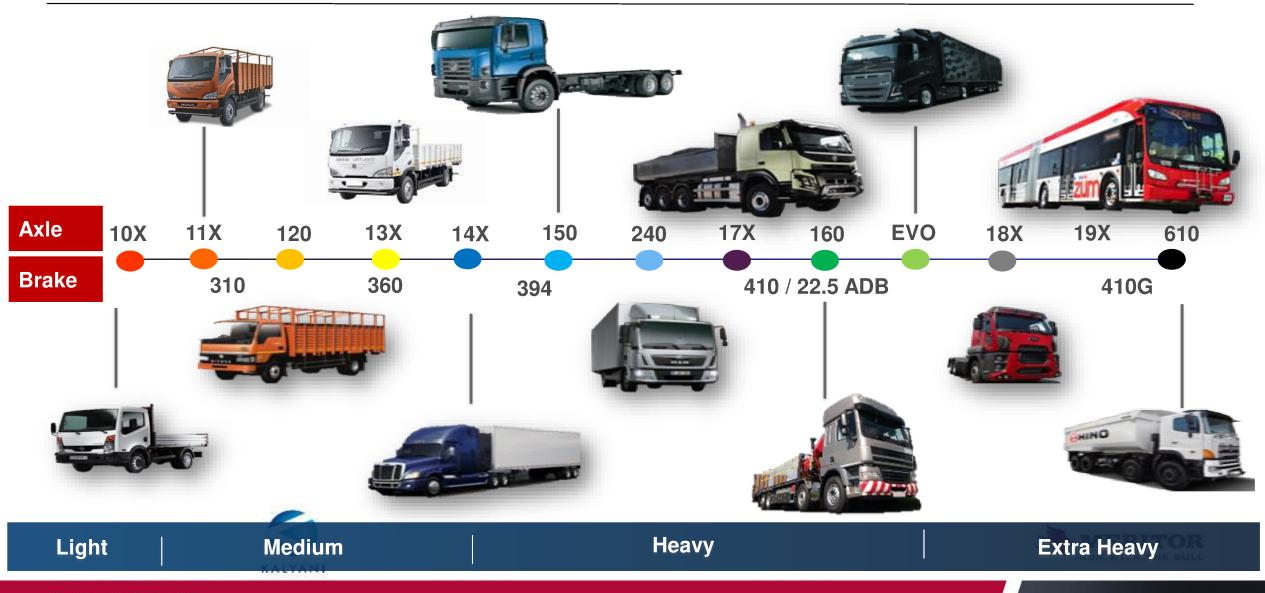
#### DAIMLER

Daimler India Commercial Vehicles Pvt. Ltd.



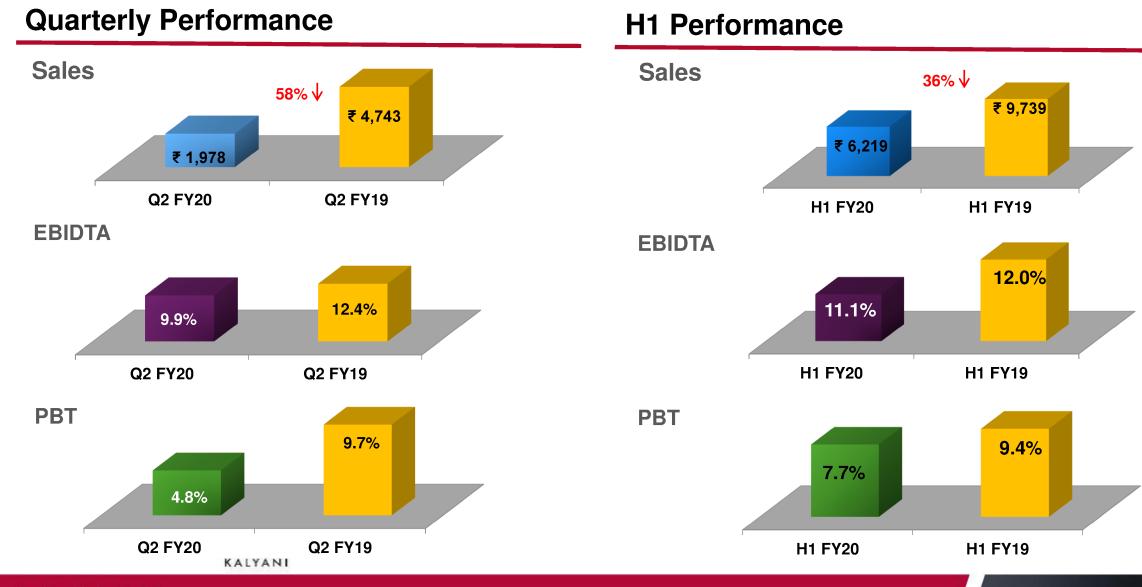
KALYANI

#### **Most Comprehensive Axle & Brake Offerings**



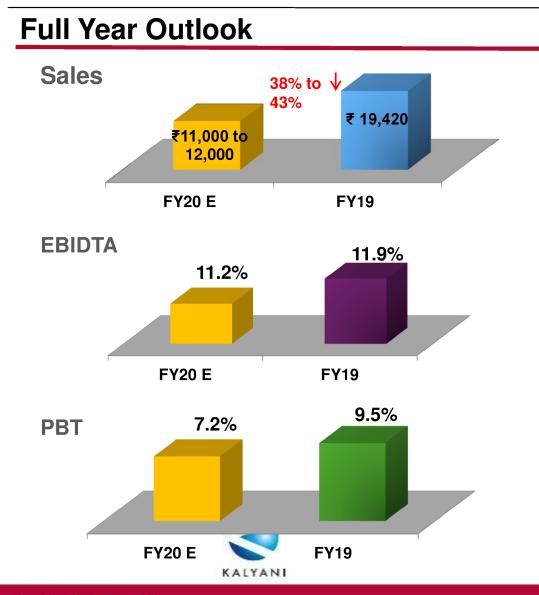
### **Financials**

Values in INR Mn



Proprietary ©Meritor, Inc., 2019

# 2020 Outlook



#### Key Highlights

#### Revenue:

- Market degrowth of 57% YOY Q2 FY19 Vs Q2 FY20
- Revenue 58% degrowth YOY Q2 FY19 Vs Q2 FY20
- Revenue FY20 estimated to degrow by 38% to 43% approximately compared to market degrowth of ~49%

#### EBITDA:

- Operating margin improved compared to YOY & QOQ
- Mission 22 Strategic plans on Growth, New product Development, Material performance and cost control to improve EBITDA margin
- Continuous focus on cost control and productivity
  improvement
- EBITDA estimated to be 11~11.2% for FY20 compared to 11.9% in FY19

#### <u>PBT:</u>

- No working capital borrowing in FY19
- PBT might get impacted due to higher depreciation and interest cost in FY20
- <u>Continuous focus on cost reduction initiatives</u>

- Cost reduction
- Share Of Business improvement
- Product Development
- Process Optimization







### **Awards & Recognition**

Awarded Best Product Development Performance By Mahindra



Page 8 | 11/22/2019



**Recognized for Best VOR Support By Tata Motors** 





