

RAMKRISHNA FORGINGS LIMITED

Date: 20 October, 2023

То	То
The Listing Department	The Listing Department
BSE Limited	National Stock Exchange of India Limited
Phiroze Jeejeebhoy Towers,	"Exchange Plaza" C-1, Block G,
Dalal Street,	Bandra-Kurla Complex, Bandra (E),
Mumbai – 400 001	Mumbai- 400 051
BSE SCRIP CODE: 532527	NSE SYMBOL: RKFORGE

Dear Sir/Madam,

# Sub: <u>Disclosure of Material Event / Information under Regulation 30 of SEBI (Listing Obligations and Disclosure Requirements) Regulations, 2015 – Corporate Presentation</u>

Pursuant to Regulation 30 of the Securities and Exchange Board of India (Listing Obligations and Disclosure Requirements) Regulations, 2015, please find enclosed a copy of the corporate presentation for your records.

Copy of the presentation shall also be uploaded on the website of the Company at <u>www.ramkrishnaforgings.com</u>.

We request you to take the aforementioned information on record and oblige.

Thanking you,

Yours faithfully, For Ramkrishna Forgings Limited

Rajesh Mundhra Company Secretary & Compliance Officer ACS: 12991



**REGISTERED & CORPORATE OFFICE** 

23 CIRCUS AVENUE, KOLKATA 700017, WEST BENGAL, INDIA

PHONE : (+91 33)4082 0900 / 7122 0900, FAX : (+91 33)4082 0998 / 7122 0998, EMAIL : info@ramkrishnaforgings.com, WEB : www.ramkrishnaforgings.com CIN NO. :L74210WB1981PLC034281



Ramkrishna Forgings Limited

**Corporate Presentation – October 2023** 















# **About Ramkrishna Forgings**

0 SMS

阳月

NAGr

ERNNING

# Second largest forging player in India<sup>1</sup>

### **Vision, Mission & Core Values**

#### Vision



To Create Value for all business partners, shareholders and customers in all areas of business Ramkrishna Forgings Limited is associated while demonstrating world-class standards of Sustainability, Social Responsibility and Governance

#### Mission



To be the most preferred supplier of forged, rolled, machined, fabricated and cast products for all end use industries like Railways, Automotive, Earth Moving, Mining, Farm Equipment, Oil & Gas and General Engineering globally by supplying products meeting highest quality standards at highly competitive costs



#### **Core Values**

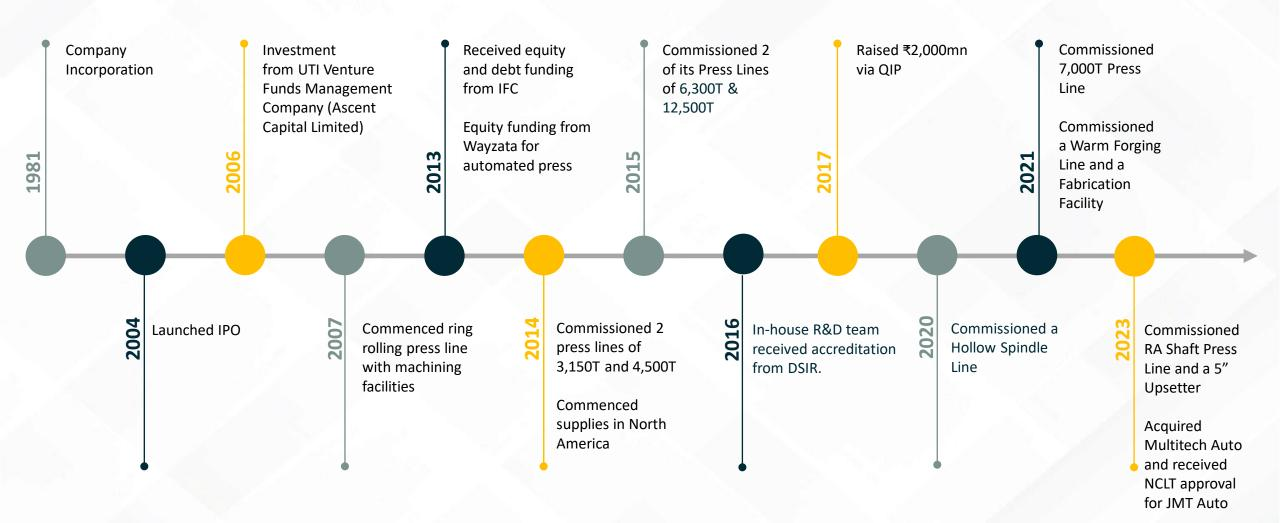
Customer centric approach Continual improvements in systems Commitment to human development

<sup>1</sup>in terms of revenues, as of March 31, 2022 (Source : CRISIL report)





# Journey till date



Note: T - Tonnes

# Ramkrishna Forgings – At a Glance\*





Largest Forging Company in India<sup>1</sup>



#### 2,000+

Products across Auto and Non-Auto Components 20 Countries served with strong footprints in North America and Europe



#### 40+ years

Promoter's experience in the Forging industry





134,654T

Sales Volume

₹ 319,289.51 Lakhs

Revenue from Operations **1** 37.61% YoY



**Financial Metrics** 

₹ 69,231.88 Lakhs / 21.68% EBITDA<sup>2</sup> / EBITDA<sup>2</sup> \$ 33.91% YoY / Margin%



19.97%

ROCE<sup>3</sup>

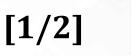


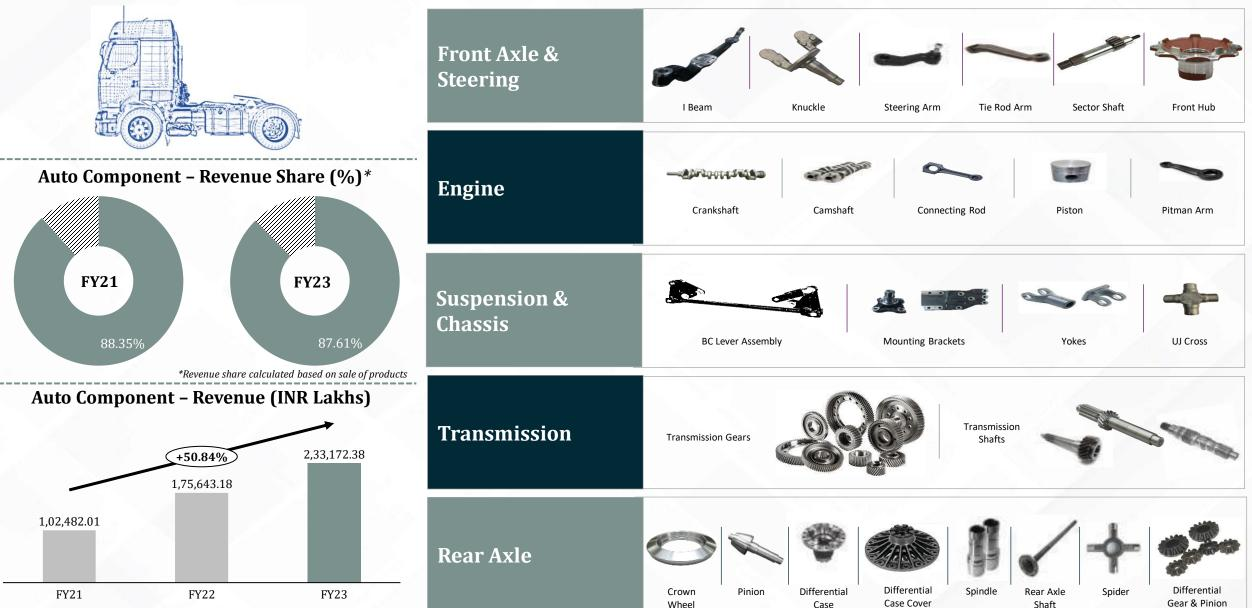
18.77%

ROE<sup>3</sup>

\*Data as on / for year ending March 31, 2023 and on consolidated basis unless stated otherwise; <sup>1</sup>in terms of revenues, as of March 31, 2022 (Source : CRISIL report); <sup>2</sup>EBITDA = [PBT+Depreciation+Finance Cost-Other Income – Loss of share of JV] and EBITDA Margin = EBITDA divided by Revenue from Operations; <sup>3</sup>ROCE – EBIT divided by Capital Employed and ROE – Net Income divided by Shareholder's Equity; <sup>4</sup>as on September 30, 2023

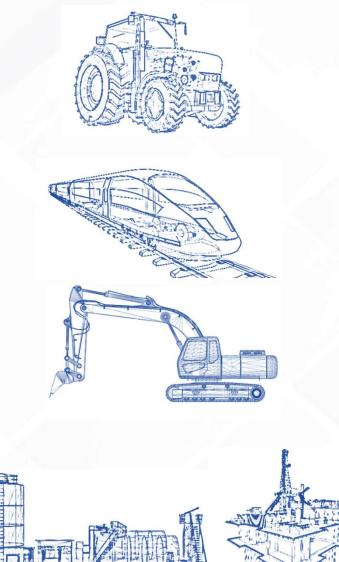
# A large and a diversified product portfolio across Auto...





Corporate Presentation\_2023

# And Non-Automotive Categories



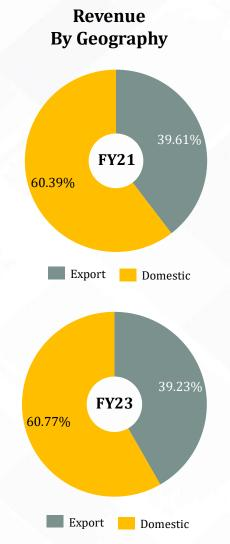
Tractors & Tillers		1,2,3 & 4 Cyl Forged Crankshafts	s	Rear Axle	Crown Wheel	Transmission
Earth Moving				Shafts	& Pinion	Shafts & Gear
Railways	Bucket Backhoe Bucket Bogie Frame - LHB	Shovel Track Link	Track Roller B Bogie Frame Euro Project	Bogie F		ift Bearing Centre
Energy	Wing Nut Valve	T Bolt re Bonnet Socket Joint	Conted Crusher Hammer		/alve Seat- 5 inch	Tee Forging
Non-Auto Component –		%)* Noi /////		ponent – Rev	venue (INF	≀Lakhs)
11.65% FY21	12.39% FY23		_	<b>+56.20%</b> 24,482.41	> 3	32,979.75
		15	3,516.94			
	share calculated based on sale c					

Corporate Presentation\_2023

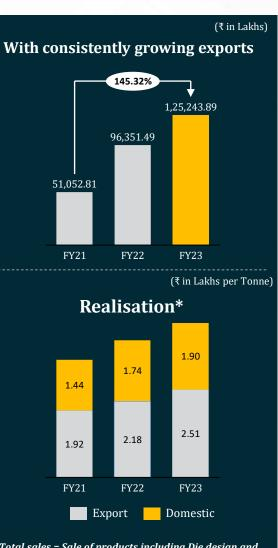
[2/2]

# ... enjoying growing global footprints

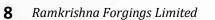




Exports catering to countries majorly in North America and Europe



\*Total sales = Sale of products including Die design and preparation changes, Sales of Scrap, Foreign exchange difference. It excludes fabrications sales and ocean freight; Production is saleable production in tonnes



# **Strategically located Manufacturing Infrastructure**



#### Proximity to automobile manufacturing hubs, key suppliers & key export hubs

- RKFL's facilities in eastern India are located in close proximity to automobile manufacturing hubs and key suppliers of raw material
  - Less chance of supply interruptions
  - Lower logistics cost (~300 km to Kolkata port & ~270 km to Haldia port)
  - Reduced working capital requirements

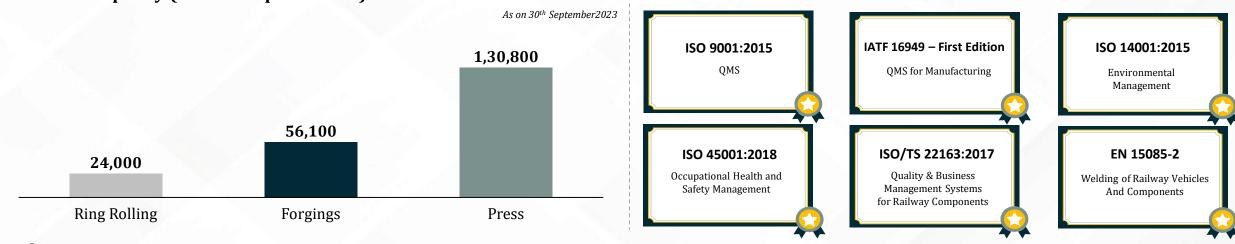
#### All facilities located within the same region

- o Better integration resulting in efficient processes
- Improved coordination
- o Overall cost savings, including administrative costs

#### Availability of labor

- o Eastern region is the industrial center of India
- Low cost labor easily available
- $\circ~$  Lower dependency on migrant laborers

#### ...with multiple accreditation and certifications



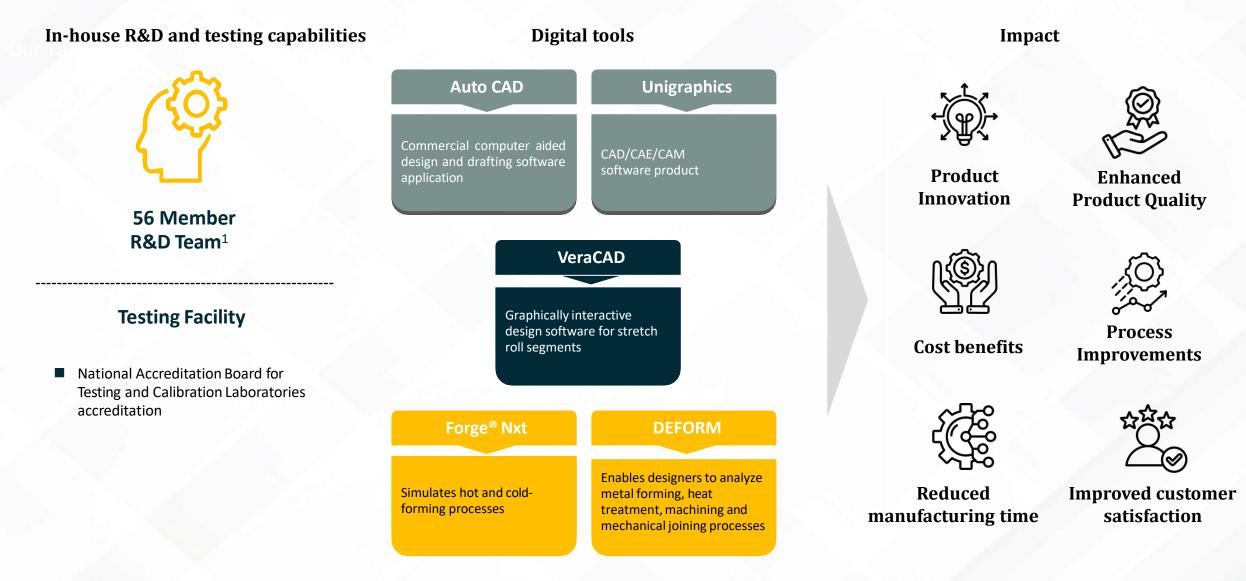
**9** Ramkrishna Forgings Limited

**Installed Capacity (in Tonnes per annum)** 

#### Corporate Presentation\_2023

# Technology powered by in-house R&D and testing capabilities





<sup>1</sup>As of March 31, 2023

# **Growth Strategies**

@SMS

WAGNER BANNING

# Multiple vectors to accentuate growth and increase profitability



#### **Global Markets**

Further enhance geographic presence to capture global market opportunities

#### **Diversification Strategy**

2

3

Continue the diversification strategy with increasing focus on non-automotive categories

#### Focus on EV

Focus on increasing revenue share of EV business



#### **Expanding Capabilities**

Expand our manufacturing capacities

#### **Inorganic Opportunities**

Explore inorganic opportunities offering strategic benefits 5

4

# Accelerated growth through inorganic/strategic initiatives



Target	Rationale/Synergistic Benefits				
MULTITECH AUTO PVT. LTD.	<ul> <li>Enable to manufacture and supply the entire differential assembly and trailer axle assembly consisting of Castings and Forgings</li> <li>Strengthen presence in Passenger Vehicles (PV), Light Commercial Vehicles (LCV) &amp; Heavy Commercial Vehicles (HCV) segment</li> </ul>				
Tsuyo	<ul> <li>Tsuyo - a Mid-Drive BLDC and IPM based motor topologies and a Make-In-India start-up company engaged in powertrain solutions for electric vehicles</li> <li>It will aid in expanding its facilities for the manufacture of motors, compatible controllers</li> </ul>				
TITAGARH	<ul> <li>Ramkrishna Forgings &amp; Titagarh Rail Systems Consortium receives Letter Of Acceptance for manufacturing and supplying of forged wheels for the Indian Railways</li> <li>Ramkrishna Forgings holds 51%<sup>1</sup> in the Joint Venture and is a lead partner in this railway contract</li> <li>It will establish a manufacturing plant in India for the production of 228,000 forged wheels per annum</li> </ul>				
JMT AUTO LTD.	<ul> <li>Proposed to acquire JMT Auto Limited ("JMT"), a listed entity, pursuant to an order dated August 21, 2023 passed by the National Company Law Tribunal, New Delhi under the Insolvency and Bankruptcy Code, 2016, as amended approving the resolution plan</li> </ul>				
ACIL LTD.	<ul> <li>Proposed to acquire ACIL Limited pursuant to the corporate insolvency process under the IBC Code.</li> <li>Our resolution plan submitted for the corporate insolvency resolution of ACIL, has been approved by the committee of creditors of ACIL on August 14, 2019 under the terms of the IBC and this proposed acquisition is subject to obtaining necessary approval from the National Company Law Tribunal, New Delhi.</li> </ul>				

# **Financial Performance**

@SMS

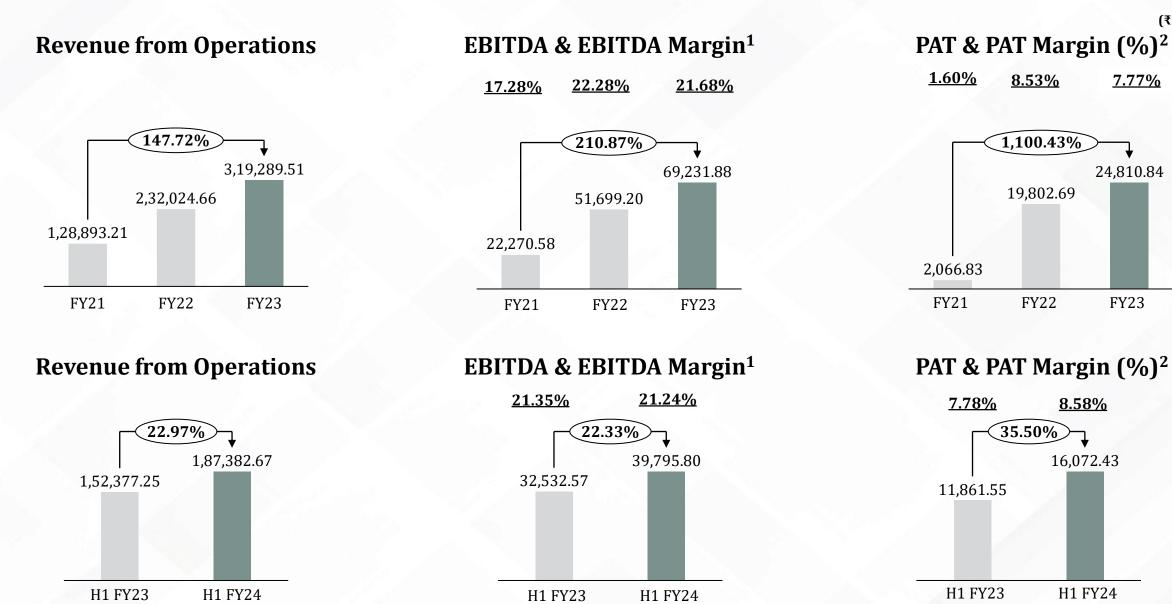
WAGNER BANNING

# Key performance indicator (Consolidated)



7.77%

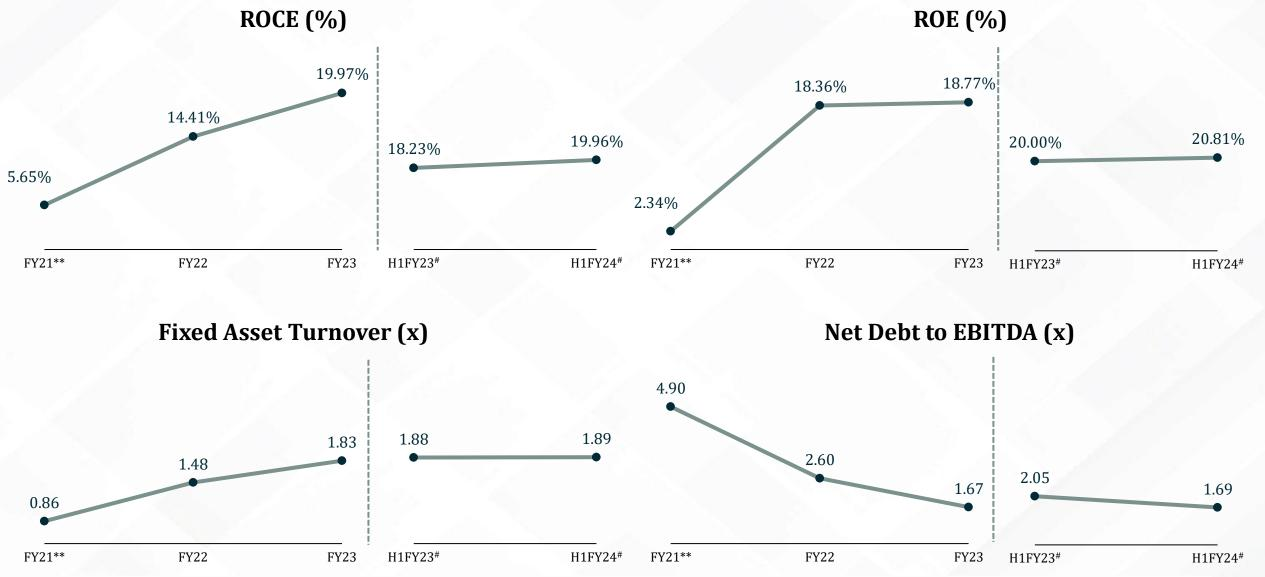
**FY23** 



<sup>1</sup>EBITDA = [PBT+Depreciation+Finance Cost-Other Income – Loss of share of JV] and EBITDA Margin = EBITDA divided by Revenue from Operations; <sup>2</sup>PAT Margin = PAT / Revenue from Operations

# **Strong key ratios**





ROCE- EBIT Less Other Income / (Net Debt + Equity); Net Debt to EBITDA- Net Debt/ EBITDA; FATR- Revenue / Fixed Assets (Net); ROE – Net Profit / Networth; \*\*FY21 Performance impacted due to COVID-19 induced lockdown; #H1FY23 & H1FY24 numbers are annualized

# **Experienced Board**



#### **Board of Directors**



Mr. Mahabir Prasad Jalan Director



Mr. Naresh Jalan **Managing Director** 



Mr. Pawan Kumar Kedia Whole-time Director



Mr. Chaitanya Jalan Whole-time Director



Mr. Lalit Kumar Khetan Whole-time Director



Mr. Amitabha Guha **Independent Director** 



Mr. Ram Tawakya Singh **Independent Director** 



Mr. Partha Sarathi Bhattacharyya **Independent Director** 



Mr. Sandipan Chakravortty **Independent Director** 



Mr. Ranaveer Sinha **Independent Director** 



Mr. Yudhisthir Lal Madan **Independent Director** 



Mr. Padam Kumar Khaitan **Independent Director** 



Mr. Sanjay Kothari **Independent Director** 



Ms. Rekha Bagry **Independent Woman Director** 



# OSMS WAGNER ERNNING Appendix

# **Consolidated Income Statement**



Particulars (₹ in lakhs)	FY21	FY22	FY23	H1 FY23	H1 FY24
Revenue from Operations	1,28,893.21	2,32,024.66	3,19,289.51	1,52,377.25	1,87,382.67
Cost of Material consumed	64,044.84	1,16,072.88	1,61,053.28	77,201.42	98,818.50
Gross Profit	64,848.37	1,15,951.78	1,58,236.23	75,175.83	88,564.17
Gross Profit Margin	50.31%	49.97%	49.56%	49.34%	47.26%
Employee benefits expense	9,601.35	12,723.72	15,772.11	7,887.63	9,541.23
Power and Fuel	9,358.51	15,240.41	18,791.87	8,915.23	10,710.44
Other Expenses	23,617.93	36,288.45	54,440.37	25,840.40	28,516.70
EBITDA	22,270.58	51,699.20	69,231.88	32,532.57	39,795.80
EBITDA Margin	17.28%	22.28%	21.68%	21.35%	21.24%
Other Income	558.97	145.91	395.68	142.13	882.20
Depreciation and amortisation expenses	11,670.44	16,935.32	20,163.97	9,682.58	11,804.38
EBIT	11,159.11	34,909.79	49,463.59	22,992.12	28,873.62
EBIT Margin	8.66%	15.05%	15.49%	15.09%	15.41%
Finance Costs	7,984.91	9,589.76	12,019.77	5,544.65	7,491.40
Share of loss of joint venture (JV)		-			38.29
Profit before Tax	3,174.20	25,320.03	37,443.82	17,447.47	21,343.93
Profit before Tax Margin	2.46%	10.91%	11.73%	11.45%	11.39%
Tax expense	1,107.37	5,517.34	12,632.98	5,585.92	5,271.50
Profit After Tax	2,066.83	19,802.69	24,810.84	11,861.55	16,072.43
Profit After Tax Margin	1.60%	8.53%	7.77%	7.78%	8.58%

**19** Ramkrishna Forgings Limited

\*Note: Cost of Material consumed Calculation: Cost of Material Consumed + Cost of Services + Purchase of traded goods + Increase in inventories of finished goods, work in progress, traded goods and scrap; <sup>2</sup>EBITDA = [PBT+Depreciation+Finance Cost-Other Income – Loss of share of JV]

Corporate Presentation\_2023

# **Consolidated Balance Sheet**



Particulars (₹ in lakhs)	FY21	FY22	FY23	H1 FY23	H1 FY24
Net block (Property, plant and equipment + Capital work-in-progress)	1,49,981.31	1,56,576.93	1,74,772.26	1,61,810.28	1,98,254.92
Goodwill + Intangible assets + Right-of-use assets	1,617.78	3,691.23	3,570.69	4,087.91	18,901.61
Investments	10.50	10.50	10.50	10.5	1,031.95
Other non-current assets	3,458.66	7,434.85	9,650.78	8,379.76	14,372.87
Total non - current assets	1,55,068.25	1,67,713.51	1,88,004.23	1,74,288.45	2,32,561.35
Inventories	43,814.42	70,911.53	90,690.71	84,067.26	1,02,400.95
Investments	· · · · ·	5,500.00	-	-	56.98
Trade receivables	57,289.94	89,061.05	77,521.75	79,573.57	90,071.59
Cash and cash equivalents+ Bank balances	6,845.68	3,841.92	4,730.13	558.80	6,482.31
Other current assets	7,422.27	11,335.05	12,096.87	12,694.28	16,534.38
Total current assets	1,15,372.31	1,80,649.55	1,85,039.46	1,76,893.91	2,15,546.21
Total assets	2,70,440.56	3,48,363.06	3,73,043.69	3,51,182.36	4,48,107.56
Total equity	88,258.50	1,07,838.55	1,32,176.32	1,18,612.20	1,54,455.73
Borrowings	66,993.80	86,907.06	75,758.50	72,779.13	85,533.32
Lease liabilities	384.06	2,282.65	2,054.09	2,630.95	2,727.15
Other non-current liabilities	8,299.17	9,058.77	16,034.13	11,670.01	17,679.78
Total non-current liabilities	75,677.03	98,248.48	93,846.72	87,080.09	1,05,940.25
Borrowings	55,865.44	72,204.57	54,974.02	66,011.28	67,115.98
Lease liabilities	34.22	431.53	552.98	505.15	762.22
Trade payables	43,301.06	60,818.20	79,150.60	70,839.53	97,141.21
Other current liabilities	7,304.31	8,821.73	12,343.05	8,134.11	22,692.17
Total current liabilities	1,06,505.03	1,42,276.03	1,47,020.65	1,45,490.07	1,87,711.58
Total equity & liabilities	2,70,440.56	3,48,363.06	3,73,043.69	3,51,182.36	4,48,107.56

# **Consolidated Cash Flow**



Particulars (₹ in lakhs)	FY21	FY22	FY23	H1 FY23	H1 FY24
Cash Flow from Operating Activities					
Profit before Tax	3,174.20	25,320.03	37,443.82	17,447.47	21,382.22
Adjustment for Non-Operating Items	18,921.41	24,673.62	27,992.50	13,189.18	17,174.52
Operating Profit before changes in operating assets and liabilities	22,095.61	49,993.65	65,436.32	30,636.65	38,556.74
Changes in operating assets and liabilities	-8,006.21	-40,937.27	15,925.83	8,665.84	-1,635.84
Cash Generated from Operations	14,089.40	9,056.38	81,362.15	39,302.49	36,920.90
Less: Direct Taxes paid	-135.95	-4,750.68	-6,833.83	-3,268.63	-7,038.54
Net Cash from Operating Activities	13,953.45	4,305.70	74,528.32	36,033.86	29,882.36
Cash used in Investing Activities	-22,167.69	-35,442.46	-29,919.23	-9,887.48	-48,806.31
Cash Flow from Financing Activities	14,684.16	28,019.60	-43,773.88	-29,434.93	16,917.81
Net increase/ (decrease) in Cash & Cash equivalent	6,469.92	-3,117.16	835.21	-3,288.55	-2,006.14
Opening Cash and cash equivalents	264.62	6,734.54	3,617.38	3,617.38	4,452.59
Closing Cash and cash equivalents	6,734.54	3,617.38	4,452.59	328.83	2,446.45

# **Our Commitment**

OSMS WAGNER BANNING

# Delivering shared value to planet, people and stakeholders through our ESG Vision



#### ENVIRONMENTAL CONSCIOUSNESS

We will take sustained efforts towards creating a healthy planet by reducing our carbon footprint, mitigating climate change and optimizing our business operations

#### VALUABLE PARTNERSHIPS

Develop relationships with our suppliers through assessments, collaborations, capacity building and develop a resilient supply chain

#### **REWARDING WORKPLACE**

We value a diverse workforce and work towards creating a healthy workplace where talent is developed, recognized and rewarded

# 

#### ROBUST GOVERNANCE

Following an effective governance model and focus on business integrity to achieve business & sustainability goals

#### **EMPOWERED COMMUNITIES**

Ensuring positive relationships with our communities and contributing to their welfare by reducing inequality, promoting education, health and gender equality

#### We are aligned with UNSDGs



# Preserving and protecting the environment across our operations



#### **Our Targets**

- Decrease in overall waste through the 3R approach
- Increase recycling of water
- Increase of energy use from renewable sources
- Achieve Carbon Neutral across scope 1 & 2

#### **Our Approach**

- Establishing effluent treatment plant and sewage treatment plant across plant premises
- Evaluating the impact of our products on the environment through life-cycle analysis
- Transitioning to renewable sources of energy
- Integrating energy-efficient technologies across manufacturing and operational processes
- Installation of APFC Panel and replacement of old motor pumps to improve the power factor and efficiency level

#### Our Achievements so far

# **260 KLD** Effluent Treatment Plant Capacity

**127 KLD** Sewage Treatment Plant Capacity

**8000 + litres** Water recycled till date in FY24

# 0.91 MW

Roof-top solar power plant installed. Another 7.82 MW is under the installation process

# 8000 + KL

An underground tank has been constructed for rainwater harvesting

# Aspiring to be employer and partner of choice



#### **Our Targets**

- Launch of wellbeing program focused on employees' mental and physical health
- Ensure majority of suppliers are within the same Indian state of the manufacturing plants
- Increase in employee volunteering participation
- Train and employ persons/youth from local villages

#### **Our Approach**

- Facilitating "Swachh Bharat Abhiyan" through the "Keep Your City Clean Project"
- Identifying critical suppliers by setting up a vendor categorization criteria
- Evaluating supply chain risks through supplier ESG assessments
- Conducting supplier categorization capacitybuilding workshops for internal employees

#### Our Achievements so far

# **60 litter bins**

Installed and maintained in Jamshedpur

# INR 394.21 lakhs

Spent on CSR Activities in H1FY24

**Ongoing** Supplier categorization and assessments

# Aspiring to be employer and partner of choice



#### **Our Targets**

- Train all permanent employees to live the values to be set out in a Code of Conduct
- Raise the bar to drive business growth and deliver on ESG vision
- Increase the women representation in the leadership team

#### **Our Approach**

- Implement company-wide employee code of conduct
- Integrating the culture of ethics across our value chain
- Conducting ESG capacity-building workshops for internal employees

#### **Our Achievements so far**

# **Employee CoC**

being revised to ensure company-wide compliance

## 7%

of key managerial positions<sup>1</sup> held by women

**418** 

Employees have been trained on ESG

<sup>1</sup>Managerial position = Key Managerial Personnel and Directors

# Safe harbor



This presentation is issued by Ramkrishna Forgings Limited (the "Company") for general information purposes only, without regard to any specific objectives, suitability, financial situations and needs of any particular person. This presentation does not constitute any recommendation or form part of any offer or invitation, directly or indirectly, in any manner or inducement to sell or issue, or any solicitation of any offer to purchase or subscribe for, any securities of the Company in any jurisdiction nor shall it or any part of it or the fact of its distribution form the basis of, or be relied on in connection with, any contract or commitment therefor. This document, is a presentation and is not and should not be construed as an offer letter, offering circular, offering document, draft red herring prospectus, invitation, advertisement or prospectus as defined under the Indian Companies Act, 2013 as amended and the SEBI ICDR Regulations, as amended or any other applicable law in India. This presentation does not solicit any action based on the material contained herein. Nothing in this presentation is intended by the Company to be construed as legal, accounting or tax advice. No person is authorized to give any information or to make any representation not contained in or inconsistent with this presentation and if given or made, such information or representation must not be relied upon as having been authorized by any person.

This presentation has not been approved and will not or may not be reviewed or approved by any statutory or regulatory authority in India or by any stock exchange in India.

This presentation may include statements which may constitute forward-looking statements. All statements that address expectations or projections about the future, including, but not limited to, statements about the strategy for growth, business development, market position, expenditures, and financial results, are forward looking statements. Forward looking statements are based on currently held beliefs, certain assumptions and expectations of future events of the management of the Company, which are expressed in good faith and in their opinion reasonable, including those relating to the Company's general business plans and strategy, its future financial condition and growth prospects and future developments in its industry and its competitive and regulatory environment. This presentation should not be relied upon as a recommendation or forecast by the Company. Please note that the past performance of the Company is not, and should not be considered as, indicative of future results. The Company cannot guarantee that these assumptions and expectations are accurate or will be realised. The actual results, performance or achievements, could thus differ materially from those projected in any such forward-looking statements. The Company does not undertake to revise any forward-looking statement that may be made from time to time by or on behalf of the Company. Given these risks, uncertainties and other factors, viewers of this presentation are cautioned not to place undue reliance on these forward-looking statements.

This presentation and its contents are confidential and may not be copied, published, disseminated, or reproduced or redistributed or passed on directly to any other person, whether within or outside your organization or firm, or published in whole or in part, and in any manner or for any purpose by recipients directly to any other person. Failure to comply with this restriction may constitute a violation of applicable laws.

The information contained in these materials are only current as of the dates specified herein and has not been independently verified. This presentation is based on the economic, regulatory, market and other conditions as in effect on the date hereof. None of the Company, its directors or affiliates nor any of its or their respective employees, advisers or representatives or any other person accepts any responsibility or liability whatsoever, whether arising in tort, contract or otherwise, for any errors, omissions or inaccuracies in such information or opinions or for any loss, cost or damage suffered or incurred howsoever arising, directly or indirectly, from any use of this document or its contents or otherwise in connection with this document, and makes no representation or warranty, express or implied, for the contents of this document including its accuracy, fairness, completeness or verification or for any other statement made or purported to be made by any of them, or on behalf of them, including any forward-looking statements, estimates, targets and opinions contained herein, and nothing in this presentation shall be relied upon as a promise or representation in this respect, whether as to the past or the future. You will be solely responsible for your own assessment of the market position of the Company, and you will conduct your own analysis and be solely responsible for forming your own view of the potential future performance of the business of the Company. This presentation does not comply with any disclosure requirements prescribed by the SEBI or any other applicable authority in relation to a public issue of securities on the Indian stock exchanges. It should be understood that subsequent developments may affect the information contained in this presentation. However, the Company or any of its representatives undertakes no obligation to update, revise or affirm any information or the opinions expressed in this presentation as a result of new information, future events or otherwise. Any opinions

Neither the delivery of this Presentation nor any further discussions of the Company with any of the recipients shall, under any circumstances, create any implication that there has been no change in the affairs of the Company since such date.

This document is a summary only and it is not the intention to provide, and you may not rely on these materials as providing, a complete or comprehensive analysis of the financial or trading position or prospects of the Company. You should conduct such independent investigations and analysis of the Company as you deem necessary or appropriate in order to make an independent determination of the suitability, merits and consequences of investments in the Company.

Neither this document nor any part or copy of it may be distributed, directly or indirectly, in the United States. This presentation is not an offer to sell or a solicitation of any offer to buy the securities of the Company in the United States or in any other jurisdiction where such offer or sale would be unlawful. Securities may not be offered, sold, resold, pledged, delivered, distributed or transferred, directly or indirectly, in to or within the United States absent registration under the United States Securities Act of 1933, as amended (the "Securities Act"), except pursuant to an exemption from, or in a transaction not subject to, the registration requirements of the Securities Act and in compliance with any applicable securities laws of any state or other jurisdiction of the United States. The Company's securities have not been and will not be registered under the Securities Act. The distribution of these materials in certain jurisdictions may be restricted by law and persons into whose possession these materials comes should inform themselves about and observe any such restrictions. Accordingly, any persons in possession of the aforesaid should inform themselves about and observe any such restrictions. By reviewing this presentation, you agree to be bound by the foregoing limitations. You further represent and agree that you are permitted under the laws of your jurisdiction to receive this presentation. You may not repackage or sell the presentation. Information contained in a presentation hosted or promoted by the Company is provided "as is" without warranty of any kind, either expressed or implied, including any warranty of fitness for a particular purpose.



**<u>COMPANY :</u>** 



Ramkrishna Forgings Limited CIN : L74210WB1981PLC034281 Mr. Lalit Kumar Khetan (Whole Time Director & CFO) E: lalit.khetan@ramkrishnaforgings.com www.ramkrishnaforgings.com