

#### GANESHA ECOSPHERE LIMITED

GESL/2023-24°

November 4, 2023

To, The BSE Limited, Corporate Relationship Department, 1st Floor, New Trading Wing, Rotunda Building, PJ Towers, Dalal Street, Fort, Mumbai-400 001. Fax No.: 022-22723121, 22722037 Scrip Code: 514167 To, National Stock Exchange of India Limited Exchange Plaza, Bandra- Kurla Complex, Bandra (East), Mumbai-400051. Tel No.: 022-26598100-8114/ 66418100 Fax No. : 022-26598237/38 Scrip Symbol: GANECOS

#### Sub.: Disclosure under Regulation 30 of the SEBI (Listing Obligations and Disclosure Requirements) Regulations, 2015

Dear Sir/ Ma'am,

Pursuant to Regulation 30 of the SEBI (Listing Obligations and Disclosure Requirements) Regulations, 2015, please find enclosed herewith the presentation on the Unaudited Financial Results of the Company for the quarter & half year ended 30<sup>th</sup> September, 2023.

In compliance with Regulation 46 of the aforesaid Regulations, the presentation is also being hosted on the website of the Company at <u>www.ganeshaecosphere.com</u>.

Kindly take the above on record and oblige.

Thanking you,

Yours faithfully For Ganesha Ecosphere Limited

(Bharat Kumar Sajnani) Company Secretary-cum-Compliance Officer

Encl.: As above

## **Ganesha Ecosphere**

Q2FY24 PERFORMANCE PRESENTATION



#### **Towards a Greener Future**

#### **OUR VISION**

To become a global corporate citizen, committed to recycle every pet bottle which is thrown into waste with world class recycling facilities and to create wealth for our stakeholders through conducting business around social & environmental concerns.

#### **OUR MISSION**

We will continue to deliver enhanced value for our stakeholders by being the preferred choice of our customers, delivering highest quality products and work towards making our planet a better place to live in for the present and future generations.

### **Sustainability for People & Planet**

With and by recycling plastic waste into useful products, GESL brings a real difference to businesses, environment & communities.



Directly impacts the environment by reducing the burden of waste on the planet



Creating a sustainable, circular economy on a global level



Our goal is to protect, preserve and nurture our ecology



Helps all industries take steps towards sustainability



## **Product Portfolio**

RPET FIBER

**Product** 

**Applications** 

**RPET** 

**SPUN** 

**YARN** 

- Yarn Spinning
- Non-woven fabric/ carpets / felts
- Non-woven carpets / scrubbers



- Non-woven carpets / felts
- Fiber filling

- Clothing
- Padding Insulation
- Carpets

Needle Punch fabrics

Spun yarn products

Melange

Solid dope dyed

Cushions, Pillows & Quilts

- Fabrics
- Sarees & Dress Material
- Upholstery & Hosiery
- Sewing Thread

#### Filament yarn products

- Texturized
- Twisted & Doubled
- Solid / Injection
- Dyed Fancy Yarn

#### **GESL** has grown exponentially over the last 10 years

#### Last 10 years at a Glance

ৰ্জ

INR 1132.86 Crore Revenue in FY22-23 with a 8.53% CAGR growth in the last 10 years



Current market capitalization of INR1848.51crore compared to INR 81 crore in FY14



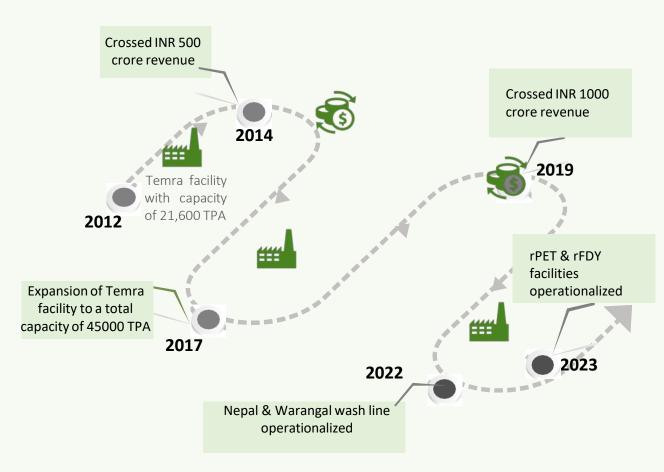
6.27 bn bottles recycled in FY23 compared to 3.35 bn bottles recycled in FY13 and a CAGR of 6.50% in the last 10 years



4 new facilities(Temra, Bilaspur, Nepal & Warangal) added in the last 10 years



500+ customers being served compared to less than 150 customers served in 2014



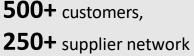


6 billion+ PET bottles recycled annually



**96600** MTPA PET waste converted annually

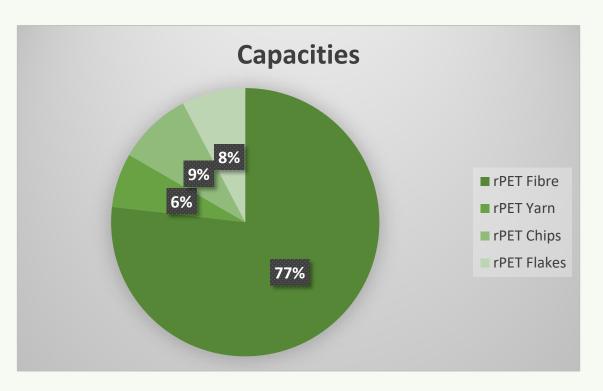






#### **Installed Capacities**

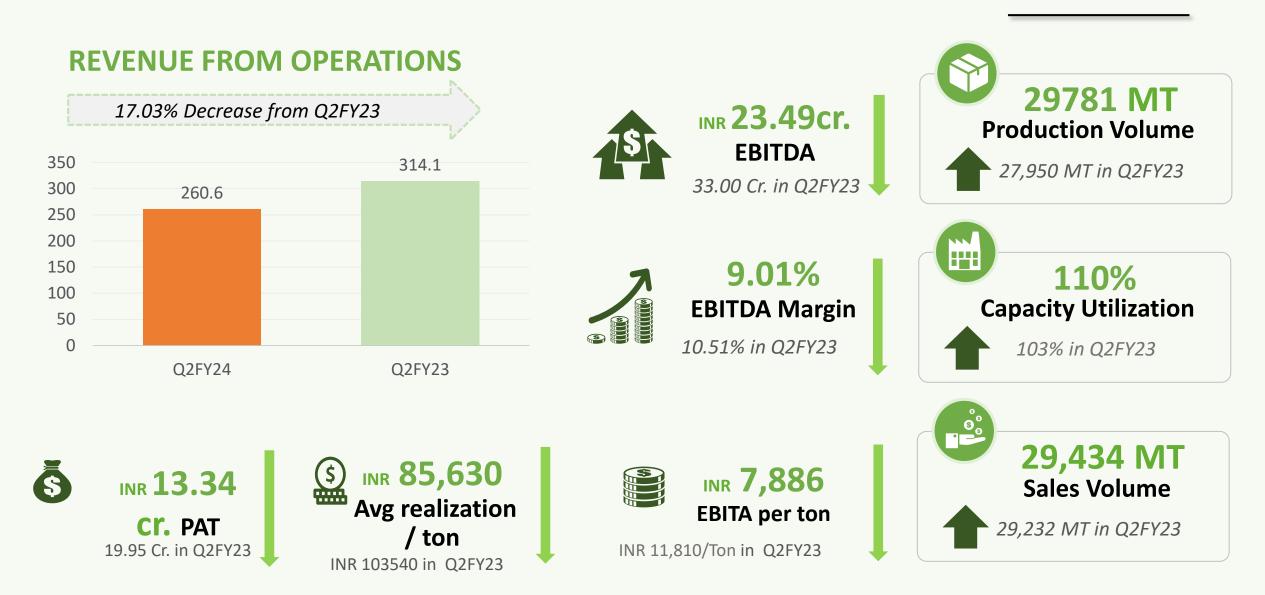
Particular	Capacities (In TPA)
Ganesha Ecosphere :	
RPSF	96600
Re-spun Yarn	7200
Dyed Yarn	3000
Warangal (Telangana) Subsidiaries	
B2B Chips	14000
B2F Chips / Filament Yarn	12240
RPSF	12600
PPSF	10800
Nepal Subsidiary	
Washed Flakes	12000



## **Financial Highlights**



### Q2FY24 Performance Highlights (YoY)



#### Q2FY24 Performance Highlights (QoQ)

#### **REVENUE FROM OPERATIONS** 29781 MT INR 23.49cr. **Production Volume** 12.41% increase from Q1FY24 **EBITDA** 27,030 MT in Q1FY24 300 260.6 17.18 Cr. in Q1FY24 231.8 250 200 150 9.01% 110% 100 **EBITDA Margin Capacity Utilization** 50 7.41% in Q1FY24 100% in Q1FY24 0 Q1FY24 Q2FY24 29,434 MT INR **85,630** Ś INR **7,886** INR 13.34 **Sales Volume** Avg. realization **EBITA per ton** Cr. PAT 24,877 MT in Q1FY24 /ton INR 6,355/Ton in Q1FY24 8.67 Cr. in Q1FY24 INR 86,970 in Q1FY24

#### **Q2FY24 Consolidated Performance**







9.1% EBITDA Margin





#### **Performance of Subsidiaries**

Particulars (Rs in Crore)	Ganesł	na Ecopet	Ganesha	Ecotech	Ganesha	Overseas
Quarter	Q1FY24	Q2FY24	Q1FY24	Q2FY24	Q1FY24	Q2FY24
Production ( MT)	1832	1332	3866	2320	1269	2170
Revenue (Cr.)	13.46	8.45	39.28	24.54	9.10	11.50
EBITDA	(1.61)	0.56	9.79	1.31	0.87	0.65
Net Loss after Tax	(5.87)	(3.72)	1.63	(5.65)	(0.73)	(0.92)

# **Management Analysis**

Textile industry is facing strong headwinds from demand side due to slow down in Europe and US. Company's exports are down 31% y-o-y.

Demand and pricing pressure on domestic supplies due to cheap imports from China, Bangladesh and other neighboring countries (because of their declining supplies to Europe and US). Our realizations are down by 17.3% y-o-y and 1.6% q-o-q basis, though Company could increase the sales volume.

Fall in cotton prices as well as price softening in polyester feed stock.

4

Volatility in products prices contributed in lower gross margins. Delta impacted by 2.4% on q-o-q basis.

5

Despite demand slowdown, Company increased its production and sales volume both on y-o-y and q-o-q basis. Capacity utilization touched to 110%. It could also increase its exports by 35% on q-o-q basis. Due to better capacity utilization, Company could increased its EBITDA by 37% over last quarter.

### **Management Analysis**

Ganesha Overseas, Nepal: Started commercial production in Feb,2023. Current capacity utilization has ramped up to 70% and expected to further ramp up to over 80% by end of Q3, 2024

**Ganesha Ecopet, Warangal** Production of Rpet Chips and RFDY started during April, 2023. Products are under commercial trials and approvals from various brands took longer time than our expectations. Commercial offtake now started from October onwards. Ramp up of capacity utilization by Q4, 2024.

**Ganesha Ecotech, Warangal:** Started commercial production during February, 2023. However, ramp up of Washed flakes, being captive supply to Ecopet, is dependent on Ganesha Ecopet ramp up.

Businesses in subsidiaries suffered a net loss of Rs. 10.3 crore during the quarter due to lower level of operations. Operations ramp up is expected in H2, FY24.

8

## Outlook

#### **Core RPSF Business:**

To mitigate the slowdown in core textile sector Company has planned to shift its focus from yarn spinning sector to non-woven and technical textile segment, where demand and prices are better than spinning sector. Company is targeting to reduce present 65% proportion of yarn spinning sector in RPSF Sale to 50% over next 6 months.

2

3

Company has increased its presence in national and international exhibitions and expos for showcasing its products and it is participating almost every month in any of international/ national exhibitions. It is benefitting Company and it has explored new markets and customers. As a result, exports started increasing which declined during June 23 quarter.

Government has introduced BIS standards for some of the textile products to control the dumping from China and other neighboring countries.

# Outlook

#### **New Businesses:**

Approvals have been received from some of the leading brands for Rpet (B2B grade) Chips and Company has started getting orders. Production till December, 2023 has been booked and line is now running at full capacity. Export market is also improving and we have started to book exports orders too.

Company is putting up two more production lines which is expected to be operational over next 6-8 months in two stages. We are expecting to get the capacity of all three production lines booked for FY 25 over next 3-4 months.

We joined hands with Manjushree Technopack Ltd., a leading manufacturers of Pet preforms for over 50 leading brands of the country, for joint development and marketing of Rpet Chips. This alliance will strengthen our market penetration.

4

3

RPSF production line at Warangal is going to start very shortly and we have already started to explore the Southern market for the same. Filament yarn capacity will be ramping up gradually.

#### **Q2FY24 Performance- Standalone**

Particulars (Rs in Crore)	Q2FY24	Q1FY24	Q2FY23	H1FY24	H1FY23
Net Revenue from operation	260.59	231.82	314.14	492.42	607.09
Other Income	6.001	5.18	4.05	11.19	6.44
Total Revenue	266.60	237.00	318.19	503.61	613.53
Total expenses					
Cost of materials consumed/ Traded goods	164.66	166.57	193.55	331.23	390.61
Changes in inventories	11.00	(9.50)	18.03	1.50	21.79
Employee benefits expense	15.22	14.63	15.94	29.86	30.89
Finance costs	4.56	4.06	3.46	8.62	6.20
Depreciation and amortization expenses	6.86	6.69	6.73	13.55	13.33
Other expenses	46.22	42.94	53.61	89.17	103.36
Profit before tax	18.08	11.61	26.87	29.68	47.35
Tax Expense	(4.74)	(2.94)	(6.91)	(7.67)	(12.10)
Net Profit after tax	13.34	8.67	19.96	22.01	35.25
Other Comprehensive income (net)	0.09	0.09	0.01	0.18	0.01
Total Comprehensive Income	13.43	8.76	19.97	22.19	35.26

#### **Q2FY24 Operational Performance**

Q2FY23 Q3FY23 Q4FY23 Q1FY24 Q2FY24 Production Sales Volume 

**Production vs Sales Volumes (in MT)** 

#### **Q2FY24 Performance Highlights**







#### **Q2FY24 Performance- Consolidated**

Q1FY24	Q2FY24	H1FY24
254.12	278.45	532.57
2.94	3.23	6.17
257.06	281.68	538.74
177.61	172.72	350.33
(19.18)	7.29	(11.89)
17.68	18.33	36.01
11.39	11.63	23.02
12.21	12.44	24.65
52.50	54.79	107.29
4.85	4.48	9.33
(1.40)	(1.68)	(3.08)
3.45	2.80	6.25
0.10	0.10	0.20
3.55	2.90	6.45
	254.12 2.94 <b>257.06</b> 177.61 (19.18) 17.68 11.39 12.21 52.50 <b>4.85</b> (1.40) 3.45 0.10	254.12278.452.943.23257.06281.68177.61172.72(19.18)7.2917.6818.3311.3911.6312.2112.4452.5054.794.854.48(1.40)(1.68)3.452.800.100.10

# Way Forward

# **GESL** is entering into a new age of recycling

**Increasing demand for recycled products** directly from the end customers owing to increasing awareness



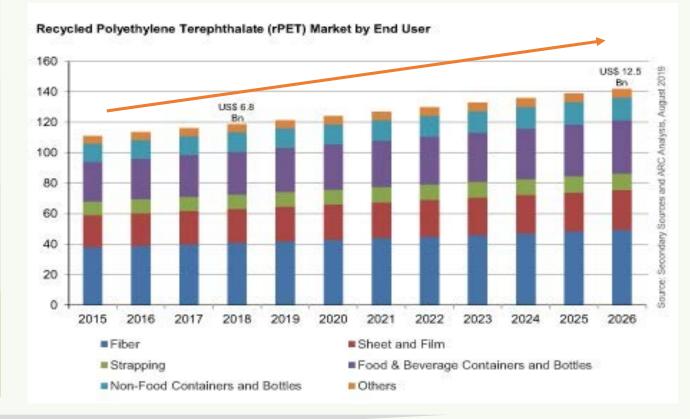
**Established companies with sustainability targets** to reduce the use of plastic and leverage recycled products for packaging

**Government regulations to fulfill EPR** 



Government support through policies such as approving B2B recycling for food grade applications & mandatory regulations to use recycled PET from FY2024

#### **Increasing demand for rPET across industries**



We envision to close the sustainable loop and capture the industry evolution towards demand for recycled packaging products. Our upcoming plant in Warangal is equipped with the latest technologies to develop premium quality products

#### **Conception of Go Rewise**



The brand is being launched with a commitment for the good of tomorrow. Go Rewise is dedicated to conserving resources and establish sustainability supremacy by efficiently recycling PET plastic into premium quality products

**State-of-the-art Technology**: The products will be produced with the best-inclass recycling technology, customized for Indian waste. Go Rewise's products are USFDA & EFSA approved and safe for food grade packaging

Strengt

of

illars

m

**Sustainability Supremacy**: Besides being a zero liquid discharge facility, Go Rewise aims to go an extra mile through maximum use of renewable energy and minimum water consumption

**Unmatched Legacy:** Go ReWise is manned by industry experts with decades of industry experience

## **Our Offerings under Go Rewise**

Products being launched aim to close the plastic recycling loop by manufacturing a number of premium quality products made from recycled PET bottles

rPET Flakes

01

02

03

rPET Chips Bottle Grade

rPET Chips Textile Grade

04 rPET FDY

- High-quality and anti-contaminated rPET Flakes used for manufacturing high quality end products
- Available in PSF, Filament, and Bottle grade variants.
- USFDA and EFSA approved rPET chips for packaging
- Available in Food and Non-Food grade variants
- GRS and Oekotex certified rPET chips for high end textile applications (apparel, textile, sheets etc.)
- Available in Filament, Fiber and Sheet grade variants
- GRS and Oekotex certified rPET Fully Drawn Yarn with high consistency and strength
- Available in Semi-dull, Bright & Trilobale Bright grade variants

#### Safe Harbour

Except for the historical information contained herein, statements in this presentation and the subsequent discussions, which include words or phrases such as "will", "aim", "will likely result", "would", "believe", "may", "expect", "will continue", "anticipate", "estimate", "intend", "plan", "contemplate", seek to", "future", "objective", "goal", "likely", "project", "should", "potential", "will pursue", and similar expressions of such expressions may constitute "forward-looking statements". These forward looking statements involve a number of risks, uncertainties and other factors that could cause actual results to differ materially from those suggested by the forward-looking statements. These risks and uncertainties include, but are not limited to our ability to successfully implement our strategy, our growth and expansion plans, obtain regulatory approvals, our provisioning policies, technological changes, investment and business income, cash flow projections, our exposure to market risks as well as other risks. The Company does not undertake any obligation to update forward-looking statements to reflect events or circumstances after the date thereof.



For further details, please contact us at: gesl@ganeshaecosphere.com

