MapmyIndia

Maps | APIs | Navigation | Tracking | GIS

August 05, 2022

The Listing Department

BSE Limited

Phiroze Jeejeebhoy Towers

Dalal Street

Mumbai 400 001

BSE SCRIP Code: 543425

The Listing Department

National Stock Exchange of India Limited
Exchange Plaza
Bandra Kurla Complex, Bandra (East)
Mumbai 400 051

NSE Symbol: MAPMYINDIA

Subject: Submission of Investor Presentation Q1FY2023.

Ref.: Regulation 30 of SEBI (Listing Obligations and Disclosure Requirements) Regulations, 2015

Dear Madam / Sir,

Please find attached herewith Investor Presentation for Q1FY2023 Results.

New Delh

Kindly acknowledge the receipt of the same.

Thanking you.

Yours faithfully,

For C.E. Info Systems Limited

Saurabh Surendra Somani

Company Secretary & Compliance Officer

Encl:

1. Investor Presentation



MapmyIndia C.E. Info Systems Ltd

Investor Presentation Q1FY2023



Q1FY23 Performance

Consolidated Financial Highlights

Management Commentary

Business Updates

Standalone Vs Consolidated



Consolidated Financial Highlights

For Q1 on a YoY basis, Revenue was up 50% to Rs 65 Cr, EBITDA up 55% to Rs 30 Cr, EBITDA Margins at 46%, PAT up 18% to Rs 24 Cr and PAT Margins at 34%

	015/07	015/00	V-V C	E1/2022	(INR Crores, unless otherwise mentione	
	Q1FY23	Q1FY22	YoY Growth	FY2022	FY2021	YoY Growth
Total Income	71.4	52.3	36.5%	242.0	192.3	25.9%
Revenue from Operations	65.0	43.3	50.2%	200.4	152.5	31.5%
EBITDA	29.9	19.3	54.9%	86.2	52.8	63.3%
EBITDA Margin (%)	46.0%	44.6%	140 bps	43.0%	34.7%	829 bps
PBT	33.7	24.9	35.3 %	117.3	78.9	48.7%
PBT Margin (%)	47.2 %	47.6%	-40 bps	48.5%	41.0%	746 bps
Effective tax rate	28.1%	17.3%		25.7%	24.2%	
PAT	24.2	20.6	17.5 %	87.1	59.8	45.6%
PAT Margin (%)	<i>33.</i> 9%	39.3%	-540 bps	36.0%	31.1%	487 bps
Cash & cash equivalents	392	356		382	336	

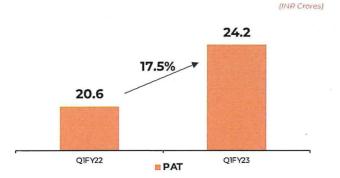
Notes – EBITDA Margin = EBITDA / Revenue from Operations Notes – PAT Margin = PAT / Total Income

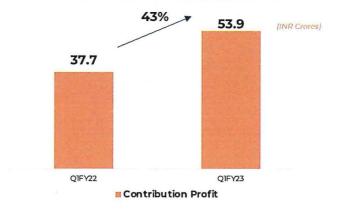
(INR Crores)

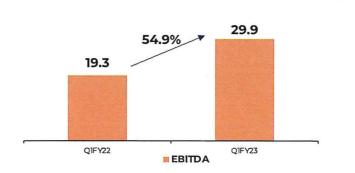
Consolidated P&L Highlights

All Financial Metrics Grew Strongly: Revenue, Contribution Profit, EBITDA & PAT









Consolidated Revenue by Markets and Product Lines



Q1 YoY Growth across segments accelerated versus Previous Full Year YoY Growth

Notes - 1) A&M: Automotive and mobility tech

Notes - 2) C&E: Consumer tech and enterprise digital transformation

Q1FY23 Performance

Management Commentary



"MapmyIndia's Q1 FY23 results demonstrated extremely strong revenue growth of 50% and high profitability margins of 46% EBITDA and 34% PAT in the past quarter.

What sets MapmyIndia apart as a unique company to our customers and shareholders, is our combination of being a new-age deep-tech digital products and platforms company, which has extremely sound business and financial fundamentals.

Being a highly differentiated and unique advanced digital maps, SaaS Products and API platforms company gives us tremendous operating leverage, which is reflected in our growing margins and profitability as revenue grows.

Our open order book of Rs 699 Cr at the beginning of FY23, up 85% from Rs 377 at the beginning of previous year FY22, points towards strong long-term future revenue growth from existing orders in hand itself."

- Rakesh Verma, CMD



"Our strong YoY revenue growth in Q1 was broadbased with A&M (Automotive & Mobility Tech) up 65% and C&E (Consumer Tech & Enterprise Digital Transformation) up 37% on the market side. On the products side, Map & Data was up 53% and Platform & IoT was up 47%.

Integration of the Gtropy acquisition and scale-up of our IoT business is well underway, to address the extremely large market opportunity of selling IoT & SaaS to 20 crore+ existing vehicles on road ahead of us, complementing our core automotive OEM business where we sell factory-embedded solutions to Auto OEMs to their 2 crore+ new vehicles produced per year.

We continue to launch new and enhanced versions of our existing market-leading, world-class advanced maps, SaaS products, API platforms and IoT devices and innovatively address more and more use cases, allowing us to become even more relevant to even more industries, customers and users."

- Rohan Verma, CEO & ED

Business Update Q1FY23

AUTOMOTIVE & MOBILITY TECH

- Auto OEMs (4W, 2W, EV) continue to increasingly adopt and go live with our NCASE suite for embedding into their vehicles, companion apps and clouds
 - Market-leading 2-Wheeler EVs and 4-Wheeler SUVs from leading brands continue to go live embedded with our solutions
 - New 2-Wheeler EV OEM and Battery as a Service / Battery Swapping Provider signed up
- Deeper focus on IoT & logistics SaaS business with Gtropy acquisition leading to more wins and growth in the after-market as well:
 - Leading Public Sector State Road Transport Corporation for App-enabled Public Transit and End-to-end Monitoring of Public Buses
 - Consumer facing IoT gadgets & subscriptions also gaining traction through retail & OEM distribution

Business Update Q1FY23

CONSUMER TECH & ENTERPRISE DIGITAL TRANSFORMATION

- Traditional Businesses & New-Age Tech Companies across segments signing up for our Digital Transformation Suite & APIs
 - Multiple Popular Online ordering, commerce and delivery tech companies for APIs
 - Leading Footwear Brand, Steel Manufacturer, Healthcare Products Company & Marketing and Ad-tech Agency for Location Analytics Platform
 - Leading Bank & Broadband Provider for Workforce Management
- Large National, State & Local Government organisations signing up for our Digital Transformation Suite, APIs & Geospatial Solutions
 - National Survey & Mapping Government Agency for Drone Mapping
 - State Housing and Area Development Authority for Geospatial Solution
 - Smart City for Geospatial & IoT enabled Digital Transformation
- New use cases continue to come up for our products, platforms & solutions and existing use cases continue to scale up, enabling us to service more customers, and existing customers in more ways

Business Update Q1FY23

PRODUCTS & PLATFORMS

- From India, our strong maps & technology teams have built world-class, market-leading, deep-tech, advanced digital maps and deep-tech SaaS products and API-driven platforms in the areas of location & geospatial, automotive NCASE, IoT and digital transformation.
- We continue to innovate and build technologies at the cutting-edge, not only going deeper and enhancing our existing offerings, but also launching new market-leading, world-class advanced maps, SaaS products, APIs platforms and IoT device to increase our technology and offering capabilities in newer sunrise areas such as drones, real-world metaverse, automotive CASE including ADAS, advanced 4D HD IR Digital Twin maps, low-code no-code tools and APIs for digital transformation, and our next-gen consumer-facing app & gadgets.
- Our Maps, SaaS products, API platforms & IoT devices are horizontal in nature, potentially
 addressing many different market segments and having essentially, infinite use cases. Through
 our marketing, sales and business development efforts we are addressing and enabling more and
 more use cases for more and more customers, allowing us to become even more relevant to even
 more industries, customers and users
- This ensures we offer the best, and in many cases a completely unique value proposition, to our customers and users, compared to other options, and keeps us ahead of the competition.

Gtropy Acquisiton, Integration & Outlook Update

- Our Automotive & Mobility Tech (A&M) market, with its focus on selling our maps, technologies and IoT solutions to both the OEM market of 2 Crore+ new vehicles per year and after-market of 20 Crore+ existing vehicles on road, including fleets, representing very large, multi-billion dollar opportunities for our business to scale in future.
- By acquiring 76% in Gtropy, an IoT & Logistics SaaS company, and integrating our own complementary after-market retail and fleet IoT business with Gtropy's existing offerings, we are creating a dedicated business with a strong leadership team that will dedicatedly focus on rapidly scaling and unlocking tremendous value in a very large, addressable market for us.
- There are 20 Crore+ existing vehicles on road, a significant portion of which are involved in fleet operations for goods logistics and people transportation. Selling IoT products and SaaS to vehicle and fleet owners, operators and their enterprise customers of these 20 Crore+ existing vehicles on road, is a multi-billion dollar opportunity.
- The Gtropy acquisition and integration complements our core automotive OEM business which
 focuses on selling to automotive OEMs our NCASE suite of maps, technologies and IoT to embed,
 from the factory itself, into their 2 Crore+ new vehicles per year and their companion apps and backend cloud.

Q1FY23 Performance

Standalone Vs Consolidated

(INR Crores, unless otherwise mentioned)

	Consolidated		YoY	Stand	alone	YoY
	Q1FY23	Q1FY22	Growth (%)	Q1FY23	Q1FY22	Growth (%)
Total Income	71.4	52.3	36.5%	68.0	52.5	29.5%
Revenue from Operations	65.0	43.3	50.2%	61.9	43.3	42.9%
EBITDA	29.9	19.3	54.9%	30.8	19.7	56.3%
EBITDA Margin (%)	46.0%	44.6%	140 bps	49.7%	45.5%	420 bps
PBT	33.7	24.9	35.3%	34.7	25.8	34.5%
PBT Margin (%)	47.2%	47.6%	-40 bps	51.0%	49.1%	190 bps
Effective tax rate	28.1%	17.3%		27.7%	18.2%	
PAT	24.2	20.6	17.5%	25.1	21.1	18.9%
PAT Margin (%)	33.9%	39.3%	-540 bps	36.9%	40.2%	-330 bps
Contribution Profit (in Rs.)	53.9	37.7	42.97%	50.8	37.7	34.7%
Contribution Margin (%)	82.9%	87.1%		82.1%	87.1%	

- Standalone business shows expansion in EBITDA margins and PBT margins.
- Consolidated vs Standalone will evolve as the recently acquired Gtropy business scales. Integration and synergy vis-a-vis the Standalone business is currently work in progress and shall be completed in next few quarters.
- Gtropy business has huge multibillion dollar opportunity to scale from its current scale.
- As Gtropy business scales, business currently generated ~Rs 8 Cr revenue in Q1 FY23, with ~ Rs 0 Cr EBITDA will both grow significantly.
- Hence, the Revenue, EBITDA and PAT contribution of Gtropy to the consolidated business will also grow meaningfully by end of FY23.



Company Overview

Our Strengths

Future Strategy

Shareholding Pattern



C.E. INFO SYSTEMS LIMITED

www.mapmyindia.com, www.mappls.com

Company Overview

- We are India's leading provider of advanced digital maps, geospatial software & location-based IoT technologies serving B2B and B2B2C enterprise customers.
- As a data and technology products and platforms company, we offer proprietary digital maps as a service ("MaaS"), software as a service ("SaaS") and platform as a service ("PaaS").
- Our Product segments Maps and Data includes MaaS offerings; while Platform & IoT include SaaS & PaaS offerings
- · Having pioneered digital mapping in India in 1995, we have earned our market leadership position in this industry and built a strong moat by capitalizing on our early mover advantage, developing proprietary and integrated technologies, full stack product offerings, continuous innovation and robust sustainable business model.

OUR MARKET SEGMENTS

Serving two distinct market segments



Automotive and Mobility Tech (M&A)



Consumer Tech and Enterprise Digital Transformation (C&E)

... for the India market, under our brand, MapmyIndia



... and for the world market, under our brand, Mappls



Company Profile

About MapmyIndia & Mappls (C.E. Info Systems Ltd) (www.mapmyindia.com & www.mappls.com)

- C.E. Info Systems Ltd (NSE: MAPMYINDIA; BSE: 543425) is India's leading advanced digital maps and deep-tech company, popularly known in India as MapmyIndia and globally as Mappls. The company offering proprietary digital maps as a service ("MaaS"), software as a service ("SaaS") and platform as a service ("PaaS"), including its advanced digital map data, software products, platforms, application programming interfaces ("APIs"), loT and solutions to new-age tech companies, large businesses, automotive OEMs, government organisations, developers and consumers. The company has served more than 2000 enterprise customers since inception. The company pioneered digital mapping in India in 1995 and has earned its market leadership position in this industry and built a strong moat by capitalizing on our early mover advantage, developing proprietary and integrated technologies, full stack product offerings, continuous innovation and robust sustainable business model. The company also built India's very first internet mapping platform and portal, MapmyIndia.com (now called Mappls.com) in 2004. The company's free Mappls app (accessible on the web and downloadable from https://www.mappls.com) for consumers provides the best and fully indigenous maps, navigation, safety, hyper local and IoT gadget-enabled experience for Indian users.
- MapmyIndia has built India's most comprehensive, accurate, feature-rich and continuously updated digital map data product down to address and urban building level detail pan India, covering all towns, villages, and the entire road network of the country. The company is building not just 2D maps, but also 3D (with landmarks, terrains and city models), 4D (updating in near real-time), HD (high-definition and high-accuracy), RealView (geo-tagged 360 degree panoramas, videos and photos representing actual ground reality), and hyper-local geo-demographics data-rich maps, to continuously evolve its Al-powered Digital Metaverse Twin of the Real World. The company is also building digital maps for other regions in the world, and has integrated global maps for over 200 countries into its Mappls platform. The company's platform provides extensive and comprehensive functionalities and ever expanding set of use cases, including mapping, location and navigation, geospatial data analytics, GIS (geospatial information systems) and Al, GPS tracking and IoT-based fleet management, logistics optimisation and workforce management, drone-based solutions, developer APIs, N-CASE solution suite (for Navigation, Connected vehicle telematics and services, ADAS safety i.e. advanced driving assistance systems, Shared and Electric) for Automotive & Mobility Tech (A&M), and Consumer tech and Enterprise digital transformation solution suite (C&E).

Our Journey So Far

1995-00



Company was founded



Built India's digital maps

2001-10



Launched India's internet mapping portal, mapping technologies



Launched pan-India GPS navigation system 2011-16



Launched IoT (GPS-based telematics) platform



Launched map and location API Platform for developers



Transportation tech, logistics optimisation & workforce automation in 2016 2017-19



Started Building Alpowered 4D, HD, Digital Map Twin of the Real World in 2017



Launched nation-wide unique digital address and location identity system - "eLoc" (now called Mappls Pin)



Launched geospatial analytics and GIS platform; and N-CASE mobility suite for Digital Vehicle Transformation 2020



Launched realtime maps of Covid vaccine centres on Co-WIN



Entered MoU¹ with ISRO²



Gol announces geospatial guidelines 2021-22



Entered MoU¹ with Ministry of Electronics & IT & Ministry of Road Transport & Highways



Company goes public in Dec 2021



Mappls global platform released with integrated maps of 200+ countries

Note: 1) MOU - Memorandum of understanding; 2) ISRO - Indian Space Research Organization

Our Strengths











03







05

B2B and B2B2C market leader for maps and geospatial products in India with a comprehensive suite of offerings1 Ever expanding use cases; Innovating to address technology paradigm shifts Large addressable market in India with industry tailwinds driving growth outlook Government Initiatives: Macro-Economic Enablers for digital maps and location intelligence Independent, global geospatial products and platforms company











08

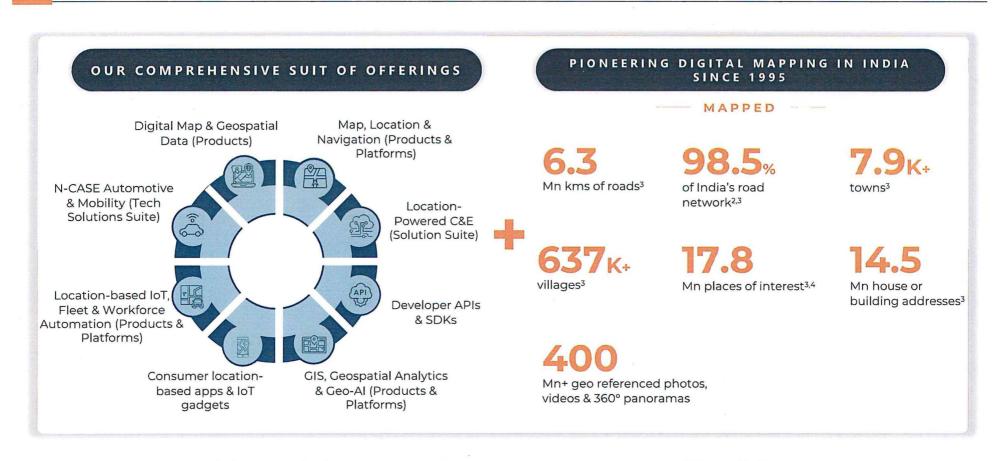


09

Proprietary technology and network effect -> Strong entry barriers Marquee customers across sectors with capability to up-sell and cross-sell Increasing new orders; profitable and cash generating business model with consistent financial track record Founding team supported by an experienced professional management team

B2B and **B2B2C** market leader

for maps and geospatial products in India with a comprehensive suite of offerings



Ever expanding use cases;

Innovating to address technology paradigm shifts



AUTOMOTIVE

- In-built Navigation devices
- Connected Vehicles
- · Shared & EV Mobility



RETAIL & QSR

- Location enabled online e-commerce
- Location-based digital advertising



ECOMMERCE

- · Long haul first mile
- Last mile delivery tracking



TELECOM & UTILITIES

- Field force monitoring
- Optical fiber mapping and distribution analytics



FOOD DELIVERY

- Address intelligence
- Last mile delivery tracking



HEALTHCARE & PHARMA

- Distribution and logistics of medical goods
- Mapping of plants



TRANPORTATION & LOGISTICS

- Fleet and asset tracking
- Transportation data
- Truck routing solutions



BFSI

- Geo-verification and on-boarding
- Usage-based auto insurance
- Geo-CRM for sales



GOVERNMENT

 Geo-tagging of public assets for repair and overhaul



RAILWAYS & WATERWAYS

- Network and route mapping
- Tracking of fleet

Independent, Global

Geospatial products and platform company

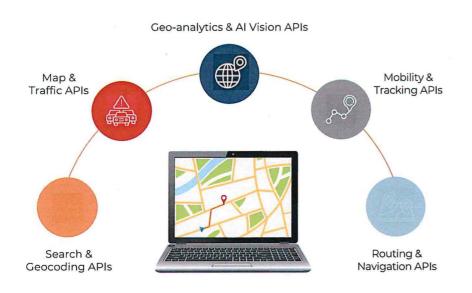
Integrated maps of 200+ countries



Target international markets and intend to follow MNCs customers with...

LARGE CATALOGUE OF DEVELOPER APIS AND SDKS

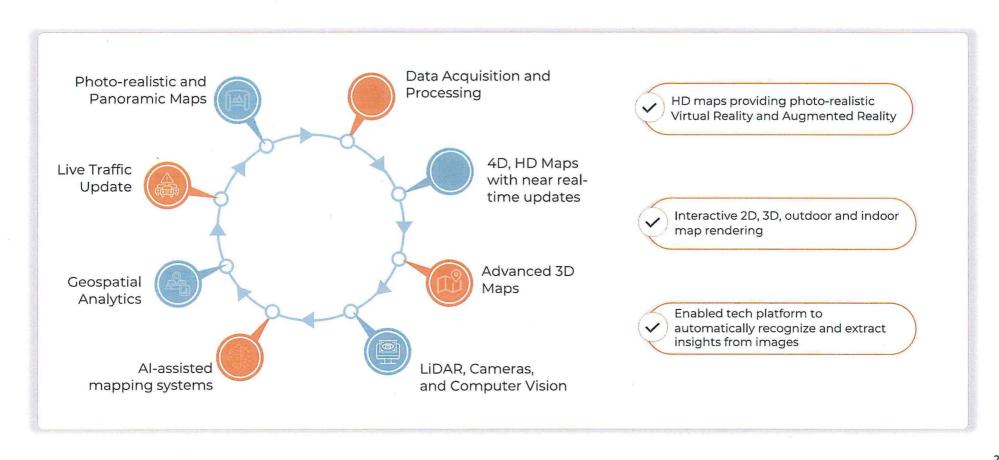
FEATURES



- Response Time
 Faster response times than ever
- Scalable
 Auto-scalable architecture to support many request
- Security & Monitoring
 Oauth 2.0 based / VA / PT certified
- Natural Language
 Searches for what the user is trying to say

- Versioning & Docs
 Standardized versioning with backward compatibility
- Versatile
 Highly configurable to suit use cases
- Accurate
 Location Bias most relevant than ever
- Developer Friendly
 Easy integration and standard response code

Proprietary technology..



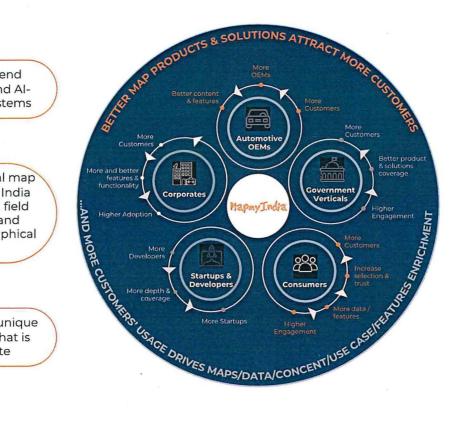
..and Network effect

create Strong entry barriers

Proprietary end-to-end technology-driven and Alassisted mapping systems

Comprehensive digital map database created for India through professional field surveys, collection and compilation of geographical data

Highly differentiated, unique digital asset (maps) that is difficult to replicate



Integration of our digital maps with our internet-connected platforms

Increasing usage of products
by customers, creates a
network (flywheel) effect

Continuously increasing the value proposition of our offerings and help grow our business

Marquee customers

across sectors with capability to up-sell and cross-sell



Note: 1) In FY 2022; 2) As on date

Founding team

supported by an experienced professional management team





Rakesh Verma CO-FOUNDER, CMD

47+ years of experience

BE (Hons.), Mechanical Engineering, BITS, Pilani; MBA, Eastern Washington University, USA



Rashmi Verma CO-FOUNDER, CTO

40+ years of experience

BTech, Chemical Engineering, IIT Roorkee; MSc, Eastern Washington University, USA



Rohan Verma WHOLE-TIME DIRECTOR, CEO

17+ years of experience

BTech, Electrical Engineering Stanford University, USA; MBA, London Business School

Founding team

supported by an experienced professional management team





Sapna Ahuja CHIEF OPERATING OFFICER

17+ years with MapmyIndia BSc, Computer Science (DU); MSc, Applied Operations Research (DU)



Anuj Jain
CHIEF FINANCIAL OFFICER

10+ years with MapmyIndia BCom, University of Rajasthan; Chartered Accountant (CA); Company Secretary (CS); Cost and Management Accountant (CMA)



Ankeet Bhat
CHIEF STRATEGY OFFICER

11+ years with MapmyIndia BTech, Electronics and instrumentation (Hons), BITS Pilani



Nikhil Kumar PRESIDENT, GEOSPATIAL

24+ years of experienceMSc (Electronics), Kurukshetra University;
Ex-Here Technologies, Trimble, ESRI



Harman Singh Arora
CEO, IoT BUSINESS (Gtropy)

16+ years of experienceB.E, Electronics & Comm, Manipal Institute of Technology; MBA, IIM Lucknow

Future Strategy



Augment products, platforms and technology lead

- Invest to further develop innovation and technological capabilities
- Build a deeper and broader stack of software products



Scale and expand our customer reach

- Expansion of relationships with existing active customers
- Leverage firstmover advantage with the Gol's increasing traction



Drive expansion in International markets and Geospatial sector

- Target international markets with 'Mappls'
- Use integrated maps of 200+ countries



Explore M&A opportunities to grow business

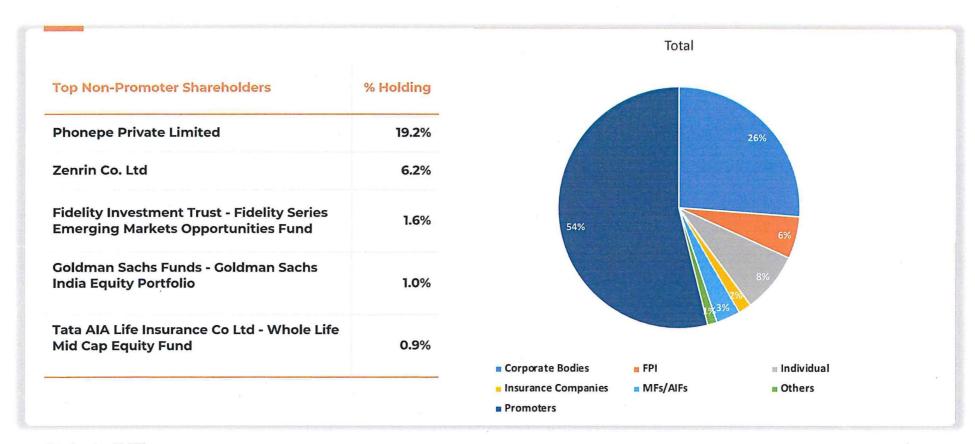
 Intend to continue pursuing selective strategic acquisitions to enter into new business segments and geographies



Attract, develop and retain skilled employees

- Expand R&D efforts by recruiting more technical employees
- Formulated ESOP scheme for employees

Shareholding Pattern



Note: As on June 30, 2022



Industry Overview

Potentially Addressable Market

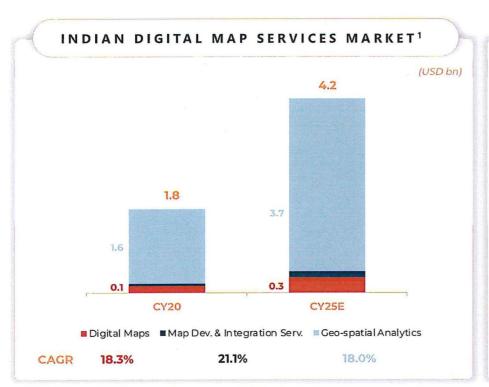
Government Initiatives

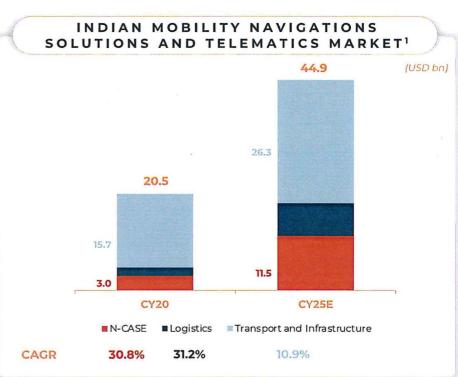


C.E. INFO SYSTEMS LIMITED

Industry Overview

Large potentially addressable market..





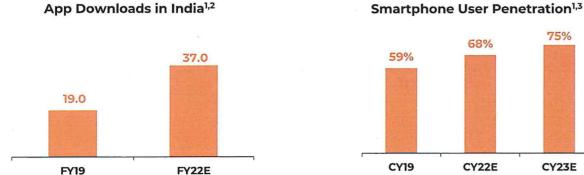
Industry Overview

..With growth prospects

aided by industry tailwinds and growth drivers across market segments











Digital services market in India¹

Source: 1) F&S Report commissioned and paid for by the company; Note: 2) IBEF, App Annie; 3) Datareportal

Industry Overview

Government Initiatives:

Macro-Economic Enablers for digital maps and location intelligence



Liberalization of Geospatial Sector



GPS-based toll collection method



Automotive Industry Standard 140 ("AIS 140")²



Digital India Land Records Modernization Programme³



Plans to make ADAS compulsory in all cars by 2022



Geotagging of Companies⁴



Telematics in Insurance⁵



Drone Rules, 2021 - Liberalized and simplified drone regulations⁶



Allowed "Beyond Visual Line of Sight" flight testing of drones⁷



Digital India Initiatives



Order Book

Customers

Employees

Inorganic Growth

P&L Highlights

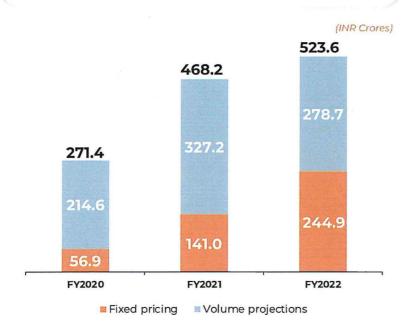
Balance Sheet & Cash Flow Statement (Extract)



C.E. INFO SYSTEMS LIMITED

Order Book

ANNUAL NEW ORDERS - BREAKUP



PERFORMANCE UPDATE

- Annual New Order Bookings continued to gain momentum
 with growth in orders across both A&M and C&E market
 segments, due to continued adoption & expansion of use cases,
 as well as up-selling and cross-selling to new and existing
 customers.
- Open Order Book as of April 01, 2022, stood at Rs. 699.6
 Crores vs Rs 377.5 as of April 01, 2021
- Historically the Open Order Book to Revenue conversion ratio has been 3-5 years.

Customers





CUSTOMERS SERVICED

2000+

Enterprise customers since inception, including marquee names across nearly every vertical

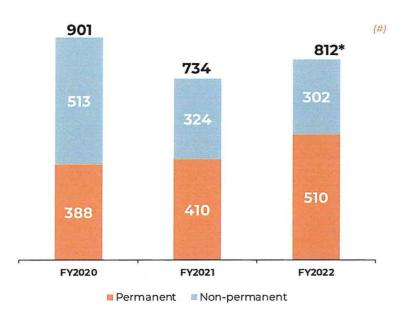
600+

Customers on MaaS, SaaS & PaaS platform in FY22, growing by more than 100, from 500+ in FY21.

 Customer growth, diversification and de-concentration, as well as retention, continues to trend healthily

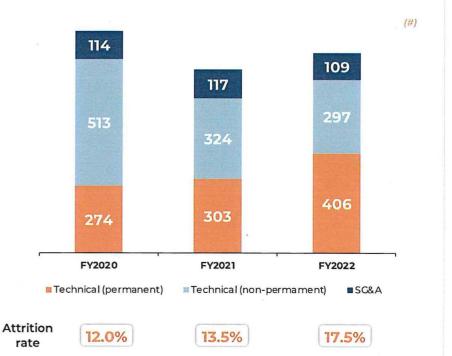
Employees





- * In addition to the 812 employees, 124 more employees of our newly acquired Gtropy subsidiary have increased our total employee base to 936.
- We continue to up-skill our existing employees, and also bring in higher skilled technical permanent employees, to evolve with needs of our business.

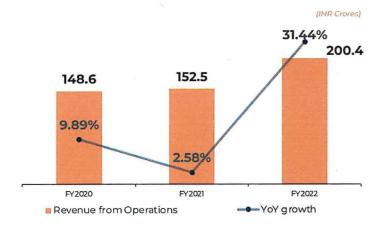
BREAKUP BY FUNCTION



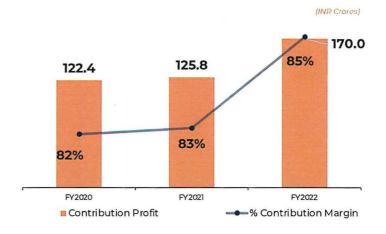
Inorganic Acquisitions in FY22

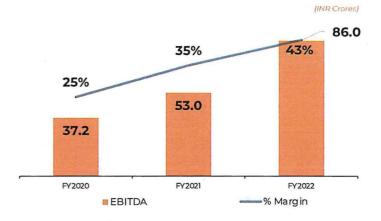
Date	Name	Overview	Rationale	Consideration
March	GTR PY Gtropy Systems Private Limited	A Company dedicated to the field of GPS based vehicle tracking solutions and its exhaustive data analytics. It serves varied industries like transportation, schools, rental car services, food & beverage services, telecom, heavy equipment, among others.	This will allow us to augment our GPS tracking capabilities in vehicles.	Acquired 75.98% stake for a consideration of Rs. 13.5 Crores
December	Pupilmesh Private Limited	A young, exciting automotive tech and augmented reality metaverse tech company.	This will allow us to bring to market cutting-edge augmented reality based helmets and heads-up-displays for 2- and 4-wheelers and glasses for professionals, powered by MapmyIndia's maps and technologies	Acquired 9.99% stake for a consideration of Rs. 49.95 lacs.

P&L Highlights









Balance Sheet & Cash Flow Statement (Extract)

				(INR Crores)
Consolidated	FY2019	FY2020	FY2021	FY2022
Property, plant & equipment	5.8	8.2	6.4	6.8
Investments	102.5	110.2	114.8	173.8
Total non-current assets	181.6	186.6	158.2	247.8
Investments	98.2	88.5	154.2	122.6
Trade receivables	23.9	31.1	28.3	43.5
Cash & cash equivalents	8.2	15.1	33.6	40.6
Total current assets	157.6	171.2	269.2	268.7
Total assets	339.3	357.8	427.4	516.5
Equity	285.2	297.7	357.7	445.8
Lease liabilities	22.5	18.7	15.9	11.9
Total non-current liabilities	24.2	21.8	18.7	17.3
Lease liabilities	2.6	2.8	3.7	4.0
Trade payables	4.5	6.1	4.5	6.1
Total current liabilities	29.9	38.3	51.0	53.4
Total equity and liabilities	339.3	357.8	427.4	516.5

			(INR Crores)
Consolidated	FY2019	FY2020	FY2021	FY2022
Profit before tax	41.8	31.6	78.9	117.3
Adjustment for non-cash items and others	1.6	8.4	(22.6)	(4.4)
Changes in working capital	(0.4)	(1.0)	40.8	(48.5)
Cash flow generated from operating activities (CFO)	43.0	39.0	97.0	64.5
Income tax paid	(16.2)	(12.3)	(15.2)	(35.7)
Net Cash flow generated from Operating activities (A)	26.8	26.7	81.8	28.8
Securities Premium received			-	7.8
Proceeds from sale of investments, net of purchase	(11.1)	(1.9)	(43.8)	(28.7)
Payment towards acquisition of business		-		(3.0)
Interest received on bank deposits	0.4	7.8	4.7	12.9
Dividend received	2.6	0.6	0.1	0.2
Proceeds from sale of PP&E, net of purchase	(3.3)	(5.4)	(2.2)	(3.9)
Investments in intangible assets of subsidiary company	-		-	(10.5)
Income from investment property	0.6	1.3		-
Deposit due to mature within 12 months of the reporting date included	(8.4)	(4.0)	(16.4)	14.0
Net Cash flow used in Investing activities (B)	(1.en)	(1.6)	(57.6)	(11.2)
Receipt on issue of shares	-	78	-	0.8
Proceeds from borrowings, net of repayment	-	0.9	(0.3)	2.5
Dividends paid		(11.0)	*	(10.7)
Payment of lease liabilities including interest	(4.0)	(6.3)	(5.3)	(3.7)
Corporate Dividend tax		(2.3)	*	. *
Interest paid	(0.2)	(O.1)	(0.1)	
Net Cash flow used in Financing activities (C)	(4.2)	(8.8ŋ	(5.7)	(e.or)
Cash & cash equivalents (opening balance)	4.8	8.2	15.1	33.6
Net increase/decrease (A + B + C), after effect of exchange rate changes	3.4	6.8	18.6	6.9
Cash & cash equivalents (closing balance)	8.2	15.1	33.6	40.6



Annexures

Glossary 36
Disclaimer 37



C.E. INFO SYSTEMS LIMITED

Annexures

Glossary Expansion of acronyms used

A&M	Automotive and Mobility Tech			
BVLOS	Beyond Visual Line of Sight			
C&E	Consumer Tech and Enterprise Digital Transformation			
ESRI	Environmental Systems Research Institute			
FAME	Faster Adoption and Manufacturing of Hybrid and Electric Vehicles in India			
FICCI	Federation of Indian Chambers of Commerce and Industry			
GIS	Geographic Information System			
GPS	Global Positioning System			
MaaS/SaaS	Maps/Software as a service			
SDK	Software Development Kit			

Annexures

Disclaimer

This presentation and the accompanying slides (the "Presentation") have been prepared by C.E. Info Systems Limited ("Company") solely for information purposes and to provide background information about the Company and do not constitute an offer to sell or, recommendation or solicitation or invitation of any offer to subscribe for or purchase any securities and nothing contained herein shall form the basis of any contract or commitment whatsoever. This Presentation is strictly confidential and may not be taken away, copied, published, distributed or transmitted or reproduced or redistributed or directly or indirectly to any other person, whether within or outside your organization or firm, or published in whole or in part, for any purpose by recipients directly or indirectly to any other person.

This Presentation is not intended to be a prospectus, an offer letter, offering circular, offering document, information memorandum, statement in lieu of a prospectus, draft red herring prospectus, red herring prospectus, invitation, advertisement or prospectus as defined under the Companies Act, 2013 as amended, the Securities and Exchange Board of India (Issue of Capital and Disclosure Requirements) Regulations, 2018, as amended, or any other applicable law in India.

The information contained in this Presentation should be considered in the context of the circumstances prevailing at the time and has not been, and will not be, updated to reflect material developments which may occur after the date of the Presentation. The information set out herein may be subject to updating, completion, revision, verification and amendment without notice and such information may change materially. This presentation is based on the economic, regulatory, market and other conditions as in effect on the date hereof. It should be understood that subsequent developments may affect the information contained in this presentation, which neither the Company nor its affiliates, advisors or representatives are under an obligation to update, revise or affirm.

You acknowledge and agree that the Company and/or its affiliated companies and/or their respective employees and/or agents have no responsibility or liability (express or implied) whatsoever and howsoever arising (including, without limitation for any claim, proceedings, action, suits, losses, expenses, damages or costs) which may be brought against or suffered by any person as a result of acting in reliance upon the whole or any part of the contents of this Presentation and neither the Company, its affiliated companies nor their respective employees or agents accepts any liability for any error, omission or misstatement, negligent or otherwise, in this Presentation and any liability in respect of the Presentation or any inaccuracy therein or omission therefrom which might otherwise arise is hereby expressly disclaimed.

Certain statements contained in this Presentation may be statements relating to the Company's beliefs, plans and expectations about the future and other forward looking statements that are based on management's current expectations or beliefs as well as a number of assumptions about the Company's operations and factors beyond the Company's control or third party sources and involve known and unknown risks and uncertainties that could cause actual results to differ materially from those contemplated by the relevant forward looking statements. Forward looking statements contained in this Presentation regarding past trends or activities should not be taken as a representation that such trends or activities will continue in the future. There is no obligation to update or revise any forward looking statements, whether as a result of new information, future events or otherwise. You should not place undue reliance on forward looking statements, which speak only as of the date of this Presentation.

Certain data contained in this Presentation was obtained from various external data sources, and neither the Company nor any of its affiliates, advisers or representatives has verified this data with independent sources. Accordingly, the Company and its affiliates, advisers and representatives make no representation as to the fairness, accuracy, correctness or completeness of that data, and this data involves risks and uncertainties and is subject to change based on various factors.

The information contained in this Presentation is not to be taken as any recommendation made by the Company or any other person to enter into any agreement with regard to any investment. You will be solely responsible for your own assessment of the market and the market position of the Company and you will conduct your own analysis and be solely responsible for forming your own view of the potential future performance of the business of the Company.

Thank You

For further details please contact:

Saurabh Surendra Somani

Company Secretary & Compliance Officer, C.E. Info systems Limited

\(: +91 11 4600 9900

:: cs@mapmyindia.com



Corporate Office

First, Second, & Third Floor, Plot. No. 237, Okhla Industrial Estate, Phase-III, New Delhi 110 020, India www.mapmyindia.com