

Regd. Office:

Hazi Rattan Link Road, Post Box No. 71, Bathinda-151001 **Ph.**: 0164-2240163, 2240443, 2211628, **Fax**: 0164-5003638

Website: www.bcl.ind.in Email: bcl@mittalgroup.co.in CIN: L24231PB1976PLC003624

TO 14.11.2019

BSE LIMITED.

FLOOR 25, FEROZE JEEJEEBHOY TOWERS, DALAL STREET,

MUMBAI- 400001

(PHONES: 022- 22721233-34 FAX:22722082, 22722037

BSE Code: 524332

REG: EARNINGS PRESENTATION ON UNAUDITED FINANCIAL RESULTS FOR QUARTER/

HALF YEAR ENDED 30TH SEPTEMBER, 2019

DEAR SIR,

Pursuant to Regulation 30 and other applicable provisions, if any, of SEBI (Listing Obligations and Disclosure Requirements) Regulations, 2015, Please find attached herewith Corporate Presentation (on earnings) on Unaudited Financial Results of the Company for the Quarter /Half Year ended 30th September, 2019.

Thanking You,
Yours faithfully,
For BCL Industries Limited
(Formerly known as BCL Industries & Infrastructures Ltd.)

(GURINDER MAKKAR)

Company Secretary & Compliance Officer



[EARNINGS PRESENTATION] [2019-2020 H1 / Q2]

FUELLING FUTURE GROWTH





Executive Summary



Company Overview

- BCL is a part of the Mittal Group founded in 1976, by Late Shri D. D. Mittal.
- Under the stewardship of Mr. Rajinder Mittal, the company has now grown into an INR 10,000 Mn business empire.
- The company is a diversified conglomerate in manufacturing and development with business interests spread across a variety of industry verticals namely Edible Oil and Vanaspati, Distillery and Real Estate.
- The market Cap of the company as on 30th September, 2019 was INR 1,550.2 Mn.

Financials – 2018-19

INR 9,037 Mn Total Revenue INR 812 Mn EBITDA

INR 413 Mn PAT INR 2,321 Mn Gross Block



EDIBLE OIL & VANASPATI

Engaged in the business of manufacturing of Vanaspathi, Refined oil, and oil & solvent extraction from seeds and rice.



DISTILLERY

Engaged in the business of manufacturing of Extra Neutral Alcohol (ENA) and bottling of liquor in PML and IMFL in Punjab.



REAL ESTATE

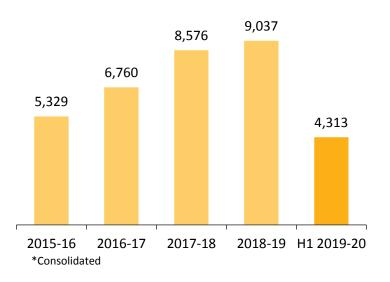
Undertaken two large real estate projects in Bhatinda, Punjab

Company at A Glance

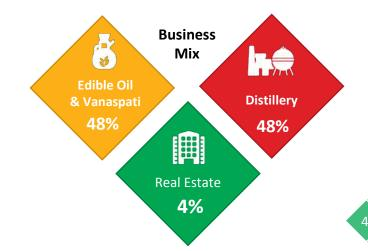
- Founded in 1976, BCL Industries Limited (BCL) is a part of the Mittal Group, founded by Shri D. D. Mittal. Now under the stewardship of Mr. Rajinder Mittal, the company has now grown into an INR 10,000 Mn business empire.
- BCL is one of the largest vertically integrated agro-based edible oil player in India with a gross annual turnover of more than INR 9,000 Mn.
- The company has transformed from a small oil mill to one of the most modern and fully integrated rice and edible oil complexes in India with a processing capacity of 1,020 MT per day.
- The company forayed into the business of distillation of alcohol in the year 2006 in partnership with Pioneer Industries Ltd with manufacturing plant in Pathankot, Punjab.
- The company has a balance sheet size of nearly INR 5,600 Mn with a scalable business model which provides revenue visibility of nearly INR 10,000 Mn post the expansion.



Total Revenue* Growth (INR Mn)



Segmental Revenue Break up - H1 2019-20







Key Financial Highlights



2019-20 Q2 Consolidated Financial Performance

• Total Revenue: INR 2,136 Mn

• **EBITDA:** INR 177 Mn

• EBITDA Margin: 8.29%

• Net Profit: INR 75 Mn

• **PAT Margin:** 3.51%

• **Diluted EPS:** INR 3.84 per share

2019-20 H1 Consolidated Financial Performance

Total Revenue: INR 4,313 Mn

EBITDA: INR 336 Mn

• **EBITDA Margin:** 7.79%

• Net Profit: INR 139 Mn

• **PAT Margin:** 3.22%

• **Diluted EPS:** INR 7.22 per share





KEY OPERATIONAL HIGHLIGHTS (SEGMENT WISE)

Key Operational Highlights



Distillery:

- The Company's performance in the current quarter was boosted with the rise in ENA prices and the continued supply of Ethanol to OMC's as ENA prices continue to be at an all-time high, averaging at INR 53. Also, a new cooling tower was commissioned to further improve production efficiency.
- The civil works for its new state of art Distillery of 200 KLPD Plant at Kharagpur, WB under its subsidiary Svaksha Distillery Limited is in full swing and is expecting to commence production by Q1-2020-21. The turnkey contract of the project has been awarded to Praj Industries Ltd.

Real Estate:

- In its attempt to reduce the financial burden of the company, BCL has continued to utilize revenues from its real estate sales to liquidate the debts which is visible in the YOY results.
- An additional 6 acre of land which was in the possession of the electricity board was taken back after a long litigation of 13 years. The plots in the area have been carved and we expect this to fetch the company a great value.

Edible Oil:

- Due to the economic slowdown, the edible oil section experienced a lower turnover.
- Despite the reduction in sales the net profit did not fall correspondingly due to company's concentration on selling under its own brand.
- The company has successfully commissioned an interesterification plant with an approx. capital outlay of INR 1 Cr from internal accruals. This will further modernize our Vanaspati unit and should reflect with an improvement in the EBITDA margins in the future.
- BCL expects better sales and a decrease in cost of production because of the interesterification plant and the festive season in the coming quarter.
- The finance costs for the segment increased due to a slowdown of sales and the longer holding period for the inventory.





FINANCIAL OVERVIEW

Quarterly Consolidated Income Statement



Particulars (INR Mn)	2019-20 Q2	2018-19 Q2	Y-o-Y	2019-20 Q1	Q-o-Q
Total Income*	2,136	2,038	4.8%	2,177	(1.9)%
Total Expenses	1,959	1,771	10.6%	2,018	(2.9)%
EBITDA	177	267	(33.7)%	159	11.3%
EBITDA Margins (%)	8.29%	13.10%	(481) Bps	7.30%	99 Bps
Depreciation	34	27	25.9%	33	3.0%
Interest	30	39	(23.1)%	45	(33.3)%
РВТ	113	201	(43.8)%	81	39.5%
Tax	38	30	26.7%	16	NA
Profit After tax	75	171	(56.1)%	65	15.4%
PAT Margins (%)	3.51%	8.39%	(488) Bps	2.99%	52 Bps
Other Comprehensive Income	(15)	-	NA	14	NA
Total Comprehensive Income	60	171	(64.9)%	79	(24.1)%
Diluted EPS (INR)	3.84	9.80	(60.8)%	3.39	13.3%

Half Yearly Consolidated Income Statement



Particulars (INR Mn)	2019-20 H1	2018-19 H1	Y-o-Y
Total Income*	4,313	4,087	5.5%
Total Expenses	3,977	3,660	8.7%
EBITDA	336	427	(21.3)%
EBITDA Margins (%)	7.79%	10.45%	(266) Bps
Depreciation	67	54	24.1%
Interest	75	104	(27.9)%
РВТ	194	269	(27.9)%
Tax	55	41	34.1%
Profit After tax	139	228	(39.0)%
PAT Margins (%)	3.22%	5.58%	(236) Bps
Other Comprehensive Income	-	(2)	NA
Total Comprehensive Income	139	226	(38.5)%
Diluted EPS (INR)	7.22	13.11	(44.9)%

Historical Consolidated Income Statement



Particulars (INR Mn)	2015-16	2016-17**	2017-18**	2018-19**
Total Income*	5,329	6,760	8,576	9,037
Total Expenses	5,023	6,347	8,040	8,225
EBITDA	306	413	536	812
EBITDA Margins (%)	5.74%	6.11%	6.25%	8.99%
Depreciation	78	85	106	108
Interest	140	214	213	186
Exceptional Item	-	(1)	-	-
PBT	88	113	217	518
Tax	19	15	39	105
Prior Period Items	(4)	-	-	-
Profit After tax	65	98	178	413
PAT Margins (%)	1.22%	1.45%	2.08%	4.57%
Other Comprehensive Income	-	(3)	(3)	9
Total Comprehensive Income	65	95	175	422
Diluted EPS (INR)	4.56	6.90	9.82	23.99

^{*}Includes other income

^{**} Are as per Ind-As

Consolidated Balance Sheet (Ind-AS)

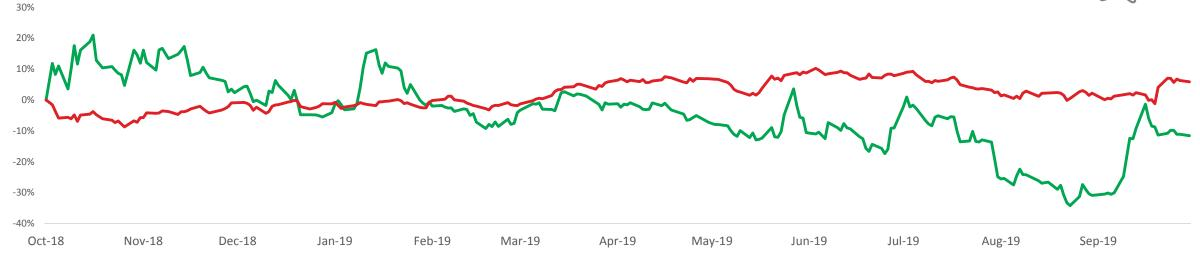


Particulars (INR Mn)	2017-18	2018-19	2019-20 H1
ASSETS			
Non-Current Assets			
Property, Plant & Equipment	1,355	1,377	1,343
Capital Work in progress	50	105	144
Goodwill on Consolidation	2	2	2
Investment Property	7	5	4
Financial Assets			
Investments	22	32	33
Long-term Loans and Advances	9	-	-
Other non-current assets	15	148	164
Sub Total Non Current Assets	1,460	1,669	1,690
Current Assets			
Inventories	2,624	2,662	2,216
Financial Assets			
(i)Investments	307	312	312
(ii)Trade Receivables	421	616	954
(iii)Cash and Cash Equivalents	53	136	121
(iv)Others	-	16	3
Other Current Assets	95	139	155
Assets classified as held for sale	-	53	53
Sub Total Current Assets	3,500	3,934	3,814
TOTAL ASSETS	4,960	5,603	5,504

Particulars (INR Mn)	2017-18	2018-19	2019-20 H1
EQUITY AND LIABILITIES			
Equity			
Share Capital	157	174	192
Other Equity	1,161	1,655	1,874
Total Equity	1,318	1,829	2,066
Non Current Liabilities			
(i)Borrowings	990	865	755
(ii)Other Financial Liabilities	31	24	32
Provisions	13	14	15
Deferred Tax Liabilities (net)	78	92	101
Sub Total Non Current Liabilities	1,112	995	903
Current Liabilities			
(i)Borrowings	1,286	1,055	1,169
(ii)Trade Payables	1,011	1,520	1,119
(iii)Other Financial Liabilities	183	45	76
Other current Liabilities	11	81	34
Provisions	39	78	137
Sub Total Current Liabilities	2,530	2,779	2,535
Sub Total Liabilities	3,642	3,774	3,438
TOTAL EQUITY AND LIABILITIES	4,960	5,603	5,504

Capital Market Data

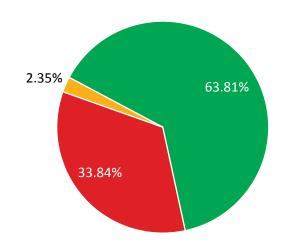




─BCL **─**Sensex

Price Data (30 th September, 2019)	
Face Value (INR)	10.0
Market Price (INR)	80.95
52 Week H/L (INR)	136.00/57.05
Market Cap (INR Mn)	1,550.2
Equity Shares Outstanding (Mn)	19.2
1 Year Avg. trading volume ('000)	18.1

Current Shareholding Pattern



Disclaimer



No representation or warranty, express or implied, is made as to, and no reliance should be placed on, the fairness, accuracy, completeness or correctness of the information or opinions contained in this presentation. Such information and opinions are in all events not current after the date of this presentation. Certain statements made in this presentation may not be based on historical information or facts and may be "forward looking statements" based on the currently held beliefs and assumptions of the management of BCL Industries Limited, which are expressed in good faith and in their opinion reasonable, including those relating to the Company's general business plans and strategy, its future financial condition and growth prospects and future developments in its industry and its competitive and regulatory environment.

Forward-looking statements involve known and unknown risks, uncertainties and other factors, which may cause the actual results, financial condition, performance or achievements of the Company or industry results to differ materially from the results, financial condition, performance or achievements expressed or implied by such forward-looking statements, including future changes or developments in the Company's business, its competitive environment and political, economic, legal and social conditions. Further, past performance is not necessarily indicative of future results. Given these risks, uncertainties and other factors, viewers of this presentation are cautioned not to place undue reliance on these forward-looking statements. The Company disclaims any obligation to update these forward-looking statements to reflect future events or developments.

This presentation is for general information purposes only, without regard to any specific objectives, financial situations or informational needs of any particular person. This presentation does not constitute an offer or invitation to purchase or subscribe for any securities in any jurisdiction, including the United States. No part of it should form the basis of or be relied upon in connection with any investment decision or any contract or commitment to purchase or subscribe for any securities. None of our securities may be offered or sold in the United States, without registration under the U.S. Securities Act of 1933, as amended, or pursuant to an exemption from registration there from.

This presentation is confidential and may not be copied or disseminated, in whole or in part, and in any manner.

Valorem Advisors Disclaimer:

Valorem Advisors is an Independent Investor Relations Management Service company. This Presentation has been prepared by Valorem Advisors based on information and data which the Company considers reliable, but Valorem Advisors and the Company makes no representation or warranty, express or implied, whatsoever, and no reliance shall be placed on, the truth, accuracy, completeness, fairness and reasonableness of the contents of this Presentation. This Presentation may not be all inclusive and may not contain all of the information that you may consider material. Any liability in respect of the contents of, or any omission from, this Presentation is expressly excluded. Valorem Advisors also hereby certifies that the directors or employees of Valorem Advisors do not own any stock in personal or company capacity of the Company under review.

For further information please contact our Investor Relations Representatives:



Valorem Advisors Mr. Anuj Sonpal, CEO

Tel: +91-22-49039500

Email: bcl@valoremadvisors.com