



Date: 24th February, 2023



#### AX1/ISD/STEX/2022-23

The General Manager,	The Vice President,
BSE Limited	Listing Department,
Corporate Relationships Department,	National Stock Exchange of India Limited
Phiroze Jeejeebhoy Towers,	Corporate Relationships Department,
Dalal Street,	Exchange Plaza, Plot No. C/1, G Block
Mumbai – 400 001	Bandra-Kurla Complex, Bandra (E)
	Mumbai – 400 051
SCRIP CODE: 532525	SCRIP SYMBOL/ SERIES: MAHABANK

Dear Madam/Sir(s),

# Sub: Schedule of Analyst/ Institutional Investor Meet of Bank of Maharashtra (the "Bank")

The Exchange is hereby informed that the Bank will be participating in meeting prospective investors from 27.02.2023 to 04.03.2023.

Please note that no unpublished price sensitive information is proposed to be shared during the meeting(s).

A copy of the investor presentation is enclosed. The same is also available on the website of the Bank at www.bankofmaharashtra.in.

Note: The dates of the Analyst/ Institutional Investor Meet are subject to change. Changes may happen due to exigencies on the part of investors/ Bank.

The above is submitted in compliance of disclosure of material event / information under Regulation 30 and other applicable provisions of the Securities and Exchange Board of India (Listing Obligations and Disclosure Requirements) Regulations 2015, as amended read with corresponding circulars and notifications issued thereunder.

Thanking you.

Yours faithfully,

For Bank of Maharashtra

(Mudit Agarwal)
Assistant General Manager

Encl: Investor Presentation PPT



# बैंक ऑफ महाराष्ट्र Bank of Maharashtra

भारत सरकार का उद्यम

एक परिवार एक बैंक

# Investor Presentation

February 2023













#### **Disclaimer**



This presentation has been prepared for general information purposes in respect of Bank of Maharashtra ("Bank") together with its subsidiary and associate, as applicable (together, with the Bank, the "Group") only, without regard to any specific objectives, suitability, financial situations and needs of any particular person and does not constitute any recommendation or form part of any offer or invitation, directly or indirectly, in any manner, or inducement to sell or issue, or any solicitation of any offer to purchase or subscribe for, any securities of the Bank in any jurisdiction, nor shall it or any part of it or the fact of its distribution form the basis of, or be relied on in connection with, any contract or commitment therefor. This presentation does not solicit any action based on the material contained herein. Nothing in this presentation is intended by the Group to be construed as legal, accounting or tax advice.

This presentation has not been approved and will not or may not be reviewed or approved by any statutory or regulatory authority in India or by any Stock Exchange in India.

This presentation contains certain forward-looking statements relating to the business, financial performance, strategy and results of the Group and/or the industry in which it operates. Forward-looking statements are statements concerning future circumstances and results, and any other statements that are not historical facts, sometimes identified by the words including, without limitation "believes", "expects", "predicts", "intends", "projects", "plans", "estimates", "aims", "foresees", "anticipates", "targets", and similar expressions. The forward-looking statements, including those cited from third party sources, contained in this presentation are based on numerous assumptions and are uncertain and subject to risks. A multitude of factors including, but not limited to, changes in demand, competition and technology, can cause actual events, performance or results to differ significantly from any anticipated development. Neither the Group nor its affiliates or advisors or representatives nor any of its or their parent or subsidiary undertakings or any such person's officers or employees guarantees that the assumptions underlying such forward-looking statements are free from errors nor does either accept any responsibility for the future accuracy of the forward-looking statements contained in this presentation or the actual occurrence of the forecasted developments. Forward-looking statements speak only as of the date of this presentation and are not guarantees of future performance. As a result, the Group expressly disclaims any obligation or undertaking to release any update or revisions to any forward-looking statements in this presentation as a result of any change in expectations or any change in events, conditions, assumptions or circumstances on which these forward-looking statements are based. Given these uncertainties and other factors, viewers of this presentation are cautioned not to place undue reliance on these forward-looking statements. Certain numbers in these presentations and materials have b

The information contained in these presentations and materials are only current as of the dates specified herein and have not been independently verified. None of the Group, its directors, promoter or affiliates, nor any of its or their respective employees, advisers or representatives or any other person accepts any responsibility or liability whatsoever, whether arising in tort, contract or otherwise, for any errors, omissions or inaccuracies in such information or opinions or for any loss, cost or damage suffered or incurred howsoever arising, directly or indirectly, from any use of this presentation or its contents or otherwise in connection with this presentation, and makes no representation or warranty, express or implied, for the contents of this presentation including its accuracy, fairness, completeness or verification or for any other statement made or purported to be made by any of them, or on behalf of them, and nothing in this presentation or at this presentation shall be relied upon as a promise or representation in this respect, whether as to the past or the future. Past performance is not a guide for future performance. The information contained in this presentation is current, and if not stated otherwise, made as of the date of this presentation. The Group undertakes no obligation to update or revise any information in this presentation as a result of new information, future events or otherwise. Any person/ party intending to provide finance/ invest in the shares/ businesses of the Group shall do so after seeking their own professional advice and after carrying out their own due diligence procedure to ensure that they are making an informed decision.

#### **Disclaimer**



This presentation includes certain industry data and projections that have been obtained from industry publications and surveys. Industry publications and surveys and forecasts generally state that the information contained therein has been obtained from sources believed to be reliable, but there is no assurance that the information is accurate or complete. Neither the Bank nor any of its advisors or representatives have independently verified any of the data from third-party sources or ascertained the underlying economic assumptions relied upon therein. All industry data and projections contained in this presentation are based on data obtained from the sources cited and involve significant elements of subjective judgment and analysis, which may or may not be correct. For the reasons mentioned above, you should not rely in any way on any of the projections contained in this presentation for any purpose

This presentation is not a prospectus, a statement in lieu of a prospectus, an offering circular, an advertisement or an offer document under the Companies Act, 2013, as amended, the Securities and Exchange Board of India (Issue of Capital and Disclosure Requirements) Regulations, 2018, as amended, or any other applicable law in India

This presentation is strictly confidential and may not be copied or disseminated, reproduced, re-circulated, re-distributed, published or advertised in any media, website or otherwise, in whole or in part, and in any manner or for any purpose. Any unauthorized use, disclosure or public dissemination of information contained herein is prohibited. No person is authorized to give any information or to make any representation not contained in or inconsistent with this presentation and if given or made, such information or representation must not be relied upon as having been authorized by any person. Failure to comply with this restriction may constitute a violation of the applicable securities laws. Neither this document nor any part or copy of it may be distributed, directly or indirectly, in the United States. The distribution of this document in certain jurisdictions may be restricted by law and persons into whose possession this presentation comes should inform themselves about and observe any such restrictions. Accordingly, any persons in possession of this document should inform themselves about and observe any such restrictions. By reviewing this presentation, you agree to be bound by the foregoing limitations. You further represent and agree that you are located outside the United States and you are permitted under the laws of your jurisdiction to receive this presentation. You may not repackage or sell the presentation. Information contained in a presentation hosted or promoted by the Group is provided "as is" without warranty of any kind, either expressed or implied, including any warranty of fitness for a particular purpose

This presentation is not an offer to sell or a solicitation of any offer to buy the securities of the Bank in the United States or in any other jurisdiction where such offer or sale would be unlawful. Securities may not be offered or sold within the United States absent registration under the United States Securities Act of 1933, as amended (the "Securities Act"), except pursuant to an exemption from, or in a transaction not subject to, the registration requirements of the Securities Act and in compliance with any applicable securities laws of any state or other jurisdiction of the United States. Any public offering of securities to be made in the United States will be made by means of a prospectus that may be obtained from the issuer and that will contain detailed information about the issuer and management, as well as financial statements. The Bank's securities have not been and will not be registered under the Securities Act and will not be offered to the public in the United States.

The distribution of these materials in certain jurisdictions may be restricted by law and persons into whose possession these materials come should inform themselves about and observe any such restrictions.

This presentation is for general information purposes only, without regards to any specific objectives, financial situations or informational needs of any particular person. The Bank may alter, modify or otherwise change in any manner the content of this presentation, without obligation to notify any person of such change or changes.

By accessing this presentation, you accept this disclaimer and any claims arising out of or in connection with this presentation shall be governed by the laws of India and only the courts in the concerned state in India and no other courts shall have jurisdiction over the same

### **Table of Contents**



1	Bank of Maharashtra Overview	6
2	Key Financial Highlights	9
3	Key Growth Strategies	33
4	Annexures	35

## **Abbreviations**



Abbreviation	Meaning
AFS	Available for Sale
CASA	Current Account & Savings Account
CRAR	Capital to Risk Weighted Asset Ratio
GNPA	Gross Non-Performing Asset
HFT	Held for Trading
HQLA	High Quality Liquid Asset
LCR	Liquidity Coverage Ratio
LAD	Loan against Deposit
LAP	Loan against Property
NII	Net Interest Income
NNPA	Net Non-Performing Asset
NSFR	Net Stable Funding Ratio
PCR	Provision Coverage Ratio
PPOP	Pre Provision Operating Profit
POSI	Profit on Sale of Investment
PWO	Profit from Write Off
RAM	Retail, Agri & MSME
ROA	Return on Asset
ROE	Return on Equity
RWA	Risk Weighted Asset
SLR	Statutory Liquidity Ratio
TWO	Technically Written Off

**Bank of Maharashtra – An Overview** 

#### Overview



#### **Brief Snapshot**

- ❖ Founded in 1935, Bank of Maharashtra ("BoM") has a legacy of more than 88 years
- ❖ BoM has a customer base of approximately 2.79 Crore as of Dec`22
- ❖ Offers diversified products & services to Retail, Wholesale, Small and Medium enterprises, and agriculture customers
- ❖ Wide distribution network comprising 2,128 full-service domestic outlets, with 52% in Maharashtra. It also has 2,253 ATMs, 59 Customer Service Points & 3,438 Business Correspondents as of Dec<sup>22</sup>
- ❖ BoM has 13,111 employees across verticals as on Dec`22
- ❖ BoM has declared a dividend of 5% in FY 21-22

#### **Credit Rating**

#### **Long Term Ratings** (Tier II Bonds)

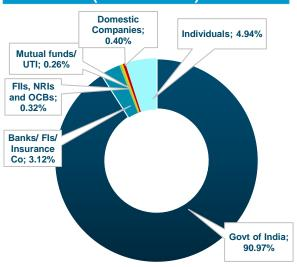
Rating Agency: ICRA/CARE Rating: AA (Stable)

Rating Agency: INFOMERICS / ACUITE Rating: AA+ (Stable)

#### **Short Term Ratings**

Rating Agency: CRISIL Rating: A1+

#### **Shareholding Pattern** (As of Dec<sup>22</sup>)



#### Bank of Maharashtra statistics (As of Dec 22)

**Gross** Advances: ₹ 1,56,962 Cr

**Deposits:** ₹ 2,08,436 Cr

NII1: ₹ 5,554 Cr **Net Interest** Margin<sup>1</sup>: 3.48%

**Operating** Profit1: ₹ 4.244 Cr

Net Profit1: ₹ 1,762 Cr

CASA: 52.50% **GNPA | NNPA:** 2.94% | 0.47%

PCR incl. TWO: 97.18% PCR excl. TWO:

84.95%

**Book Value** per share: ₹ 18.87\*

ROA | ROE<sup>2</sup>: 1.02% | 18.50%

Tier 1 | CRAR: 13.47% | 17.53%

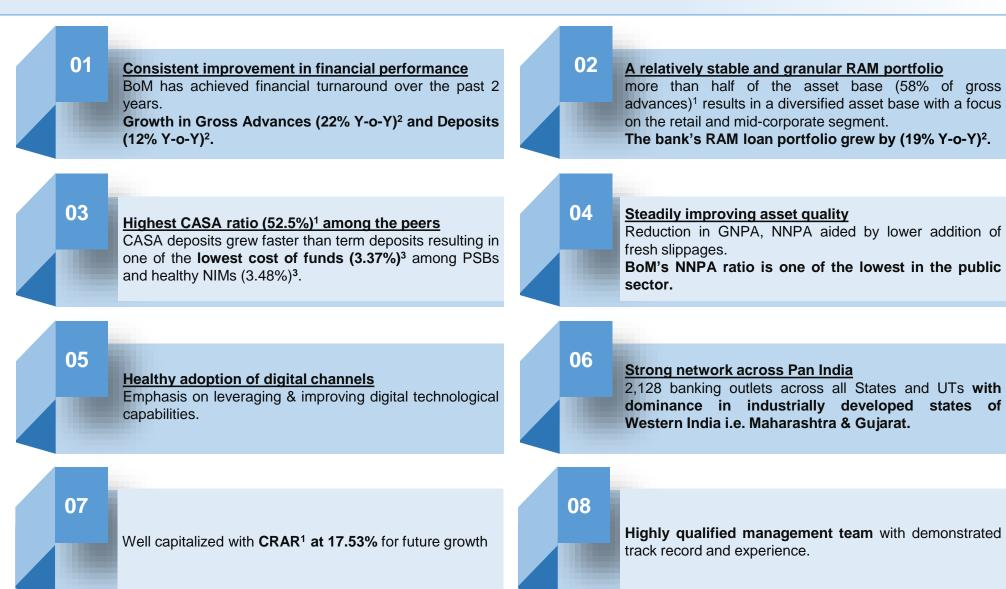
<sup>\*</sup>Excluding revaluation reserve and DTA

Represent 9M numbers as of Dec. 31, 2022

Represent 9M numbers Annualized

### **Robust Banking Franchise**





As of Dec 31, 2022

Y-o-Y Growth for 31 Dec 2022 to 31 Dec 2021

<sup>3. 9</sup>M data as of Dec 31, 2022

# **Key Financial Highlights**

#### **Business Performance**

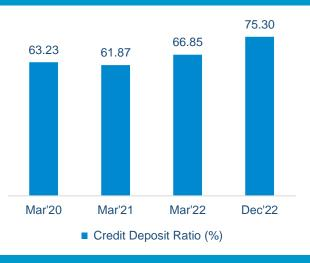








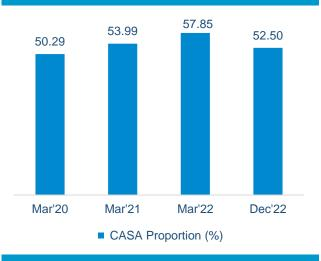
#### **Headroom to Further Expand CD Ratio**



#### **Efficient Operations with Lower Opex**



#### One of the Highest CASA Share among Banks



#### **Profitability Improves**

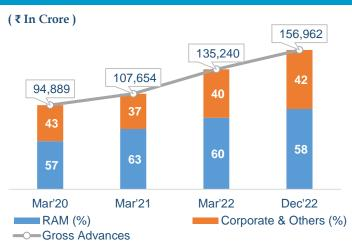


Net profitability on business (%)

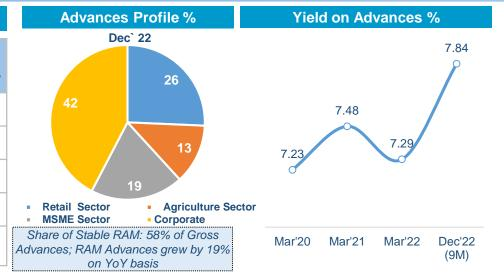
#### **Diversified Credit Portfolio**



#### Domestic Gross Advances – Growth driven by MSME & Retail



Particulars	YoY Growth* %
Retail	23%
Agriculture	9%
MSME	22%
Corporate	25%
Gross Advances	22%



#### **Retail Credit Growth**

Particulars	Dec` 21 (₹ Cr)	Dec` 22 (₹ Cr)	YoY Growth*	Other Retail Loan (Break-up)	Dec` 22
Housing	19,628	23,871	22%	0.11	040/
Education				Gold	31%
Loan	1,382	1,728	25%	LAP & Top-Up	26%
Vehicle Loan	1,981	2,367	20%	Staff Loans	20%
Other Retail				Otali Loans	2070
Loans	9,752	12,346	27%	Personal	10%
Total Retail				LAD	7%
Loans	32,743	40,312	23%	Aadhar	5%

Housing advance contributes 59% of Retail advances

#### **Agriculture Credit Growth**

Particulars	Dec` 21 (₹ Cr)	Dec` 22 (₹ Cr)	YoY Growth*
Farm Credit	12,347	11,587	(6)%
Agri Infra	498	529	6%
Agri Ancillary activities	5,247	7,546	44%
Total Agri Loans	18,092	19,662	9%

Growth in agriculture advances driven by Agri. ancillary activities

#### **MSME Credit Growth**

Particulars	Dec` 21 (₹ Cr)	Dec` 22 (₹ Cr)	YoY Growth*
Micro	15,744	20.012	27%
Small	7,704	7,910	3%
Medium	1,644	2,595	58%
Total MSME Loans	25,091	30,517	22%

BoM's emphasis is on increasing Mid -Corporate advance book

# **Stable Ratings Profile despite Challenging Environment**



#### External Rating-wise Advances – Above ₹ 25Cr

(₹ In Crore)

	Dec`21			Dec`22		
Particulars	No. of Borrowers	O/s Amount	% of O/s Amount	No. of Borrowers	O/s Amount	% of O/s Amount
Total Eligible Exposure for External Rating	284	57,984	100	416	74,223	100
AAA	15	6,946	12	25	6,154	8
AA	44	10,559	18	63	17,895	24
A	82	15,423	27	113	20,479	28
BBB	56	7,469	13	98	10,538	14
BB & Below	54	4,911	8	61	4,383	6
Total Rated	251	45,307	78	360	59,449	80
Govt. Guaranteed exposure (Unrated) *	16	11,220	19	20	13,233	18
Total Rated plus Govt Guarantee	267	56,528	97	380	72,682	98
Other Unrated	17	1,457	3	36	1,541	2

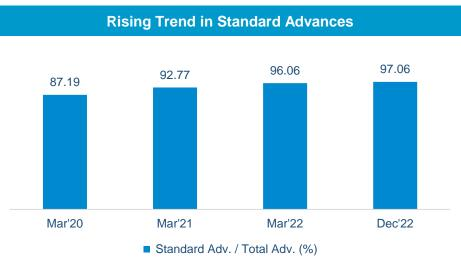
<sup>\*(</sup>Including exposure backed by Treasury Deposits of State Govts.)

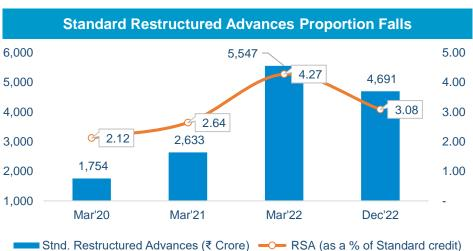
The Govt. Guaranteed exposures constitute ~18% of total corporate advances (above ₹ 25Cr loan ticket size) as on Dec'22

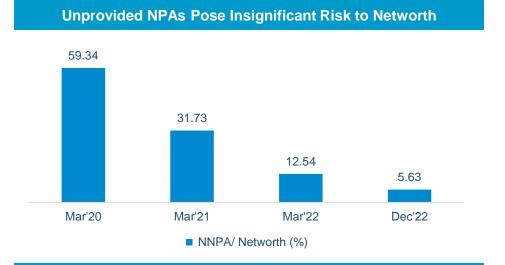
# **Asset Quality**

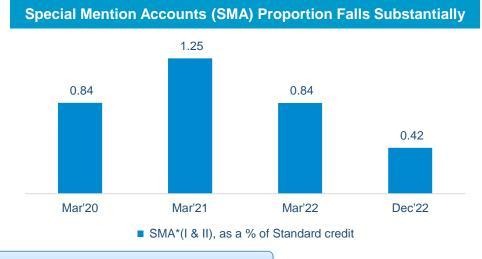
## Asset Quality – One of the lowest stressed assets in the industry







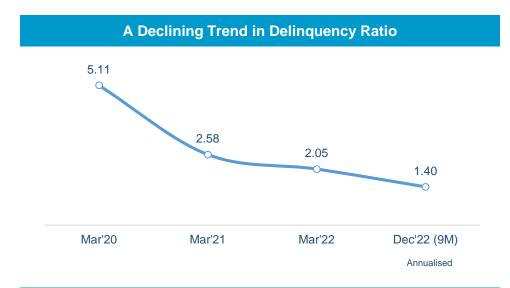


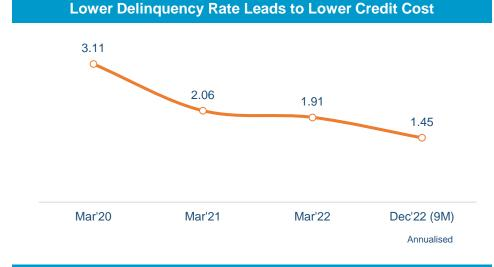


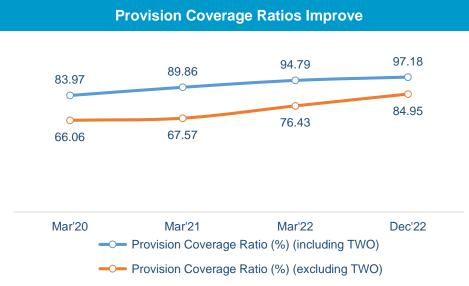
Unprovided NPAs and standard stressed advance proportions shrunk substantially

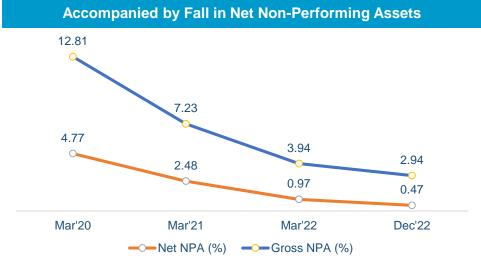
## **Asset Quality – Decline in Delinquency Rate and Credit Cost**











# **Asset Quality – Sectoral & Segmental NPA Position**



Retail Sector - NPA	(₹In Crore)

Particulars	Dec`22			
rai liculai 5	Advances	Sector NPA	Sector NPA %	
<b>Total Retail Credit</b>	40,312	292	0.72	
of which				
Housing	23,871	166	0.70	
Education	1,728	26	1.50	
Vehicle	2,367	16	0.68	
Others	12,346	84	0.68	

#### MSME Sector - NPA (₹ In Crore )

Dortiouloro		Dec`22			
Particulars	Advances	Sector NPA	Sector NPA %		
Total MSME Credit	30,517	1,198	3.93		
of which					
Micro	20,012	1,000	5.00		
Small	7,910	147	1.86		
Medium	2,595	51	1.97		

#### Sector wise Credit Deployment and NPA

( ₹ In Crore )

	Dec`22				
Particulars Particulars Particulars	Advances	Sector NPA	Sector NPA %		
Retail Sector	40,312	292	0.72		
Agriculture Sector	19,662	2,700	13.73		
MSME Sector	30,517	1,198	3.93		
Total of RAM	90,491	4,190	4.63		
RAM to Gross Advances (%)	57.65	-	-		
Corporate	66,471	422.17	0.64		
Corporate to Gross Advances (%)	42.35	-	-		
Total Advances	156,962	4,612	2.94		

#### Movement of Gross NPA (Quarter)

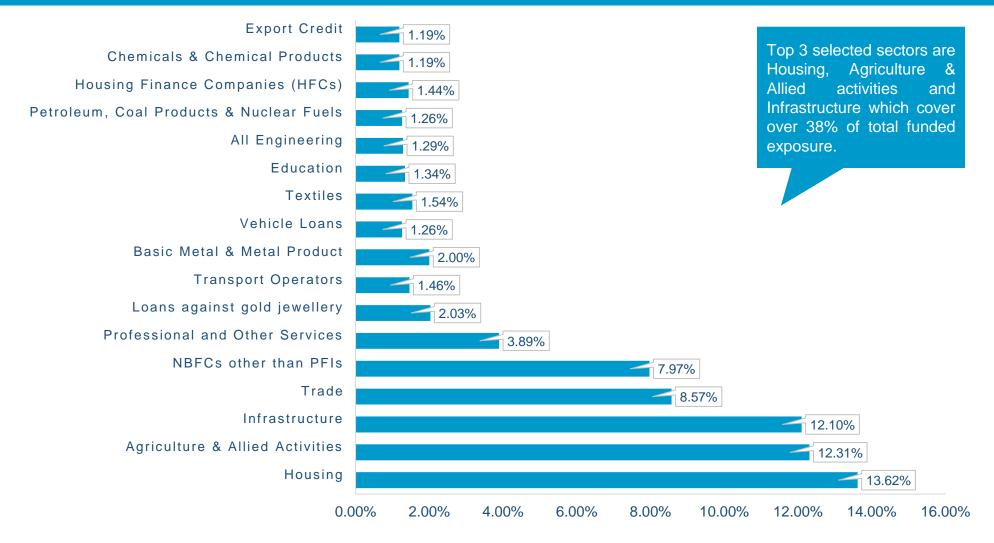
(₹ In Crore)

Particulars	Dec`21	Dec`22
Opening Level of Gross NPAs	6,403	5,039
Total Reductions	1,024	1,006
of which : Recovery + Upgradation	500	419
Gross Addition	726	579
of which: Variable	149	7
: Fresh Slippages	577	572
Net Increase/ Decrease	(298)	(427)
Closing Level of Gross NPAs	6,105	4,612

### **Asset Quality – Industrial Exposures Above 1.0%**



#### Funded Exposure to select industries (More than 1.0%)- Dec`22



# **Restructuring Advances Well Contained**



(₹In Crore)

Sector-wise COVID Restructuring under RP 1.0 as on Dec'22										
RP Invoked				RP Implemented (as on Dec'21)			RP Implemented (as on Dec'22)			
Sector	Amount	Std. Advance as on Dec'22	% to respectiv e sector Std.	% to Total Std Advances	Amount	% to respective sector Std.	% to Total Std. Advances	Amount	e sector	% to Total Std. Advances
Retail	503	40,020	1.26	0.33	595	1.49	0.39	503	1.26	0.33
Agriculture	55	16,962	0.33	0.04	57	0.33	0.04	55	0.33	0.04
MSME	25	29,319	0.09	0.02	57	0.19	0.04	25	0.09	0.02
Corporate	502	66,049	0.76	0.33	691	1.05	0.45	502	0.76	0.33
Total	1,086	152,350	0.71		1,400			1,086		

Sector-wise COVID Restructuring under RP 2.0 as on Dec'22								
RP	RP Invoked and Implemented							
Sector	Restructured upto Dec'22	% to respective sector Std. Advance	Std. Advance as on Dec'22	% to Total Std. Advances Dec'22				
Retail	1,568	3.92	40,020	1.03				
Agriculture	165	0.97	16,962	0.11				
MSME	979	3.34	29,319	0.64				
Corporate	-	-	66,049	-				
Total	2,712	1.78	152,350	1.78				

Restructuring of Standard Advances	Dec`21	Dec`22
Retail- As on Date	2,428	2,071
Agriculture- As on date	563	310
MSME- As on date	2,504	1,285
Corporate- As on Date	1,117	1,024
Total	6,611	4,690

# **A Balanced Approach to Treasury Operations**



Particular(s₹ In Crore )	Dec`21 (9M)	Mar`22 (12M)	Dec`22 (9M)
Interest on Investments	3,310	4,385	3,170
Yield on investments	6.26 %	6.24 %	6.04 %
Gross Investments	72,328	69,093	68,116
(SLR/ Non SLR %)	78 / 22 %	79 / 21 %	80 / 20 %
M-Duration (AFS+HFT/ Total Portfolio)	1.75 / 3.56	1.63 / 3.55	1.34 / 3.24



#### **Declining trend in Modified Duration (AFS+HFT)**





-O-Modified Duration (AFS & HFT, in years)

Mar'21

Majority of investments are in SLR portfolio with low duration to contain MTM losses (in investment trading portfolios) in a rising interest rate scenario

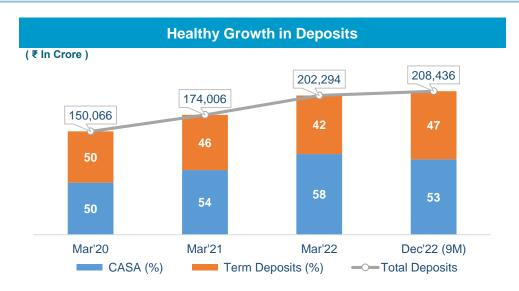
Mar'20

Mar'22

Dec'22

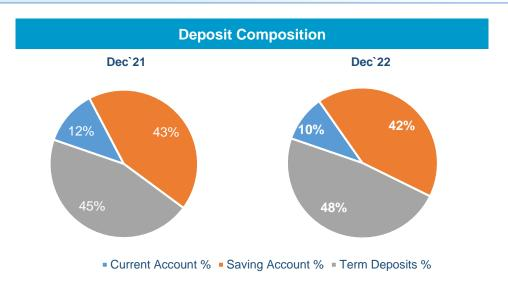
## **Diversified and Growing Liability Profile**

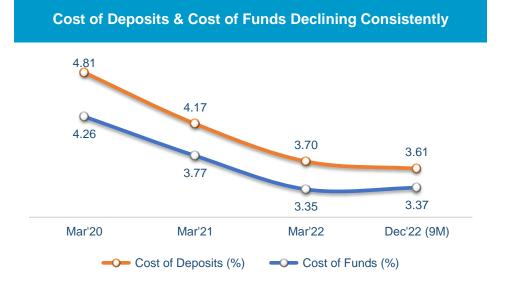




Particulars (₹ Cr)	Dec`21	Mar`22	Dec`22	YoY Growth*
CASA deposits	1,02,732	1,17,035	1,09,429	6.52%
Current deposits	21,917	28,179	21,515	(1.83)%
Savings deposits	80,815	88,857	87,914	8.78%
Term Deposits	83,882	85,259	99,006	18.03%
Retail Term Deposits <sup>1</sup>	76,012	75,458	78,606	3.41
<b>Total Deposits</b>	1,86,614	2,02,294	2,08,435	11.69%

- Continuous CASA improvement in the past 5 years
- Retail term deposits form a major portion of the bank's Term Deposits



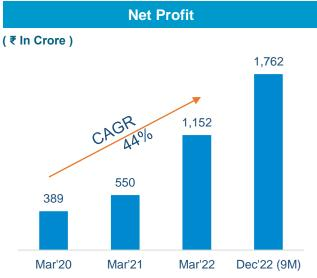


<sup>\*</sup> Y-o-Y Growth for 31 Dec 2022 to 31 Dec 2021

# **Consistent improvement in Profitability metrics**







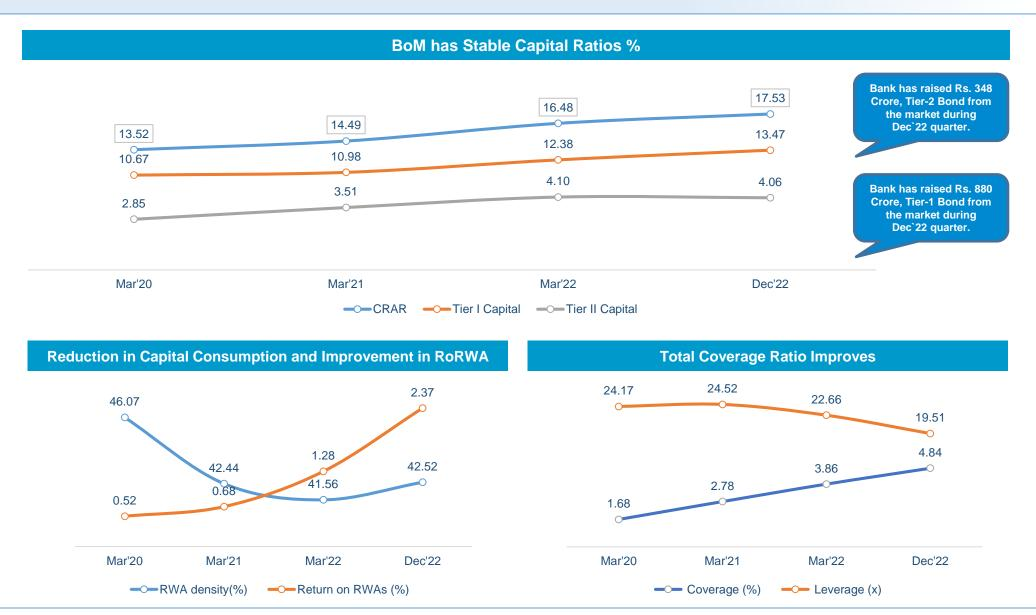




# **Capital Adequacy**

## Improvement in capital consumption rate and RoRWAs

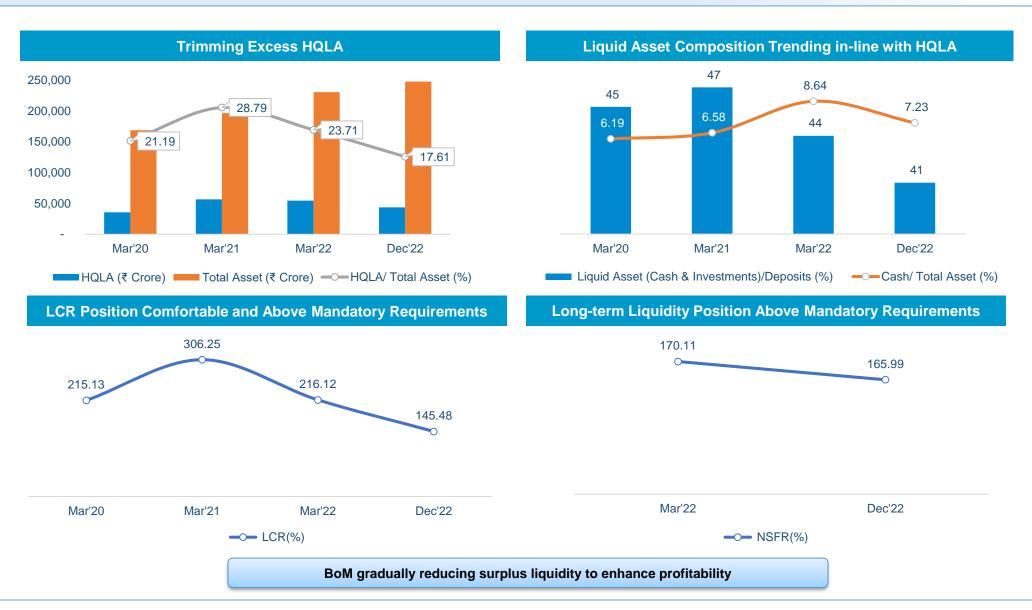






# **Liquidity – A fine balancing act on liquidity management**





# **Technology & Digital Initiatives**

# Leveraging IT & Technology to build a Digital Bank

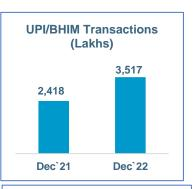


#### Digital initiatives of Bank of Maharashtra

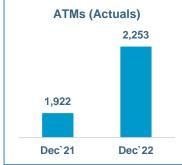




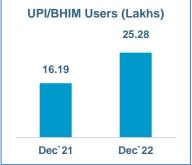


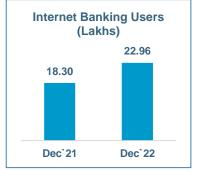














# Digital Initiatives to move to the next leap



✓ Implemented Loan Lifecycle Management System (LLMS)

✓ TIN 2.0 Implemented under PRAKALP project. ✓ Bank has integrated Account Aggregator [AA] & is now LIVE on the Platform.

✓ Started Online Forex Remittance through Internet Banking for retail users ✓ Offered digital lending facility with tie up arrangements with FinTech companies.

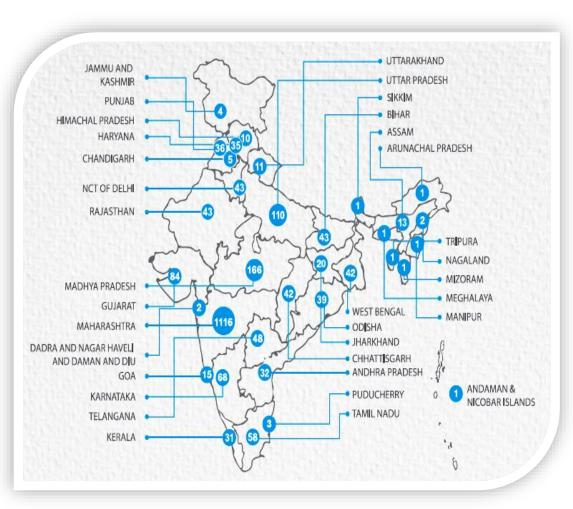
✓ Robotics Process Automation (RPA) ✓ Started operations in Digital Banking Unit at Aurangabad, Satara & Pune

✓ Introduced card less cash withdrawal from ATMs.

✓ Development of Online 'Jeevan Praman Patra' tool to submit video based online annual life certificate without visiting the branch.

# **Expanding Footprints across India**

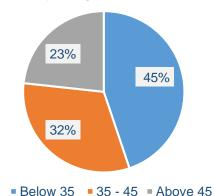




BoM's Population- wise branches	Mar`20	Mar`21	Mar'`22	Dec'22
Metro	25.0 %	24.0 %	24.1 %	23.5%
Urban	18.1 %	18.9 %	20.4 %	21.1 %
Semi Urban	23.3 %	23.5 %	25.3 %	26.9 %
Rural	33.6 %	33.6 %	30.2 %	28.5 %
<b>Total Branches</b>	1,833	1,964	2,022	2,128

#### **Human Resource Strength\***

Employee Age Profile (in Years)



Staff Qualification	Nos.
B.E./ B.Tech / M.Tech	2,359
BCA / MCA	298
MBA Finance	154
CA/ CS/ CFA	69
Other Post Graduates	1,911
Others	8,320

Well recognized and trusted brand with presence across 34 states and union territories; 44% of branches in Metro & Urban zones\*

BoM offers leadership training to its Senior Management Staff from IIMs & ISB on a regular basis.

# **Management Team**

### **Our Experienced Board Members**





A.S. Rajeev
Managing Director & CEO

He holds a bachelor's degree in Science from University of Kerala and a master's degree in Business Administration from Indira Gandhi National Open University. He is a Fellow member of the Institute of Chartered Accountants of India and a Certified Associate of the Indian Institute of Banking & Finance, formerly known as the Indian Institute of Bankers. He also holds a diploma in Information Systems Audit from the Institute of Chartered Accountants of India. Prior to joining our Bank, he was Executive Director of Indian Bank. He has been on our Board since December 2, 2018.



Manoj K. Verma RBI Nominee Director

MBA. Having vast experience in Regulation and Supervision of Bank & Financial Institutions with Reserve Bank of India. He served and retired as a Regional Director at RBI. He joined as Director of Bank of Maharashtra on 13.08.2019.



A.B. Vijayakumar Executive Director

B.Com, LLB, CAIIB. Having 36 years of rich and varied banking experience. He has worked with Bank of India and rose to level of General Manager in Bank. He has served as Chairman of Madhya Pradesh Grameen Bank. He has also served as Chief Vigilance Officer at Indian Overseas Bank and Corporation Bank. He joined as Executive Director of Bank of Maharashtra on 10.03.2021.



Rakesh Kumar Shareholder Director

M.Sc. He served as Chief Executive Officer of LIC Card Services Limited (Subsidiary of LIC of India). He joined as Director of Bank of Maharashtra on 30.06.2021.

Fellow Chartered Accountant (FCA). He has vast experience of

more than 30 years in field of Accounts, Audit, Taxation,

Corporate consultancy and related area. He is Practicing CA by

profession. He joined as Director of Bank of Maharashtra on



Asheesh Pandey
Executive Director

Mechanical Engineer (Hons) & MBA in Finance & Marketing. He has a progressive career span of approximately 25 years, in which he handled a diversified portfolio ranging from Credit, Credit Monitoring, Treasury, Foreign Transaction & Joint ventures. Before joining Bank of Maharashtra, he served as CGM & COO at Union Bank of India. He joined as Executive Director of Bank of Maharashtra on 31.12.2021.



Shashank Shrivastava
Part-time Non-official Director

21.12.2021.



Prashant Kumar Goyal
Government Nominee Director

He is an IAS officer of Tripura Cadre. He is presently on central deputation and is working as Director in DFS, Ministry of Finance, GOI. He has extensive experience in Management, Administration, Public Policy, etc. He is also Director on the Board of United India Insurance Company Ltd. He joined as Govt. of India Nominee Director of Bank of Maharashtra on 15.12.2022



Sardar Baljit Singh
Part-time Non-official Director

B.Com, FCA, Post qualification course in Information System Audit, Diploma in Insurance & Risk Management. He has experience of more than 15 years in filed of Accounts, GST Audit, Branch Audit, Statutory Audit, Revenue Audit of Public Sector Banks & Regional Rural Banks, Income Tax, Corporate Consultancy etc. He is Practicing CA by profession. He joined as Director of Bank of Maharashtra on 21.12.2021.

#### **Recent Awards**





January 2023
Best PSU Bank (other than large) Award at National level by State Forum of Bankers Club, Kerala. Shri A S Rajeev, MD & CEO of the Bank received the Award at the hands of Shri Ram Nath Kovind, Hon'ble Former President of India.



January 2023
Best Mid Sized Indian
Bank Award 2022 by
Business Today
at the hands of Hon'ble
Union Minister Shri.
Nitin Gadkari.



December 2022
Winner in the Best
Technology Talent'
and 'Runner-Up' in the
'Best Financial
Inclusion' categories
at IBA Technology
Conference, Expo &
Awards 2022



October 2022

Best Nationalized Bank
in Agriculture Finance
award at the hands of Shri
Bhagwat Karad, Hon'ble
MoS Finance, Govt. of
India at the BFSL Summit
and Awards ceremony.



September 2022 'EASE' 2<sup>nd</sup> Runner up Award

2nd Runner up Award from DFS & IBA under AP for Smart Lending for Aspiring India



September 2022

In the 75 Years' Milestone
Felicitation for Amrit
Mahaotsav, Bank was
awarded a Special Trophy
as Lead Performer at
"Dun & Bradstreet PSU
& Government Summit
2022"



August 2022

Bank of Maharashtra awarded as "Achievers" in "DSB Lakshya Campaign" launched in the month of August 2022 by PSB Alliance Pvt. Ltd for Door Step Banking Services.



July 2022
'Agri Infra Fund Award'
under 'Target Achievers
Category' at the hands of
Shri Narendra Singh
Tomar, Hon'ble Union
Cabinet Minister of
Agriculture



June 2022
National MSME
Awards 2022
at the hands of Hon'ble
Prime Minister, Shri

Narendra Modi.



## **Our Growth Strategies**



Improvement in credit quality through business and technological integration **Emphasis on Retail, Agriculture, and MSME segments through collaboration (Co-lending partnership) Growth of core retail business** Increase in share of wallet / No. of products per customer Strategize and innovate to increase non-interest income Containing delinquency and improving NPA & Written-off loan recovery Focus on increasing profitability Open new branches, Digital Banking Units & Customer Service Points to broad base the bank's network Adopting Digital Platform for onboarding of customers, operations & compliance

# **Annexures**

# P & L Highlights



(₹In Crore)

PARTICULARS	QUARTER ENDED ( <i>UNAUDITED</i> )			NINE MONTHS ENDED (UNAUDITED)			YEAR ENDED (AUDITED)
	DEC`21	DEC`22	Q-O-Q (%)	DEC`21	DEC`22	Y-O-Y (%)	MAR`22
Total Income	3,893	4,770	22.51	11,723	12,861	9.71	15,672
Interest Income	3,282	4,129	25.81	9,593	11,403	18.87	13,019
Non-Interest Income	611	641	4.84	2,130	1,458	(31.54)	2,652
Total Expenses	2,731	3,189	16.80	8,054	8,618	6.99	10,824
Interest Expenses	1,755	2,149	22.46	5,161	5,849	13.35	6,975
Operating Expenses	976	1,040	6.61	2,894	2,768	(4.33)	3,849
Operating Profit	1,162	1,580	35.94	3,669	4,244	15.67	4,848
Provision & Contingencies other than taxes	836	582	(30.41)	2,527	1,710	(32.34)	2,892
Profit Before Taxes	326	998	205.94	1,142	2,534	121.93	1,956
Provision for Taxes [Net of DTA]	2	223	-	346	772	123.43	804
Net Profit	325	775	138.76	796	1,762	121.27	1,152

### **Interest and Non-Interest Income**



(₹ In Crore)

Particulars	QUARTER ENDED ( <i>UNAUDITED</i> )		NINE MONT	YEAR ENDED (AUDITED)			
	Dec'21	Dec'22	Q-o-Q (%)	Dec'21	Dec'22	Y-o-Y (%)	Mar'22
Interest on Advances	2,106	3,046	45%	5,999	8,117	35%	8,232
Interest on Investment	1,104	1,043	(6)%	3,310	3,170	(4)%	4,385
Other Interest Income	72	40	(44)%	284	116	(59)%	403
Total Interest Income	3,282	4,129	26%	9,593	11,403	19%	13,020
Fee Based Income	305	339	11%	861	927	8%	1,233
Treasury Income	114	101	(11)%	528	44	(92)%	556
Recovery in written off accounts	142	190	34%	533	455	(15)%	642
Other Miscellaneous Income	50	11	(78)%	208	32	(85)%	221
Total Non-Interest Income	611	641	5%	2,130	1,458	(32)%	2,652

# **Provisions – Credit cost provision trending down in 9MFY23**



(₹ In Crore)

	QUARTER ENDE	ED (UNAUDITED)	NINE MONT (UNAU	YEAR ENDED (AUDITED)	
PARTICULARS	DEC`21	DEC`22	DEC`21	DEC`22	MAR`22
Prov for Non-Performing Assets	587	539	2,010	1,708	2,578
Prov for Standard/Restructured Assets	141	(71)	420	(394)	302
Prov for Non-performing Investment	96	93	95	310	103
Other provisions (net of write back)	13	22	2	86	(92)
Provision & Contingencies other than taxes	836	582	2,527	1,710	2,892
Income Tax (net of DTA & write back)	2	223	346	772	804
Total Provisions	838	805	2,873	2,482	3,696

# **Balance Sheet Highlights**



(₹In Crore)

ASSETS	NINE MONTHS EN	YEAR ENDED (AUDITED)	
	Dec`21	Dec`22	Mar`22
Cash & Balance with RBI	13,969	17,862	19,722
Balances with Bank & Call Money	110	51	194
Total Investments (Net of Depreciation & Provision)	71,745	67,561	68,590
Total Advances (Net of Provision)	124,425	153,065	131,170
Total Fixed Assets (Net of Depreciation)	1,597	2,180	2,242
Other Assets	9,498	7,082	8,693
Total	221,344	247,801	230,611

( ₹ In Crore )

LIABILITIES	NINE MONTHS ENDED (UNAUDITED)		YEAR ENDED (AUDITED)
	Dec`21	Dec`22	Mar`22
Capital	6,731	6,731	6,731
Reserves & Surplus	6,603	8,915	7,154
Deposits	186,614	208,436	202,294
Borrowings	16,140	18,289	7,747
Other Liabilities & Provisions	5,258	5,431	6,685
Total	221,344	247,801	230,611

# **Thank You**













