

Date: 11th February 2019

Ref: KNRCL/SD/2019/ 36 & 37

To

Dept. of Corporate Services,

BSE Limited

P J Towers, Dalal Street,

Fort, MUMBAI - 400001

То

National Stock Exchange of India Limited

"Exchange Plaza",

Bandra Kurla Complex,

Bandra (E), MUMBAI - 400051

BSE Code: 532942

NSE Code: KNRCON

Sir,

Sub:- Investors presentation - February 2019

Ref: - Listing Regulations

With reference to the above, please find attached the latest investors' presentation.

This is for your information and records

Yours truly,

for KNR Constructions Limited

M. V. VENKATA RAO

M.V. Venkala Ra

Company Secretary

Regd.Office: 'KNR House',3rd & 4th Floor,Plot No.114,Phase-I,Kavuri Hills, Hyderabad -500 033 Phone::+91-40-40268759,40268761/62, Fax: 040- 40268760,E-mail: info@knrcl.com,Web: www.knrcl.com CIN::L74210TG1995PLC130199







Disclaimer

This presentation and the accompanying slides (the "Presentation"), which have been prepared by KNR Constructions Limited (the "Company"), have been prepared solely for information purposes and do not constitute any offer, recommendation or invitation to purchase or subscribe for any securities, and shall not form the basis or be relied on in connection with any contract or binding commitment whatsoever. No offering of securities of the Company will be made except by means of a statutory offering document containing detailed information about the Company.

This Presentation has been prepared by the Company based on information and data which the Company considers reliable, but the Company makes no representation or warranty, express or implied, whatsoever, and no reliance shall be placed on, the truth, accuracy, completeness, fairness and reasonableness of the contents of this Presentation. This Presentation may not be all inclusive and may not contain all of the information that you may consider material. Any liability in respect of the contents of, or any omission from, this Presentation is expressly excluded.

Certain matters discussed in this Presentation may contain statements regarding the Company's market opportunity and business prospects that are individually and collectively forward-looking statements. Such forward-looking statements are not guarantees of future performance and are subject to known and unknown risks, uncertainties and assumptions that are difficult to predict. These risks and uncertainties include, but are not limited to, the performance of the Indian economy and of the economies of various international markets, the performance of the industry in India and world-wide, competition, the company's ability to successfully implement its strategy, the Company's future levels of growth and expansion, technological implementation, changes and advancements, changes in revenue, income or cash flows, the Company's market preferences and its exposure to market risks, as well as other risks. The Company's actual results, levels of activity, performance or achievements could differ materially and adversely from results expressed in or implied by this Presentation. The Company assumes no obligation to update any forward-looking information contained in this Presentation. Any forward-looking statements and projections made by third parties included in this Presentation are not adopted by the Company and the Company is not responsible for such third party statements and projections.



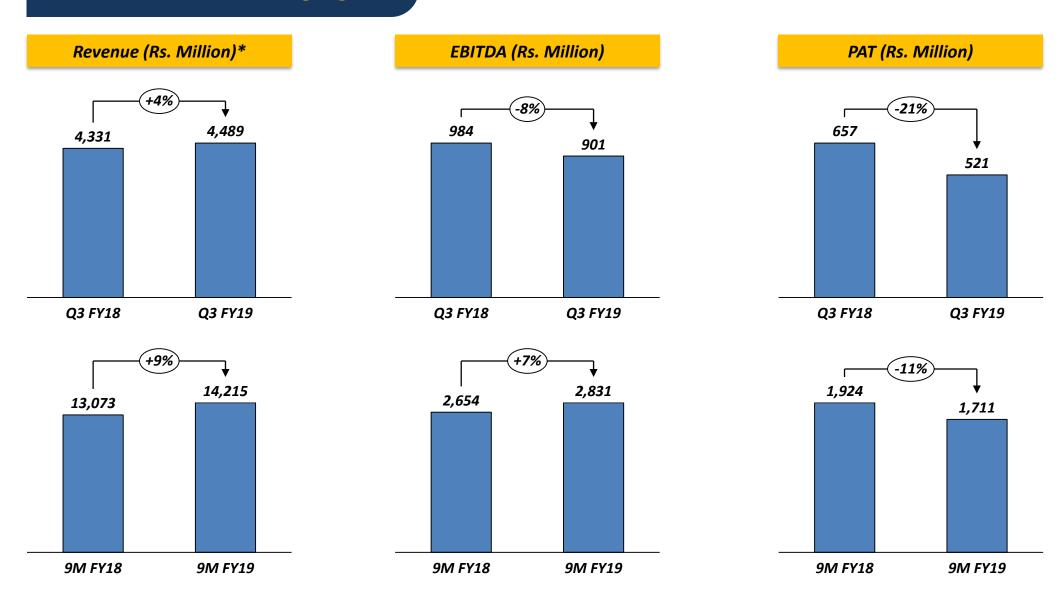




KEY HIGHLIGHTS & RESULT UPDATE



Standalone Financial Highlights



^{*} Revenue from operations for the nine months ended 31st December, 2017 includes Rs. 168 million from the claims received by two Joint Ventures



Standalone Financial Results

Rs. Million	Q3 FY19	Q3 FY18	YoY	9M FY19	9M FY18	YoY
Net Sales	4,459.9	4,276.8		14,074.2	12,823.5	
Other Operating Income *	29.0	55.1		141.2	249.3	
Total Revenue	4,488.9	4,331.9	4%	14,215.4	13,072.8	9%
Operating Expenses	2,803.6	2,781.9		9,018.8	8,734.0	
Employees Expenses	235.7	180.8		680.9	521.5	
Other Expenditure	548.5	385.4		1,684.6	1,163.4	
EBITDA	901.2	983.8	-8%	2,831.2	2,654.0	7%
EBITDA margin	20.1%	22.7%		19.9%	20.3%	
Other Income	216.7	60.8		482.4	210.3	
Depreciation	450.0	371.4		1,202.7	850.4	
Interest	72.6	49.0		218.7	143.5	
PBT	595.3	624.3	-5%	1,892.2	1,870.4	1%
Тах	74.2	-32.7		181.1	-53.1	
Current Tax	132.6	37.2		379.8	85.7	
Prior Period Tax	3.6	5.0		3.6	3.2	
Deferred Tax	-62.0	-74.8		-202.2	-142.0	
Profit After Tax	521.1	656.9	-21%	1,711.1	1,923.5	-11%
PAT margin	11.6%	15.2%		12.0%	14.7%	
Other Comprehensive Income	-3.2	-2.4		-9.5	0.1	
Total Comprehensive Income	517.9	<i>654.6</i>	-21%	1,701.6	1,923.5	-12%

^{*} Other Operating Income includes Rs. 168 million from the claims received by two Joint Ventures in 9M FY18



Standalone Balance Sheet

ASSETS (Rs. Millions)	Sept-18	Mar-18
Non-Current Assets		
Property, plant and equipment	3,421.0	3,313.7
Capital work-in-progress	6.0	0.2
Investment property	625.0	620.4
Other Intangible assets	1.5	1.5
Financial Assets		
Investments	178.5	176.5
Other Investments	5,275.2	4,923.4
Loans	13.7	16.3
Other financial assets	22.1	25.5
Deferred tax assets (Net)	1,581.6	1,407.6
Non current tax assets (Net)	94.0	76.1
Other non-current assets	961.4	824.1
Total Non-current assets	12,180.0	11,385.4
Current assets		
Inventories	841.4	711.8
Financial assets		
Other Investments	1,380.5	256.1
Trade receivables	1,070.7	2,319.8
Cash and cash equivalents	507.6	370.6
Bank Balances	67.8	67.8
Loans	173.3	263.1
Other financials assets	1,836.0	1,539.2
Current tax assets (Net)	28.8	89.3
Other current assets	2,571.0	2,655.2
Total Current assets	8,477.1	8,273.0
TOTAL ASSETS	20,657.1	19,658.4

EQUITY & LIABILITIES (Rs. Millions)	Sept-18	Mar-18
Equity		
Equity Share capital	281.2	281.2
Other equity	12,413.0	11,297.1
Total equity	12,694.2	11,578.3
Liabilities		
Non-current liabilities		
Financial liabilities		
Borrowings	2,242.1	2,118.5
Trade Payables	82.7	82.7
Other financial liabilities	27.2	27.2
Provisions	48.8	42.2
Other non-current liabilities	132.5	132.5
Total non-current liabilities	2,533.3	2,403.0
Current liabilities		
Financial liabilities		
Borrowings	-	-
Trade Payables	1,718.6	2,101.7
Other financial liabilities	1,271.2	1,171.3
Provisions	144.7	142.1
Current Tax Liability (net)	2,286.0	2,244.0
Other current liabilities	9.0	18.0
Total current liabilities	5,429.5	5,677.1
TOTAL EQUITY AND LIABILITIES	20,657.1	19,658.4



Key Updates

- Received Appointed Date for KNR Tirumala Infra Private Limited (HAM project) on 4th January 2019
- Received Financial closure for the following projects
 - KNR Srirangam Infra Private Limited
 - KNR Chidambaram Infra Private Limited
 - KNR Shankarampet Projects Private Limited
- Signed Concession Agreement for KSHIP HAM project on 18th January 2019 and Financial Closure is under process
- Entered into Share Purchase Agreement with Cube Highways and Infrastructure III Pte. Ltd for the following SPVs (HAM projects)
 - KNR Srirangam Infra Private Limited
 - KNR Chidambaram Infra Private Limited
 - KNR Tirumala Infra Private Limited
- The Company's credit ratings was revised from A+ Stable to A+ Positive by India Ratings
- **?** The Company has been Ranked as "486" of Fortune 500 Companies by Fortune India Magazine 2018





BUSINESS OVERVIEW

Business Overview

One of the leading companies providing Engineering, Procurement and Construction (EPC) services

Major Projects in Roads & Highways – one of the fast growing sector Established presence in Irrigation and Urban Water Infrastructure Management

9 20 years of experience of project execution

Successfully executed more than ~6,000 lane km Road Projects Projects executed across 12 states in India

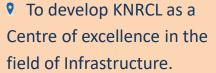
Portfolio of BOT Projects

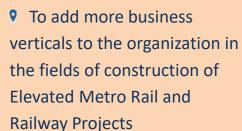
778 lane Kms Projects in the state of Telangana, Karnataka, Kerala & Bihar

2 Annuity based Projects & 2 Toll based projects completed

Achieved Financial Closure for 4 HAM projects & Financial Closure under process for KSHIP HAM project

VISION



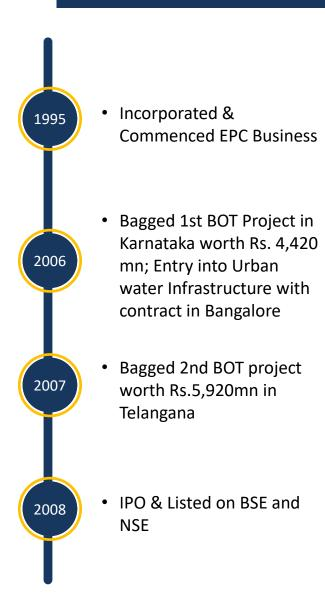


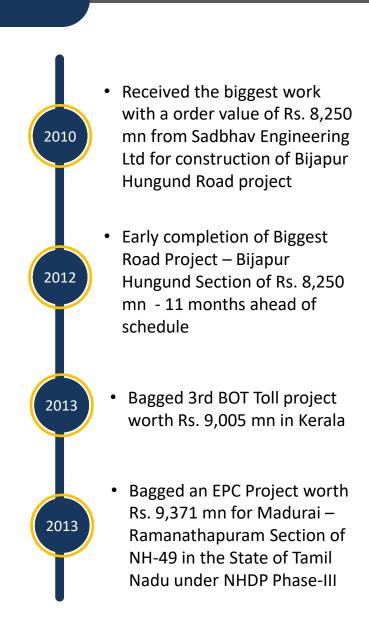
Strong EPC Order-book

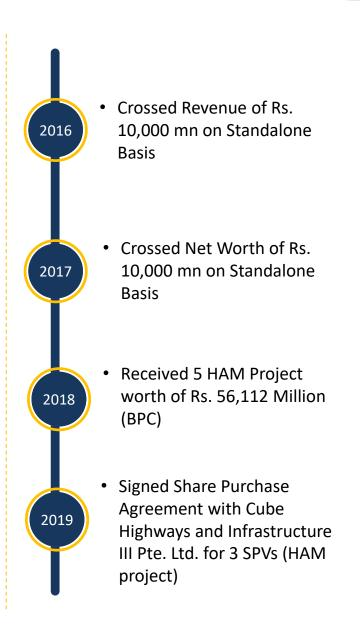
Rs. 15,408 mn as on 31st December, 2018 comprising of Rs. 12,194 mn in Roads sector, Rs. 3,199 mn in Irrigation and Rs.15 mn in others



Transformation









Management



Mr. K. Narasimha Reddy – Founder Promoter & Managing Director

- Over 50 years of experience in the Highway sector
- Started career in 1968 and engaged in the business of undertaking civil and mechanical contracts
- Extensive knowledge and experience in multi project planning Scheduling, cost controls in addition to overall construction and multi project management & driving force in taking the company towards greater heights



Mr. K. Jalandhar Reddy – Promoter & Executive Director

- Over 25 years of experience in the Highway and infrastructure sector
- Started his career with the organisation as a project Manager and was elevated to Executive Director on April 1, 1997
- Heads the tendering and bidding activities and is in charge of most of the projects



Supported by Professional Team

Mr. T.L. Verma (Vice President - Projects)

- A Bachelor of Engineering (BE) from MITS Gwalior (MP) with Over 35 years of total experience with ~20 years of experience in Highway sector
- Working with the company since 2006 on various projects i.e. Bridges and Highways, including construction of Concrete Roads

Mr. S Vaikuntanathan (VP - Finance)

- A Fellow Member of the Institute of Chartered Accountants of India with 39 years of experience in the areas of finance, accountancy and taxation
- Has the overall responsibility for the finalization of corporate accounts, taxation, finance and related jobs

Mr. D. Tirupathi Reddy (GM – Projects)

- Over 24 years of rich experience in various fields of Civil Engineering
- Working with the company since 14 years as contract specialist and tendering & procurement expert

Mr. M.V. Venkata Rao (Company Secretary)

- A Fellow Member of the Institute of Company Secretaries of India
- Working with the company since 2007 and has the overall responsibility towards compliance of Rules & Regulations laid down by various authorities



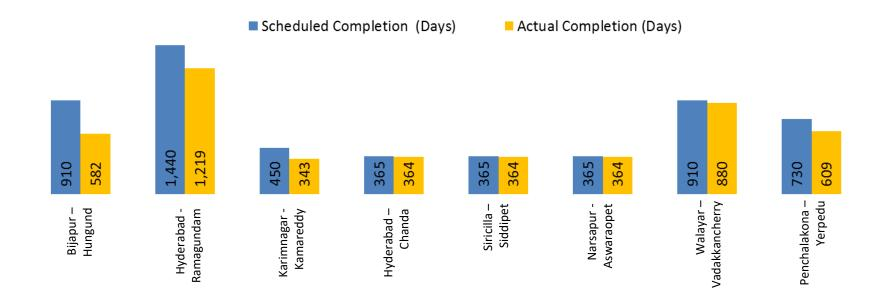


KEY BUSINESS STRENGTHS

1 SIGNIFICANT EXPERIENCE AND STRONG TRACK RECORD IN TIMELY EXECUTION OF PROJECTS

Project Execution

- **₹** Top management's active involvement at all stages of Project execution
 - Selection of Major Raw Material
 - Selection of construction Camp location
- **9** Faster Decision making to ensure project completion on schedule
- **Received Bonus for completion of construction ahead of schedule**





ENRC

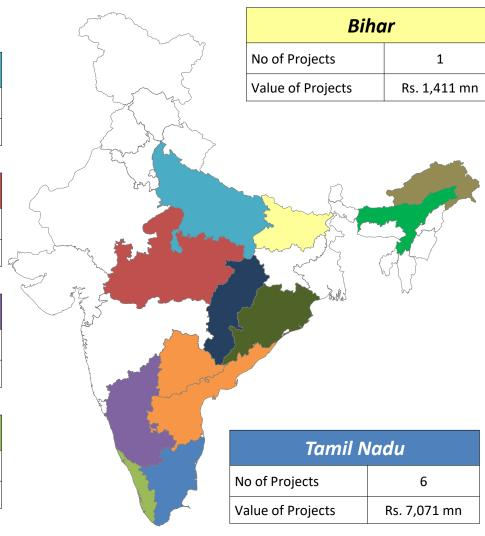
Pan India Project Execution* Capability

Uttar Pradesh		
No of Projects	4	
Value of Projects	Rs. 1,704 mn	

Madhya Pradesh		
No of Projects	5	
Value of Projects	Rs. 7,941 mn	

Karnataka		
No of Projects	14	
Value of Projects	Rs. 21,084 mn	

Kerala		
No of Projects	3	
Value of Projects	Rs. 7,905 mn	



Arunachal Pradesh		
No of Projects	1	
Value of Projects	Rs. 920 mn	

Assam		
No of Projects	2	
Value of Projects	Rs. 1,913 mn	

Chhattisgarh		
No of Projects	1	
Value of Projects	Rs. 264 mn	

Odisha		
No of Projects	1	
Value of Projects	Rs. 2,313 mn	

AP & Telangana		
No of Projects 8		
Value of Projects	Rs. 15,771 mn	

Disclaimer: Maps not to scale. All data, information, and maps are provided "as is" without warranty or any representation of accuracy, timeliness or completeness

^{*} Projects executed in last 5 years

Project Execution Highlights

Cement Concrete Road

- Completed Widening to 4/6 lanes and Strengthening of Existing two lane carriageway of NH 5 in the State of Orissa for a length of 56.0 Kms with total contract value of work is Rs 2,310 mn
- Existing road was widened & strengthened with flexible pavement but, new 2- lane road was constructed with concrete (PQC)
- Concrete road was paved for a width of 8.75m with G&Z slip form paver having automatic device for placement of tie bars and dowel bars at fixed interval
- Concreted Batching Plant was installed with a capacity compatible with the paving capacity of G&Z paver for better quality control of PQC Road

Hard Rock Excavation

2.6 Millions Cubic Meters deep hard rock excavation was done in the work of four laning of Islam Nagar (KM 230.00) to Kadtal (KM 278.00) of Nagpur –Hyderabad Section on NH-7 in the State of Telangana

WORLD CLASS CONSTRUCTION EQUIPMENTS USE OF RIGHT TOOLS FOR RIGHT WORK

KNR Constructions Limited



In-house Construction Equipment

SI. No.	Name Of The Machinery	Qty
1	Tippers & Tankers	901
2	Excavators	275
3	Compactors	99
4	Concrete Mixers And Pumps	117
5	Loaders	60
6	Pavers	36
7	Crushers	24
8	Graders	52
9	Tractors	33
10	Cranes	41
11	Trailers	19
12	Rollers	21
13	Batching Plants	39
14	Hot Mix Plants	10
15	Drillers & Breakers	61
16	Dozers	23
17	Wet Mix Plants	11
18	Drum Mix Plants	6
19	Generators	173
20	Sprayers	4
21	Weigh Bridges	30
22	Curblaying Machine	6
23	Compressors	20
24	Sweeping Machines	7
25	Transformers	15
26	Light Soures	18
	Gross Block of Plant & Machinery *	8,880.8
2040		

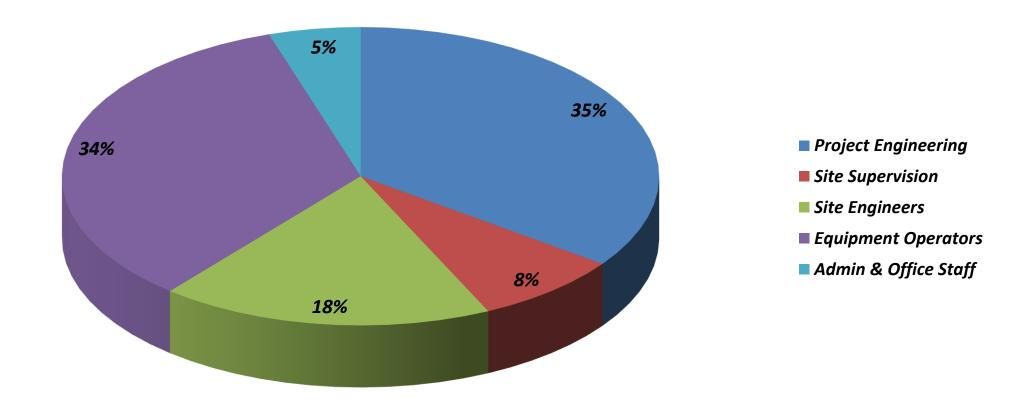




IN-HOUSE TEAM OF 1,325 QUALIFIED AND EXPERIENCED EMPLOYEES LED BY PROVEN MANAGEMENT TEAM

KNR Constructions Limited

In-house Execution Team



Reputed Clientele



National Highways Authority of India (NHAI)



Andhra Pradesh Road Development Corporation (APRDC)



Ministry of Road Transport & Highways (MoRTH)



Hyderabad Growth Corridor Limited (HGCL)



Karnataka State Highway Improvement Project (KSHIP)



Karnataka Road Development Corporation (KRDCL)



Madhya Pradesh Road Development Corporation Limited (MPRDCL)



Bruhat Bangalore Mahanagara Palike (BBMP)



Uttar Pradesh State Highways Authority (UPSHA)



NMDC Limited



A.P. Irrigation (Government of Andhra Pradesh)



GMR Projects
Private Limited



Engineers India Limited (Government of India Undertaking)



Sadbhav Engineering Limited



Public Works Department (Government of Arunachal Pradesh)



Oriental Structural Engineers Pvt. Ltd.







BOT PORTFOLIO



BOT Portfolio – Annuity Projects

	Particulars Particulars	Patel KNR Infrastructures limited (PKIL)	Patel KNR Heavy Infrastructures Limited (PKHIL)
S	Stake	40%	40%
Details	Project Type	Road-Annuity	Road-Annuity
De	State	Karnataka	Telangana
ect	JV Partner	PEL	PEIL
Project	Client	NHAI	NHAI
-	Length (KM)	60.00	53.00
SI	Concession Start Date	26 th March 2007	2 nd March 2008
Terms	Concession Period	20 Years	20 Years
<u> </u>	COD	21st December 2009	11 th June 2010
	Project Cost (Rs. mn)	4,420.00	5,920.00
ials	Equity (31.12.2018) (Rs. mn)	370.00	648.70
anc	Debt (31.12.2018) (Rs. mn)	2,517.20	4,040.30
Financials	Securitized	Yes*	Yes**
_	Semi-Annutiy - 36 Instalments (Rs. mn)	329.4	443.7

^{*} PKIL securitized its project loan through issuance of non-convertible debentures to LIC of India & raised Rs. 4,090 mn in April 2010. The said proceeds were used to retire the existing high cost project loan and unsecured loans of promoters and to meet the issue expenses.

^{**}PKHIL securitized its project loan through issuance of non-convertible debentures to L&T Infrastructures Finance Company Limited and raised Rs 4000 mn in Sept. 2013. The said proceeds were used to retire the existing high cost project loans (Other than the ECB of USD 25 Millions availed from the Standard Chartered Bank, London) and unsecured loans of promoters and to meet the issue expenses.





BOT Portfolio – Toll Projects

	Particulars	KNR Walayar Tollways Private Limited	KNR Muzaffarpur Barauni Tollway Private Limited
	Stake	100%	51%
Details	Project Type	Road-Toll	Road-Toll
eta	State	Kerala	Bihar
;	JV Partner	-	JKM Infra Project Ltd
Project	Client	NHAI	NHAI
Pro	No of Lanes	Two to Four	Two
	Length(KM)	54	108
	Concession Start Date	18th May 2013	8th July 2012
Terms	Concession Period	20 Years	21 Years
<u> </u>	Scheduled COD	15th Nov. 2015	9th July 2014
	Actual Scheduled COD	31st Oct. 2015	3rd June 2016
	Revenue Sharing	Grant	Premium
	Project Cost (Rs. mn)	9,005.1	3,596.8 / (Revised: 4,588.6)
<u>s</u>	Equity (31.12.2018) (Rs. mn)	3,974.1*	1,771.5
Cia	Debt (31.12.2018) (Rs. mn)	1,590.8	3,090.8
Financials	Status	100% COD issued on 31st Oct. 2015	100% PCOD issued on 24th August 2017
ш	Toll Revenue – Q3FY19 & 9M FY19 (Rs. mn)	Q3 FY19: 162.98 9M FY19: 454.88	Q3 FY19: 181.52 9M FY19: 539.92

^{*} incl. additional quasi equity of Rs. 2,615.0 mn towards repayment of loans



Walayar - Vadakkancherry Project

- KNR Walayar Tollways Private Limited is a wholly owned subsidiary of KNR Constructions Limited, incorporated as an SPV for execution of Walayar Road Project
- Completion Certificate for 100% of Project length has been issued for the project on 31st October 2015
- Caters to commercial traffic towards Kochi Port and Kochi International Container Transhipment Terminal
- The project road serves as an arterial link to most of the important southern cities such as Salem, Erode, Coimbatore, Trissur, Palakkad, Kochi, Alappuzha, Kollam, Thiruvananthapuram and Nagercoil
- Major industries like Wise Park, HP Gas Plant, ITI, BPL, UB, Instrumentation Limited, Percot Meridan, BEML etc. are located in this section

The work is completed one month ahead of scheduled date of completion



Muzaffarpur - Barauni Project

- KNR Muzaffarpur Barauni Tollway Private Limited is a Step down subsidiary of KNR Constructions Limited, incorporated as an SPV for execution of Muzaffarpur -Barauni Road project on BOT (Toll) basis
- Provisional Completion Certificate for 75% of Project length has been issued for the project on 3rd June 2016
- Provisional Completion Certificate for 100% of Project length has been received for the project on 24th August 2017 & 100% Toll Collection has commenced from 1st October 2017
- Project starts at Muzaffarpur and ends at Barauni. The project corridor is located in the state of Bihar and passes through three districts namely Muzaffarpur, Samastipur and Begusarai
- Muzaffarpur is an important place for wholesale cloth trade and the largest city of northern Bihar while Barauni city is situated on holy river Ganga and also an important industrial city of Bihar having major industrial units such as IOC refinery, Barauni Thermal Power Plant, Hindustan Fertilizers Corporation and Barauni Dairy



HAM Portfolio

Particulars Trichy to Kallagam Meensurutti to Chidambaram Chittor to Mallavaram Ramsanpalle to Mangloor Magadi to Somwarpeth KNR Srirangam Infra Private KNR Chidambaram Infra Private KNR Tirumala Infra Private **KNR Shankarampet Projects** KNR Somwarpeth Infra Private **SPV Name** Limited Limited Limited **Private Limited** Limited Stake 100%** 100%** 100%** 100% 100% Detail **Project Type Hybrid Annuity Hybrid Annuity Hybrid Annuity Hybrid Annuity Hybrid Annuity** State Tamil Nadu Tamil Nadu Andhra Pradesh Telangana Karnataka **Project** Client NHAI NHAI NHAI NHAI **KSHIP** No of Lanes Six Two Four Two Four Length(KM) 38.7 31.5 61.1 46.8 166.0 **Concession Period** 17.5 Years 17 Years 17 Years 17 Years 9 Years Bid Project Cost (Rs. mn) 4,820.4 17,300.7 12,340.0 11,445.0 10,206.0 Total Project Cost (Rs. mn) 9,099.8 4,316.4 14,555.0 10,456.2 10,152.7* **Financials** Grant (Rs. mn)^ 7,485.0* 4,317.5 2,041.4 7,392.5 5,244.9 Estimated Equity (Rs. mn) 962.3 455.0 533.5* 1,432.5 1,042.3 Estimated Debt (Rs. mn) 2.134.2* 3,820.0 1,820.0 5,730.0 4,169.0 FC Achieved on 4th Oct 2018 FC Achieved on 4th Jan 2019 FC Achieved on 4th Jan 2019 AD received on 4th Jan 2019 Signed CA on 18th Jan 2019 Status

^{*}subject to Financial Closure

^{** -} Share Purchase Agreement signed with Cube Highways and Infrastructure III Pte. Ltd.

[^]Grant includes estimated Price Index Multiple of Rs. 1,129.5 mn

^{1.} FC – Financial Closure 2. AD – Appointed Dated 3. CA - Concession Agreement



Details of SPA with Cube^

Particulars	Total Equity Investment (Rs. mn)		quity Investment - Cube's Share (49%) (Rs. mn)		Equity Investment – KNR's Share (51%) (Rs. mn)	Consideration for KNR's 51% stake (Rs. mn)*
KNR Sriranagm Infra Pvt Ltd (SPA Signed: 28 th Jan'19)	962.3	=	471.5	+	490.8	736.1
KNR Chidambaram Infra Pvt Ltd (SPA Signed: 11th Feb'19)	455.0	=	223.0	+	232.1	364.6 imes

701.9

1,432.5

KNR Tirumala Infra

2.08 times

730.6

1,520.6

Pvt Ltd (SPA Signed: 11th Feb'19)

[^] Cube Highways and Infrastructure III Pte. Ltd.

^{*} The amount may undergo some changes at the time of COD



Salient Features of the Deal

♥ Entered into Share Purchase Agreement with Cube for the above mentioned 3 SPV's (100% wholly owned subsidiary the Company)

- **?** The Company in a phased manner will sell to Cube its entire shareholding in the SPV
 - Sale is subject to the shareholding transfer restrictions set out in the concession agreement executed between NHAI and the SPV's and various regulatory and lender's approvals

- **?** The transaction is contemplated to be completed in two stages
 - <u>First Stage</u> scheduled to be completed after achievement of the Commercial Operation Date (the "COD") as per Concession Agreement
 - <u>Second Stage</u> scheduled to be completed after expiry of mandatory lock-in period as per the Concession Agreement



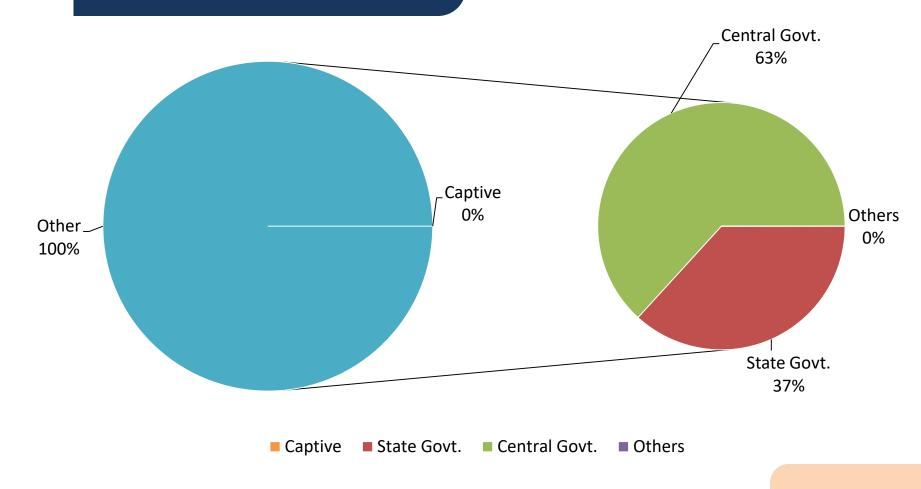




ORDER BOOK & BUSINESS STRATEGY



Order-book Break-up

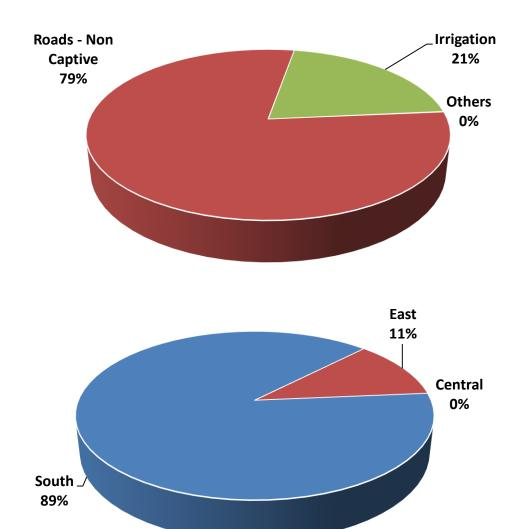


ORDER BOOK OF RS. 15,408
MILLION AS ON
31ST DECEMBER 2018



Order-book Highlights

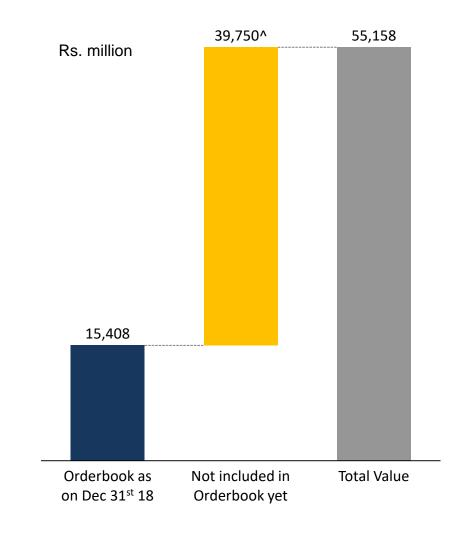
Key Projects	Rs. Mn
Hubli – Hospet Section of NH - 63	4,637
Thiruvananthapuram Bypass	1,741
State Road from Gobuk – Mariyang – Sijhon Nallah in Arunachal Pradesh	1,740
Dindigul-Bangalore Road (Pollachi to Coimbatore Section)	1,077
Construction of Two Tier Flyover in Salam City	1,007
Top 5 Road Projects	10,202
Other Road Projects	1,992
Irrigation Projects	3,199
Other Projects	15
Total	15,408





HAM Projects Won

HAM Order Wins	Bid Project Cost (Rs. mn)
4 Laning of Trichy to Kallagam Section of NH-227 under Bhartmala Pariyojana (Residual Project under NHDP) in the state of Tamil Nadu	10,206.0
2 Laning with Paved Shoulder of Meensurutti to Chidambaram Section of NH-227 under Bhartmala Pariyojana, Phase I (Residual Project under NHDP) in the state of Tamil Nadu	4,820.4
6 Laning of Chittor to Mallavaram section of NH-140 from under Bhartmala Pariyojana in the state of Andhra Pradesh	17,300.7
4 laning of Ramsanpalle to Mangloor section of NH-161 under Bharatmala Pariyojana in the State of Telangana	12,340.0
Two laning with paved shoulders of Magadi to near Somwarpeth In the State of Karnataka	11,445.0
Total	56,112.10



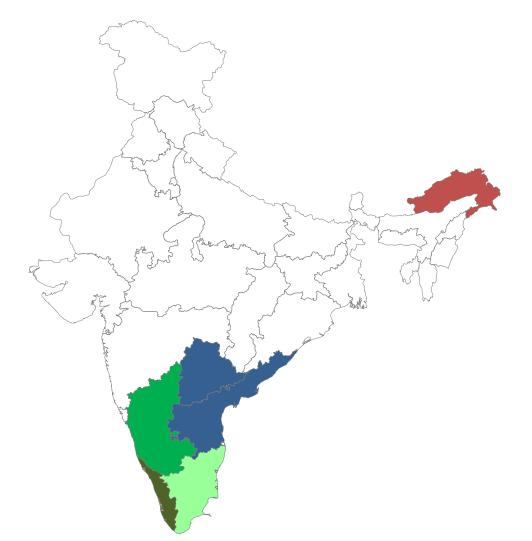
^{^ -} Estimated EPC Value subject to Financial Closure of 1 KSHIP HAM Projects - Not included in orderbook yet



Order-book: State-wise

Karnataka			
No of Projects	9		
Balance Value	Rs. 5,510 mn		

Kerala			
No of Projects 3			
Balance Value	Rs. 1,758 mn		

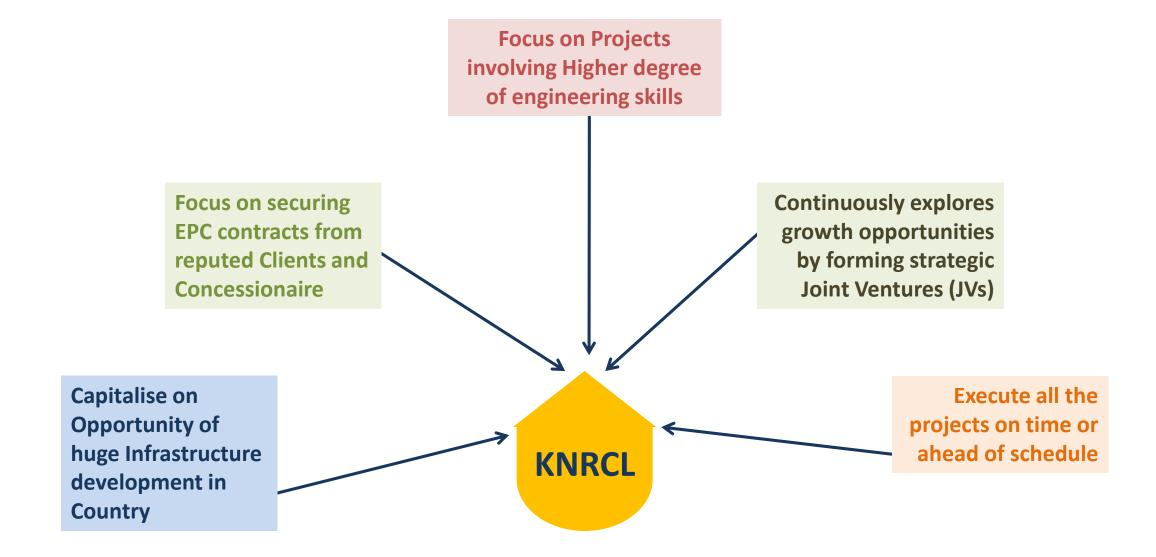


Arunachal Pradesh			
No of Projects	1		
Balance Value	Rs. 1,740 mn		

AP & Telangana			
No of Projects 6			
Balance Value	Rs. 3,255 mn		

Tamil Nadu				
No of Projects	No of Projects 7			
Balance Value Rs. 3,145 mn				

Business Strategy









FINANCIAL HIGHLIGHTS



Standalone Financial Results

Rs. Million	FY18	FY17	YoY
Net Sales	18,756.4	15,325.4	
Other Operating Income *	560.2	85.1	
Total Revenue	19,316.6	15,410.5	25 %
Operating Expenses	12,854.4	11,145.1	
Employees Expenses	721.2	552.4	
Other Expenditure	1,879.7	1,417.3	
EBITDA	<i>3,861.3</i>	<i>2,</i> 295.8	68%
EBITDA margin	20.0%	14.9%	
Other Income	393.1	302.8	
Depreciation	1,341.5	638.7	
Interest	231.4	219.0	
Exceptional Items	-	108.7	
PBT	2,681.5	1,632.2	64%
Тах			
Current Tax	195.8	120.9	
Prior Period Tax	-1.9	-0.2	
Deferred Tax	-233.2	-61.0	
Profit After Tax	2,720.9	1,572.5	73%
PAT margin	14.1%	10.2%	
Other Comprehensive Income	-12.7	5.1	
Total Comprehensive Income	2,708.2	1,577.6	72 %
Adjusted PAT**	2,720.9	1,681.2	<i>62%</i>
Adjusted PAT Margin	14.1%	10.9%	

^{*} Other Operating Income includes Rs. 168 million from the claims received by two Joint Ventures in Q1FY18

^{**} Adjusted PAT = PAT + Exceptional Items



Standalone Balance Sheet

ASSETS (Rs. Millions)	Mar-18	Mar-17	
Non-Current Assets			
Property, plant and equipment	3,313.7	2,606.9	
Capital work-in-progress	0.2	15.3	
Investment property	620.4	614.8	
Other Intangible assets	1.5	0.2	
Financial Assets			
Investments	176.5	174.5	
Other Investments	4,923.4	4,623.0	
Loans	16.3	31.3	
Other financial assets	25.5	138.4	
Deferred tax assets (Net)	1,407.6	815.5	
Non current tax assets (Net)	76.1	405.9	
Other non-current assets	824.1	275.4	
Total Non-current assets	11,385.4	9,701.1	
Current assets			
Inventories	711.8	573.6	
Financial assets			
Other Investments	256.1	553.4	
Trade receivables	2,319.8	1,639.6	
Cash and cash equivalents	370.6	164.4	
Bank Balances	67.8	82.0	
Loans	263.1	317.7	
Other financials assets	1,539.2	1,316.0	
Current tax assets (Net)	89.3	47.5	
Other current assets	2,655.2	1,784.1	
Total Current assets	8,273.0	6,478.2	
TOTAL ASSETS	19,658.4	16,179.3	

EQUITY & LIABILITIES (Rs. Millions)	Mar-18	Mar-17	
Equity			
Equity Share capital	281.2	281.2	
Other equity	11,297.1	8,673.5	
Total equity	11,578.3	8,954.7	
Liabilities			
Non-current liabilities			
Financial liabilities			
Borrowings	2,118.5	1,302.8	
Trade Payables	82.7	82.7	
Other financial liabilities	27.2	32.1	
Provisions	42.2	17.3	
Other non-current liabilities	132.5	182.4	
Total non-current liabilities	2,403.0	1,617.3	
Current liabilities			
Financial liabilities			
Borrowings	-	-	
Trade Payables	2,101.7	1,343.9	
Other financial liabilities	1,171.3	1,784.5	
Provisions	142.1	128.1	
Current Tax Liability (net)	2,244.0	2,350.8	
Other current liabilities	18.0	-	
Total current liabilities	5,677.1	5,607.3	
TOTAL EQUITY AND LIABILITIES	19,658.4	16,179.3	



Consolidated Financial Results

Rs. Million	FY18	FY17	YoY
Total Revenue	20,696.0	16,795.9	23%
Operating Expenses	13,390.5	11,893	
Employees Expenses	739.6	586	
Other Expenditure	2,081.1	1,678	
EBITDA	4,484.76	2,639.62	70%
EBITDA margin	21.7%	15.7%	
Other Income	557.9	329.6	
Depreciation	1,936.0	1,156.3	
Interest	825.0	726.7	
Exceptional Item*	-	108.7	
Share of Profit / (loss) of associates	0.6	79.8	
PBT	2,282.2	1,057.3	116%
Тах			
Current Tax	219.2	131.1	
Prior Period Tax	-2.3	-0.2	
Deferred Tax	-224.2	-61.0	
Profit After Tax	2,289.5	987.5	132%
PAT margin	11.1%	5.9%	
Other Comprehensive Income (Net of Tax)	-12.3	4.8	
Total Comprehensive Income	2,277.2	992.3	129%

^{*}During FY17, the Company has entered a Share Purchase Agreement for sale of its equity in two BOT annuity projects and correspondingly impairment in value of investment has been provided.



Consolidated Balance Sheet

ASSETS (Rs. Millions)	Mar-18	Mar-17
Non-current assets		
Property, plant and equipment	3,336.9	2,630.9
Capital work-in-progress	11.5	26.6
Investment property	650.1	644.5
Other Intangible assets	9,426.4	9,009.0
Intangible assets under development	-	886.0
Financial Assets		
Investments	351.1	281.6
Other financial assets	25.5	138.4
Deferred tax assets (Net)	1,407.7	826.0
Non-current tax assets (Net)	121.4	474.5
Other non-current assets	877.0	320.2
Total Non-current assets	16,207.7	15,237.7
Current assets		
Inventories	750.5	805.4
Financial assets		
Other Investments	175.5	454.3
Trade receivables	2,691.4	1,816.9
Cash and cash equivalents	449.9	252.3
Bank Balances	69.9	85.9
Loans	263.1	317.7
Other financials assets	1,606.4	1,325.0
Current tax assets (Net)	199.3	116.8
Other current assets	3,666.0	2,010.0
Total Current assets	9,872.0	7,184.2
TOTAL ASSETS	26,079.8	22,421.9

EQUITY & LIABILITIES (Rs. Millions)	Mar-18	Mar-17	
Equity			
Equity Share capital	281.2	281.2	
Instruments Entirely Equity in nature	85.0	85.0	
Other equity	10,111.4	7,773.0	
Non-controlling Interests	500.6	645.9	
Total equity	10,978.3	8,785.2	
Liabilities			
Non-current liabilities			
Financial liabilities			
Borrowings	7,419.3	6,981.6	
Trade Payables	82.7	82.7	
Other financial liabilities	3.8	8.6	
Provisions	173.3	60.4	
Other non-current liabilities	132.5	182.3	
Total non-current liabilities	7,811.5	7,315.7	
Current liabilities			
Financial liabilities			
Borrowings	-	-	
Trade Payables	2,476.2	1,646.2	
Other financial liabilities	1,594.4	2,039.2	
Provisions	216.3	128.1	
Current Tax Liability (net)	2,985.1	2,507.0	
Other current liabilities	18.0	0.6	
Total current liabilities	7,290.0	6,321.1	
TOTAL EQUITY AND LIABILITIES	26,079.8	22,421.9	





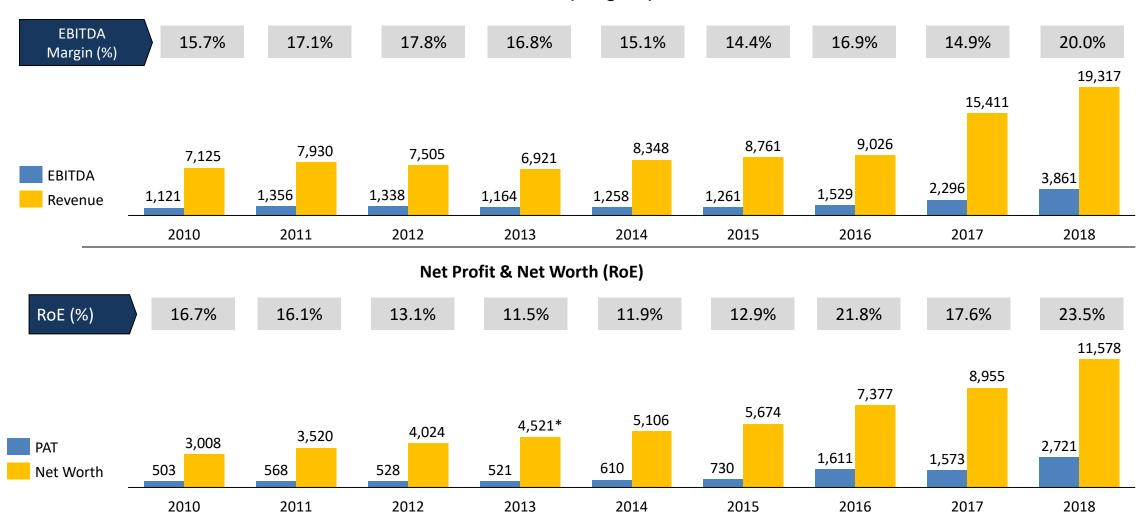
Standalone Financial Highlights*

Financial Year	2010	2011	2012	2013	2014	2015	2016^	2017^	2018^
Turnover	Rs. 7,125	Rs. 7,930	Rs. 7,505	Rs. 6,921	Rs. 8,348	Rs. 8,761	Rs. 9,025	Rs. 15,411	Rs. 19,317
Turnover	\$118.6	\$132.0	\$125.0	\$115.2	\$139.0	\$140.0	\$136.1	\$238.3	\$296.9
EBITDA	Rs. 1,121	Rs. 1,356	Rs. 1,338	Rs. 1,164	Rs. 1,258	Rs. 1,261	Rs. 1,529	Rs. 2,296	Rs. 3,861
EBITUA	\$18.7	\$22.6	\$22.3	\$19.4	\$20.9	\$20.1	\$23.1	\$35.5	\$59.3
Profit before Tax	Rs. 826	Rs. 897	Rs. 784	Rs. 670	Rs. 669	Rs. 723	Rs. 1,291	Rs. 1,632	Rs. 2,682
(PBT)	\$13.8	\$14.9	\$13.1	\$11.2	\$11.1	\$11.6	\$19.5	\$25.2	\$41.2
Duefit often Toy (DAT)	Rs. 503	Rs. 568	Rs. 528	Rs. 521	Rs. 610	Rs. 730	Rs. 1,611	Rs. 1,573	Rs. 2,721
Profit after Tax (PAT)	\$8.4	\$9.5	\$8.8	\$8.7	\$10.2	\$11.7	\$24.3	\$24.3	\$41.8
EDC	Rs. 3.58	Rs. 4.04	Rs. 3.75	Rs. 3.71	Rs. 4.34	Rs. 5.19	Rs. 11.45	Rs. 11.18	Rs. 19.35
EPS	\$0.05	\$0.06	\$0.06	\$0.06	\$0.07	\$0.08	\$0.18	\$0.17	\$0.30
Not Worth	Rs. 3,008	Rs. 3,520	Rs. 4,024	Rs. 4,521	Rs. 5,106	Rs. 5,837	Rs. 7,377	Rs. 8,955	Rs. 11,578
Net Worth	\$50.1	\$58.6	\$67.0	\$75.3	\$85.0	\$93.3	\$111.2	\$138.5	\$177.9
Dobt	Rs. 740	Rs. 735	Rs. 555	Rs. 710	Rs. 867	Rs. 963	Rs. 1,125	Rs. 1,303	Rs. 2,118
Debt	\$12.3	\$12.2	\$9.2	\$11.8	\$14.4	\$16.0	\$16.9	\$20.2	\$32.5
Debt to Equity	0.25	0.21	0.14	0.16	0.17	0.17	0.15	0.14	0.18



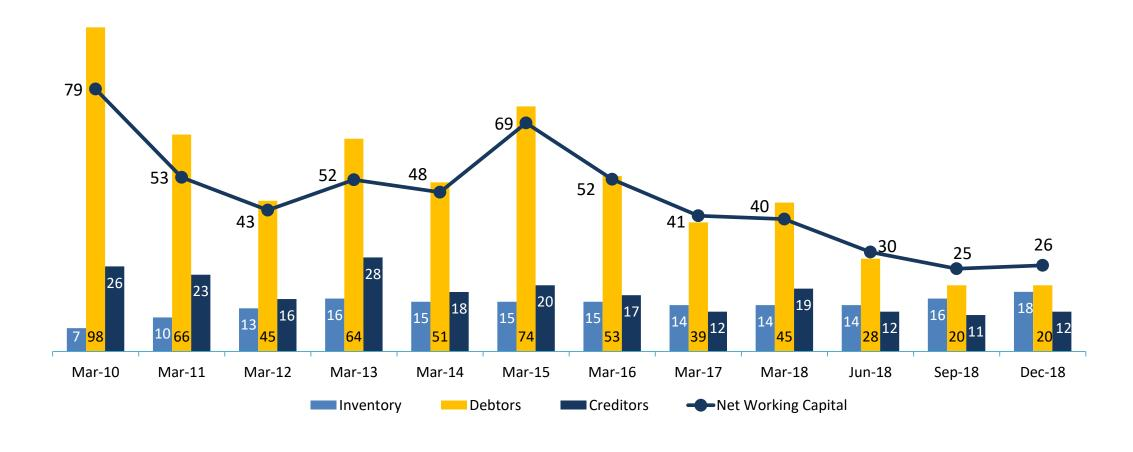
Standalone Financial Highlights

Revenue & EBITDA (Margin %)



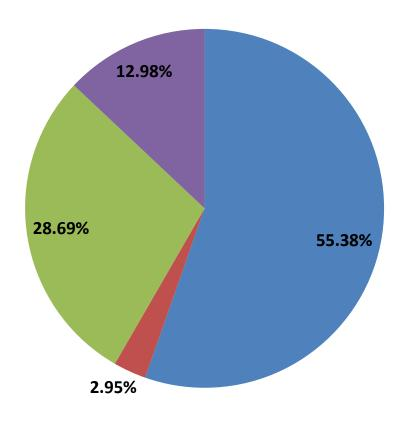
Rs. in Million

Standalone Net Working Capital Days





Shareholding Pattern as on 31st December 2018



- **PROMOTERS**
- FOREIGN INST. INVESTORS
- **MUTUAL FUNDS & FIs**
- **PUBLIC & OTHERS**

Shareholders Holding more than 1% of the Equity (Other than Promoters)	% to Equity
HDFC Mutual Fund	6.40%
ICICI Mutual Fund	7.05%
DSP Blackrock Mutual Fund	6.15%
L&T Mutual Fund	2.22%
Tata Mutual Fund	1.71%
Franklin Mutual Fund	1.73%
Tata AIA Life Insurance	1.55%
Total	26.81%



Other Businesses

- Strong growth opportunity in development of Agricultural Infrastructure
- Execution of Irrigation & Water Supply Projects with Joint Venture Partners
- Executed 3 Projects in Telangana & 1 Project in Bihar
- Executed an Urban Water Infrastructure project in the State of Karnataka

Irrigation & Water Management Projects
And
Urban Water Infrastructure Management







PROJECT GALLERY



Completed Projects

KNR Walayar Toll Road



Eturunagaram Bridge over river Godavari



Completed Projects

Walayar Toll plaza



Muzaffarpur-Barauni Road Project





Under-Construction Projects

Coimbatore Flyover



Coimbatore Flyover





Under-Construction Projects

Salem Flyover



Flyover in Madurai -Ramanathpuram Section





Equipments

Salem work yard



Tippers on site



Irrigation Projects

Palamurru lift Irrigation





Irrigation Projects

Palamurru lift Irrigation







For further information, please contact

Investor Relations Advisors :
Strategic Growth Advisors Pvt. Ltd. CIN: U74140MH2010PTC204285
Mr. Jigar Kavaiya / Mr. Rohan Adhiya
+91-9920602034 / +91 9833219522
Jigar.kavaiya@sgapl.net / rohan.adhiya@sgapl.net
www.sgapl.net