

February 3, 2020

The National Stock Exchange of India Limited Exchange Plaza Bandra Kurla Complex, Bandra (E) Mumbai - 400051 The Bombay Stock Exchange Limited Phiroze Jeejeeboy Towers Dalal Street, Mumbai – 400001

Subject: Investors Presentation on Unaudited Financial Results (Standalone and Consolidated) for the Quarter & Nine months ended December 31, 2019.

Dear Sir/Madam,

Please find attached a copy of Company's Q3 & 9M FY20 Earnings Presentation, which the Company proposes to share with Analysts / Investors with respect to its Unaudited Financial Results (Standalone and Consolidated) for the Quarter & Nine months ended December 31, 2019, approved by the Board of Directors in their meeting held on February 3, 2020.

We request you to please take the same on record.

Thanking You,

Yours Faithfully,

For Dr. Lal PathLabs Limited

Rajat Kalra Company Secretary and Legal Head

Encl: As above



# Dr. Lal PathLabs Limited (DLPL) Q3 & 9M FY20 Results Presentation February 3, 2020

#### **Disclaimer**

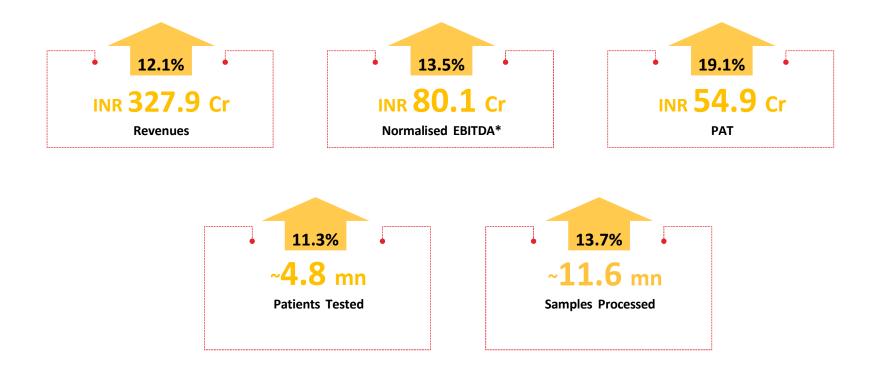
By attending the meeting / telephonic call where this presentation is made, or by reading the presentation materials, you agree to be bound by the following limitations:

The information in this presentation has been prepared by Dr. Lal PathLabs Limited (the "Company") for use in presentations by the Company at analyst and investor meetings and does not constitute a recommendation regarding the securities of the Company. No representation or warranty, express or implied, is made as to, and no reliance should be placed on, the fairness, accuracy, completeness or correctness of the information, or opinions contained herein. Neither the Company nor any of its advisors or representatives shall have any responsibility or liability whatsoever (for negligence or otherwise) for any loss howsoever arising from any use of this presentation or its contents or otherwise arising in connection with this presentation. The information set out herein may be subject to updating, completion, revision, verification and amendment and such information may change materially. Neither the Company nor any of its advisors or representatives is under any obligation to update or keep current the information contained herein. The information communicated in this presentation contains certain statements that are or may be forward looking. These statements typically contain words such as "will", "expects" and "anticipates" and words of similar import. By their nature forward looking statements involve risk and uncertainty because they relate to events and depend on circumstances that will occur in the future. Any investment in securities issued by the Company will also involve certain risks. There may be additional material risks that are currently not considered to be material or of which the Company and its advisors or representatives assume no responsibility to update forward-looking statements. The Company and its advisors or representatives assume no responsibility to update forward-looking statements.

This presentation has been prepared for informational purposes only. This presentation does not constitute a prospectus under the (Indian) Companies Act, 2013 and will not be registered with any registrar of companies. Furthermore, this presentation is not and should not be construed as an offer or a solicitation of an offer to buy securities for sale in the India. This presentation and the information contained herein does not constitute or form part of any offer for sale or subscription of or solicitation or invitation of any offer to buy or subscribe for any securities of the Company, nor should it or any part of it form the basis of, or be relied on in connection with, any contract or commitment whatsoever. The securities of the Company have not been and will not be registered under the U.S. Securities Act of 1933, as amended (the "Securities Act"), and may not be offered, sold or delivered within the United States or to U.S. persons absent from registration under or an applicable exemption from the registration requirements of the United States securities laws. This presentation and the information contained herein is being furnished to you solely for your information and may not be reproduced or redistributed to any other person, in whole or in part. In particular, neither the information contained in this presentation nor any copy hereof may be, directly or indirectly, taken or transmitted into or distributed in the U.S., Canada, Australia, Japan or any other jurisdiction which prohibits the same except in compliance with applicable securities laws. Any failure to comply with this restriction may constitute a violation of the United States or other national securities laws. No money, securities or other consideration is being solicited, and, if sent in response to this presentation or the information contained herein, will not be accepted.

By reviewing this presentation, you are deemed to have represented and agreed that you and any person you represent are either (a) a qualified institutional buyer (within the meaning of Regulation 144A under the Securities Act) or (b) not a U.S. person (as defined in Regulation S under the Securities Act) and are outside of the United States and not acting for the account or benefit of a U.S. person.

## Q3 FY20 Snapshot



\* Excluding Ind AS 116 impact

3 Zon Lal PathLabs

## **Table of Contents**



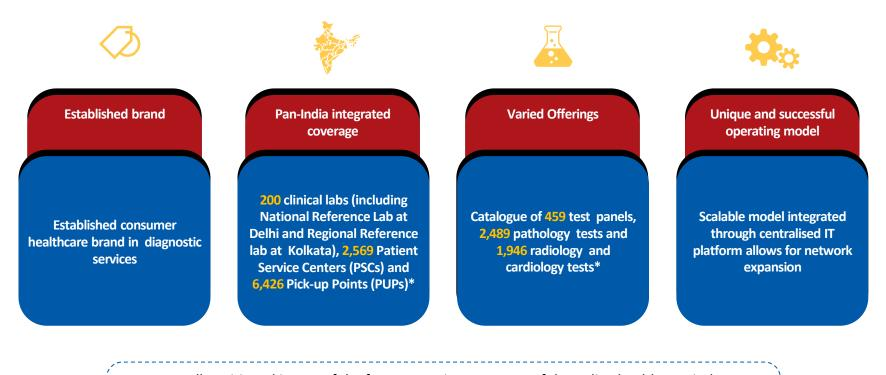
DISCLAIMER: This presentation may contain 'forward-looking' statements at places. The Company's business operations remain subject to undetermined contingencies and risks. Dr. Lal PathLabs Limited would not be liable for any action undertaken based on such 'forward-looking' statements and does not commit to revising/updating 4 them publicly.

## Dr. Lal PathLabs – At a Glance



As on March 31, 2019

## **Overview of Dr. Lal PathLabs**



Well-positioned in one of the fastest-growing segments of the Indian healthcare industry

\*As on March 31, 2019

### **Key Performance Highlights**

In Q3 FY20, patient volumes increased by 11.3% led by higher growth in the Rest of India market, further supported by stable momentum in the other regions

#### During Q3 FY20:

- Revenues increased by 12.1% Y-o-Y at Rs. 327.9 crore
- Number of patients tested stood at 4.8 million
- Normalised EBITDA (after eliminating the impact of stock based remuneration, CSR & Ind AS 116) came in at Rs. 80.1 crore
- Profit After Tax stood at Rs. 54.9 crore, representing a growth of 19.1% over the corresponding quarter of last year

#### Cash, FDs and Mutual Funds at Rs. 775.1 crore as on Dec 31, 2019, as against Rs. 707.7 crore as on March 31, 2019

Continue to drive volumes through focus on expanding the reach in Rest of India market as well as growing in the existing market. This will be supported by:

- Initiatives to leverage the brand, expansion of test menu and strengthening the digital presence
- Improve the contribution of bundled test program 'Swasthfit', which currently contributes 15% to total revenues



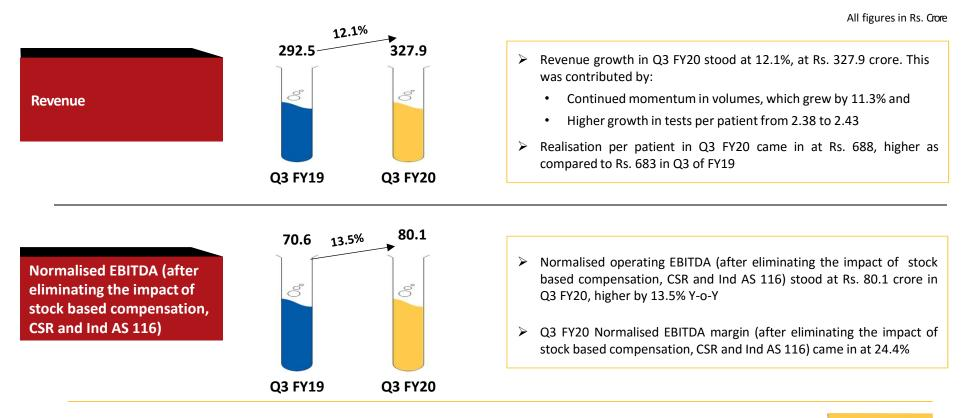
## **Financials**

Particulars (Rs. Cr.)	Q3 FY20	Q3 FY20	Q3 FY19	Gr %	Gr %	YTD Q3 FY20	YTD Q3 FY20	YTD Q3 FY19	Gr %	Gr %
	(With IND- AS 116)	(W/O IND- AS 116)	(W/O IND- AS 116)	(With IND AS 116)	(W/O IND- AS 116)	(With IND- AS 116)	(W/O IND- AS 116)	(W/O IND- AS 116)	(With IND AS 116)	(W/O IND- AS 116)
Revenue	327.9	327.9	292.5	12.1%	12.1%	1028.7	1028.7	902.3	14.0%	14.0%
Other Income	13.8	13.8	12.2			43.0	43.0	32.5		
Total Income	341.7	341.7	304.7	12.1%	12.1%	1071.7	1071.7	934.8	14.6%	14.6%
Raw Material Consumed	74.4	74.4	65.3			226.7	226.7	197.2		
Personnel Expense	61.6	61.6	51.9			180.1	180.1	151.5		
Rent Expense	3.7	12.5	11.9			11.5	37.3	35.6		
Other Expenses	105.9	105.9	97.8			324.1	324.1	290.6		
Total Expenditure	245.6	254.4	226.9	8.2%	12.1%	742.4	768.2	674.9	10.0%	13.8%
EBITDA	82.3	73.5	65.6	25.5%	12.0%	286.3	260.5	227.4	<b>25.9%</b>	14.6%
Margins	25.1%	22.4%	22.4%			27.8%	25.3%	25.2%		
Adj for Stock based comp. & CSR cost	6.6	6.6	5.0			15.1	15.1	13.0		
Normalised EBITDA	88.9	80.1	70.6	25.9%	13.5%	301.4	275.6	240.4	25.4%	14.6%
Normalised Margins	27.1%	24.4%	24.1%			29.3%	26.8%	26.6%		
Interest Cost	3.9	0.0	0.3			11.4	0.0	0.7		
Depreciation Cost	18.8	11.4	9.6			52.8	30.9	27.8		
РВТ	73.4	75.9	67.9	8.1%	11.8%	265.1	272.6	231.4	14.6%	<i>17.8%</i>
Margins	22.4%	23.1%	23.2%			25.8%	26.5%	25.6%		
РАТ	54.9	56.7	46.1	19.1%	23.0%	195.0	200.3	153.1	27.4%	<i>30.8%</i>
Margins	16.7%	17.3%	15.8%			19.0%	19.5%	17.0%		
EPS (Basic) - In Rs.	6.56		5.56	18.0%		23.48		18.48	27.1%	
EPS (Diluted)- In Rs.	6.55		5.55	18.0%		23.42		18.45	26.9%	

The current quarter reported numbers are as per Ind AS 116. The company has adopted Modified Retrospective Approach for transition to IND AS 116 from 1<sup>st</sup> April 2019. This approach does not require restatement of comparative information for Q3 FY19 and 9M FY19. However for the purpose of comparison Q3 FY20 and 9M FY20 numbers in this slide have also been presented without Ind AS 116 Note: Financial results of the Company are best monitored on a year to date basis, as there is a certain level of seasonality in business and specific quarter performance may be influenced by certain occurrences in that quarter.

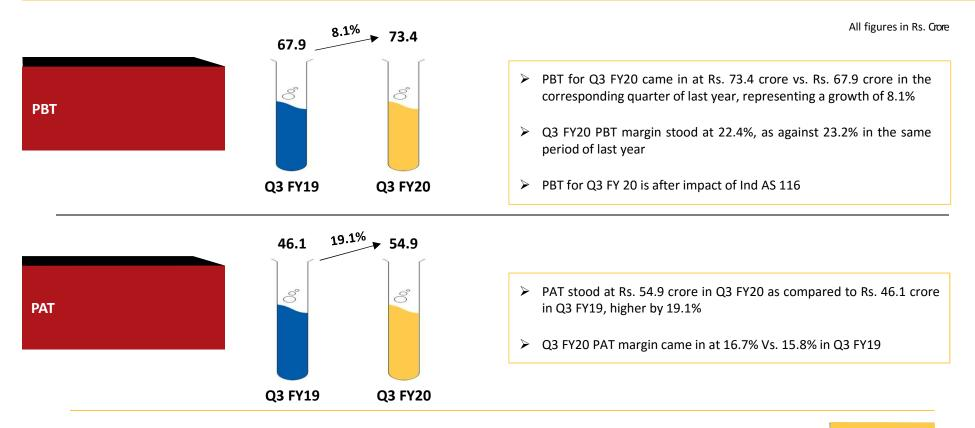


#### **Financial Highlights**



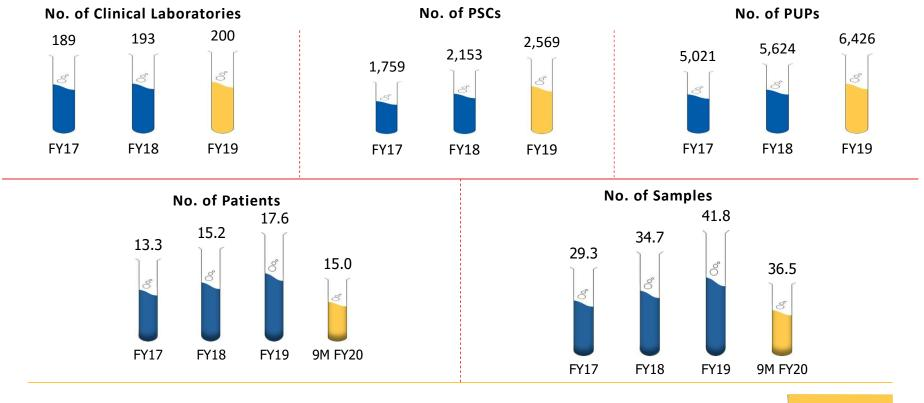
Financial results of the Company are best monitored on a year to date basis, as there is a certain level of seasonality in business and specific quarter performance may be influenced 9 by certain occurrences in that quarter

## **Financial Highlights**



Financial results of the Company are best monitored on a year to date basis, as there is a certain level of seasonality in business and specific quarter performance may be influenced 10 by certain occurrences in that quarter

## **Operating Highlights**



#### **Management Commentary**

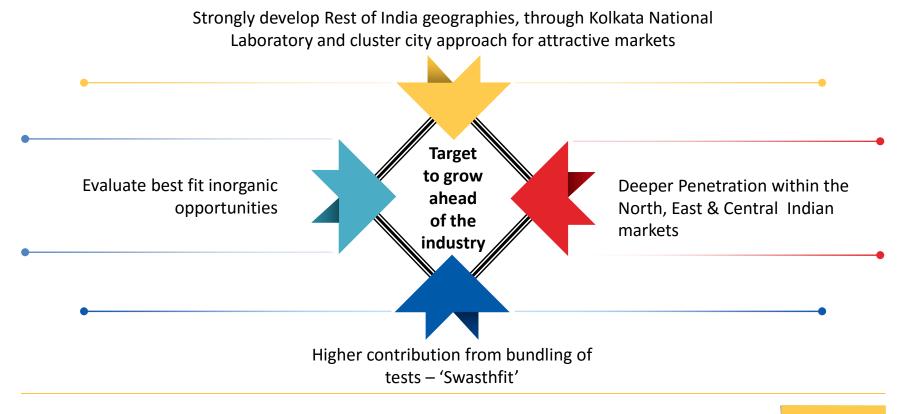
#### Commenting on the results announcement, Dr. Arvind Lal - Chairman and Managing Director said:

"We continue to demonstrate healthy performance quarter-on-quarter led by our focus on basic fundamentals of business and aspiration to maintain high levels of quality and scale. There are several opportunities available for an organized, large-scale national player as ourselves and we are sure to seize them as they come. Overall, we will continue to focus on expanding our test menu and geographical presence to further elevate our performance and provide accurate diagnostics services at affordable prices to our patients."

#### Commenting on the results announcement, Dr. Om Manchanda, CEO - Dr. Lal PathLabs said:

"We drive our business by maintaining a sharp focus on driving volumes through expansion in our network, higher throughput in every PSC & laboratory and bundled tests initiatives. I am glad that this approach has played out in our favour, which is clearly visible in our performance delivered in the past so many quarters. While we continue to expand our reach, we are also reinforcing our presence in the existing markets by deeper penetration and leveraging technology by way of online outreach. Our growth objectives are aligned to enhance the quality of healthcare services by providing access to quality diagnostics."

## **Vibrant Outlook**



## Leveraging digital to make life easier for patient



#### **Digital Lab**

- Self Registration Kiosk for patients
  Integrated payment gateway
- for online payment
  Self Report printing Kiosks for 24 by 7 Report printing similar to a bank ATM



#### e-Commerce

- Online test / health package booking
- Online payment, order related
   notifications at various touch points
- Integrated Cross Channel communication with strong automated backend using cloud, predictive analytics & AI
- Phlebo Mobile App for home collection booking along with route plan.



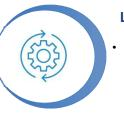
#### Mobile app

- Test booking, view and download current and historical test reports
- Trend chart along with Cumulative Reporting
- Find a Lab near you
- Self Monitoring My Wellness



#### Logistics Automation

- Field Executive Mobile App for Route Traceability & Field Executive Tracking
- Real Time visibility of patient samples



#### Lab Operations Automation

Totally integrated Track with centralized LIMS for higher Output and faster processing, built in analytics and Business Intelligence capabilities



#### **Business Continuity Plan**

• 'Multi Site' model

٠

- Quick recovery in case of disaster
  - Real time Data Replication between sites
  - Centrally Hosted and real time monitored



## **Corporate Overview**

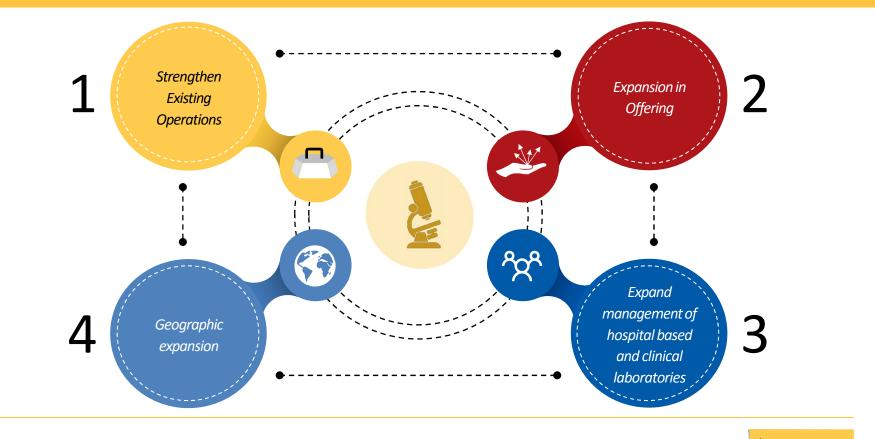
DLPL Strategy for future growth

Experienced Management team

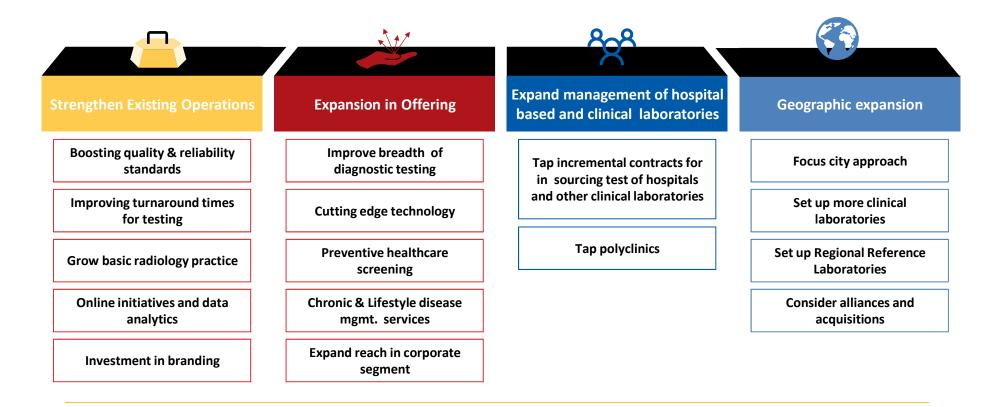


15 Son Lal PathLabs

## **DLPL Strategy for future growth**



## **DLPL Strategy for future growth**

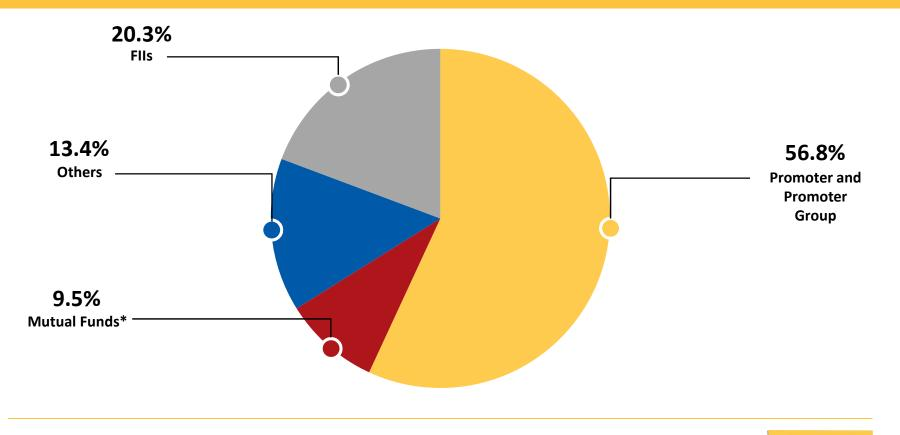


## **Experienced Management team**





## Shareholding as of 31st December, 2019



\*Mutual Funds includes Alternate Investment Funds as well

19 Zor Lal PathLabs

#### **Contact Us**

#### About Dr. Lal PathLabs Limited (DLPL)

Dr. Lal PathLabs Limited is one of India's leading consumer healthcare brand in diagnostic services.

It has an integrated nationwide network, where patients and healthcare providers are offered a broad range of diagnostic and related healthcare tests and services for use in: core testing, patient diagnosis and the prevention, monitoring and treatment of disease and other health conditions. The services of DLPL are aimed at individual patients, hospitals and other healthcare providers and corporates. The catalogue of services includes 459 test panels, 2,489 pathology tests and 1,946 radiology and cardiology tests as on March 31, 2019.

As on March 31, 2019, DLPL's has 200 clinical labs (including National Reference Lab at Delhi & Regional Reference Lab at Kolkata), 2,569 Patient Service Centers (PSCs) and 6,426 Pick-up Points (PUPs). In FY18 & FY19, DLPL collected and processed approximately 34.7 million samples and 41.8 million samples from approximately 15.2 million and 17.6 million patients, respectively.

#### Additional information on Dr. Lal PathLabs Limited: Corporate Identification No: L74899DL1995PLC065388

Website: https://www.lalpathlabs.com

For further information please contact: Ved Goel / Rajat Kalra Dr. Lal PathLabs Limited Tel: +91 124 301 6500 Fax: +91 124 423 4468 E-mail: ved.goel@lalpathlabs.com/rajat.kalra@lalpathlabs.com Siddharth Rangnekar / Nishid Solanki CDR India Tel: +91 22 66451209 / 1221 Fax: +91 22 66451213 Email: siddharth@cdr-india.com / nishid@cdr-india.com