

**CAN FIN HOMES LTD** 

Registered Office No. 29/1, 1<sup>st</sup> Floor, Sir M N Krishna Rao Road Near Lalbagh West Gate, Basavanagudi Bengaluru – 560 004

Tel: 080-48536192; Fax: 26565746 e-mail: <a href="mailto:compsec@canfinhomes.com">compsec@canfinhomes.com</a> Web: <a href="mailto:www.canfinhomes.com">www.canfinhomes.com</a> CIN – L85110KA1987PLC008699

CFHRO SE CS LODR 134/2022 July 21, 2022

ONLINE SUBMISSION

National Stock Exchange of India Ltd.,

Exchange Plaza, C-1, Block G, Bandra Kurla Complex, Bandra (E) Mumbai – 400 051

NSE Symbol: CANFINHOME

**BSE Limited** 

Corporate Relationship Department 25th Floor, P J Towers Dalal Street, Fort, Mumbai – 400 001 BSE Scrip Code: 511196

Dear Sirs,

Sub: Submission of Investor Presentation - Post Q1 FY23 results Ref: Our letter CFHRO SE CS LODR 129/2022 dated July 21, 2022

Pursuant to Regulation 30 (read with Para A of Part A of Schedule III) of the SEBI (Listing Obligations and Disclosure Requirements) Regulations, 2015, we are enclosing herewith the copy of Investor Presentation of the Company, post Q1 FY23 results.

The same is also made available on the website of the Company at <a href="www.canfinhomes.com">www.canfinhomes.com</a>
This is for your information & records.

Thanking you,

Yours faithfully, For Can Fin Homes Ltd.,

Veena G Kamath

DGM & Company Secretary

Encl: As above.

R.O. BASAVANAGUDI







## **Investor Presentation**

1QFY23 ended June 2022

34 years of vision, passion and progress Offering home loans since 1987..... and it's just a beginning

**July 2022** 

### **About Us**



#### Legacy

- 34 year old institution registered as a deposit taking HFC with NHB
- Promoted by Canara Bank in the year 1987, shareholding of 30%
- Can Fin Homes is a part of the Canara Group Financial Conglomerate led by Canara Bank
- Listed in 1991.
   Carries a legacy of an uninterrupted dividend payment since inception



#### **Focus**

- To promote home ownership across India, with a motto of friendship finance and good service
- To focus on Housing loans to Individuals (June 2021: 90% of loan book for Housing; 10% Non Housing)
- To have strong fundamentals with ethical & transparent practices and prudent underwriting



#### Reach

- Headquartered in Bangalore
- Pan-India presence with 167 branches, 21 Affordable Housing Loan Centers & 12 Satellite Offices as on 30/09/2021; spread across 21 States / Union Territories.
- Added 142 branches/ Satellite Offices in the last ten years.



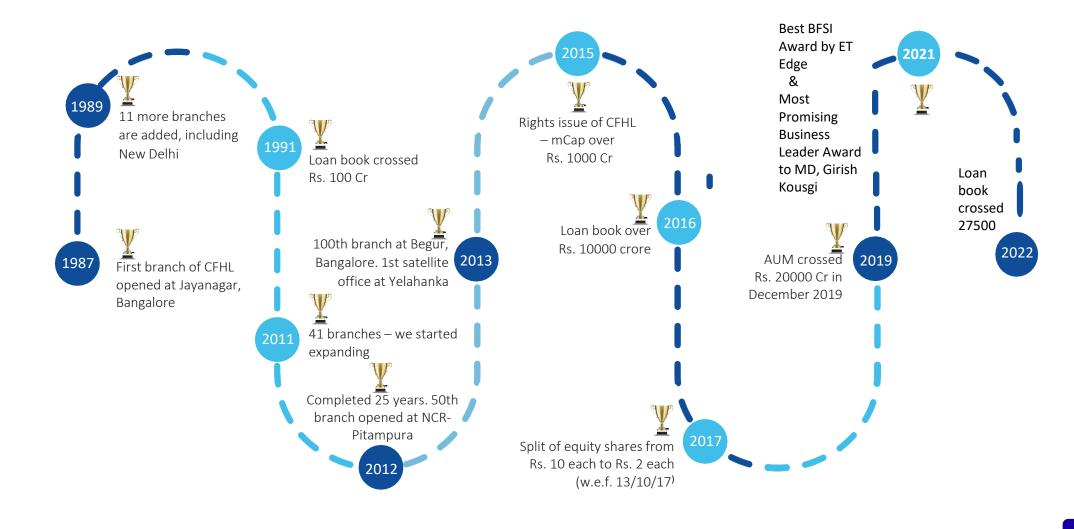
#### **Financials**

- Net Interest Income: Rs. 250 Cr
- Operating Profit:
   Rs 215 Cr
- PAT: Rs. 162 Cr
- PBT : Rs 250 Cr
- ROE: 20.03%



#### **JOURNEY OF CAN FIN HOMES**





## MD's Message





Focusing on our four strategic pillars - Growth, Asset Quality, Profitability and Liquidity, we continue to follow prudent lending practices.

We look ahead with renewed hope and enthusiasm as we maintain our credo of friendship finance and be a reliable housing finance partner for people from all sections of society

Girish Kousgi

Managing Director & CEO

### **Board of Directors**





Shri Lingam Venkata Prabhakar Chairman (Promoter) Managing Director & CEO, Canara Bank



Shri Girish Kousgi Managing Director & CEO



Shri Debashish Mukherjee Director (Promoter)



Shri G Naganathan
Director (Independent)



**Shri Amitabh Chatterjee**Dy. Managing Director



Shri Satish Kumar Kalra Director (Independent)



Smt Shubhalakshmi Aamod Panse Director (Independent)



Shri Ajai Kumar
Director (Independent)

## **Digital Transformation**

Can Fin Homes Ltd.

Sponsor i Canada Banks.

Forested Person and Reality.

Sponsor i Canada Banks.

In order to ensure uninterrupted services to our customers, even during challenging times like today, we leveraged various advanced digital tools and technologies. These enabled us to reach more customers, across the length and breadth of the country, improve our efficiency and tide through challenges despite difficulties.

#### Our digital focus areas:



Providing personalized and seamless services to our customers across the country



Creating a digital financial services bouquet in collaboration with some of the nation's leading technological support providers



Automation and digitisation of processes to make things simpler, faster and user-friendly



Building robust and secure digital capabilities across platforms to prevent frauds and ensure customer data protection



### PERFORMANCE HIGHLIGHTS – Q1 FY23



- Disbursements during the quarter Q1 increased by 92.68% YOY
- 2. Loan Book reached Rs. 27538 Cr (+24%) with a clientele base of 2.15 lakh.
- NII: Rs.250.40 Cr, PBT: Rs. 218.69 Cr and PAT: Rs. 162.22 Cr.
- 4. NIM: 3.60%, RoAA: 2.41%,
- RoE: 20.03% and EPS: Rs 12.18
- 6. Cost to Income Ratio: 15.84 %,
- 7. DER: 7.84

- Gross NPA 0.65% & Net NPA 0.30%.
- 84% of fresh loan approvals during FY were for Housing.
- 10. The Salaried and Professional segment constitutes 74% of the outstanding loan book as on June '22. Housing forms 90% of the Loan Book and NHL, 10%.
- 11. Average ticket size of incremental housing and non-housing loans is Rs. 21 Lakh and Rs.9 Lakh respectively.

### Performance Highlights- Q1 FY 23



Amount in Rs. Crore

SI. No.	Particulars	Sequential			
		Jun'22 (3m)	Mar'22 (3m)	Growth%	
1	New Approvals	1751	3018		
2	Disbursements	1722	2705		
3	Outstanding Loan Book	27538	26711	3.10%	
4	Net Interest Income	250.40	237.28	5.5%	
5	Operating Profit	215.00	194.57	10.50%	
6	Provision for Std Asset	(11.66)	20.53		
7	Provision for NPA	7.97	9.71		
8	Profit Before Tax	218.69	164.33	33.08%	
9	Profit After Tax	162.22	122.92	31.97%	
10	Gross NPA	179.78	170.59	5.39%	
11	Gross NPA Ratio (%)	0.65%	0.64%		
12	Net NPA	81.94	80.71		
13	Net NPA Ratio(%)	0.30%	0.30%		

### Performance Highlights- Q1 FY 23



Amount in Rs. Crore

CI	Particulars	Year on Year			
SI. No.		lear on real			
		Jun'22 (3m)	Jun'21 (3m)	Growth%	
1	New Approvals	1751	830	111%	
2	Disbursements	1722	893.50	92.68%	
3	Outstanding Loan Book	27538	22221	23.93%	
4	Net Interest Income	250.40	181.16	38.22%	
5	Operating Profit	215.00	152.55	40.94%	
6	Provision for Std Asset	(11.66)	0.63	(1959.24%)	
7	Provision for NPA	7.97	5.92	34.63%	
8	Profit Before Tax	218.69	146.00	49.79%	
9	Profit After Tax	162.22	108.85	49.03%	
10	Gross NPA	179.78	199.99	(10.11%)	
11	Gross NPA Ratio (%)	0.65%	0.90%		
12	Net NPA	81.94	126.49		
13	Net NPA Ratio(%)	0.30%	0.57%		

## **Key Financial Ratios- Q1 FY 23**



Amount in Rs. Crore

SI.	Particulars	PERIOD ENDED		
No.		Jun'22 (3m)	Mar'22 (3m)	
1	Return on Avg Assets (Annualised)	2.41%	2.10%	
2	Return on Avg Equity (Annualised)	20.03%	16.03%	
3	Earning Per Share (Rs.)	12.18	9.23	
4	Net Interest Margin (%)	3.60%	4.07%	
5	Yield (%)	8.46%	8.11%	
6	Cost (%)	5.80%	5.56%	
7	Spread (%)	2.66%	2.55%	
8	Avg. Business Per Branch (Rs. Crore)	146.48	147.11	
9	Avg. Business per Employee (Rs. Crore)	30.83	29.38	
10	Cost Income Ratio (%)	15.84%	19.84%	
11	DER	7.84	8.04	

## **Key Financial Ratios- Q1 FY 23**



Amount in Rs. Crore

SI.	Particulars	PERIOD ENDED		
No.		Jun'22 (3m)	Jun'21 (3m)	
1	Return on Avg Assets (Annualised)	2.41%	1.97%	
2	Return on Avg Equity (Annualised)	20.03%	15.97%	
3	Earning Per Share (Rs.)	12.18	8.17	
4	Net Interest Margin (%)	3.60%	3.30%	
5	Yield (%)	8.46%	8.06%	
6	Cost (%)	5.80%		
7	Spread (%)	2.66%	2.40%	
8	Avg. Business Per Branch (Rs. Crore)	146.48	119.46	
9	Avg. Business per Employee (Rs. Crore)	30.83	25.51	
10	Cost Income Ratio (%)	15.84%	16.55%	
11	DER	7.84	7.17	

#### **Lending Basket**



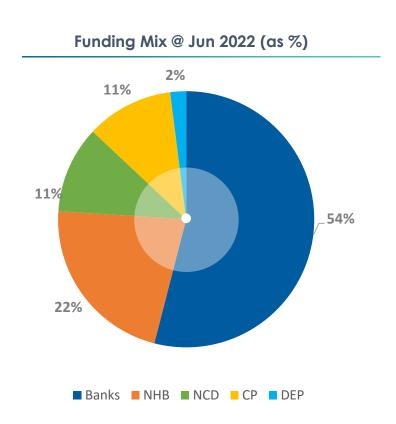
#### CATEGORY-WISE PRODUCT-WISE DISTRIBUTION OF LOAN BOOK

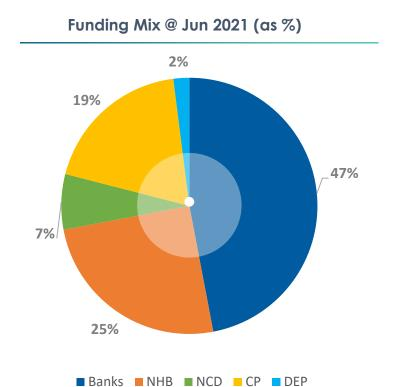
Amount in Rs. Crore

		Amount it				
SI. No.	Particulars	Jun-21	Sep-21	Dec-21	Mar - 22	Jun - 22
		O/s Amt.	O/s Amt.	O/s Amt.	O/s Amt.	O/s Amt.
1	Salaried & Professionals					
	i) Housing Loans	15079	16124	17132	18205	18767
	ii) Top-up Personal Loans	554	625	699	767	795
	iii) Mortgage Loans/ Flexilap	465	525	599	663	687
	iv) Loans for Sites	147	150	156	164	166
	v) Others	30	30	30	52	34
	<b>Sub Total</b>	16275	17454	18616	19851	20449
	(As a % to total)	73%	74%	74%	74%	74%
2	Non Salaried Class- Self Employed & Non Professionals					
	i) Housing Loans	5024	5171	5415	5732	5917
	ii) Top-up Personal Loans	245	258	279	301	306
	iii) Mortgage Loans/Flexi Lap	540	568	643	705	722
	iv) Loans for Sites	60	61	62	65	66
	v) Others	55	54	55	57	57
	<b>Sub Total</b>	5924	6112	6454	6860	7068
	(As a % to total)	27%	26%	26%	26%	26%
3	Builder Loans	4	1	1		
	(As a % to total)	0.02%	0.02%			
4	Staff Loans	18	18	20	21	21
C.	Grand Total	22221	23585	25091	26711	27538

## **Funding Basket**







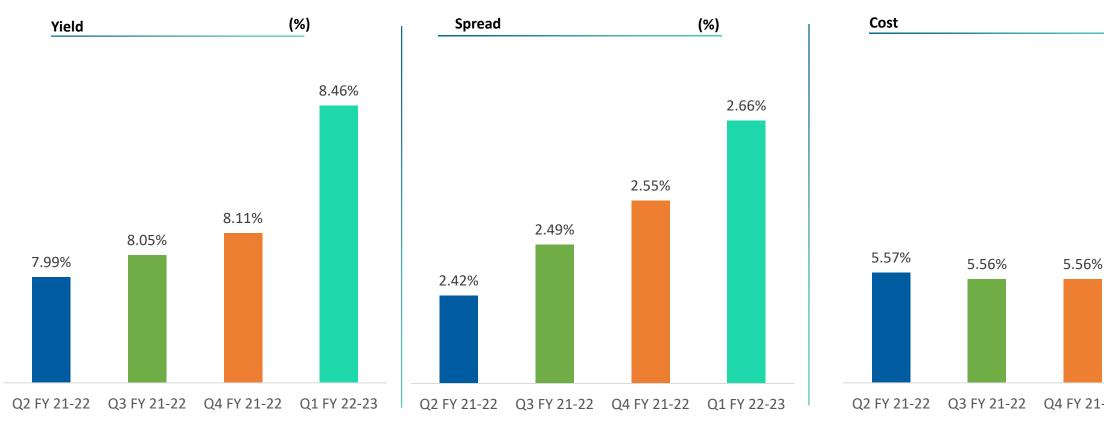
. Cost of borrowings at 5.80% (vs 5.66% in Jun 21 & 5.56% in Mar'22)


## **Yield, Spread and Cost**



5.80%

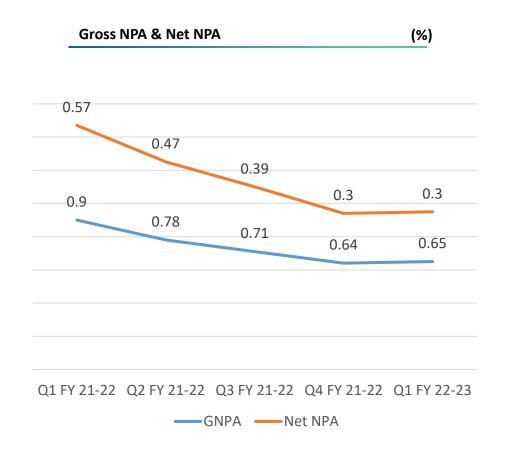
(%)

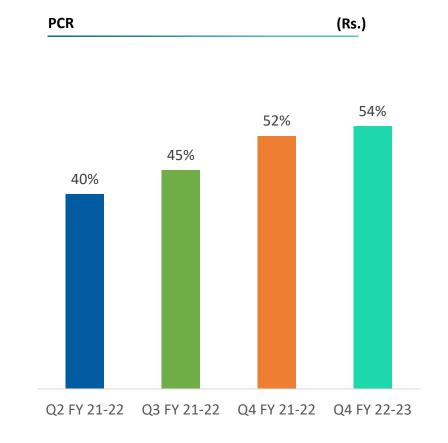




#### **NPA** and **PCR**







#### **Branch Network**

Can Fin Homes Ltd

(187 BRANCHES + 13 SATELLITE OFFICES)

- Punjab Jalandhar
- Chandigarh
- Rajasthan Alwar, Jaipur, Mansarovar, Kota, Udaipur, Ajmer, Jodhpur, Jhotwara, Jagatpura, Bhilwara
- **Gujarat** Ahmedabad, Vadodara, Surat, Rajkot, Jamnagar, Bhavnagar
- MP Bhopal, Gwalior, Indore, Mandideep, Jobalpur, Pithampur, Sagar, Rewa
- Chhattisgarh Raipur, Bilaspur, Bhilai
- Maharashtra Kolhapur, Navi Mumbai, Mumbai, Nagpur, Panvel, Kalyan, Pune, Nashik, Boisar, Chakan, Hinjewadi, Aurangabad, Solapur
- Karnataka Bengaluru (28 branches), Belgaum, Davanagere, Hubli, Mysore, Mangalore, Mandya, Shimoga, Tumkur, Udupi, Hassan, Dharwad, Ballari, Haveri, Hoskote, Kalaburagi,
- Kerala Calicut, Kochi, Thiruvananthapuram, Thrissur, Shoranur, Neyyattinkara

- Odisha Bhubaneshwar, Berhampur, Jharsuguda
- Bihar Patna
- Tamilnadu Hosur, Chennai (9 branches), Madurai, Namakkal, Trichy, Coimbatore, Salem, Erode, Vellore, Thiruchengode, Dindigul, Karur, Virudhunagar, Tirunelveli, CBE-P N Palyam, Tirupur, Kumbakonam, Thoothkudi, Gobichettipalayam, Thirumangalam, Batlagundu, Theni, Thanjavur, Pollachi
- Goa
- Pondicherry
- West Bengal Durgapur
- Uttar Pradesh Lucknow, Meerut, Noida, Greater Noida, Agra, Varanasi, Allahabad, Kanpur, Ghaziabad, Jhansi
- Uttarakhand Dehradun, Haridwar
- Andhra Pradesh Bhimavaram, Kadapa, Nellore, Ongole, Tirupathi, Guntur, Kakinada, Vizag, Vijaywada, Vizag – Steel Plant, Rajahmundry, Kumool, Vizianagaram, Gollapudi, Tenali, Eluru, Mangalagiri, Srikakulam

- Telangana Hyderabad (10 branches), Siddipet, Warangal, Karimnagar, Khammam, Mancherial, Nizamabad
- Delhi Nehru Place, Pitampura
- Haryana Gurgaon, Manesar, Sonepat, Faridabad, Dharuhera, Rewari, Karnal, Ambala, Rohtak, Palwal,Gurgoan 2







# THANK YOU

The forward looking statements and projections, if any, contained in this presentation are predictions and involve known and unknown risks, uncertainties and other factors including the future changes or developments, the competitive environment, ability to implement the strategies and initiatives, technological changes, political, economic, regulatory and social conditions in India etc. that may cause the actual results, performance and achievements of CFHL to be materially different from any future results, performance or achievements expressed or implied by such forward looking statements or other projections.