

Regd. Office: B-29, EEIE Stage II, Balanagar, Hyderabad - 500 037, Telangana, INDIA

Phone: +91-40-23079310,11,12,13, Email: info@lokeshmachines.com Website: www.lokeshmachines.com, CIN: L29219TG1983PLC004319

May 23, 2024

To BSE Limited Department of Corporate Services Floor 25, PJ Towers, Dalal Street, Mumbai- 400001 To National Stock Exchange of India Limited Listing Department Plot No. C/1, G Block, Exchange Plaza, Bandra Kurla Complex, Bandra(E), Mumbai- 400051

Scrip Code: 532740 Company Code: LOKESHMACH

Dear Sir/Madam,

Sub: Investors Presentation

Pursuant to the Regulation 30 of the SEBI (Listing Obligations and Disclosure Requirements) Regulations, 2015, we are enclosing herewith the Investor Presentation. The copy of the same is also available on the website of the Company at https://www.lokeshmachines.com

We request you to kindly take the same on records.

Thanking You,

Yours faithfully, For Lokesh Machines Limited

Gurprit Singh Company Secretary & Compliance Officer

Encl.: a/a





Lokesh Machines Limited

INVESTOR PRESENTATION

Fourth Quarter and Year Ended March 31, 2024























Safe Harbour

This presentation and the accompanying slides (the Presentation), which have been prepared by Lokesh Machines Limited (the Company), have been prepared solely for information purposes and do not constitute any offer, recommendation, or invitation to purchase or subscribe for any securities, and shall not form the basis or be relied on in connection with any contract or binding commitment whatsoever. No offering of securities of the Company will be made except by means of a statutory offering document containing detailed information about the Company. The Presentation has been prepared by the Company based on information and data that it considers reliable, but the Company makes no representation or warranty, express or implied, whatsoever, and no reliance shall be placed on the truth, accuracy, completeness, fairness, or reasonableness of the contents of this presentation. The Presentation may not be all-inclusive and may not contain all of the information that you may consider material. Any liability in respect of the contents of, or any omission from, this presentation is expressly excluded. Certain matters discussed in the Presentation may contain statements regarding the Company's market opportunity and business prospects that are individually and collectively forward-looking statements. Such forward-looking statements do not guarantee future performance and are subject to known and unknown risks, uncertainties, and assumptions that are difficult to predict. These risks and uncertainties include, but are not limited to, the performance of the Indian economy and the economies of various international markets, the performance of the industry in India and worldwide, competition, the Company's ability to successfully implement its strategy, the Company's future levels of growth and expansion, technological implementation, changes and advancements, changes in revenue, income, or cash flows, the Company's market preferences, and its exposure to market risks, as well as other risks. The Company's actual results, levels of activity, performance, or achievements could differ materially and adversely from the results expressed in or implied by this presentation. The Company assumes no obligation to update any forward-looking information contained in this presentation. Any forward-looking statements and projections made by third parties included in the Presentation are not adopted by the Company and the Company is not responsible for such third-party statements and projections.



Managing Director's Perspective

During the fiscal year, we have achieved significant financial milestones in terms of revenue growth, PAT, and improved liquidity status. These successes were driven by capacity expansion and strong performances across our business segments.

Mr. Mullapudi Lokeswara Rao Managing Director



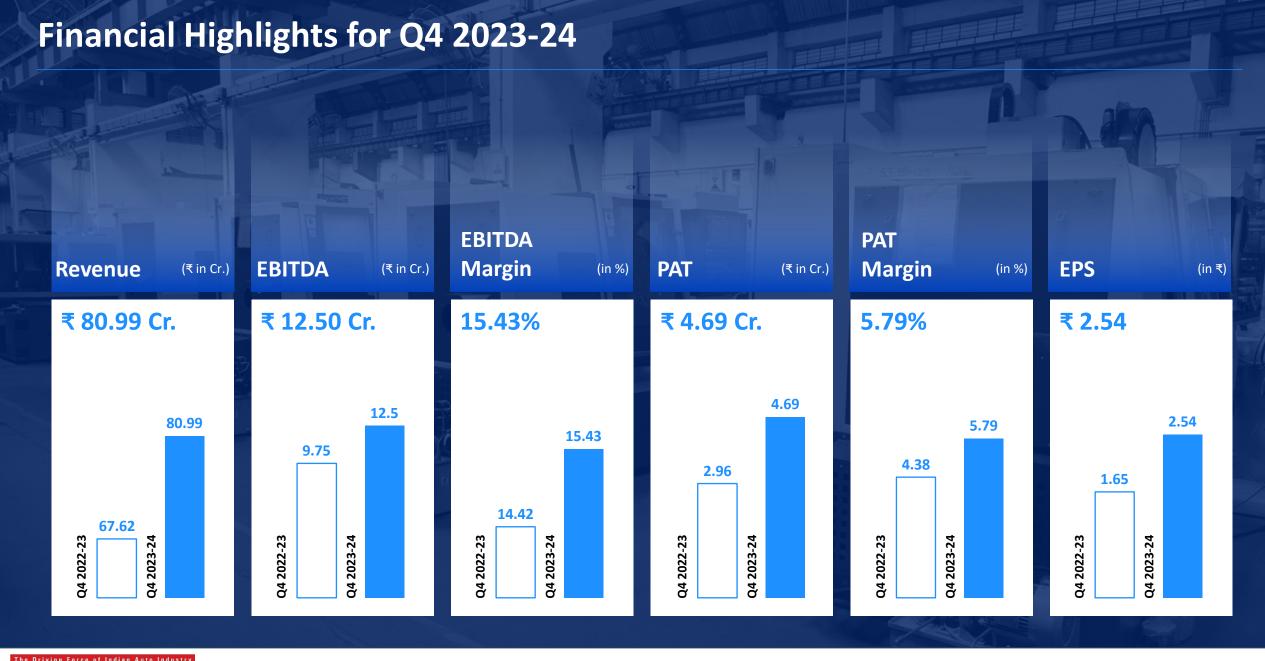
The machine tool market is experiencing steady growth, propelled by several factors. These include robust demand from the automotive sector as well as from other industries such as railways, agricultural implements, aerospace, defence, engineering exports, and various infrastructure sectors that depend on precise machining processes.

During the fiscal year, we have achieved significant financial milestones in terms of revenue growth, PAT, and improved liquidity status. These successes were driven by capacity expansion and strong performances across our business segments. Additionally, we are proud to unveil India's first Indigenous Laser-Based Direct Energy Deposition Hybrid Additive Manufacturing Machine for metals. Developed in collaboration with AIC IT-HUB and RRCAT University, this innovation reflects our commitment to technological advancement and addressing the evolving needs of our customers and the nation. Another notable achievement this year is the supply of a pilot lot of CNC Machines to USA. This is a very significant moment for the Company, and we are happy to inform you that the machines have been well received by the customers in USA. This will surely pave the way for bigger numbers in the coming months.

On the Defence Division front, we have received the License for Commercial Production of Small Arms from M/s MHA. Additionally, we have dispatched approximately 100 weapon sets to various forces such as NSG, Assam Rifles, and other agencies like DRDO, and SAF, among others. We are the first company in India's private sector to Indigenously Manufacture and Supply Small Arms to elite forces such as the NSG, Assam Rifles, and BSF. We are proud that an indigenous manufacturer like us, in the first year of the commencement of commercial production itself, has added 6 marquee clients. We anticipate more breakthroughs in the coming months based on these successful supplies. On the Auto Components front, we have expanded our production capabilities with the addition of a new forging unit to meet the growing demand in the automotive market, further strengthening our position in the industry.

Looking ahead, we are focussed on several key areas: cost reduction, expansion into new territories, diversification, product portfolio development, capacity increase and investment in our leadership team. We aim for steady growth in the machine tools business and accelerated growth in our auto components and defence business verticals.

Our commitment to continuous innovation and execution remains indomitable as we consolidate our core and pursue new opportunities. We're optimistic about our trajectory and the promising opportunities ahead.



Performance Highlights for 2023-24



Performance Summary 2023-24

Standalone Financial Results

PARTICULARS	2023-24	2022-23	YoY	Q4 2023-24	Q4 2022-23	QoQ	Q3 2023-24	Q2 2023-24	Q1 2023-24
Total Revenue (₹ Cr.)	295.22	244.51	20.74%	80.99	67.62	19.77%	86.85	76.69	50.69
Cost of Goods Sold (₹ Cr.)	152.56	122.07	24.98%	38.28	30.01	27.56%	48.28	42.96	23.04
Gross Profit (₹ Cr.)	142.66	122.44	16.51%	42.71	37.61	13.56%	38.57	33.73	27.65
Employee Benefit Expenses (₹ Cr.)	54.03	46.20	16.95%	14.46	12.32	17.37%	14.37	13.36	11.84
Other Expenses (₹ Cr.)	46.62	43.51	7.15%	15.75	15.54	1.35%	10.89	10.29	9.69
EBITDA (₹ Cr.)	42.01	32.73	28.35%	12.50	9.75	28.21%	13.31	10.08	6.12
EBITDA Margin (%)	14.23%	13.39%	6.31%	15.43%	14.42%	7.04%	15.33%	13.14%	12.07%
Depreciation (₹ Cr.)	9.97	9.09	9.68%	2.45	2.35	4.26%	2.73	2.40	2.39
EBIT (₹ Cr.)	32.04	23.64	35.53%	10.05	7.40	35.81%	10.58	7.68	3.73
EBIT Margin (%)	10.85%	9.67%	1.18%	12.41%	10.94%	1.47%	12.18%	10.01%	7.36%
Finance Cost (₹ Cr.)	11.48	10.74	6.89%	2.96	2.49	18.88%	2.90	2.98	2.64
Profit before Tax (₹ Cr.)	20.56	12.90	59.38%	7.09	4.91	44.40%	7.68	4.70	1.09
PBT (%)	6.96%	5.28%	32%	8.75%	7.26%	20.50%	8.84%	6.13%	2.15%
Profit after Tax (₹ Cr.)	13.85	9.67	43.23%	4.69	2.96	58.45%	5.11	3.29	0.76
PAT (%)	4.69%	3.95%	18.62%	5.79%	4.38%	32.28%	5.88%	4.29%	1.50%
EPS (₹)	7.68	5.41	41.59%	2.54	1.65	53.94%	2.85	1.84	0.43



The World of Lokesh Machines Limited

Established in 1983, the Company ranks among India's top machine tool manufacturers, holding a leading position in Cam & Crank Borers, Fine Borers, and Finish Milling Machines.



40+

Years of legacy



₹ 685.58 Cr.

Market capitalisation on NSE Ltd. as of March 31, 2024



651+

Cumulative employee strength



300+

Cumulative years of domain expertise of Board members and the senior management team



6

State-of-the-art manufacturing units located across Hyderabad and Pune



7+

Countries export presence



5,000+

Happy clients



100+

Diversified offerings

Robust Order Book



Key Updates for 2023-24



New Defence Division

The Company has secured a commercial license for small arms manufacturing from the Ministry of Home Affairs and delivered over 100 weapon sets to government agencies.



Product Launch

- 1. The Company unveiled India's first indigenous Laser-Based Direct Energy Deposition Hybrid Additive Manufacturing Machine for metals.
- 2. The Company has started manufacturing forgings for the automotive sector.



Preferential Allotment

During the year under review, the Company has allotted 6,00,000 equity shares and 15,00,000 warrants on a preferential basis to the members of the Promoters Group and Non-Promoters.



New Export Territory

The Company has supplied a pilot lot of CNC machines to USA, marking a significant development and paving the way for increased orders in the coming months.

Product Profile



Machine Tools Division



Auto Components and Defence Division



General Purpose Machines

- CNC turning centres
- Vertical machining centres
- Drill and tap centres
- Vertical turning lathe
- Horizontal machining centres



Special Purpose Machines

- Milling machines
- Drilling machines
- Boring machines
- Transfer lines



Automation

- Gantry automation
- Robotic automation
- 4th Axis automation
- Customisation of standard machines



Auto Components

- Cylinder blocks
- Cylinder heads
- Connecting rods
- Forgings



Defence

- 9x19 Sub Machine Gun
- 7.62x51 Light Machine Gun





Machine Tools Division



General Purpose Machines



CNC turning centres



Vertical machining centres



Drill and tap centres



Vertical turning lathe



Horizontal machining centres



Special Purpose Machines



Milling machines



Drilling machines



Boring machines



Transfer lines



Machine Tools Division



Auto Components and Defence Division



Automation



Gantry automation



4th Axis automation



Robotic automation



Customisation of Standard Machines



Auto Components



Cylinder blocks



Connecting rods



Cylinder heads



Forgings



Defence



9x19
Sub Machine Gun



7.62x51 Light Machine Gun



Capacities

The Company operates five state-of-the-art plants in Hyderabad and one in Pune, ensuring strategic regional coverage and enhanced production capabilities.



6

Manufacturing Plants

Auto Components and Defence Division

Defence division

12,000

units/year

Auto components

30,00,000

units/year

70%

Overall capacity utilization

Machine Tools Division

1,400

units/year

13

Core Competence





Design and Development

The Company has a comprehensive design team, backed by dedicated research & development (R&D) facilities, to tackle the challenges of both Special Purpose Machines (SPMs) and General Purpose Machines (GPMs).



Quality Assurance

The machines undergo rigorous quality checks throughout the manufacturing process, ensuring they meet the highest standards before being approved for sale to end-user industries.



Manufacturing

The production facilities and processes leverage state-of-theart machinery, manufacturing systems, ensuring efficient and high-quality manufacturing.

Marquee Clientele

MACHINE TOOLS DIVSION



























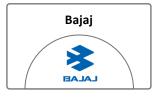


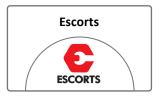


























DEFENCE DIVISION













Northern Command Assam Rifles

NSG

BSF

DRDO

Small Arms Factory Kanpur

15

Quarterly Financial Performance









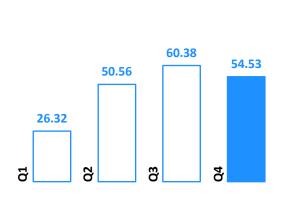
Segment Performance Review

Machine Tools Division

(₹ in Cr.)

₹ 191.79 Cr.

(Total)

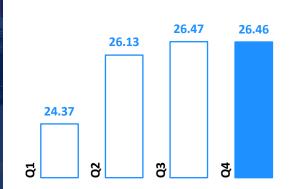


Auto Components and Defence Division

CC D11131311

₹ 103.43 Cr.

(Total)







Historical Financial Trend EBITDA/EBITDA PAT/PAT Margin **Net Worth** Revenue Margin (₹ in Cr.)/(in %) (₹ in Cr.)/(in %) (₹ in Cr.) (₹ in Cr.) ₹ 295.22 Cr. ₹ **42.01** Cr. / **14.23**% ₹ 13.85 Cr. / 4.69% ₹ 195.99 Cr. (Total) (Total) 13,85 42.01 32.73 30.58 6.35 26.23 3.96 12.52 195.99 4.69 295.22 14.23 158.97 244.51 149.25 138.88 143.14 2020-21 202.66 151.53 126.27 (4.69)17.31 15.09 2019-20 2023-24 2019-20 2023-24 2021-22 2020-21 2021-22 - EBITDA Margin EBITDA PAT - PAT Margin



Way Forward



The Company plans to fully utilise its newly increased production capacities to enhance efficiency and meet growing demand.

Increasing Defence Division Revenue

The Company further aims to boost revenue within the Defence Division by harnessing its expanded capacities, introducing new product lines, and capitalising on emerging opportunities in the sector.



Expanding into New Markets

The Company will focus on launching new products and entering new territories to diversify its customer base and drive growth.

Accelerating ESG Initiatives

Fast-tracking environmental, social, and governance (ESG) initiatives is one of the Company's key priorities to integrate sustainability into its operations and make a positive impact on society and the environment.





