



30th June, 2020

Corporate Relations Department BSE Limited

Phiroze Jeejeebhoy Towers, Dalal Street,

Mumbai - 400 001

Scrip Code: 506194

Class of Security: Equity

Listing Compliance Department

National Stock Exchange of India Limited

Exchange Plaza,

Plot No. C/1, G Block, Bandra-Kurla Complex,

Bandra (East), Mumbai - 400 051

Symbol: ARIHANTSUP

Series: EQ

Dear Sir/Madam,

Sub: Investor Presentation of the Financial Results for the Quarter ended 31st March, 2020.

Pursuant to Regulation 30 of SEBI (Listing Obligations and Disclosure Requirements) Regulations, 2015, please find the attached herewith the Investor Presentation for the Quarter and Year ended 31st March, 2020.

Kindly take the same in your records and inform the Stakeholders accordingly.

Thanking You

Yours Faithfully

For Arihant Superstructures Limited

Deepak Lohia

Chief Financial Officer

Enclosed: a/a

Tel.: 022 6249 3333 022 6249 3344 Website: www.asl.net.in Email: info@asl.net.in



NSE : ARIHANTSUP

BSE : 506194 BLOOMBERG : ARSU IN ASL believes REAL ESTATE is a retail product with a flavour of an Asset Class.

Cautionary Statement and Disclaimer



The views expressed here may contain information derived from publicly available sources that have not been independently verified.

No representation or warranty is made as to the accuracy, completeness, reasonableness or reliability of this information.

Any forward looking information in this presentation including, without limitation, any tables, charts and/or graphs, has been prepared on the basis of a number of assumptions which may prove to be incorrect.

This presentation should not be relied upon as a recommendation or forecast by Arihant Superstructures Limited and any of their subsidiaries and cannot be relied upon as a guide to future performance.

This presentation contains 'forward-looking statements' – that is, statements related to future, not past, events. In this context, forward-looking statements often address our expected future business and financial performance, and often contain words such as 'expects,' 'anticipates,' 'intends,' 'plans,' 'believes,' 'seeks,' or 'will.'

Forward–looking statements by their nature address matters that are, to different degrees, uncertain. These uncertainties may cause our actual future results to be materially different that those expressed in our forward-looking statements. We do not undertake to update our forward-looking statements. We caution you that reliance on any forward-looking statement involves risk and uncertainties, and that, although we believe that the assumption on which our forward-looking statements are based are reasonable, any of those assumptions could prove to be inaccurate and, as a result, the forward-looking statement based on those assumptions could be materially incorrect.

This presentation is not intended, and does not, constitute or form part of any offer, invitation or the solicitation of an offer to purchase, otherwise acquire, subscribe for, sell or otherwise dispose of, any securities in Arihant Superstructures Limited or any other invitation or inducement to engage in investment activities, nor shall this presentation (or any part of it) nor the fact of its distribution form the basis of, or be relied on in connection with, any contract or investment decision.

The data is as of 31st March 2020.

CMD's Message



Commenting on the real estate sector, Mr. Ashok Chhajer, CMD of Arihant Superstructures said,

"Every adversity provides an opportunity. At Arihant, we fast-tracked our digital strategy yielding encouraging results during the last 3 months. We have now optimally balanced traditional and digital marketing resulting into substantially lower acquisition cost with an improved strike rate. The execution of the projects had stalled during lockdown period, however, we ensured that all of the 1200+ labourers along with their families were provided food, shelter and other necessities during the period. This also helped us restarting the projects in early June 2020. Covid-19 may change customer preferences in real estate and we strongly believe that dependable brands in Affordable Housing would see exciting times ahead."

"Arihant" Group



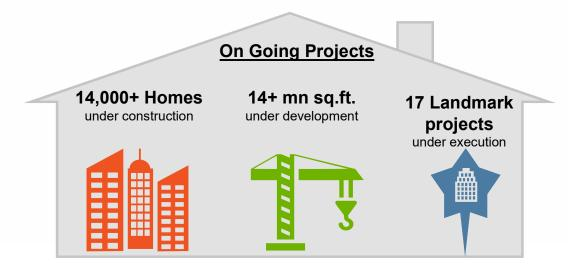
- One of the Largest real estate player in Affordable Housing since 2009 consisting of its 66% portfolio in affordable housing and having projects in hand for next 7 years
- ASL has an edge in its operational areas Navi Mumbai, MMR and Jodhpur regions
- Delivered 9000_homes worth 7.5 Mn Sq. ft. across 52 projects over past 2 decades by the Group
- Projects in hand of 14,000 homes worth 14 Mn Sq. ft. across 17 projects over next 7 years
- Quality of construction is achieved by Standard Operation Processes (SOPs), Low overheads,
 Efficient construction cost and timely completion.
- Impeccable record of planning and execution of projects backed by Professional Management.

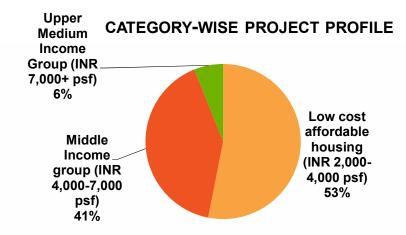
Arihant Superstructures Ltd (ASL): At A Glance

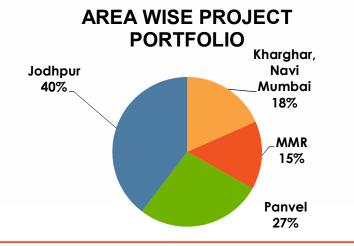


Company Profile

- A leading real estate company focused on Affordable Luxury Segment
- 2. Strong execution track record of project completion
- Strong brand recognition in high growth markets of Navi Mumbai
 MMR and Jodhpur
- 4. Fully paid up land bank for projects to be executed in the next ten years







Strengths – Business Model





To have products across various stages of construction to serve varied customer needs



Land Acquisition

Fully paid up land bank for projects to be executed in the next ten years; Land bank acquired at historical cost levels

Sales and Marketing

Strong marketing base with sales through direct and multiple channel partners; normally15%-20% sales achieved in launch





(Ž)

Development Model

Adopted DM model to de-risk the business

Execution

9000+ Affordable homes built; 50+ projects executed by Group; minimal delays in executed projects



Design and Architecture

In-house design, engineering & project implementation optimizes quality and timeline; significant cost savings

Our Value Creation Journey



1994
Launch of
Real Estate
Division

Achieved a significant milestone of completing 10 projects

2000

2007 Successfully Completes and delivers 25 projects Successfully completes and delivers 4 mn square feet; Crossed Rs. 1 bn Revenue

2014

2017 Successfully launched flagship project "Arihant Aspire" **2019**Smaller Projects
& Quicker Churn



1999

Strategically identified Navi Mumbai as the next area of Growth; 30 Projects planned over 15 years 2004

Completes construction and delivery of 1 mn square feet of residential projects 2011

Launched its Landmark
Project in Jodhpur
under PPP scheme

2016

Won coveted economic times award for best corporate brands

2018

Development Management Model

Board Of Directors



Ashok Chhajer, Promoter, CMD

- Over 4 decades experience includes 2 decades in the real estate business
- Prior experience ranging from textile, oil refinery to real estate financing
- At Arihant, he oversees corporate strategy, project design and land acquisition functions

Nimish Shah, Whole-Time Director

- A civil engineer with over 17 yrs experience in construction
- Earlier association with Hiranandani group and Soham Group, Thane
- Responsible for Planning and Execution, project estimation, Infrastructure and site organization of projects

Virendra Mittal, Independent Director

- IIT Alumnus and a fellow chartered engineer
- Vast experience in construction, real estate, power plants, mining and highway projects
- Ex-government employee with Rajasthan

Raj Narain Bharadwaj, Independent Director

- Over 38 years of experience in economics, banking, finance and portfolio management
- Former Chairman and Managing Director of Life Insurance Corporation of India
- Also a former Member of the Securities Appellate Tribunal

Sangeeta Chhajer Additional Woman Director

- Over 20 years of experience in the management of business
- In charge for the back office and collection

Divya Momaya, Additional Women independent Director

- Over 16 years of experience and has been into whole time Company Secretarial Practice for more than 12 years.
- She was IPO team member of Bombay Stock Exchange.

Experienced and dedicated management team



Akshay Agarwal, Director - Procurement

- Dual specialization in Marketing and Logistics from Ohio State University, Columbus USA
- At Arihant, he is involved in purchase & procurement

Parth Chhajer, Head Sales

- Graduated from The Pennsylvania State University with a Bachelors of Science in Economics and a Minor in Business.
- Currently he is responsible for Sales, Marketing & Product Design at Arihant

Piyush Dosi, Director - Jodhpur

- A civil engineer with over 21 years' experience in project planning and execution
- At Arihant, he drives the project execution at the Jodhpur region

Ajay Purohit Head - Civil

- Experience of 19 years in field of construction both industrial and residential civil works
- At Arihant, he is the head of civil affairs in the Jodhpur region

Deepak Lohia, CFO

- CA, having 23 years of experience in the areas of Taxation, Accounts & Finance. Worked with ABG Shipyard, Runwal Group.
- Responsible for Corporate Finance, Internal Controls, Budgeting & Forecasting

Govind Rao, Company Secretary

- A Company Secretary with experience in corporate affairs and legal framework
- Specialization in corporate law, corporate governance and SEBI related matters .

FY20 Highlights



Sales Highlights

Sales of 874 Units equivalent to 7,74,510 sq. ft. amounting to INR 322 Crores

Business Development Acquired new lands of 6.5 acres in Taloja region Launched a new project – Arihant 4Anaika

Construction Highlights

Delivered 918 units across MMR & Jodhpur, Rajasthan

Sales Highlights



Growth in Sales on YOY basis

Sales of 774 units in Mumbai-MMR equivalent to 6,58,360 sq. ft. amounting to INR 293 Crores

Sales of 100 units in Jodhpur, Rajasthan equivalent to 1,16,150 sq. ft. amounting to INR 32 Crores

Particulars	FY20	FY19	Growth
Units Sold	874	706	23.79%
Area Sold (sq. ft.)	7,74,510	6,32,257	22.49%
Booking Value (Cr)	325	272	18.38%

Launched one New Project – Arihant 4Anaika, Taloja Launched New Phase at Arihant Aloki – Karjat

Launch Tracker – FY21



12

Upcoming New Phase Launches in FY21

Sr. No	Project	Location	Flats	Tentative Timeline	Category
1	Arihant 4Anaika	Taloja	42	Q1FY21	Affordable Housing
2	Arihant Anmol	Badlapur	250	Q2FY21	Affordable Housing
3	Arihant Aspire	Panvel	528	Q3FY21	Mid-Income Housing
4	Arihant 5Anaika	Taloja 350		Q2FY21	Affordable Housing
5	Arihant Amisha	Taloja	550	Q3FY21	Affordable Housing
6	Arihant Clan Aalishan	ant Clan Aalishan Kharghar 138		Q2FY21	Premium Housing
7	Arihant Aloki	Karjat	150	Q4FY21	Affordable Housing
	Total		2008		

Note: The above is subject to approvals being received in stipulated timelines

Business Development



Lands acquired in FY20

Location	Acres	Project	Saleable Area (sq. ft. approx)	Business Model
Taloja	2	-	160,000	100% owned Project
Taloja	2.5	Arihant 4Anaika	204,140	100% owned Project
Taloja	2	Arihant 5Anaika	235,000	100% owned Project

Construction Highlights



Consistent Delivery of Projects

Delivered 7,45,522 sq. ft. across the following projects

Project	Location	Units	Area (sq. ft.)
Arihant Anshula	Taloja	199	2,24,497
Arihant Aloki	Karjat	141	1,38,194
Arihant Arshiya	Khopoli	318	2,11,231
Arihant Anchal	Jodhpur	140	1,26,000
Arihant Aangan	Jodhpur	120	45,600

Q4FY20 Highlights



Sales Highlights

Business Development

Construction Highlights

Sales of 218 Units equivalent to 1,86,885 sq. ft. amounting to INR 74.19 Crores

Despite the Lockdown, the company's focus on digital sales helped achieve targets & maintain momentum

Acquired ~ 22,000 sq. ft. of land for amalgamation of Arihant 4Anaika

Acquisition of 2 acres of land for Arihant 5Anaika

Delivered 218 units across MMR & Jodhpur, Rajasthan

Sustainable Development



Social Development by supporting Rural infrastructure, School etc Water Preservation
by Rain water
harvesting & STP and
Energy Conservation
measures

Solar water heating system, energy efficient lighting and use of low VOC paints & adhesives

Economic
Development by
working with SME
vendors & employing
local people

Participation in
Government policy
formulation for
sustainable urban
development

Eco-friendly construction practices, waste segregation & composite wood

CSR Initiatives



- Providing Ration to all laborers & their families staying at the sites during the Lockdown
- Grant to Shri Maruti Mandir Trust (Palaspe) for education & livelihood enhancement projects
- Construction of Road at Ektapada village
- Construction of Road at Koynaville village

COVID-19 Impact on Residential Real Estate & ASL



Construction

- · Due to the nationwide lockdown, existing project timelines shall get impacted
- ASL has around 1,200 construction workers at its sites across MMR & Jodhpur. Construction has resumed from Q1FY21

Sales

- We expect to see a reduction in sales for Q1FY21 and delay in new launches
- · Continued focus on Digital sales will help sustain momentum gathered during Lockdown
- · Reputed brands like ASL shall continue attract homebuyers both on Digital as well as traditional platforms

Sector Liquidity Impact

- Liquidity situation for the sector will worsen with banks and NBFCs getting more risk averse, resulting in funding issues for many developers
- While short term cashflows will be impacted, ASL is in a good position to operate its existing projects and complete it within the revised timelines

Possibilities

- Homebuyers are willing to switch from densely populated areas to planned gated-communities in cities like Navi Mumbai & Jodhpur
- · Low interest rates provide homebuyers attractive entry points



FINANCIAL SNAPSHOT

Capital Market Data



Capital Market Details

BSE Scrip Code	506194
NSE Trading Symbol	ARIHANTSUP
Bloomberg Code	ARSU IN
GICS Sector	Real Estate
Market Cap as on 31st Mar, 2020	INR 864 Mn
52 Week High	INR 32.26
52 Week Low	INR 17.36

Public 20% FPIs/Banks & FIs 1%

Promoters 74%

Mutual Funds _ 5%

Key Investment Highlights



Strategically
Well-positioned
In High Growth
Markets

Significant Monetization Yet To Come Large Land Bank
Acquired At
Low Cost

Project Funding Secured Strong Focus On Corporate Governance

Superior Growth Profile







Jodhpur – strong
 migrant inflow
 from around
 western
 Rajasthan



At an inflexion point; strong future cash flows



 Average purchase price of Rs. 250/sq ft



INR 1.60 Billion secured loans

projects are self sustainable and we have NOT taken secured loans against these projects



 Industry leading disclosure standards



 ~13.7 mn sq feet under development – spread between MMR and Jodhpur

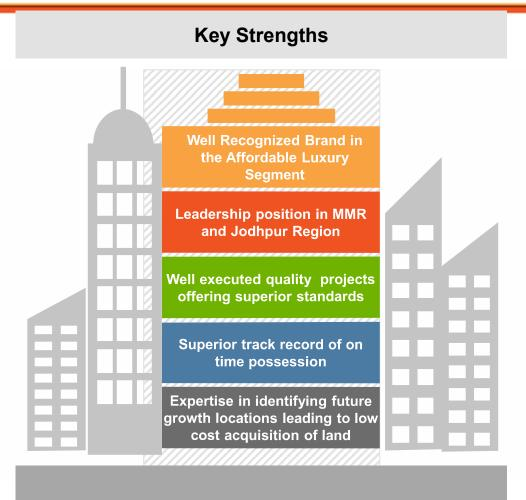


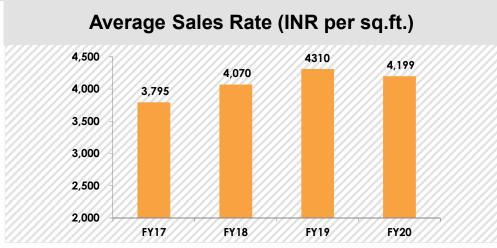
Projects showing good traction -

Source: CII – JLL: media articles

Superior Track Record With Strong Brand Recall











Arihant Superstructures Limited (ASL)

22

Prudent Financial Management Leading To Superior Shareholder Value





Strategic Land Acquisition

- · Land acquired at historical prices
- Honest and credible dealing with land owners making Arihant a preferred buyer

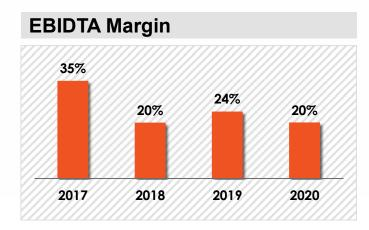


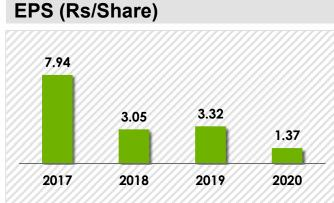
Superior cash flow management

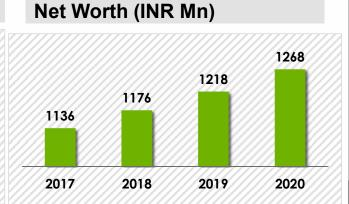
- 15% -20% launch sales target
- Adoption of DM model
- · Low inventory model
- Sales targeted to completed before project completion



- Strong and independent board with industry experts
- Strong internal audit







Arihant Superstructures Limited (ASL)

23

Project Status : MUMBAI - MMR



	Project	Location	Total Area with Common Area	Area Sold (SqFt)	% Area Sold	Total Units	Units Sold	Units Unsold	% Units Sold	Project Completion %	Average Rate	Estimated Value of Unsold Area (in Mn)	ATS* Value (in Mn)	Amount Received (in Mn)	Bal ATS Receivable (in MN)
	COMPLETED PROJECTS														
	Arihant Arshiya - I	Khopoli	358,718	288,718	80%	522	426	96	82%	100%	3,083	228	890	831	59
	Arihant Arshiya - II	Khopoli	145,226	110,697	76%	251	188	63	75%	100%	3,171	114	351	313	38
	Arihant Aarohi - I	Thane Shil Road	211,602	210,511	99%	223	222	1	100%	100%	4,978	5	1,048	1,017	31
	Arihant Anshula	Taloja (Nr Kharghar	513,110	399,090	78%	510	408	102	80%	100%	4,094	467	1,634	1,487	147
	Arihant Amisha - I	Taloja	134,960	126,770	94%	176	167	9	95%	100%	3,416	29	433	417	16
	Arihant Anaika - I	Taloja (Nr Kharghar	201,289	194,284	97%	188	183	5	97%	100%	4,128	29	802	767	35
	Arihant Aloki - I	Karjat	109,884	72,083	66%	113	75	38	66%	100%	3,135	125	226	219	7
	Arihant Arshiya - III	Khopoli	62,520	37,070	59%	68	41	27	60%	100%	3,345	89	124	84	40
	ONGOING PROJECTS														
	Arihant Anaika - II	Taloja (Nr Kharghar	201,016	197,736	98%	267	264	3	99%	78%	4,096	13	810	712	98
	Arihant Anmol - III	Badlapur	193,861	168,479	87%	238	210	28	88%	84%	3,336	86	562	443	119
	Arihant Amber	Taloja (Nr Kharghar	47,124	41,148	87%	71	62	9	87%	35%	4,034	25	166	98	68
≅	Arihant Aarohi - II	Thane Shil Road	53,751	13,087	24%	38	13	25	34%	15%	6,087	248	80	6	74
- MMR	Arihant Aspire - I	Panvel	1,245,783	325,535	26%	1,083	307	776	28%	37%	5,597	6,442	1,822	655	1,167
BAI	Arihant 4Anaika	Taloja (Nr Kharghar	204,140	117,770	58%	300	180	120	60%	0%	4,734	409	557	131	426
MUMBAI	ONGOING PROJECTS - JV/DM														
≥	Arihant Aalishan - I	Kharghar	458,608	221,161	48%	389	159	197	41%	26%	7,822	1,971	1,730	872	858
	Arihant Aloki - II	Karjat	32,041	19,200	60%	45	27	18	60%	40%	3,229	42	62	25	37
	Arihant 3Anaika	Taloja (Nr Kharghar	213,437	173,012	81%	264	246	18	93%	66%	4,416	133	764	531	233
	Subtotal MUMBAI		4,387,070	2,716,351		4,746	3,178	1,535			4,440	10,455	12,061	8,608	3,454
	FUTURE PROJECTS														
	Arihant Arshiya - IV	Khopoli	908,342	-	-	-	-	-	-	-	-	-	-	-	-
	Arihant Aspire - II	Panvel	1,177,812	-	-	-	-	-	-	1	-	-	-	-	-
	Arihant Aspire - III	Panvel	729,274	-	-	-	-	-	•	-	-	-	•	-	-
	Arihant Amisha - II	Taloja	266,000	-			-		ı	-	1	-	1	ı	-
	Arihant Anamika	Vashi	360,464	-	-	-	-		ı	1	1	-	1	ı	=
	Arihant Aloki - III	Karjat	119,471	-			-		ı	-	1	-	1	ı	-
	FUTURE PROJECTS - JV/DM														
	Arihant Aalishan - II	Kharghar	512,855	-	-	-	-	-	-		-	-	-	-	-
	Arihant Aloki - (Remaining Phase)	Karjat	136,337	-	-	-	-	-	-	-	-	-	-	-	-
	Grand Total MUMBAI		8,597,625	2,716,351	0	4,746	3,178	1,535	0	0	4,440	10,455	12,061	8,608	3,454

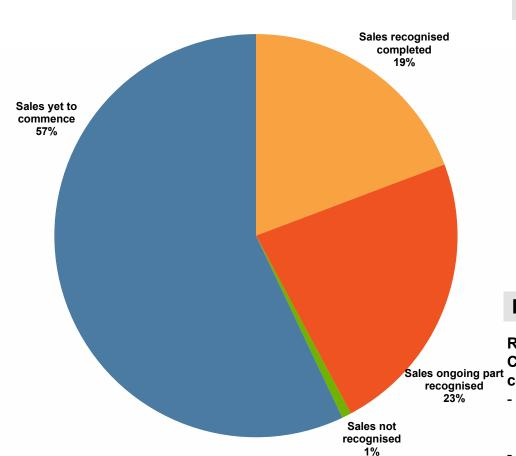
Project Status: JODHPUR



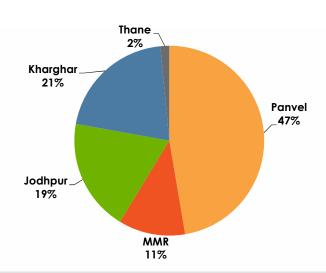
Project	Location	Total Area with Common Area	Area Sold (SqFt)	% Area Sold	Total Units	Units Sold	Units Unsold	% Units Sold	Project Completion %	Average Rate	Estimated Value of Unsold Area	ATS* Value (in Mn)	Amount Received (in Mn)	Bal ATS Receivable (in MN)
COMPLETED PROJECTS														
Arihant Adita - I	Jodhpur	506,941	487,023	96%	408	389	19	95%	100%	2,337	60	1,138	1,088	50
Arihant Adita - II	Jodhpur	180,330	134,810	75%	164	123	41	75%	100%	2,700	137	364	341	23
Arihant Adita - III	Jodhpur	187,875	167,400	89%	165	147	18	89%	100%	2,748	61	460	442	18
Arihant Ayati	Jodhpur	211,168	125,404	59%	81	47	34	58%	100%	4,139	360	519	490	29
ONGOING PROJECTS														
Arihant Adita - IV	Jodhpur	144,975	38,540	27%	82	23	59	28%	38%	2,647	319	102	23	79
Arihant Aangan	Jodhpur	45,600	31,160	68%	120	82	38	68%	84%	2,214	43	69	62	7
Arihant Aanchal - I	Jodhpur	478,800	333,000	70%	532	370	162	70%	52%	2,174	379	724	544	180
Subtotal JODHPUR		1,755,689	1,317,337		1,552	1,181	371	76%		2,563	1,360	3,376	2,990	386
FUTURE PROJECTS														
Arihant Adita - V	Jodhpur	299,070	10,970	4%	236	9	227	4%	0%	2,250	720	25	1	24
Arihant Ashray	Jodhpur	39,000	-	0%	123	-	123	0%	0%	-	-	-	-	-
Arihant Aanchal - II	Jodhpur	226,800	21,600	10%	252	24	228	10%	2%	2,300	534	50	7	43
Arihant Aanchal - III	Jodhpur	1,436,400	-	0%	1,540	-	1,540	0%	0%	-	-	-	-	-
Arihant Aakarshan	Jodhpur	1,668,800	-	0%	825	-	825	0%	0%	-	-	-	-	-
GRAND TOTAL JODHPUR		5,425,759	1,349,907	0	4,528	1,214	3,314	27%	_	7,113	2,613	3,450	2,998	453
GRAND TOTAL MUMBAI + JODE	HPUR	14,023,384	4,066,258		9,274	4,392	4,849				13,068	15,512	11,605	3,906

Potential Recognizable Revenue





Expected Revenue: Geographical Split



Revenue Recognition Method

Revenue has been recognized as per IND AS 115 Revenue from Contracts with Customers' on fulfillment of the following conditions:

- 10% of the construction and development of the project / phase of project is completed; and
- 10% of the agreement consideration have been realized against such sales.

Arihant Superstructures Limited: Q4 FY20 Financial Highlights



Consolidated Financial Highlights for Q4FY20 Vs. Q4FY19

- Revenue decreased from INR 686.00 Mn to INR 622.98
 Mn.
- EBITDA increased from INR 140.48 Mn to INR 154.91
 Mn.
- 3. PBT increased from INR 49.63 Mn to INR 81.07 Mn
- 4. PAT increased from INR 35.30 Mn to INR 69.05 Mn.

Consolidated Financial Highlights for Q4FY20 Vs. Q3FY20

- Revenue decreased from INR 641.55 Mn to INR 622.98
 Mn.
- 2. EBITDA increased from INR 138.88 Mn to INR 154.91 Mn.
- 3. PBT increased from INR 62.05 Mn to INR 81.07Mn.
- 4. PAT increased from INR 41.02 Mn. to INR 69.05 Mn.

Consolidated Income Statement – INR Mn



Particulars	FY 17	FY18	FY19	FY20
Total Revenue	1,862	1,893	2,422	2,376
	1,802	•	•	2,376
Cost of materials consumed	2,074	1,285	1,955	1,192
Changes in inventories	-1130	-161	-511	336
Employee benefits expense	85	127	138	121
Other Expenses	190	256	271	252
Total Expenses	1219	1508	1853	1901
EBITDA	643	385	569	475
EBITDA Margin	35%	20%	24%	20%
Depreciation	10	13	19	20
Interest & Finance Charges	101	150	324	300
PBT	532	222	227	155
Total Taxes	173	75	44	45
PAT (Before Minority)	359	147	183	110
Share of Minority	-32	-21	-46	-54
Net Profit (Attributable)	327	126	137	56
Net Profit Margin	18%	7%	6%	2%
EPS (Basic) (Rs)	7.94	3.05	3.32	1.37

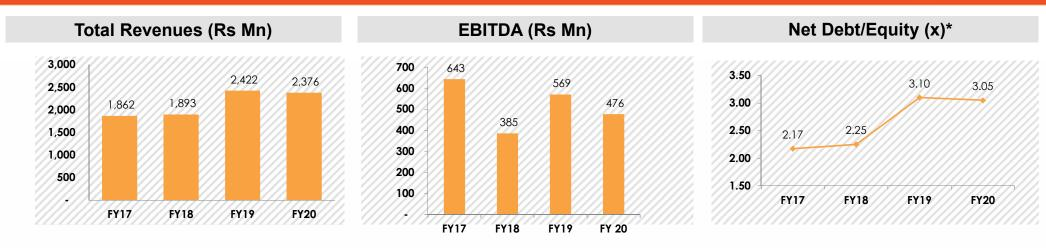
Consolidated Balance Sheet – INR Mn



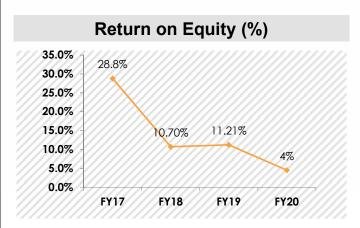
Equity and Liabilities	FY17	FY18	FY19	FY20
Share Capit al	412	412	412	412
Reserves and Surplus	724	764	807	856
Net worth	1136	1176	1218	1268
Minority Share	79	98	139	200
Long Term Borrowings	2013	1719	2377	3168
Short Term Borrowings	545	1048	1401	698
Advance from Customers	1590	2003	1438	1445
Other Liabilities	487	341	315	90
Trade Payables	244	376	404	630
Total Liabilities	6094	6761	7291	7499
Assets	FY17	FY18	FY19	FY20
Fixed Assets	41	98	106	95
Investment in Property				98
Non - Current Investment	91	176	15	0
Long Term Loans & Advances	323	340	402	473
Current Investment	2	2	2	2
Inventories(WIP)	3115	3278	3666	2799
Inventories (Finished Goods)	337	335	551	1018
Trade Receivables	335	508	283	351
Cash and Cash Equivalents	90	123	149	115
Short Term Loans & Advances	364	109	289	232
Land	1366	1581	1551	1898
Other Assets	31	211	276	418
Total Assets	6094	6761	7291	7499

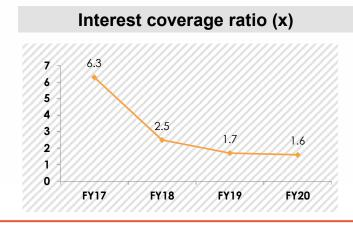
Financial Performance

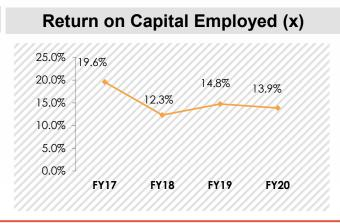




*The debt on holding company is 100% liability of ASL. The debt on subsidiary company is worked out to the extent of ASL share holding of 60%.







Net Worth & PAT for the Quarter ended 31st March, 2020



Company (INR Mn)	Net Worth	PAT
Arihant Superstructures Limited	1125.20	(14.15)
Arihant Vatika Realty Private Limited	332.67	101.59
Arihant Abode Limited	(2.33)	(4.11)
Arihant Gruhnirman Private Limited	(1.87)	(0.13)
Arihant Aashiyana Private Limited	168.09	35.94
	1621.76	119.14
		-

Consolidated Income Statement



Amount in INR Mn except as stated

Particulars	Q4 FY20	Q4 FY19	Q3 FY20
Total Revenue	622.99	685.81	641.55
Total Operating Expenses	468.08	545.34	502.76
EBITDA	154.91	140.47	138.79
EBITDA Margin (%)	24.87	20.48	21.63
Interest	68.04	86.22	71.84
Depreciation	5.80	4.66	4.89
PBT	81.07	49.59	62.06
Tax	12.03	14.32	21.04
PAT	69.04	35.27	41.02
PAT Margin (%)	11.08	5.14	6.39
Minority Interest	15.90	13.72	23.78
Attributable PAT	53.14	21.55	17.24

The Road Ahead – FY21



REVENUE DRIVERS

Fast tracking of Navi Mumbailnfrastructure projects to boost demand from home buyers

To add more projects in the affordable housing segment.

DM model to drive revenue.

Events planned throughout the year to boost sales

MARGIN DRIVERS

Efficiency in low cost land purchase

Low overheads

Low cost of finance

Controlled timeline of project completion

FUTURE PLANS

To infuse funds for land purchase to take current developable area from 13.8 mn sq. ft. to 25 mn sq. ft.

Smaller Projects / Faster Churn

Open for all types of Asset-Light models which will add to both revenues and profitability

Awards and Accolades





2019

Zee Business Award -Developer of the Year, 2019 – Affordable Housing



Iconic Award by Radio City for Arihant Aspire, Sept 2018



2018

IGBC PreCertified Platinum Rating for Aspire project, July 2018



Affordable Housing Project of the Year - Arihant Arshiya







2017

Best Business Practices award in Real Estate-2014 by Accommodation Times



Arihant Adita – Jodhpur's no1 Housing Society Award, Red FM

Dainik Bhaskar (94.3 MYFM) - Award for

Construction

Excellence in Quality

2018



Award for Quality construction affordable housing - Recognition by The Economic Times, ET Realty award, 2018

Arihant Adita 'India's Top 100 projects' by CRISIL

Mumbai Hot 50 Brands by HT

Corporate Excellence award

Arihant Superstructures Limited (ASL)

34

Past Awards and Accolades







2015

Best Business Practice Award in 2015 for 2014

Winner of Mumbai Hot 50 Brands by One India and Paul Writer



Best Corporate Brands 2016- Real Estate by the **Economic Times**



2016

Most Esteemed Ongoing Project of the Year -Navbharat Realty Business Achievers Award 2016



NDTV awards Arihant as the best developer in affordable category for budget housing in metro cities, 2016.





Best Developer in affordable housing







2012

Power Brands Public Award Entrepreneur of the Popular choice Developer - MCHI year



2013

Inspiration leaders of new India 2013, Power Brand Glam,



2014

Arihant Adita Mumbai Hot Corporate 'India's Top 50 Brands Excellence 100 projects' by HT award by CRISIL



Best Business Practices award in Real Estate-2014 by **Accommodation Times**

Mumbai Hot 50 Brands (2 Times) - 2015 and 2014





Arihant Superstructures Ltd. bags the most prestigious Mumbai's Hot 50 Brands Award for consecutive 2years, 2014 & 2015 presented by One India & Paul Writer

Thanks for the support

Navi Mumbai 2nd in List Of Best Cities To Live In India during COVID-19









- The 'Ease of Living' index is an initiative of the Ministry of Housing and Urban Affairs to assess the most livable cities all over India and rank them on a 100 point scale.
 The report evaluated 111 cities on a 100-point scale across 78 indicators under four primary parameters which was divided- Institutional, Social, Economic and Physical.
- During COVID-19, Navi Mumbai ranked 2nd most liveable city across India

Performance paran	neters			
City	Navi Mumbal	Murnbal		
Overall rank	2	3 May and the second of the second		
Governance	1 Parametermentermentermen	23 ENDINGER SECTION OF THE SECTION O		
Identity and culture	15	2 PHORESON MODERNICA		
Education	2 II THE MARKET HE WAS TO A STREET WHEN THE REAL PROPERTY AND THE PARTY	36 1000000000000000000000000000000000000		
Health	3 Management and a second seco	23		
Safety and security	13	35		
Economy and employment	16 WHEN DE THE THE PROPERTY OF THE PERSON NAMED IN	63 0 11111111111111111111111111111111111		
Housing and inclusiveness	35 1011111111111111111111111111111111111	6 11 1000000000000000000000000000000000		
Public open spaces	13	1 PROGRAMMAN AND A STATE OF THE		
Mixed land use, compactness	25 100 100 100 100 100 100 100 100 100 10	1 ENGCERONOCHROCHERONICH		
Power supply	74 1111 11 1111 1111 1111 1111 1111 111	16		
Transport and mobility	4 Martinario arimaro anti	8 BERTHER FOR THE		
Assured water supply	7 MICH RECORDED IN THE RESERVE OF THE PERSON NAMED IN THE PERSON N	3 Principal Committee Committee		
Waste water management	8 mm same contratorna actions	7 MINISTERNATION STREET, TOTAL CO.		
Solid waste management	10 11111	17 11 11 11 11 11 11 11 11 11 11 11 11 1		
Reduced pollution	48	54		

Residential Projects - Ongoing



Sr. No.	Project	Location	Est. Sale Area (sq. ft.)	Ind AS Classification	Business Model	Status
1	Arihant Arshiya	Khopoli	16,00,000	Own	100% owned	Ongoing
2	Arihant Aarohi	Kalyan Shil Rd.	2,65,353	Own	100% owned	Ongoing
3	Arihant Anshula	Taloja (Nr. Kharghar)	5,13,110	Own	100% owned	Ongoing
4	Arihant Anaika	Taloja (Nr. Kharghar)	4,02,305	Own	100% owned	Ongoing
5	Arihant 3Anaika	Taloja (Nr. Kharghar)	2,13,437	DM	DM Fee – 13%	Ongoing
6	Arihant 4Anaika	Taloja (Nr. Kharghar)	2,04,140	Own	100% owned	Ongoing
7	Arihant 5Anaika	Taloja (Nr. Kharghar)	2,35,000	Own	100% owned	Ongoing
8	Arihant Aloki	Karjat	3,97,733	JV	Area Based – 72%	Ongoing
9	Arihant Anmol	Badlapur	7,00,000	Own	100% owned	Ongoing

Residential Projects - Ongoing



Sr. No.	Project	Location	Est. Sale Area (sq. ft.)	Ind AS Classificatio n	Business Model	Status
10	Arihant Aalishan	Kharghar	9,71,463	JV	Area Based – 76.5%	Ongoing
11	Arihant Aspire	Panvel	31,52,869	Own	100% owned	Ongoing
12	Arihant Anamika	Vashi	3,60,000	Own	100% owned	Forthcoming
13	-	Taloja	1,60,000	Own	100% owned	Forthcoming
14	-	Kharghar	3,72,000	JV	Area Based – 62%	Forthcoming
15	-	Panvel	6,00,000	Own	100% owned	Forthcoming
16	-	Panvel	2,62,000	Own	100% owned	Forthcoming
17	Arihant Adita	Jodhpur	13,19,191	Own	100% owned	Ongoing
18	Arihant Ayati	Jodhpur	2,11,168	Own	100% owned	Ongoing
19	Arihant Anchal	Jodhpur	21,42,000	Own	100% owned	Ongoing
20	Arihant Aangan	Jodhpur	45,600	Own	100% owned	Ongoing
21	Arihant Aakarshan	Jodhpur	16,68,800	Own	100% owned	Forthcoming
22	Arihant Ashray	Jodhpur	39,000	Own	100% owned	Forthcoming



Thank you!!

For further Information please contact

Deepak Lohia

CFO

Tel: +91 22 6249 3333 Email: cfo@asl.net.in

Corporate Office: Arihant Aura, Floor No. 25, B wing, Plot no 13/1, TTC Industrial Area, Thane Belapur Road, Turbhe, Navi Mumbai – 400705, Maharashtra



40