

Head Office : 812, Tulsiani Chambers, 212, Nariman Point, Mumbai - 400 021, Tel. : 91-22-4920 4089 / 2282 4089 Fax : 91-22-4920 4081 / 2284 1281 Email : info@mangalamorganics.com Web : www.mangalamorganics.com CIN - L24110MH1981PLC024742 Registered Office / Factory : Village Kumbhivali, Savroli-Kharpada Road, Khalapur-410 202, Dist. Raigad (Maharashtra) Tel. 02192 - 276140

Date: July 21, 2021

То

BSE Limited Compliance Department Phiroze Jeejeebhoy Towers, Dalal Street, Fort, Mumbai – 400001.

Dear Sir/Madam,

Sub: <u>Investor Presentation on the Standalone and Consolidated Unaudited Financial Results for</u> the first quarter ended June 30, 2021.

Ref: Security Code: 514418

Pursuant to Regulation 30 of SEBI (Listing Obligations and Disclosure Requirements) Regulations, 2015, we hereby enclose a copy of Investor Presentation of the Company on the Standalone and Consolidated Unaudited Financial Results for the first quarter ended June 30, 2021.

This Investor Presentation may also be accessed on the website of the Company at www.mangalamorganics.com.

We request you to disseminate the above information on your website.

Thanking you,

Yours faithfully,

For Mangalam Organics Limited



Heena Tank Company Secretary

Encl: As above







An ISO 9001/14001 45001:2018 Certified Company



Executive Summary





Overview

- Mangalam Organics Limited (MOL) is one of the largest Indian manufacturers of Camphor. The Company also manufactures a range of pine chemistry based Resins.
- MOL's manufacturing unit was built in 1994 and is located at Kumbhivali village, Raigad District in Maharashtra. MOL has its head office in Mumbai and a network of sales offices across India.
- The Company aspires to build on its leadership position in the pine chemicals space through integrations and also to develop its retail sales through its brands 'Mangalam' and 'CamPure'.
- The Company is listed on the BSE with an approximate Market Capitalisation of INR 663.05 Crore as on June 30, 2021.

Business Mix

- **Terpene Chemistry:** Camphor, Dipentene, Sodium Acetate Trihydrate
- Synthetic Resins: Terpene Phenolic Resin, Rosin based Resins, Alkyl Phenolic Resin

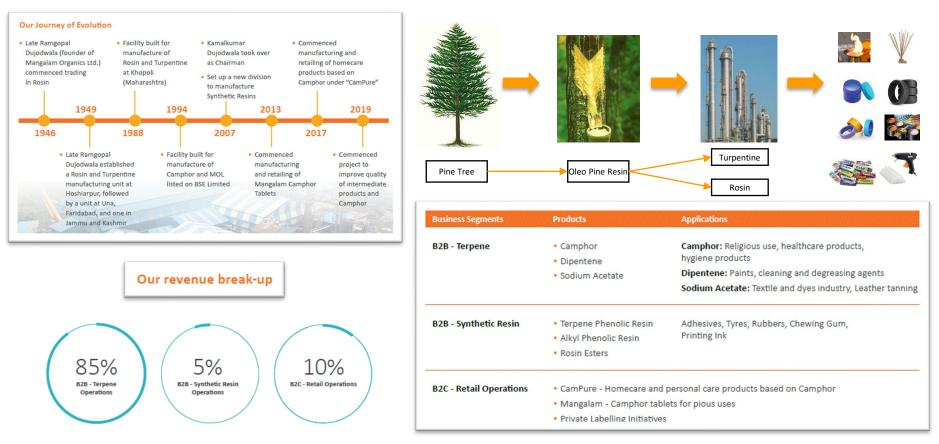


FY 2020-21 Consolidated Financials



Company Overview









<u>Q1-FY2021-22 Standalone Performance:</u>

- Revenue from Operations: INR 10,571.91 Lakhs
- EBITDA : INR 2,365.98 Lakhs
- EBITDA Margins: 22.38%
- Net Profit: INR 1,498.94 Lakhs
- PAT Margins: 14.18%
- Basic/Diluted EPS: INR 17.50 per share

<u>Q1-FY2021-22 Consolidated Performance:</u>

- Revenue from Operations: INR 10570.51 Lakhs
- EBITDA : INR 2365.98 Lakhs
- EBITDA Margins: 22.38%
- Net Profit: INR 1498.94 Lakhs
- PAT Margins: 14.18%
- Basic/Diluted EPS: INR 17.50 per share

Mangalam Organics Limited

Q1 – FY2021-22 Operational Highlights

- Mangalam Organics Limited
- During the quarter, the Company has witnessed satisfactory profit as compared to previous year quarter 30th June 2020, Y-o-Y, while, the profit has degrown by 52.47% as compared to previous quarter 31st March 2021, Q-o-Q due to continuing restrictions on COVID-19 Pandemic and raw material price fluctuations.
- On better realizations of finished products, Revenue from Operations for the quarter have grown by 117.13% on a Yo-Y basis and by 10.06% on Q-o-Q.
- The Company has recorded 0.04x Debt / Equity ratio as on 30th June, 2021.
- The Company has performed satisfactorily, and the Company further expects to perform better with the continuous efforts on improving efficiencies and margins.
- The Company has provided Comparative Consolidated Income Statement on Q-o-Q basis in this presentation, as the Consolidation of accounts with its subsidiary company started from quarter end 30th September, 2020.

Q1 – FY2021-22 Standalone Income Statement (IND-AS)



Particulars (INR Lakhs)	Standalone					
	Q1-FY22	Q1-FY21	Y-O-Y	Q4-FY21	Q-0-Q	
Revenue from Operations	10,571.91	4,869.04	117.13%	9,605.37	10.06%	
Total Expenses	8,584.30	3,857.75	122.52%	5,294.28	62.14%	
EBITDA	2,365.98	1,295.53	82.63%	4,733.17	(50.01)%	
EBITDA Margin (%)	22.38%	26.61%	NA	49.28%	NA	
Other Income	24.18	21.37	13.15%	20.79	16.31%	
Depreciation	338.59	216.86	56.13%	387.47	(12.62)%	
Finance Cost	15.60	46.01	(66.09)%	13.82	12.88%	
Exceptional Item	-	-	NA	-	NA	
РВТ	2,011.79	1,032.66	94.82%	4,331.88	(53.56)%	
Тах	512.85	250.00	NA	1,153.28	NA	
PAT	1,498.94	782.66	91.52%	3,178.60	(52.84)%	
PAT Margin (%)	14.18	16.07%	NA	32.84%	NA	
Other Comprehensive Income	-	-	NA	(24.61)	NA	
Total Comprehensive Income	1,498.94	782.66	91.52%	3,153.99	(52.47)%	
Basic/Diluted EPS (INR)	17.50	9.14	NA	36.83	NA	

Q1-FY2021-22 Consolidated Income Statement (IND-AS)



Particulars (INR Lakhs)	Consolidated			
Particulars (INK Lakits)	Q1-FY22	Q4-FY21	Q-0-Q	
Revenue from Operations	10,570.51	9,604.65	10.06%	
Total Expenses	8,582.90	5,167.74	66.09%	
EBITDA	2,365.98	4,858.89	(51.31)%	
EBITDA Margin (%)	22.38%	50.59%	NA	
Other Income	24.18	20.69	16.87%	
Depreciation	338.59	387.47	(12.62)%	
Finance Cost	15.60	13.82	12.88%	
Exceptional Item	-	-	NA	
PBT	2,011.79	4,457.60	(54.87)%	
Тах	512.85	1,153.28	NA	
PAT	1,498.94	3,304.32	(54.64)%	
PAT Margin (%)	14.18	34.15%	NA	
Other Comprehensive Income	-	(24.61)	NA	
Total Comprehensive Income	1,498.94	3,279.71	(54.30)%	
Basic/Diluted EPS (INR)	17.50	38.29	NA	





Historical Financial Overview

Historical Standalone Income Statement (IND-AS)



Income Statement (INR Lakhs)	FY 2018-19	FY 2019-20	FY 2020-21
Total Operational Income	42,462.48	37,452.44	33,826.46
Total Expenses	32,582.75	30,238.17	22,492.49
EBITDA	11,147.17	8736.41	12,892.48
EBITDA Margin (%)	26.25%	23.33%	38.11%
Depreciation	621.17	897.35	1,353.43
Interest	363.42	521.90	100.18
Other Income	179.97	102.89	104.90
Exceptional Items	102.88	(1,025.95)	-
РВТ	10,162.58	6,291.21	11,438.87
Тах	2,896.83	1497.54	2,942.18
Profit After Tax and Comprehensive Income	7,239.51	4,756.02	8,472.08
PAT Margin (%)	17.04%	12.69%	25.05%
EPS (After Exceptional Items)	84.05	55.53	98.92

Historical Standalone Balance Sheet



Liabilities (INR Lakhs)	FY 2018-19	FY 2019-20	FY 2020-21	Assets (INR Lakhs)	FY 2018-19	FY 2019-20	FY 2020-21
Shareholders Fund				Assets			
Share Capital	856.44	856.44	856.44	Non-Current Assets			
Other Equity	11,278.05	15,933.45	24,319.88	Property, Plant and Equipment	5,089.24	10,182.53	12,057.65
				Intangible Asset			
Non-Current Liabilities				Capital WIP	405.12	- 345.30	-
Financial Liabilities				Goodwill	-	-	-
i) Long-Term Borrowings	628.45	881.55	-	Financial Assets			
ii) Other Financial Liabilities	-	-	-	Investments	0.25	0.25	10.25
Deferred Tax Liabilities (Net)	277.51	303.85	350.98	Other financial assets	14.37	15.87	16.19
Long-Term Provisions	216.71	261.73	251.44	Income Tax Assets (Net)	-	-	
				Loans	177.09	257.26	27.22
				Current Assets			
Current Liabilities				Inventories	6,640.46	6,471.29	10,612.99
Financial Liabilities				Financial Assets			
i) Short-Term Borrowings	4,330.89	859.97	2,391.27	Trade and other Receivable	3,724.66	3,131.72	3,443.60
ii) Trade Payables	1,314.75	1,139.19	2,411.75	Cash & Cash Equivalents	253.04	64.74	104.31
iii) Other financial Liabilities	28.92	281.33	41.57	Bank Bal other than above	0.51	4.35	3,335.32
Short-Term Provisions	11.89	47.97	99.33	Other Current Financial Assets	286.43	55.69	14.82
Current Tax Liabilities	123.54	-	-	Other Current Assets	2,700.64	857.29	1,356.16
Other Current liabilities	224.66	923.52	413.82	Current Tax Assets	-	102.71	157.99
TOTAL EQUITY AND LIABILITIES	19,291.81	21,489.00	31,136.49	TOTAL ASSETS	19,291.81	21,489.00	31,136.49

Financial Performance (Standalone)



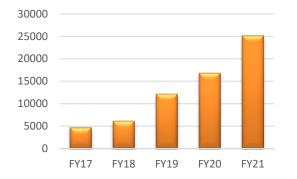


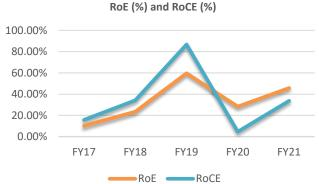






Net Worth (INR Lakhs)



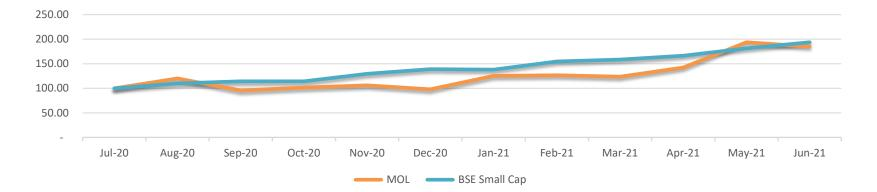


Net D/E (x)



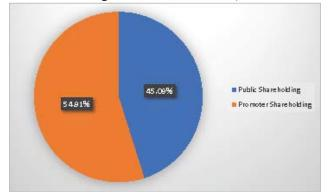
Capital Market Information





Price Data (30 th June, 2021)	INR
Face Value (INR)	10.0
CMP (INR)	774.20
52 Week H/L (INR)	874.90/360.00
Avg. Net Turnover(INR Crore)	1.31
Market Cap (INR Crore)	663.05
Equity Shares Outstanding (No of Shares in Lakh)	85.64

Shareholding Pattern as on 30th June, 2021





This presentation and the accompanying slides (the "Presentation"), which have been prepared by Mangalam Organics Limited (the "Company"), have been prepared solely for information purposes and do not constitute any offer, recommendation or invitation to purchase or subscribe for any securities, and shall not form the basis or be relied on in connection with any contract or binding commitment whatsoever. No offering of securities of the Company will be made except by means of a statutory offering document containing detailed information about the Company.

This Presentation has been prepared by the Company based on information and data which the Company considers reliable, but the Company makes no representation or warranty, express or implied, whatsoever, and no reliance shall be placed on, the truth, accuracy, completeness, fairness and reasonableness of the contents of this Presentation. This Presentation may not be all inclusive and may not contain all of the information that you may consider material. Any liability in respect of the contents of, or any omission from, this Presentation is expressly excluded.

Certain matters discussed in this Presentation may contain statements regarding the Company's market opportunity and business prospects that are individually and collectively forward- looking statements. Such forward-looking statements are not guarantees of future performance and are subject to known and unknown risks, uncertainties and assumptions that are difficult to predict. These risks and uncertainties include, but are not limited to, the performance of the Indian economy and of the economies of various international markets, the performance of the tire industry in India and world-wide, competition, the company's ability to successfully implement its strategy, the Company's future levels of growth and expansion, technological implementation, changes and advancements, changes in revenue, income or cash flows, the Company's market preferences and its exposure to market risks, as well as other risks. The Company's actual results, levels of activity, performance or achievements could differ materially and adversely from results expressed in or implied by this Presentation. The Company assumes no obligation to update any forward-looking information contained in this Presentation. Any forward-looking statements and projections made by third parties included in this Presentation are not adopted by the Company and the Company is not responsible for such third party statements and projections.



Investor Relation efforts are coordinated by:

Mr. Manoj Mhapadi - Finance Head

Email Id: cs@mangalamorganics.com

Mr. Sanjay Bhardwaj - Chief Executive Officer Email Id: cs@mangalamorganics.com

For any further information please write to info@mangalamorganics.com or contact on +91-22-49204089



Thank you

Mangalam Organics Limited