

CAN FIN HOMES LTD

Registered Office No. 29/1, 1st Floor, M N Krishna Rao Road Basavanagudi, BENGALURU – 560 004 E-mail: compsec@canfinhomes.com Tel : 080 26564259 Fax :080 26565746 Web: <u>www.canfinhomes.com</u> CIN:L85110KA1987PLC008699

CFHRO SE CS LODR 105/2020 26/08/2020

ONLINE SUBMISSION

Bandra Kurla Complex, Bandra (E) Mumbai – 400 051	BSE Limited Corporate Relationship Department 25th Floor, P J Towers Dalal Street, Fort, Mumbai – 400 001
NSE Symbol: CANFINHOME	BSE Scrip Code: 511196

Dear Sirs,

Sub: Submission of Investor Presentation - Post Q1 FY21 results Ref: Our letter CFHRO SE CS LODR 104/2020 dated 25/08/2020

Pursuant to Regulation 30 of the SEBI (Listing Obligations and Disclosure Requirements) Regulations, 2015, we are attaching the Investor Presentation, post Q1 FY21 results.

The investor presentation is also made available on www.canfinhomes.com the Company's website.

The above document may please be taken on record.


Thanking you,

Yours faithfully, For Can Fin Homes Ltd.,

Veena G Kamath AGM & Company Secretary

Encl: As above.







Can Fin Homes Limited at a Glance

33 years of vision, passion and progress Offering home loans since 1987..... and the journey continues

Information to Investors

1QFY21 ended June 2020

Can Fin Homes Ltd (Sponsor: Canada Bank) المعادلة معادلة معادلة

ABOUT US



Legacy

- 33 year old institution registered as a deposit taking HFC with NHB
- Promoted by Canara Bank in the year 1987 with the shareholding of 30%
- Listed in 1991. Carries a legacy of an uninterrupted dividend payment since inception
- Deeper presence in South



Focus

- To promote home ownership across India, with a motto of friendship finance and good service
- To focus on Housing loan to Individuals (March 2020: 90% of Ioan book for Housing; 10% Non Housing)
- To have strong fundamentals with ethical & transparent practices and prudent underwriting



Reach

- Headquartered in Bangalore
- Pan-India presence with 165 branches, 21 Affordable Housing Loan Centers & 14 Satellite Offices as on date; spread across 21 States / Union Territories
- Added 142 branches/ Satellite Offices in the last Five years.
- 9 branches added during the FY 2019-20



Financials

- Last Five Year O/s Growth /CAGR (Mar.15 ~ Mar.20) : 20.33%
- Net Interest Income:Rs.192 cr Operating Profit: Rs.170 cr
- PAT: Rs.93 cr
- Successfully migrated to IND AS w.e.f. 01.04.2018 as prescribed U/S 133 of the Companies Act 2013



Vision

 To continue our journey with high asset quality, transparent & best ethical practices and judicious risk management practices.

BOARD OF DIRECTORS





Smt. Bharati Rao Chairperson



Sri Girish Kousgi Managing Director & CEO



Shri Lingam Venkata Prabhakar Director (Promoter)



Shri Debashish Mukherjee Director (Promoter)



Shri G Naganathan Director (Independent)

BOARD OF DIRECTORS





Shri Shreekant M Bhandiwad Deputy Managing Director (Promoter)



Dr. Yeluri Vijayanand Director (Independent)



Shri S Subramanian Director (Promoter) upto 31st May 2020



Shri Satish Kumar Kalra Director (Independent)



Smt Shubhalakshmi Amod Panse Director (Independent)

PERFORMANCE HIGHLIGHTS - Q1 FY21



- O Loan Book reached Rs.20843 crore with a clientele base of 1.66 lakh
- Y-o-Y Loan Book growth of 10%
- O PBT&P & PAT for Q1FY21 rose by 29% & 15% (Y-o-Y) respectively
- O NIM: 3.70 %, RoA: 1.80 %, RoE: 16.55 % and EPS: Rs 7
- O Cost to Income Ratio : 11.21 %.
- O Gross NPA & Net NPA stood at 0.75 % & 0.50 %.
- O 71% of the outstanding loan book as at Jun'20 comes from Salaried & Professionals; 90% from HL

CI

PERFORMANCE HIGHLIGHTS - Q1 FY21

SI. No.	Particulars	Jun'20 (3m)	Jun'19 (3m)	Mar'20 (3m)	Mar'20 (12m)
1	New Approvals	264	1,289	1,566	5,897
2	Disbursements	401	1,276	1,394	5,481
3	Outstanding Loan Book	20,843	19,003	20,708	20,708
4	Interest Income	522.11	482.01	525.06	2018.91
7	Fees & Other Income	0.39	2.13	3.80	11.54
6	Total Income	522.50	484.14	528.86	2030.45
7	Interest Expenditure	330.83	329.37	336.59	1344.21
8	Other Expenditure	21.49	23.21	32.51	107.61
9	Total Expenditure	352.32	352.58	369.10	1451.82
10	Profit Before Tax & Provisions	170.19	131.56	159.76	578.63
11	Net Interest Income	191.28	152.64	186.26	674.70
12	Cost to Income Ratio (%) (excluding Bad debts)	11.21%	15.21%	15.68%	15.68%

Amount in Rs. Cr





PERFORMANCE HIGHLIGHTS - Q1 FY21

	Amount in Rs. C					
SI. No.	Particulars	Jun'20 (3m)	Jun'19 (3m)		Mar'20 (3m)	Mar'20 (12m)
13	Profit Before Tax & Provisions	170.19	131.56		159.76	578.63
14	Provision for SA & NPA	44.14	8.66		40.83	60.32
15	Profit Before Tax	126.05	122.90		118.93	518.29
16	Provision for Taxation & DTL	32.89	41.92		28.02	142.17
17	Profit After Tax	93.15	80.98		90.91	376.12
18	Other Comprehensive Income (net of tax)	0.20	0.51		(3.21)	(1.71)
19	Total Comprehensive income	92.95	80.47		94.11	374.41
20	Earnings per share	7.00	6.08		6.83	28.25
21	Gross NPA	156.31	139.32		157.15	157.15
22	Gross NPA Ratio (%)	0.75%	0.73%		0.76%	0.76%
23	Net NPA	103.71	98.57		111.85	111.85
24	Net NPA Ratio(%)	0.50%	0.52%		0.54%	0.54%



KEY FINANCIAL RATIOS - Q1 FY21

Amount in Rs. Cr

SI.	Particulars	PERIOD ENDED				
No.		Jun'20	Jun'19	Mar'20		
1	Return on Avg Assets (Annualised)	1.80%	1.73%	1.93%		
2	Return on Avg Equity (Annualised)	16.55%	17.35%	17.44%		
3	Earning Per Share (Rs.)	7.00	6.08	28.25		
4	Net Interest Margin (%)	3.70%	3.18%	3.52%		
5	Yield (%)	10.04%	10.24%	10.23%		
6	Cost (%)	7.31%	7.93%	7.77%		
7	Spread (%)	2.72%	2.31%	2.46%		
8	Avg. Business Per Branch	105.61	108.30	114.26		
9	Avg. Business per Employee	24.97	24.64	25.08		
10	Cost Income Ratio (%)	11.21%	15.41%	15.68%		
11	DER	8.09	8.97	8.64		
12	Capital Adequacy Ratio (%)	22.26	19.59	22.26		
13	of this Tier I Ratio (%)	20.46	17.96	20.46		

LENDING BASKET



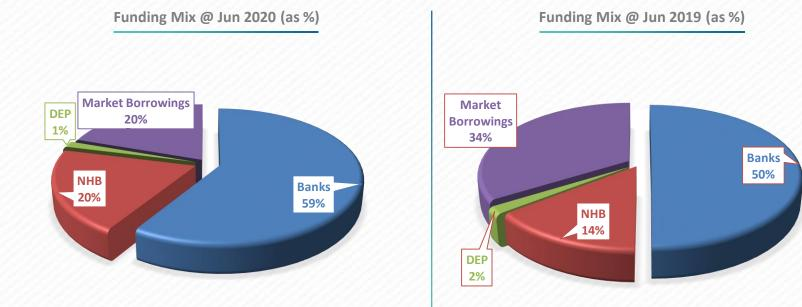
Amount in Rs. Cr

Category-wise Product-wise Distribution of Loan Book

	(As a % to total)	0.06%	0.03%	0.03%	0.03%	0.03%
3	Builder Loans	11	6	7	6	6
	(As a % to total)	29%	29%	29%	29%	29%
	SubTotal	5455	5688	5850	5996	6063
	v) Others	57	61	64	61	60
	iv) Loans for Sites	100	70	70	70	69
	Category/Product Salaried & Professionals i) Housing Loans ii) Top-up Personal Loans iii) Mortgage Loans/ Flexilap iv) Loans for Sites v) Others Sub Tot (As a % to total Non Salaried Class- Self Employed & Non Professionals ii) Housing Loans iii) Mortgage Loans/Flexi Lap iv) Loans for Sites v) Others Sub Tot (As a % to tot: iii) Mortgage Loans/Flexi Lap iv) Loans for Sites v) Others Sub Tot (As a % to tot: Builder Loans (As a % to tot: Staff Loans	515	524	536	551	556
		231	241	252	256	256
		4552	4792	4928	5058	5122
2	Non Salaried Class- Self Employed & Non Professionals					
	(As a % to total)	71%	71%	71%	71%	71%
	SubTotal	13520	13,889	14,320	14,689	14758
	v) Others	28	39	38	39	37
	iv) Loans for Sites	244	164	171	167	165
	iii) Mortgage Loans/ Flexilap	382	381	390	397	395
	Salaried & Professionals i) Housing Loans ii) Top-up Personal Loans iii) Mortgage Loans/ Flexilap iv) Loans for Sites v) Others Sub Tot: (As a % to tota Non Salaried Class- Self Employed & Non Professionals i) Housing Loans ii) Top-up Personal Loans iii) Mortgage Loans/Flexi Lap iv) Loans for Sites v) Others Sub Tot: (As a % to tota builder Loans (As a % to tota (As a % to tota	425	445	466	486	485
		12441	12860	13255	13598	13676
1	Salaried & Professionals		1000			
No.		O/s Amt.				
SI.	Category/Product	June-19	Sept-19	Dec-19	Mar-20	Jun-20







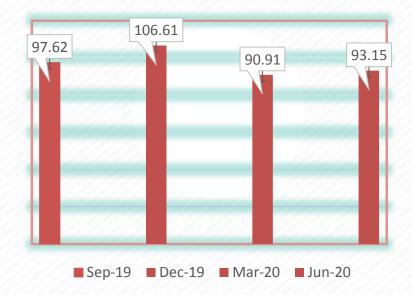
• Cost of borrowings contained at 7.31 % (vs 7.77% in Mar 20 & 7.93% in Jun'19,)



Financial Performance



Profit After Tax (in Cr)





IMPACTOF COVID-19

Covid-19: The COVID-19 pandemic has spread rapidly throughout the world has had an impact on almost all entities either directly or indirectly. WHO has declared Covid-19 as a pandemic in March 2020.

On operations: The Company is fully operational from April 20th with necessary precautions for the safety of employees and customers.

On Capital & Financial Resources: The Company is well capitalised and there is no impact on the Company's capital and financial resources.

On Moratorium: Customers who have opted for moratorium and customers who haven't paid / bounced, together amount to 28% of the accounts.

On Profitability: From 24th March till third week of May, lending was impacted. However, impact on revenues has been minimum.

On Liquidity and debt servicing: Company's liquidity position is good with sufficient unavailed sanction limits lined up from Banks.

CSR activity: The Company has contributed Rs 1.50 cr to Prime Minister's Citizen Assistance & Relief in Emergency Situations Fund (PM – CARES) and Rs 1 cr to Karnataka State Disaster Management Authority – Covid 19.



BRANCH NETWORK

(165 branches + 21 AHLCs + 14 Satellite Offices)

- Punjab Jalandhar
- Chandigarh
- Rajasthan Alwar, Jaipur, Mansarovar, Kota, Udaipur, Ajmer, Jodhpur, Jhotwara, Jagatpura, Bhilwara
- Gujarat Ahmedabad, Vadodara, Surat, Rajkot, Jamnagar, Bhavnagar
- MP Bhopal, Gwalior, Indore, Mandideep, Jabalpur, Pithampur, Sagar, Rewa
- Chhattisgarh Raipur, Bilaspur, Bhilai
- Maharashtra Kolhapur, Navi Mumbai, Mumbai, Nagpur, Panvel, Kalyan, Pune, Nashik, Boisar, Chakan, Hinjewadi, Aurangabad, Solapur
- Karnataka Bengaluru (21 branches), Belgaum, Davanagere, Hubli, Mysore, Mangalore, Mandya, Shimoga, Tumkur, Udupi, Hassan, Doddaballapur, Ramanagaram, Attibele, Thanisandra, Whitefield, Dharwad, Bellari, Hoskote, Haveri, Kalaburagi
- Kerala Calicut, Kochi, Thiruvananthapuram, Thrissur, Shoranur, Neyyattinkara

- Odisha Bhubaneshwar, Berhampur, Jharsuguda
- Bihar Patna
- Tamilnadu Hosur, Chennai (9 branches), Madurai, Namakkal, Trichy, Coimbatore, Salem, Erode, Vellore, Thiruchengode, Dindigul, Karur, Virudhunagar, Tirunelveli, CBE- P N Palyam, Tirupur,, Kumbakonam, Thoothukudi, Gobichettipalayam, Thirumangalam, Batlagundu, Pollachi, Thanjavur, Theni
- Goa

•

- Pondicherry
- West Bengal Durgapur
- Uttar Pradesh Lucknow, Meerut, Noida, Greater Noida, Agra, Varanasi, Allahabad, Kanpur, Ghaziabad, Jhansi
- Uttarakhand Dehradun, Haridwar
- Andhra Pradesh Bhimavaram, Kadapa, Nellore, Ongole, Tirupathi, Guntur, Kakinada, Vizag, Vijayawada, Vizag-Steel Plant, Rajahmundry, Kurnool, Vizianagaram, Gollapudi, Tenali, Eluru, Mangalagiri, Srikakulam

- Telangana Hyderabad (8 branches), Siddipet, Warangal, Karimnagar, Khammam, Sangareddy,Ghatkesar, A S Rao Nagar, Mancherial
- Delhi Nehru Place, Pitampura
- Haryana Gurgaon, Manesar, Sonepat, Faridabad, Dharuhera, Rewari, Karnal, Ambala, Rohtak, Palwal





STRATEGIC INITIATIVES

Reach:

Network increased from 41 branches as at Mar'11 .. to 140 at Mar'16 .. to 200 now (186 Br/AHLCs + 14 SOs) Proposal to add 10 new branches during the year

Focus on Right Product and Right Profile Mix:

Continued strong focus on Housing Loans / Non-Housing Loans Focus on lending to the Salaried, Non –Salaried lending only in safe geographies

Liquidity

Sound liquidity levels

Distribution of Insurance Products through Corporate Agency

Thrust given on distribution of general insurance products through corporate agencies to provide insurance products to secure the health and assets of our borrowers



THANK YOU

The forward looking statements and projections, if any, contained in this presentation are predictions and involve known and unknown risks, uncertainties and other factors including the future changes or developments, the competitive environment, ability to implement the strategies and initiatives, technological changes, political, economic, regulatory and social conditions in India etc. that may cause the actual results, performance and achievements of CFHL to be materially different from any future results, performance or achievements expressed or implied by such forward looking statements or other projections.