

May 10, 2024

National Stock Exchange of India Limited

Exchange Plaza, Plot No. C/1, G Block,

Bandra Kurla Complex, Bandra (E)

Mumbai - 400 051

Symbol: LALPATHLAB

**BSE Limited** 

Corporate Relationship Department

Phiroze Jeejeebhoy Towers

**Dalal Street** 

Mumbai - 400 001

Scrip Code: 539524

Sub: <u>Earnings Presentation on Audited Financial Results (Standalone and Consolidated) for the Quarter and Financial Year ended March 31, 2024</u>

Dear Sir/Madam,

Please find attached a copy of Company's Q4 & FY24 Earnings Presentation, which the Company proposes to share with Analysts / Investors with respect to its Audited Financial Results (Standalone and Consolidated) for the Quarter and Financial Year ended March 31, 2024, as approved by the Board of Directors in their meeting held on May 10, 2024.

We request you to please take the same on record.

Thanking You,

Yours Faithfully,

For Dr. Lal PathLabs Limited

Vinay Gujral
Company Secretary & Compliance Officer


Encl.: As above



# Dr. Lal PathLabs Limited (DLPL)

Q4 & FY24
Results Presentation

May 2024



#### Disclaimer

By attending the meeting / telephonic call where this presentation is made, or by reading the presentation materials, you agree to be bound by the following limitations:

The information in this presentation has been prepared by Dr Lal PathLabs Limited (the "Company") for use in presentations by the Company at analyst and investor meetings and does not constitute a recommendation regarding the securities of the Company. No representation or warranty, express or implied, is made as to, and no reliance should be placed on, the fairness, accuracy, completeness or correctness of the information, or opinions contained herein. Neither the Company nor any of its advisors or representatives shall have any responsibility or liability whatsoever (for negligence or otherwise) for any loss howsoever arising from any use of this presentation or its contents or otherwise arising in connection with this presentation. The information set out herein may be subject to updating, completion, revision, verification and amendment and such information may change materially. Neither the Company nor any of its advisors or representatives is under any obligation to update or keep current the information contained herein. The information communicated in this presentation contains certain statements that are or may be forward looking. These statements typically contain words such as "will", "expects" and "anticipates" and words of similar import. By their nature forward looking statements involve risk and uncertainty because they relate to events and depend on circumstances that will occur in the future. Any investment in securities issued by the Company will also involve certain risks. There may be additional material risks that are currently not considered to be material or of which the Company and its advisors or representatives are unaware. Against the background of these uncertainties, readers should not unduly rely on these forward-looking statements. The Company, its advisors and representatives assume no responsibility to update forward-looking statements or to adapt them to future events or developments.

This presentation has been prepared for informational purposes only. This presentation does not constitute a prospectus under the (Indian) Companies Act, 2013 and will not be registered with any registrar of companies. Furthermore, this presentation is not and should not be construed as an offer or a solicitation of an offer to buy securities for sale in the India. This presentation and the information contained herein does not constitute or form part of any offer for sale or subscription of or solicitation or invitation of any offer to buy or subscribe for any securities of the Company, nor should it or any part of it form the basis of, or be relied on in connection with, any contract or commitment whatsoever. The securities of the Company have not been and will not be registered under the U.S. Securities Act of 1933, as amended (the "Securities Act"), and may not be offered, sold or delivered within the United States or to U.S. persons absent from registration under or an applicable exemption from the registration requirements of the United States securities laws. This presentation and the information contained herein is being furnished to you solely for your information and may not be reproduced or redistributed to any other person, in whole or in part. In particular, neither the information contained in this presentation nor any copy hereof may be, directly or indirectly, taken or transmitted into or distributed in the U.S., Canada, Australia, Japan or any other jurisdiction which prohibits the same except in compliance with applicable securities laws. Any failure to comply with this restriction may constitute a violation of the United States or other national securities laws. No money, securities or other consideration is being solicited, and, if sent in response to this presentation or the information contained herein, will not be accepted.

By reviewing this presentation, you are deemed to have represented and agreed that you and any person you represent are either (a) a qualified institutional buyer (within the meaning of Regulation 144A under the Securities Act) or (b) not a U.S. person (as defined in Regulation S under the Securities Act) and are outside of the United States and not acting for the account or benefit of a U.S. person.

### **Table of Contents**

5
7
8
0
1
7
9

### Dr. Lal PathLabs – At a Glance

12%

3 Year Revenue CAGR 35%

ROCE Excl. Cash & Investments 180%

Equity Dividend for FY23-24

4,857#

Pathology & Radiology tests; Comprehensive Test menu 280

Labs; Geographically spread-out network

5,762

Patient Service Centers (PSC's)

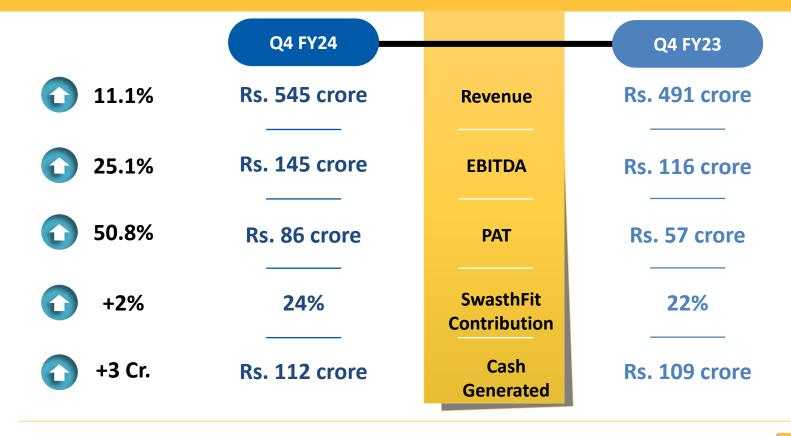


As on March 31, 2024

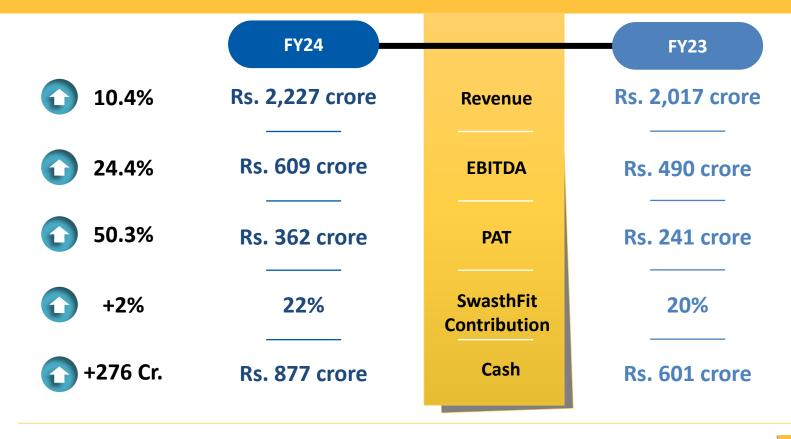
<sup>\*</sup>Largest on the basis of revenue and presence

<sup>#</sup> Test count has been rationalized basis current practice

# **Q4 FY24 Performance Overview**



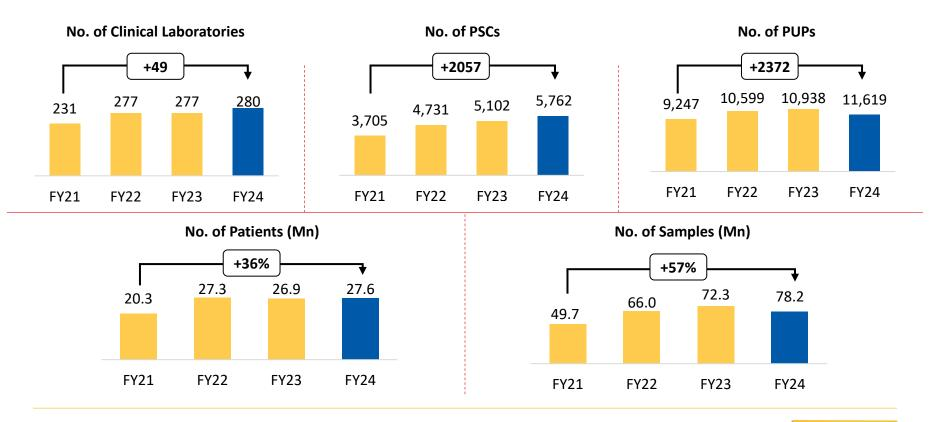
### **FY24 Performance Overview**



# **Financials**

Particulars (Rs. Cr.)	Q4 FY24	Q4 FY23	Gr %	FY'24	FY'23	Gr %
Revenue	545	491	11.1%	2,227	2,017	10.4%
Operating Expenditure	401	375		1,617	1,527	
EBITDA	145	116	<i>25.1%</i>	609	490	24.4%
Margins	26.5%	23.6%		27.4%	24.3%	
Other Income	18	14		69	42	
Depreciation	37	38		144	150	
EBIT	126	92	<i>37.0%</i>	535	381	40.2%
Margins	23.2%	18.8%		24.0%	18.9%	
Finance Cost	7	9		29	38	
PBT	120	83	44.1%	505	344	47.0%
Margins	22.0%	16.9%		22.7%	17.0%	
PAT	86	<b>57</b>	<i>50.8%</i>	362	241	<i>50.3%</i>
Margins	<i>15.7%</i>	11.6%		16.3%	12.0%	
EPS (Basic)	10.1	6.8		43.0	28.8	

# **Operating Highlights**



# **Increasing DLPL reach in Tier 3+**

Particulars	FY20	FY21	FY22	FY23	FY 24		<b>17</b> % <b>14</b> %
Revenue Tier 3+*	421	544	683	685	789		Tier 3+ CAGR Total CAGR
Total DLPL Revenue	1330	1,581	2,087	2,017	2227		Contribution from
  % Revenue from Tier 3+	32%	34%	33%	34%	35%		+3% Tier 3+
Infra Count in Tier 3+		-				-	+24
Labs	60	64	69	70	84		Labs
CCs	1762	1,988	2,416	2,848	3,446		+1684 ccs
PUPs	4475	5,560	6,363	6,863	7,668	i I	+3193
L						_	PUPs
CC Per Lab	29	31	35	41	41		
PUP Per Lab	75	87	92	98	91		

# **Management Commentary**

# Commenting on the performance, (Hony) Brig. Dr. Arvind Lal. Executive Chairman said:

"Dr. Lal PathLabs remains dedicated to driving sustainable growth in response to the demand for dependable diagnostic services. We're investing in an efficient, technology-enabled network to accommodate the growing volume of samples and enhance patient accessibility.

Our strategic focus areas, including geographical expansion, portfolio diversification and digital transformation, are driving significant progress. By leveraging our unique strengths, such as DLPL and Suburban's distinct USPs, we're prioritizing network synergies as well as employing a phygital mechanism to meet evolving consumer preferences.

As we navigate through competitive landscape and pursue growth opportunities, our approach emphasizes on both organic and inorganic opportunities, particularly in the untapped markets. Through continuous innovation, branding efforts and prudent financial management, we're dedicated to maintaining our leadership position and enhancing shareholder value."

(Hony) Brig. Dr. Arvind Lal, Executive Chairman



# Commenting on the performance, Dr. Om Manchanda, Managing Director said:

"A strategic thrust towards widening and deepening our geographical footprint, thereby, delivering sustainable volume and value growth continues to guide us. Initiatives are underway to gain traction in both B2C and B2B segments. Another peg in this approach is the development of medical centers of excellence, whereupon we focus on positive patient outcomes for identified underlying conditions through accurate and timely diagnosis.

Expanding further into Mumbai, and select parts of Maharashtra via Suburban, together with development of presence in tier 3 and 4 towns remains a fundamental goal. To strengthen Suburban's operations, we're focusing on sampling promotion and brand building and expect to see traction in the coming months. Additionally, under the DLPL brand, we are developing new lab towns to expand our reach. As the leading brand, we are setting the tone of growth and profitability, with focused actions driven by an experienced team."

**Dr. Om Manchanda,**Managing Director



# Commenting on the performance, Mr. Shankha Banerjee, Chief Executive Officer-Designate said:

"We are thrilled to have concluded the year on a strong note, achieving 10.4% growth in Revenue and 50.3% growth in PAT. In FY24, we provided services to 27.6 million patients and tested a total of 78.2 million samples, representing a growth of 8.1% in samples over previous year.

We're expanding our reach in core markets by strengthening our presence in Tier 3 and Tier 4 towns. Simultaneously, we're intensifying efforts in key clusters of Western and Southern India.

We continue to leverage our digital infrastructure, including advanced AI and data analytics, to enhance patient experience and deliver operational excellence.


We have taken a lead in bundling routine tests under 'Swasthfit' and have been successful thus far. We will continue to expand its reach and develop programs for sustain growth trajectory."

Mr. Shankha Banerjee,
Chief Executive Officer -Designate





**Corporate Overview** 



### Overview of Dr. Lal PathLabs



# Established brand

Established consumer healthcare brand in diagnostic services



# Pan-India integrated coverage

**280** clinical labs (including National Reference Lab at Delhi and Regional Reference labs at Kolkata, Bangalore & Mumbai), **5,762** Patient Service Centers (PSCs) and **11,619** Pick-up Points (PUPs)



# Varied Offerings

Catalogue of **343** test panels, **3,075** pathology tests and **1,439** radiology and cardiology tests



# Unique and successful operating model

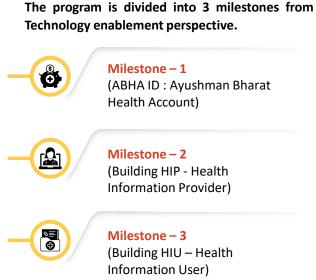
Scalable model integrated through centralised IT platform allows for network expansion

Well-positioned in one of the fastest-growing segments of the Indian healthcare industry

# ABDM - All Milestones acheived, DLPL among early adopters

Ayushman Bharat Digital Mission aims to create a National Digital Health Ecosystem to bridge the existing gap amongst different stakeholders of Healthcare ecosystem through digital highways. The mission also enables interoperability and portability of health records and support innovation and research in the health sector.



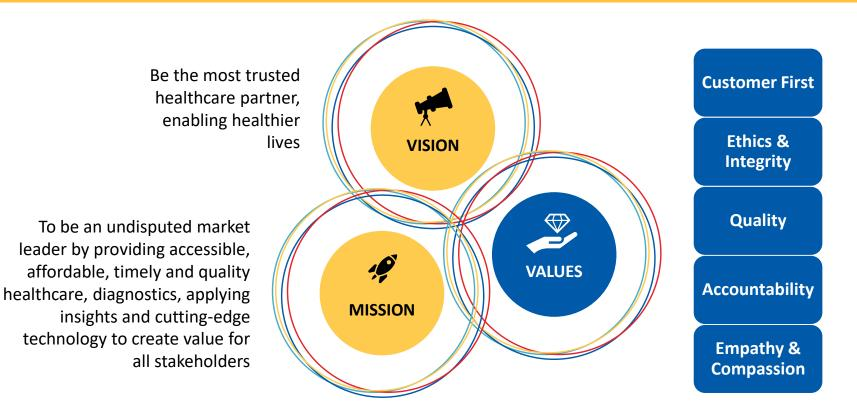




DLPL is among the few early adopters who have received all M1, M2 and M3 certification.

The benefits of the mission are manifold and will help the entire ecosystem, from Policy Makers to Researchers, and Health Care Professionals to Patients.

# **Vision, Mission & Values**



# **DLPL Strategy for future growth**

# Significantly leverage the strong digital infrastructure

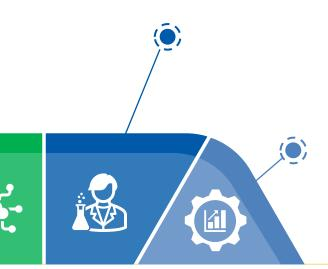
- Deployed AI, data analytics, machine learning tools to elevate the patient experience & offer customized solutions
- Dedicated digital team in place to amplify the volume trajectory

# Maintain leadership position in the existing core markets

- Leverage strong brand equity in core markets of North India including Delhi NCR
- Offer value to patients by upselling opportunities

# Enhance high-end test portfolio of super-specialty & bundled test

- Created specialty verticals like Genevolve to focus on genomics, L-CoRD to focus on reproductive diagnostics, and L-ACE to focus on auto-immune disorders.
- 'Swasthfit' remains at the core, to offer comprehensive bundled solutions to patients



#### Drive higher volumes in high-potential markets of Western & Southern India and hub labs in rest of north

- Follow cluster city approach to steer growth in key pockets
- Enhance presence in Maharashtra especially Mumbai through Suburban Diagnostics
- Launched Reference labs in Bengaluru & Mumbai



# Leveraging digital infrastructure to make life easier for patient

#### **New Website Launch**

- New age user intuitive website.
- Responsive, mobile friendly web designs.
- SEO friendly for improved customer reach
- Strategic placement of Buttons and Web forms to generate more leads and better order conversion rates from website

#### Reco.ai

- LPL's own AI based Recommendation Engine
- Recommends Patient relevant tests as per his current health condition, past report trends, demographic details, etc.

#### **Logistics App**

- Machine Learning based FE Route Generation
- Machine Learning based Tube Scanning Bag creation process.
- Secure QR Code based handshake for every process.
- Geo-fencing and Precious sample recognition Intra and Intercity sample movement.



#### Wallet

- Senior Citizen Wallet: Wallet points on every booking for Senior Citizen Patients.
- Phlebo Wallet: Wallet points on enhanced superior services to customers.

#### **One Registration**

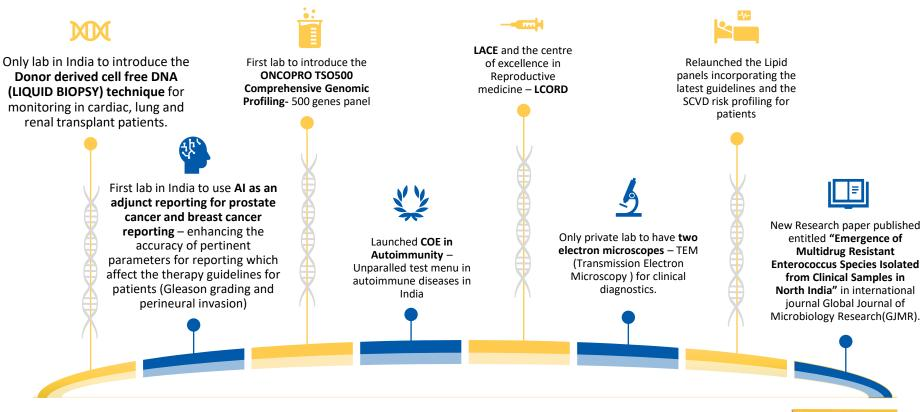
- One unified platform for all POS registrations
- Error Proofing

#### Chatbot 2.0

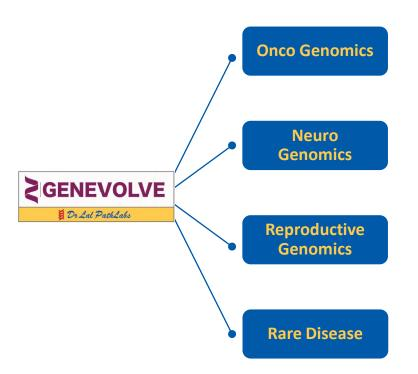
- New version of Chatbot.
- Book an appointment functionality.
- ETR and Report visibility of customer orders.
   Recommendation of Preventive Health
   Checkups



# **Summary highlights – Technical Lab Operations**



# **Genevolve: Genetic Testing Division**





# **Highest Quality Standards in the Industry**

Best in the Industry CAP Proficiency Testing Score at 96% for National Reference Lab

Consistently high EQAS Performance Testing Score at 97.3% for Satellite Labs

CAP accreditation 2 labs, NABL accreditation 36 Labs

Real time quality control monitoring

Risk based quality assurance framework

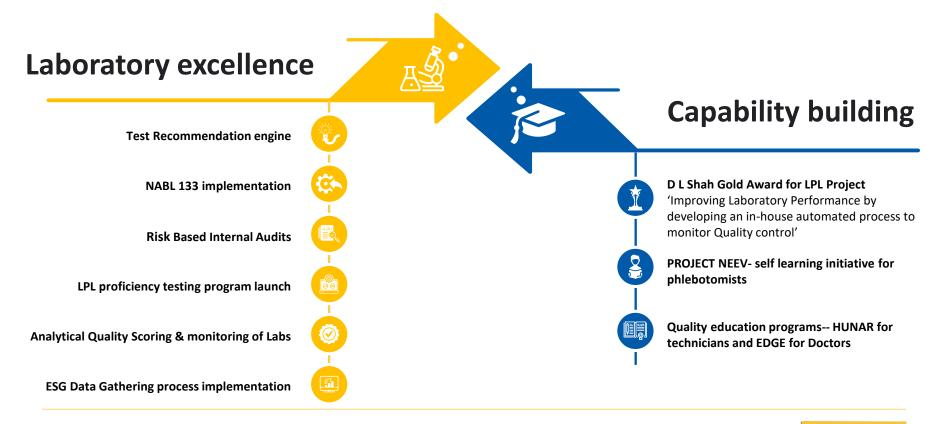
100+ Quality improvement meetings on a daily basis with the network partners

Digitally enabled solutions implemented for quality audits and trainings

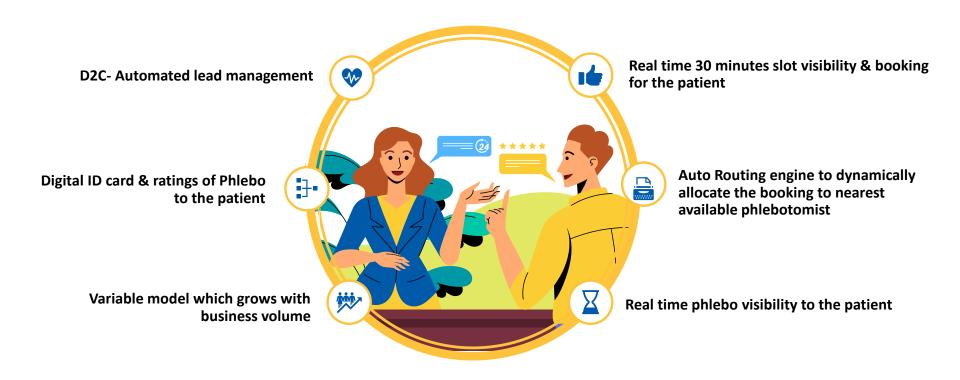


Patent has been granted to Dr. Lal PathLabs for an invention related to REAL TIME QUALITY CONTROL MONITORING for the period of 20 years

# **Quality Control**



# **Enhanced Customer Experience in Home Collection**



## **CSR Projects**

#### LPL Foundation's flagship program of vocational training focuses on Skilling and Comprehensive School Health Program

1. Skilling: LPL Academy for Laboratory Medicine - Phlebotomist Training

Impact Assessment Metrics (Key findings from survey of sample size)

**45%** of respondents surveyed were BPL (below the poverty line) candidates.

51% joined the program due to high placement record and 49% due to program certification by authorized bodies and schemes like NSDC and Skill India.

59% of participants' salary expectations were met.

100% of participants completed OJT and found the program to be Good and Very Good.

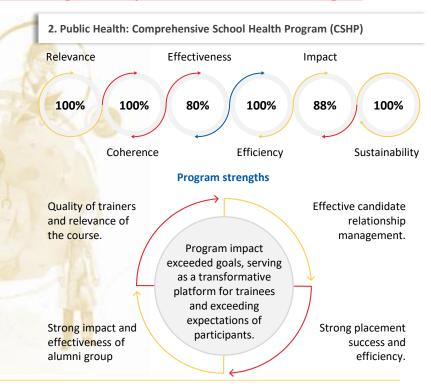
99% of participants responded that they were guided enough during OJT through guidance, feedback, monitoring and follow-ups by the training centre Representatives.

**92%** of respondents were provided options from multiple employers indicating placement efficiency.

**92-93%** of respondents reported positive impact in personality, confidence and soft skills.

**91-93%** provided positive feedback on course content and training implementation.

**92%** were able to contribute to savings and household expenses indicating a positive impact on quality of life.





# **Key ESG Initiatives**



Use of Electric bikes for sample collection



Use of Solar Panels for Power; addition of 50 KW solar plant at NRL



E-billing and epayment receipt to reduce paper usage



Data centre virtualization to prevent heat and CO2 emission



161

Water saving through treatment & reuse of wastewater



Use of biodegradable bags for sample collection



Descaling of DG
Sets radiator to
improve the smoke
quality



31,348 hours of training for employee development

# Savings of >1.3 million aliquots and >5210 tons of plastic waste in our lab – a strong commitment to sustainability

Dr. Lal Pathlabs' leadership vision focuses on continuous improvement while maintaining best-in-class patient services. Furthermore, we are strongly committed to optimizing our laboratory's environmental footprint.

We reduced the need for aliquots by 93% by replacing our previous system configuration<sup>1,2</sup> with new, innovative automation, analyzers, and IT solutions. Reduced use of plastic for aliquots optimizes waste management and significantly reduces CO<sup>2</sup> emissions.





saved in aliquot creation cost<sup>2,5</sup>





>21,571 tons of CO<sub>2</sub> emissions

eliminated every year4

Equivalent to carbon sequestered by

> 3231 tree seedlings

grown for 1 year4





**Protecting** resources







**Combating** climate change



**Supporting** return on investment



<sup>1.</sup> Siemens Healthineers automation and IT solution vs. the previous system configuration from Roche Diagnostics, Abbott Diagnostics, and Beckman Coulter Diagnostics.

<sup>2.</sup> Case study: Dr. Lal Pathlabs harnesses the power of digitalization. Published by Siemens Healthcare Diagnostics Inc. · Order No. 30-22-DX-1342-76 · 08-2022 · © Siemens Healthcare Diagnostics Inc., 20222.

<sup>3.</sup> ZWE Policy-briefing\_The-impact-of-Waste-to-Energy-incineration-on-Climate.pdf

<sup>4.</sup> Theoretical worldwide average using the epa.gov/energy/greenhouse-gases-equivalencies-calculator

<sup>5.</sup> Expected financial savings for the contract duration, depending on test mix and market pricing during this time period.

# **Cyber Security Capability**

Data Loss Prevention

- · State-of-the-art data loss prevention technology to monitor and prevent the disclosure of information
- · Data classification platform for information labeling and handling according to severity of data
- Rights management system to enable persistent data-centric protection



Deployed next generation cyber technologies such as CASB (Cloud Access Security Broker), EDR (Endpoint Detection & Response), ATP (Advance Threat Protection), File Sandboxing, Email Zero-Day Protection, Risk-Based Conditional access to prevent the new-age cyberattacks

Extended
Detection and
Response

Software Security

- · Vulnerability Assessment & Penetration Testing of IT apps and systems including cloud infra
- Periodic secure code and configuration reviews of mission-critical systems





- Security operations center to monitor cyber threats 24x7
- Cyber Crisis Management Plan Readiness, Response & Recovery to achieve the cyber resiliency

Security
Operations
Center

Threat Intelligence

- Threat intel platform to monitor the surface, deep and dark web for credential disclosures, data leaks, frauds, scams, etc
- Proactive detection and mitigation of vulnerabilities of publically exposed systems



# **Experienced Management team**



(Hony.) Brig. Dr. Arvind Lal

Executive Chairman



Ved Prakash Goel

Group Chief Financial Officer



Dr. Om Manchanda
Managing Director



Munender Soperna
Chief Information Officer



Dr. Vandana Lal
Whole-time Director



Jai Prakash Meena
Chief Operating Officer

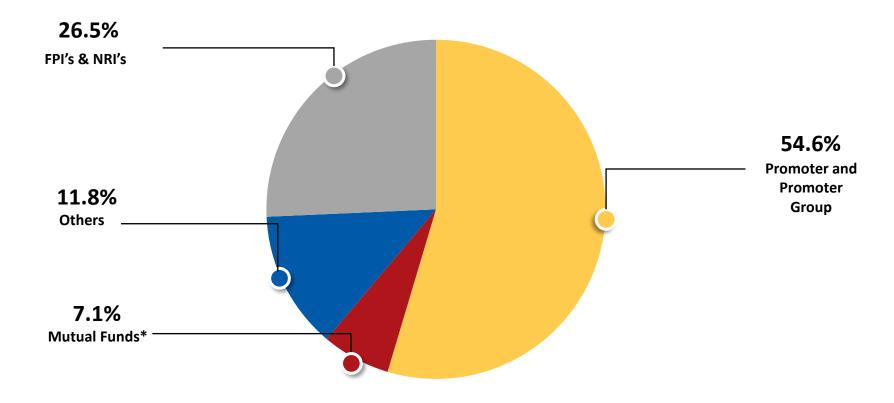


Shankha Banerjee
Chief Executive OfficerDesignate



Manoj Garg
Group Chief Human
Resources Officer

# Shareholding as of 31st March, 2024



# **Key Awards & Recognition**



Top 100 Global Most Loved Workplace 2023



Gold Award

QCI – D. L. Shah Quality

Awards - 2022



Business Standard Star SME of the year 2022



Best Brands Healthcare 2022



GAPIO Excellence in Diagnostics Award 2022



Diagnostic Chain of the Year – West

Awarded by the prestigious Healthcare Awards, from The Economic Times in 2022



CSR Award 2022



ICICI Lombard & CNBC TV18
India Risk Management
Awards 2022 – Healthcare



CFO100 Roll of Honour 2022



Financial Express CFO of the year 2022



FICCI

Dr. Om Manchanda honoured and awarded as 'Healthcare Personality of the Year. 2020' by FICCI



EY Entrepreneur of The Year 2019 – Life Sciences & Healthcare



Data Quest Technology Award 2015 – Excellence in Implementation of Technology

### **VCCIRCLE**

VC Circle Healthcare Summit 2013 – Best Diagnostic Company

#### **COMPUTERWORLD**

Computerworld Honors Laureate Program, 2012



Frost and Sullivan 4th Annual India Healthcare Excellence Award, 'Diagnostic Service Provider Company of the Year 2012'



Franchise India Excellence Award in Hall of Fame Category (2011, 2012)



Franchisor of the Year (Healthcare) - Franchise Plus Awards 2010



Padma Shri – (Hony) Brig. Dr. Arvind Lal (2009)



### **Contact Us**

#### About Dr. Lal PathLabs Limited (DLPL)

Dr. Lal PathLabs Limited is one of India's leading consumer healthcare brand in diagnostic services.

It has an integrated nationwide network, where patients and healthcare providers are offered a broad range of diagnostic and related healthcare tests and services for use in core testing, patient diagnosis and the prevention, monitoring and treatment of disease and other health conditions. The services of DLPL are aimed at individual patients, hospitals and other healthcare providers and corporates. The catalogue of services includes 343 test panels, 3,075 pathology tests and 1,439 radiology and cardiology tests as on March 31, 2024.

As on March 31, 2024, DLPL's has 280 clinical labs (including National Reference Lab at Delhi & Regional Reference Lab at Kolkata, Bangalore & Mumbai), 5,762 Patient Service Centers (PSCs) and 11,619 Pick-up Points (PUPs). In FY23 & FY24, DLPL collected and processed approximately 72 million samples and 78 million samples from 26.9 million and 27.6 million patients, respectively.

Additional information on Dr. Lal PathLabs Limited: Corporate Identification No: L74899DL1995PLC065388

Website: https://www.lalpathlabs.com

For further information please contact:

#### **Ved Goel**

Dr. Lal PathLabs Limited

Tel: +91 124 301 6500 Fax: +91 124 423 4468

E-mail: ved.goel@lalpathlabs.com

# Siddharth Rangnekar / Nishid Solanki CDR India

Tel: +91 22 66451209 / 1221

Fax: +91 22 66451213

Email: siddharth@cdr-india.com / nishid@cdr-india.com