

January 17, 2023

To,
The Manager
Listing Department
BSE Limited,
Phiroze JeeJeeBhoy Towers,
Dalal Street, Mumbai – 400001 (E)
Maharashtra, India
Scrip code: 543426

To,
The Manager
Listing Department
National Stock Exchange of India
Ltd,
Exchange Plaza, 5th Floor, Plot No.
C/1, G Block, Bandra Kurla Complex,
Bandra (East),
Mumbai – 400051
Symbol: METROBRAND

Subject: Presentation of Investor/Analyst Meet.

Dear Sir/Madam,

Please find enclosed Investor presentation, to be used by the Company for Investor/Analyst Meeting scheduled to be held on Wednesday, January 18, 2023, at 3.30 PM IST.

Request you to take the same on record.

Thanking you,

For and on behalf of Metro Brands Limited,

Registered Office:

401, Zillion, 4th Floor,

LBS Marg & CST Road Junction, Kurla (W), Mumbai - 400070. Tel: +91 22 6656 0444

Deepa Sood (Company Secretary & Compliance Officer) Membership No: 16019





METRO BRANDS LIMITED

EARNINGS PRESENTATION – 9M FY23

17th January, 2023

Safe Harbor statement



- The information contained in this Presentation should be considered in the context of the circumstances prevailing at the time and has not been, and will not be, updated to reflect material developments which may occur after the date of the Presentation. The information set out herein may be subject to updating, completion, revision, verification and amendment and such information may change materially. This presentation is based on the economic, regulatory, market and other conditions as in effect on the date hereof. It should be understood that subsequent developments may affect the information contained in this presentation, which neither the Company nor its affiliates, or representatives are under an obligation to update, revise or affirm. You acknowledge and agree that the Company and/or its affiliated companies and/or their respective employees and/or agents have no responsibility or liability (express or implied) whatsoever and howsoever arising (including, without limitation for any claim, proceedings, action, suits, losses, expenses, damages or costs) which may be brought against or suffered by any person as a result of acting in reliance upon the whole or any part of the contents of this Presentation and neither the Company, its affiliated companies nor their respective employees or agents accepts any liability for any error, omission or misstatement, negligent or otherwise, in this Presentation and any liability in respect of the Presentation or any inaccuracy therein or omission therefrom which might otherwise arise is hereby expressly disclaimed.
- Certain statements contained in this Presentation may be statements relating to the Company's beliefs, plans and expectations about the future and other forward looking statements that are based on management's current expectations or beliefs as well as a number of assumptions about the Company's operations and factors beyond the Company's control or third party sources and involve known and unknown risks and uncertainties that could cause actual results to differ materially from those contemplated by the relevant forward looking statements. Forward looking statements contained in this Presentation regarding past trends or activities should not be taken as a representation that such trends or activities will continue in the future. There is no obligation to update or revise any forward-looking statements, whether as a result of new information, future events or otherwise. You should not place undue reliance on forward looking statements, which speak only as of the date of this Presentation.
- Certain data contained in this Presentation was obtained from various external data sources, and neither the Company nor any of its affiliates, advisers or
 representatives has verified this data with independent sources. Accordingly, the Company and its affiliates, advisers and representatives make no representation
 as to the fairness, accuracy, correctness or completeness of that data, and this data involves risks and uncertainties and is subject to change based on various
 factors.
- The information contained in this Presentation is not to be taken as any recommendation made by the Company or any other person to enter into any agreement with regard to any investment. You will be solely responsible for your own assessment of the market and the market position of the Company, and you will conduct your own analysis and be solely responsible for forming your own view of the potential future performance of the business of the Company. This document has not been and will not be reviewed or approved by a regulatory authority in India or by any stock exchange in India. This document and its contents should not be forwarded or transmitted in any manner to any person other than its intended recipient and should not be reproduced in any manner whatsoever.











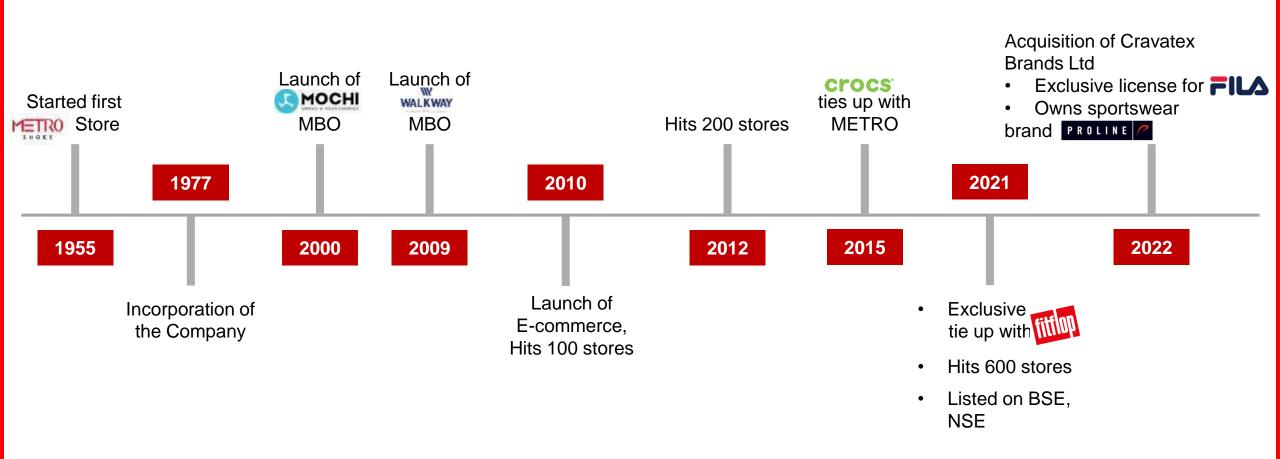


SUSTAINABILITY INITIATIVES & OTHERS



Our Journey





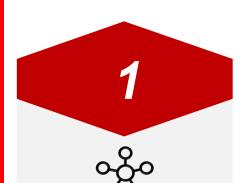
MBL stands tall with a presence across

5 FORMATS | 720 STORES | 30 STATES AND UTs | 164 CITIES*



65+ years of Market Presence





Wide range of brands and products – catering to all occasions across age groups and market segments

- One-stop-shop family retailer catering to the footwear needs of men, women and children for different occasions
- Wide range of brands which allows us to operate across the economy, mid and premium segments

2



One of the largest Indian footwear specialty retailers¹

Pan-India presence through 720 Stores located in 164 cities spread across 30 states and union territories in India (as of Dec'22) 3

Key Enablers



Efficient operating model through deep vendor engagements and Theory of Constraints based supply chain

- Long-standing relationships with vendors
- In the last three Fiscals,
 Company engaged with over
 250 vendors for their products
- Continued engagements with vendors, leads to translating trends into products efficiently

- Strong promoter background with an experienced and entrepreneurial management team
- Chairman Mr Rafique A. Malik has 50+ years of experience in Footwear Retail
- CEO, Mr Nissan Joseph has spent over 5 years at Crocs across key roles. Previously associated with Payless Shoes Pty Ltd, Hickory Brands Inc, Crocs, MAP Active & Planet Sports Inc

5



Asset light business with an efficient operating model leading to sustained profitable growth

- Among the few footwear retailers in India to source all products through outsourcing arrangements¹
- Owing to scale of operations and strong supplier network, Company is able to leverage better margins with our vendors

Source: 1CRISIL

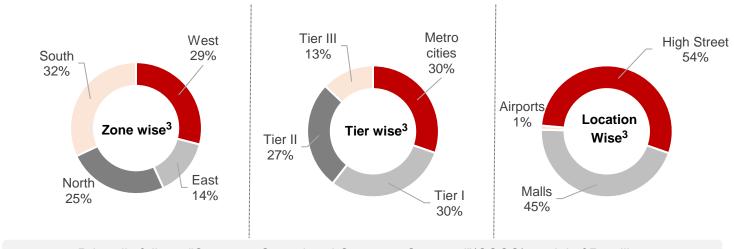
Brief Overview



One Stop Shop for all Footwear Needs

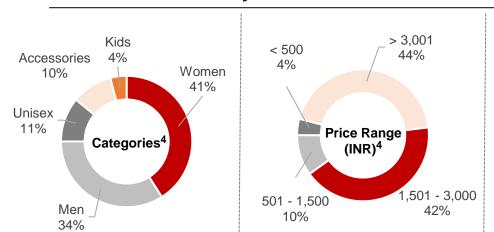
		METRO	Мосні	crocs	WALKWAY	fitflop
	Dec'22 / 9MFY23	(MBO)	(MBO)	(EBO)	(MBO)	(EBO)
Ť	Target Customer	Family	Youth	Premium	Value Format	Premium
II # OUTLETS	No. of. Stores	269 (37%)	190 <i>(</i> 26%)	195 <i>(</i> 27%)	64 (9%)	2 (0%)
	Cities	144	97	87	45	2
<u>=</u>	Price Range (INR) ¹	1,000 – 10,000	1,000 – 10,000	1,500 – 6,000	350 – 3,500	5000- 10,000
(9)	Avg. Realization per Unit (INR) ²	1,600	1,600	1,750 ⁶	700	5,600
<u> </u>	Size (sq.ft)	1,600	1,550	600	1,400	450

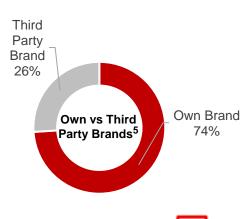
PAN India Presence with 720 Stores I 164 Cities I 30 States and UTs (As of Dec'22)



Primarily follows "Company Owned and Company Operated" (COCO) model of Retailing

Products for entire family with focus on Mid and Premium Segment (9M FY23)





Note: Numbers / Percentages are rounded off; ¹ Price Range refers MRP of the inventory and represents 85% of the total inventory value for the relevant customer segment. ² Average Realization per unit includes accessories. ³ Total Store Split as of Dec22 ⁴ Split of Total Store Product Sales for 9M FY23 on standalone basis ⁵ Split of Total Store Product Sales on stand alone basis for 9M FY23 at MBOs. ⁶ Average realization per unit for Crocs EBO footwear excluding Jibbitz is INR 2,800.











METRO'S STRENGTHS

LEVERS OF GROWTH

SUSTAINABILITY INITIATIVES & OTHERS

APPENDIX:
INDUSTRY OVERVIEW

Q3 FY23 Business Highlights



Best quarter in Company's History - Highest ever quarterly Revenue, EBITDA and PAT!

Standalone				Consolidated	In INR Crore		
	Q3 FY23	Q3 FY22	YOY Growth%		Q3 FY23	Q3 FY22	YOY Growth%
Revenue	577	476	21.3%	Revenue	599	484	23.8%
EBITDA	204	167	21.9%	EBITDA	205	169	21.8%
EBITDA%	35.3%	35.1%		EBITDA%	34.3%	34.9%	
PAT	115	100	14.5%	PAT	113	102	11.2%
PAT%	19.9%	21.0%		PAT%	18.9%	21.0%	

Business Highlights

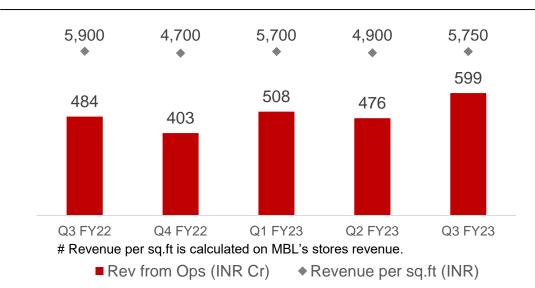
- On December 1, 2022, the Company acquired 100% capital of Cravatex Brands Limited. Consequently, it became a wholly owned subsidiary of the Company from the aforesaid date.
- Store expansion picking pace with net addition of 48 stores across all formats during the quarter. (96 net additions in 9M FY23) highest ever new store openings per quarter till date.
- Highest ever quarterly Ecommerce sales (including omni-channel) of Rs 50 cr. Growth momentum continues as sales grew 57% (Q3 FY23 vs Q3 FY22).

Note: Numbers and decimals rounded off

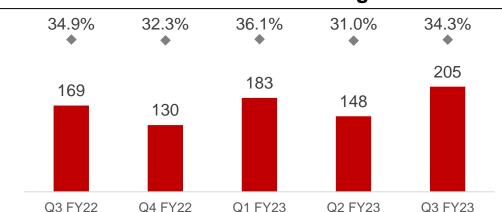
Q3 Business Highlights (Consolidated)





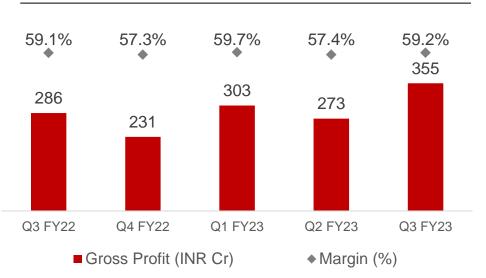


EBITDA and EBITDA Margins

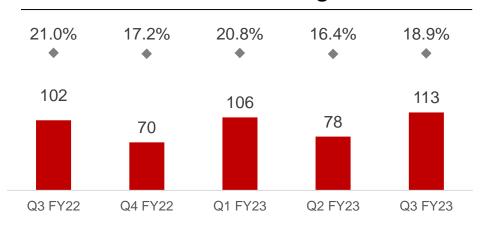


■ EBITDA (INR Cr) ◆ EBITDA Margin (%)

Gross Profit and Gross Margins



PAT and PAT Margins



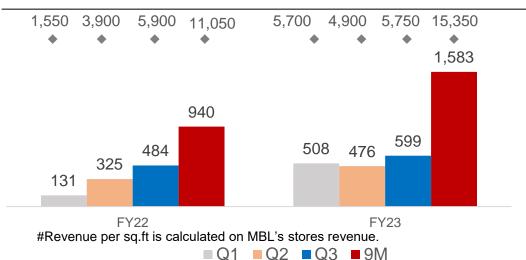
■ PAT (INR Cr) ◆ PAT Margin (%)



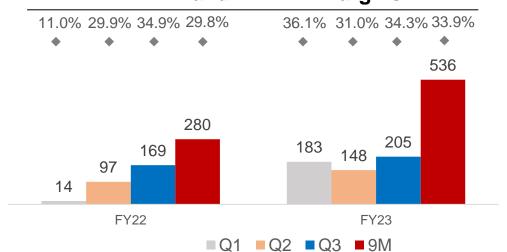
9M Business Highlights (Consolidated)



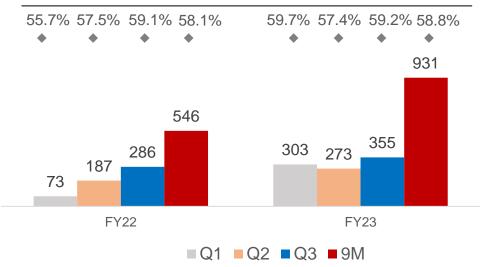




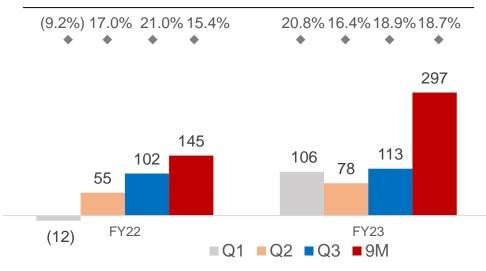
EBITDA and EBITDA Margins



Gross Profit and Gross Margins



PAT and PAT Margins





Key business updates – Metro Brands Ltd



Robust growth in Ecommerce sales continues - pivoting successfully as an omni-channel footwear retailer

- □ Highest ever quarterly & nine months ended December 2022 Ecommerce sales (including omni-channel) of Rs 50 cr and Rs 129 cr respectively.
- ☐ Growth momentum in online sales (including omni-channel sales) continues with 53% growth on YoY basis.

 [9M FY23 v/s 9M FY22].
- □ In 9M FY23, Online sales (including omni-channel sales) contribution is 8.4%. (as compared to 2.5% in FY20, 7.3% in FY21 and 8.4% in FY22). Last 3 years online sales CAGR is 79%.

Update on inflation & inventory trends

- ☐ Inflation peaked few quarters back. We have observed stabilization in raw material price inflation in last quarter.
- Overall inventory in line with upcoming EOSS & new stores openings to avoid any sale loss due to stock outs.

Key business updates – Cravatex Brands Limited



Completed 100% acquisition of Cravatex Brands Limited (CBL)

- ☐ Cravatex Brands holds exclusive long-term license for the Italian sportswear brand FILA & owns the Indian sportwear brand Proline.
- ☐ This acquisition fits the strategic vision of Metro Brands Ltd to expand its presence in the sports and athleisure space in India.
- ☐ MBL will be able to leverage sales across all formats i.e. Exclusive Brand Stores, Multi Brand Stores, Airport Stores, Distribution, Online Marketplaces and Webstores for these brands.

Key highlights of FILA agreement are:

- ☐ Long term license agreement.
- ☐ Entire gamut of FILA product range available (i.e. Footwear, Apparels & Accessories).
- Certain obligations w.r.t payment of minimum License fees and marketing expenses.

Key business updates – Cravatex Brands Limited



Key priorities for next 6 months:

- ☐ Integration with MBL eco-system to leverage on cost & operations synergies.
- ☐ Focus on liquidation of current excess inventory and improving cash conversion cycle
- □ Evaluate means to improve sales through-put at all existing sale channels (i.e. EBO's / LFS etc).

Results of Cravatex Brands Ltd incorporated with MBL financials w e.f 1st December 2022

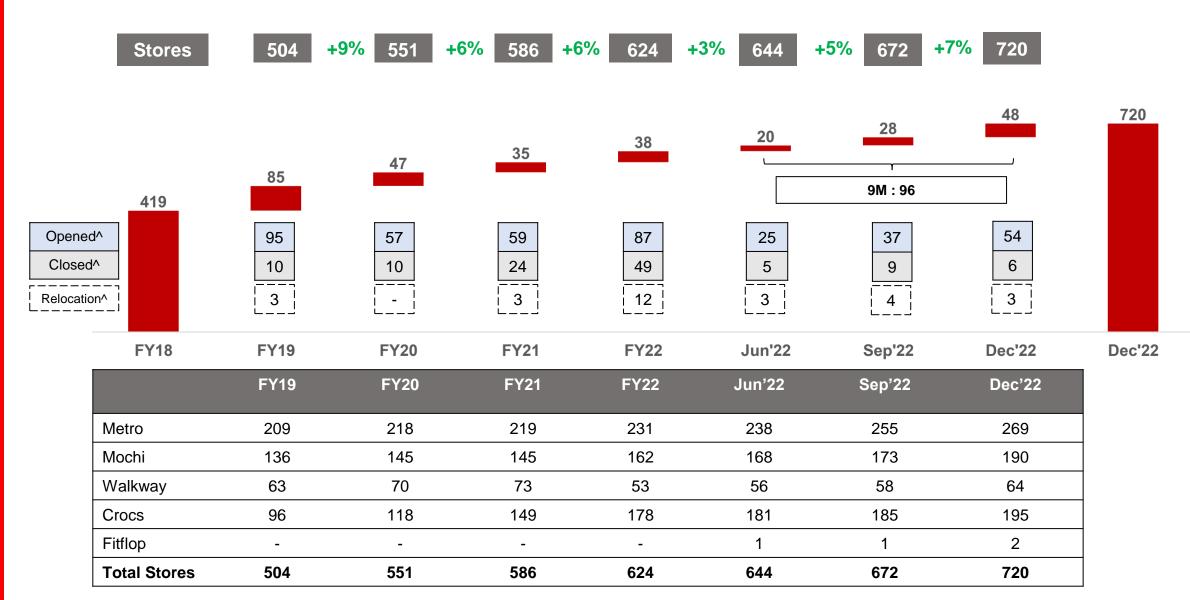
Q3 FY23 In INR Crore

	MBL Consolidated	Cravatex	MBL Consol excluding Cravatex	
Revenue from operations	599	9	590	
Other Income	15	0	14	
Total Income	613	9	604	
Gross Profit	355	4	350	
Gross Profit margin	59.2%	46.9%	59.4%	
EBITDA	205	(2)	207	
EBITDA margin	34.3%	-18.6%	35.1%	
PAT	113	(4)	117	
PAT margin	18.9%	-44.4%	19.9%	

- □ CBL has 25 FILA EBO stores across various formats (COCO, COFO, FOFO)
- We will be closely evaluating the stores performance over the next 6-12 months.

Year wise Store additions





Profit & Loss Statement (Standalone)



In INR Crore


Q3 FY23	Q2 FY23	Q3 FY22	9M FY23	9M FY22	FY22
577	463	476	1,538	917	1,312
15	12	12	36	45	58
592	475	488	1,573	962	1,371
275	286	244	818	482	684
(42)	(89)	(51)	(190)	(101)	(134)
46	41	32	125	82	116
17	15	12	45	36	50
49	41	34	129	99	134
94	83	84	256	179	244
153	99	133	389	185	278
39	25	32	98	45	70
115	74	100	292	140	208
0	0	(1)	(1)	0	1
115	74	99	291	140	208
	577 15 592 275 (42) 46 17 49 94 153 39	577 463 15 12 592 475 275 286 (42) (89) 46 41 17 15 49 41 94 83 153 99 39 25 115 74 0 0	577 463 476 15 12 12 592 475 488 275 286 244 (42) (89) (51) 46 41 32 17 15 12 49 41 34 94 83 84 153 99 133 39 25 32 115 74 100 0 0 (1)	577 463 476 1,538 15 12 12 36 592 475 488 1,573 275 286 244 818 (42) (89) (51) (190) 46 41 32 125 17 15 12 45 49 41 34 129 94 83 84 256 153 99 133 389 39 25 32 98 115 74 100 292 0 0 (1) (1)	577 463 476 1,538 917 15 12 12 36 45 592 475 488 1,573 962 275 286 244 818 482 (42) (89) (51) (190) (101) 46 41 32 125 82 17 15 12 45 36 49 41 34 129 99 94 83 84 256 179 153 99 133 389 185 39 25 32 98 45 115 74 100 292 140 0 0 (1) (1) 0

Profit & Loss Statement (Consolidated)



In INR Crore

Particulars	Q3 FY23	Q2 FY23	Q3 FY22	9M FY23	9M FY22	FY22
Revenue from Operations	599	476	484	1,583	940	1,343
Other Income	15	12	12	36	45	59
Total Income	613	488	496	1,619	985	1,402
EXPENSES						
Purchases of stock-in-trade	288	295	250	846	495	700
Changes in inventories of stock in trade	(44)	(92)	(52)	(194)	(101)	(134)
Employee Benefits Expense	50	43	33	132	86	121
Finance costs	17	15	12	46	36	50
Depreciation and amortisation expenses	50	41	34	131	100	134
Other expenses	100	83	85	264	181	247
Profit before tax for the period/year	152	103	133	395	189	283
Net Tax Expense	39	25	32	99	45	70
Share of (loss)/ profit of a Joint Venture	0	0	1	1	1	1
Profit after tax for the period/year	113	78	102	297	145	214
Other comprehensive income	0	0	(1)	(1)	0	0
Total comprehensive income for the period/year	113	78	101	296	144	215













SUSTAINABILITY INITIATIVES & OTHERS



Our Key Strengths



One of India's largest pan India footwear retailers¹ with a brand appeal among aspirational consumer segments



Pivoting from primarily "Offline" to an "Omni-channel" enabled footwear & accessories retailer



Wide range of brands and products catering to all occasions across age groups and market segments resulting in strong customer loyalty



Asset light business with an efficient operating model leading to sustained profitable growth



Efficient operating model through deep vendor engagements and TOC (Theory of Constraints) based supply chain



6 Platform of choice for third party brands looking to expand in India



Strong promoter background and an experienced and entrepreneurial management team with a proven track record



8 Strong track record of growth, profitability and financial discipline





000C

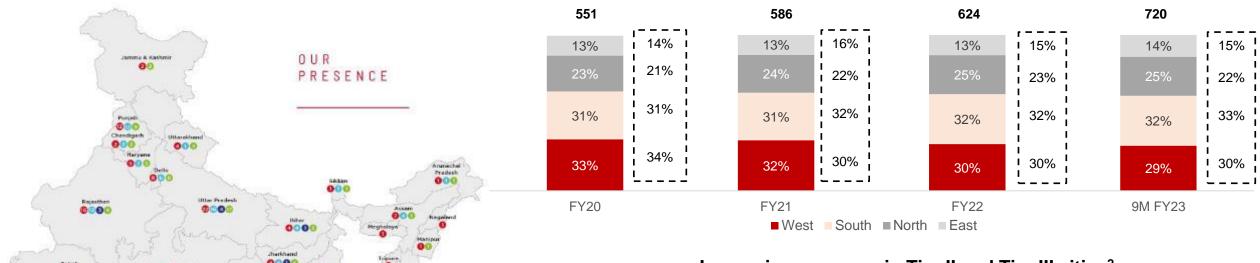
01010

One of India's largest pan India footwear retailers¹ with a brand appeal among aspirational consumer segments

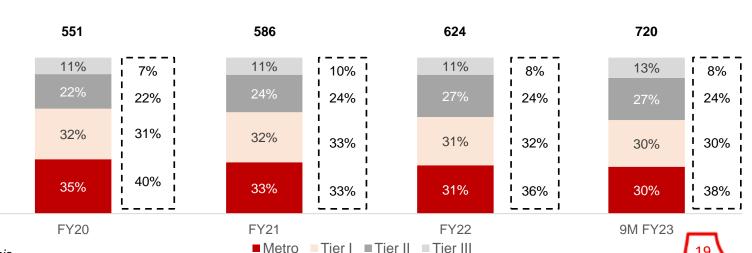




...with diversified presence across regions²



Increasing presence in Tier II and Tier III cities²



Note: Map is not to scale; Decimals rounded off; Above figures are on standalone basis ¹CRISIL Research; ²Figures represent store count as of December 31, 2022

Store Count as of

December 31, 2022

Mumber at METRO stores

Number of MOCHIstores

Number of WALK WAY stores

269

190

64

195 2

denotes % share in Total Store Product Sales

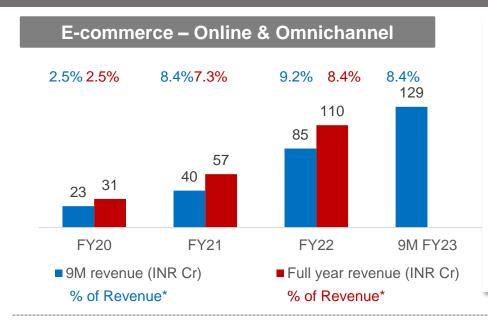
6000

Pivoting from primarily "Offline" to an "Omni-channel" enabled footwear and accessories retailer

Shop from Store



"Highest number of Instagram Followers among key footwear



- Majority of online business comes through leading e-commerce marketplaces (Present on 6 Major E-commerce marketplaces)
- Manage three own brand websites (www.metroshoes.com, www.mochishoes.com and www.walkwayshoes.com) and one exclusive brand www.fitflop.in
- Marketing through Social Media platforms
- Company owns and operates its e-commerce operations; Investment in E-commerce specific warehouse management system which integrates store network with its online platform

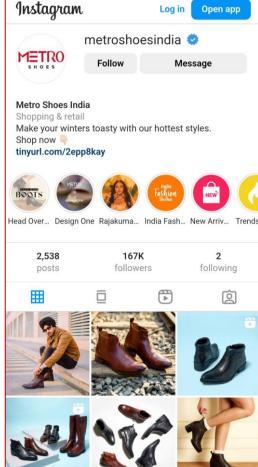
Online

Omni Channel Experience"

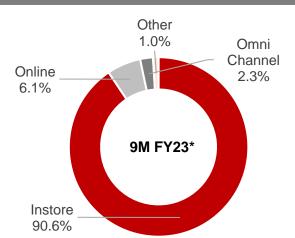
In store

METRO





Revenue Breakup - Instore & E-commerce



Customer engagement through home – visits and instant messaging channels such as Whatsapp

Note: Numbers and percentages rounded off; Revenue is net of returns and discounts



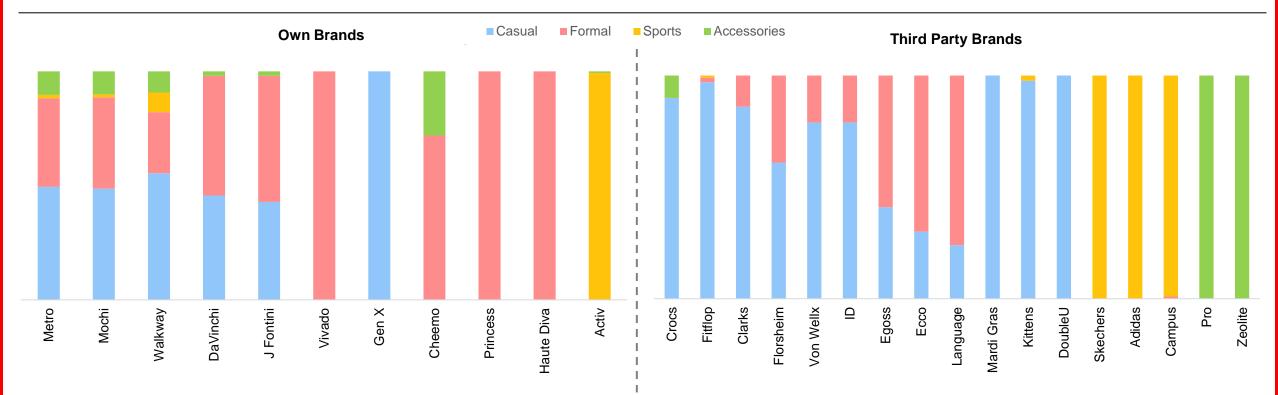
^{*} As a % of Standalone Revenue from Operations



Wide range of brands and products catering to all occasions across age groups and market segments resulting in strong customer loyalty (1/3)



Product presence across multiple categories through Own and Third party brands



Product Presence across various Product Categories

	Footwear		Accessories							
Men	Women	Kids	Bags	Clutches	Wallets	Foot care	Belt	Shoe care		
✓	✓	✓	✓	✓	✓	✓	✓	✓		

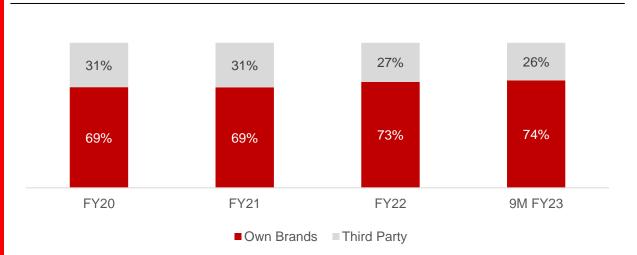




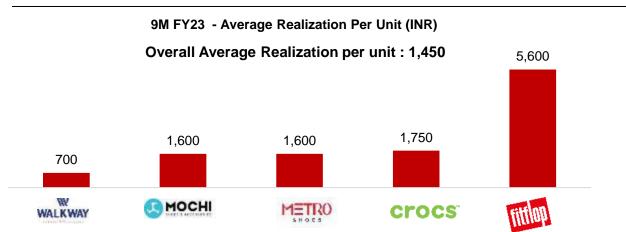
Wide range of brands and products catering to all occasions across age groups and market segments resulting in strong customer loyalty (2/3)



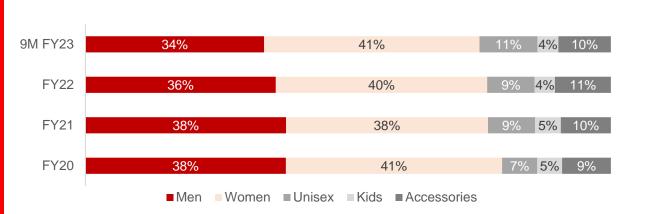
Own Brands contribute ~ 70-75% of total store product sales at MBOs



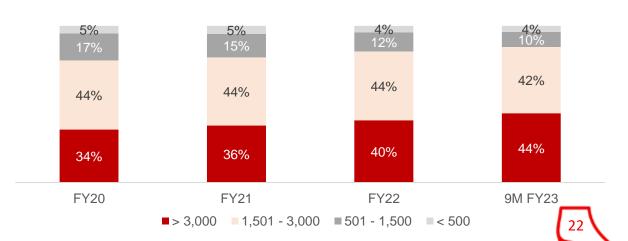
Targeting Mid and Premium Segment through 5 different Brand Outlets



One Stop Shop for all the family members¹



Product Pricing wise Sales Mix¹



1% of Total Store Product Sales

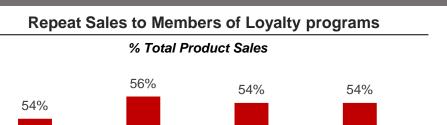
Note: Numbers and decimal rounded off. Above figures are on standalone basis

3

FY20

Wide range of brands and products catering to all occasions across age groups and market segments resulting in strong customer loyalty (3/3)





FY22

9M FY23



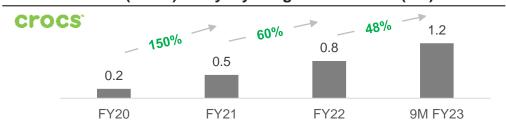
FY21



My Mochi (2011*) - Loyalty Program Members (Mn)



Crocs (2020*) - Loyalty Program Members (Mn)



- Loyalty programs have been digitized and thus provide insights into Customer Preference and Trends which help in procurement of right product mix
- 2 Loyalty program data leads to targeted and relevant campaigns to improve customer engagement and experiences

Club Metro and My Mochi Loyalty Program Details



Valid for a period of one year from the data of purchase unless specified otherwise

Flat, Single level membership programs

4% of net bill value in the form of loyalty points (one point equals Re. 1)

Highest loyalty points credit for customers among the key Indian footwear players (Source : CRISIL Research)

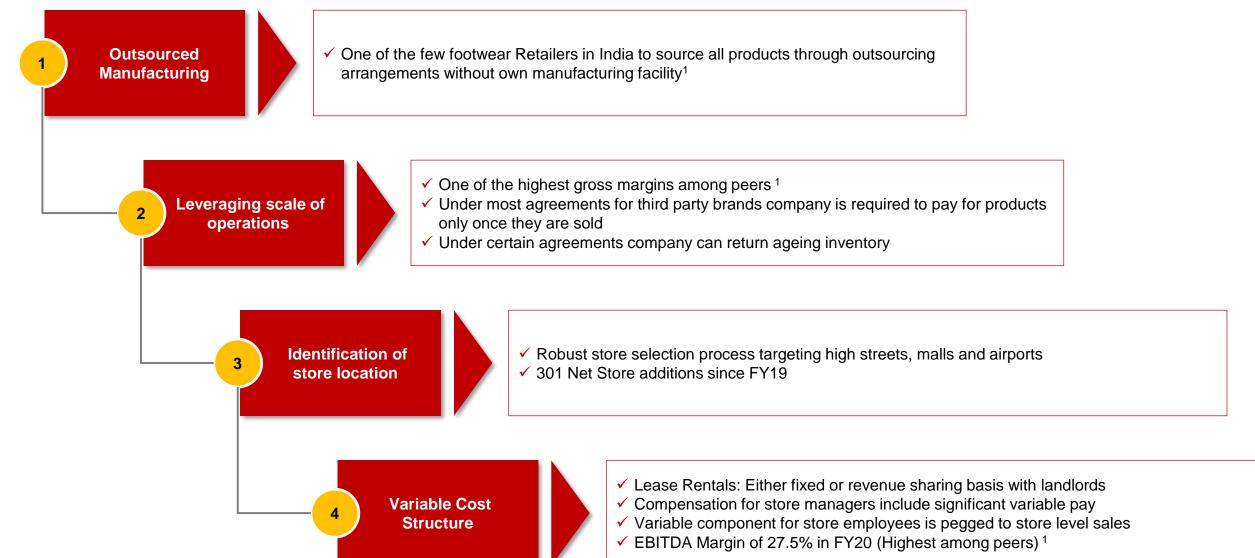
Can be redeemed across any store of the respective brand



4

Asset light business with an efficient operating model leading to sustained profitable growth





¹ Source : CRISIL Research

Note: Numbers and decimals rounded off



Efficient operating model through deep vendor engagements and TOC based supply chain

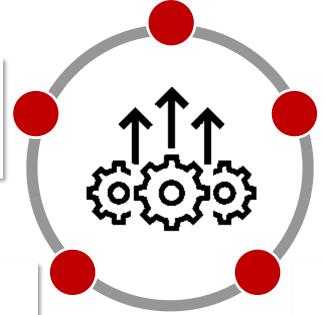


Long Standing Relationships with Vendors

- 250+ vendors dealt with over last 3 fiscal years
- 20+ years of relationship with certain vendors

Demand Driven Lean Inventory Norms

- Optimum capital employed
- Minimize stale stock (Reducing Discounted Sales)
- Improving gross margins



New Designs and Styles

Vendor engagement through merchandising and design team leading to new products

Focus on Product Assortment

Theory of Constraints (TOC) method for supply chain offering greater predictability of products in demand and reducing stock outs

Pull Model for Product availability

Product replacement led by a demand driven inventory replenishment model



Platform of choice for third party brands looking to expand in India



Why brands prefer Metro platform

MARKET POSITION

 Long track record of successfully incubating and scaling up various retail brands

STORE ECONOMICS

 Healthy store economics by optimizing operational cost

OMNI CHANNEL PRESENCE

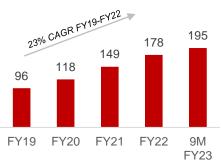
Presence across EBO/MBOs, and e-com platforms

WIDE REACH

- PAN India Presence
- Servicing customers of different ethnicities and markets

Successful brand partnership





- Metro entered into an agreement with Crocs in Apr 2015, as amended by way of an addendum agreement entered in Jul 2017

 The Company has First right of refusal to opening a retail store / kiosk or outlet in India, as may be proposed by Crocs

 The Company has rights to Sell Crocs products in India at stores and Kiosks as approved by Crocs
- Operates EBOs under an 18 year agreement, post first 3 years the agreement provides for automatic renewal for 5 successive periods of 3 years each
- Permitted to use trademarks and other intellectual property under the Crocs brand for the limited purpose of retailing Crocs Products in India



- Based out of United Kingdom Fitflop is known for its premium–super-comfortable flip-flops & footwear range offering shoes for all-day wearing, using a combination of biomechanics, comfort and fashion
- Metro entered into a long-term exclusive agreement with Fitflop in January 2022 and first store opened in April 2022.

 With this agreement, Metro Brands gets exclusive rights for sale and distribution across all formats including, Exclusive Brand Stores, Multi Brand Stores, Airport Stores, Distribution, Online Marketplaces and Webstore in India.

Board of Directors¹





ARUNA BHAGWAN ADVANI, Independent Director

- Holds bachelor's degree in science from University of Sussex
- Previously served as executive chairman of Ador Welding Ltd.



ARVIND KUMAR SINGHAL, Independent Director

- Holds Bachelor of Engineering degree from IIT-Roorkee, and an MBA from University of California, Los Angeles, USA
- Presently serving as the Managing Director of Technopak Advisors Pvt. Ltd.



MANOJ KUMAR MAHESHWARI, Independent Director

- ❖ Holds bachelor's degree in science
- ❖ He is the Chairman and Director of Maheshwari Investors Pvt. Ltd. and serves on the Boards of Mahindra CIE Automotive Ltd, R.J Investment Private Ltd. and RPG Life Sciences Ltd.



IQBAL HASANALLY DOSSANI, Whole Time Director

- Holds bachelor's degree in commerce, in Financial Accounting and Auditing
- Previously associated with M/S Workforce Media Network and Schefata Pharmaceutical & Development Laboratories.



SRIKANTH VELAMAKANNI, Independent Director

- Holds bachelor's degree in electrical engineering from IIT Delhi and PGDM from IIM Ahmedabad
- Is a whole time director and member of Fractal Analytics Pvt. Ltd



UTPAL HEMENDRA SHETH, *Non-Executive Director (Nominee)*

- He is a Cost Accountant and Chartered Financial Analyst from ICFAI, Hyderabad and holds bachelor's degree in commerce
- Is currently serving as the CEO of Rare Enterprises



VIKAS VIJAYKUMAR KHEMANI, Independent Director

- ❖ Fellow Member of ICAI, a CFA Charter Holder and member of ICSI.
- Currently serves on the Boards of Carnelian Asset Advisors Pvt Ltd, BSAS Infotech Ltd, Tibbs Foods Pvt. Ltd., Course5 Intelligence Limited and Zicom SaaS Private Limited.



Strong promoter background and an experienced and entrepreneurial management team with a proven track record







- Over 50 years of experience in the field of footwear retail
- Holds a bachelor's degree in commerce and has attended the Owner/President Management Program at the Harvard Graduate School of Business
- He has been associated with the Company since Jan 12, 1977



FARAH MALIK BHANJI, Managing Director

- Over 20 years of experience in the field of footwear retail
- Holds bachelor's degrees in Arts and BBA from University of Texas at Austin
- Attended the Owner / President program at the Harvard Graduate School of Business
- She has been associated with the Company since Dec 05, 2000



ALISHA RAFIQUE MALIK,
President – E-commerce and CRM

- Holds a bachelor's degree in Arts (Finance) from University of Northumbria conducted at Welingkar Institute of Management Development and Research
- She has been associated with the Company since Jul 01, 2009



NISSAN JOSEPH, Chief Executive Officer

- Holds master's degree in Business Administration
- Previously associated with Payless Shoes Pty Ltd, Hickory Brands Inc, Crocs, MAP Active & Planet Sports Inc



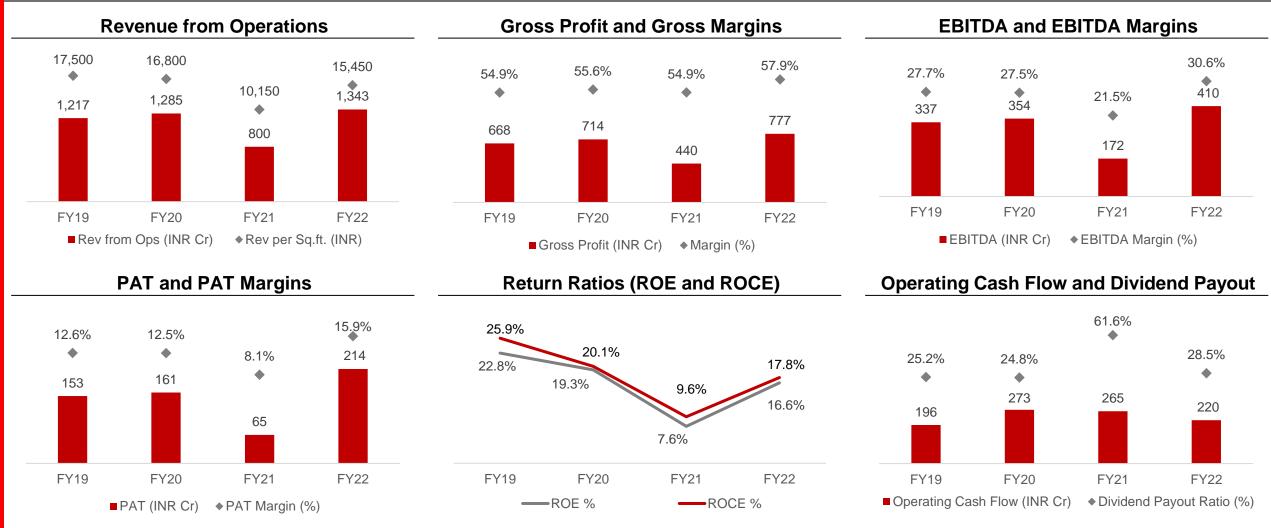
KAUSHAL KHODIDAS PAREKH, Chief Financial Officer

- Holds bachelor's of commerce degree in Financial Accounting and Auditing (Special) and is a qualified Chartered Accountant & Company Secretary.
- Previously associated with Ernst & Young, PwC & N. M. Raiji & Co.



Strong track record of growth, profitability and financial discipline





The Company has been declaring and paying dividend to shareholders consistently since 2000

Note: Numbers are rounded off; Figures are post IND AS 116; ROE is calculated as profit after tax for the year divided by total equity; ROCE is calculated as EBIT divided by Capital Employed (Total Assets less current liabilities); Gross Margin is calculated as revenue from operations less purchases, changes in inventories of stock-in-trade















SUSTAINABILITY INITIATIVES & OTHERS

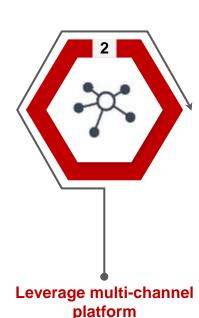


Key Strategies






Target to open 260 stores under various formats by end of FY25



Build on successful expansion of Crocs / Fitflop and leverage the platform to evaluate similar opportunities




Leverage existing
capabilities to increase
E-commerce operations
Expand Revenue
Generating Channels and
become a digitally relevant
brand

Expansion



Expand Portfolio of Accessories and others

Growth in allied businesses like accessories, shoe care & foot care



Evaluation basis targeted returns, operational scale and diversification criteria

To Summarize....



SOURCING & VENDOR RELATIONS

WIDE RANGE OF PRODUCTS

+

PAN INDIA PRESENCE

BRAND VINTAGE

metro BRANDS

PREFERRED PARTNER FOR THIRD PARTY BRANDS

ALLIED PRODUCTS (Accessories, Foot care, Shoe care, etc.)



ASSET LIGHT BUSINESS MODEL

MULTI-CHANNEL RETAIL PLATFORM





















Sustainability Initiatives (1/7)



Health & Well-being







- Partnered with The Social Lab (TSL) and launched project "Ek Kadam Aage" to empower 150 Mumbai Railway Station based Shoe Shiners covering the aspects of their livelihood, healthcare and financial literacy trainings
- ☐ Through Focus Humanitarian Assistance India, we helped in providing medical treatment to 82 needy people
- □ Contributed towards Capex for building a Head and Neck Cancer Hospital in Mumbai through Cancare Trust.
- □ Supported in treatment costs of economically weaker section people through Prince Aly Khan Hospital.



Sustainability Initiatives (2/7)



Environment

Sustainable Footwear and Packaging



 Launched vegan friendly footwear range – Tie-Dye Collection, made with modern, comfortable animal-free materials.



- Nature Pro Collection: 11 PET bottles recycled to get 1 pair of shoes.
- Merino Wool Collection: Biodegradable, vegan.



- Our packaging boxes use filler paper made of recycled & bio-degradable paper pulp
- Boxes with no additive of fresh wood or metal like Zinc & Lead



Sustainability Initiatives (3/7)



Environment

Solar rooftops at our warehouses

Solar rooftops installed at both of our warehouses with a combined capacity of 240 KW. The solar rooftops generated 221 MWh of power.









Distributed more than 18,000 footwear pairs to the less fortunate rural school children of Maharashtra, Gujarat, Odisha and Telangana



Sustainability Initiatives (4/7)



Environment

Recycling of discarded footwear





It is our long term goal to "recycle a pair for every pair we sell".

- Through The Shakti Plastic Industries, we completed a pilot project for collection, sorting, transportation, processing (recycling & Pyrolysis) and co-processing of 300 tons (7.49 lac footwear pairs) of old, discarded, footwear ODF in an eco-friendly manner.
- Through Swachh Sustainable Solutions Pvt. Ltd. (ReCircle), we are proposing to run a pilot project to Collect, Pre-Process, Warehouse, Transport & then Recycle and Co-Process 100 tons of old discarded footwear in an eco-friendly manner
- Through Aasra Welfare Association AWA, we are running a project by creating a value chain including eco-friendly disposal of 300 tons of old, discarded footwear through different stakeholders' and upliftment of Safai Sathi's

Sustainability Initiatives (5/7)



Education





Through Project Nanhi Kali, we contributed towards providing access to **quality education to 500 underprivileged girls** from Bharuch, Gujarat and helped them complete schooling with dignity.

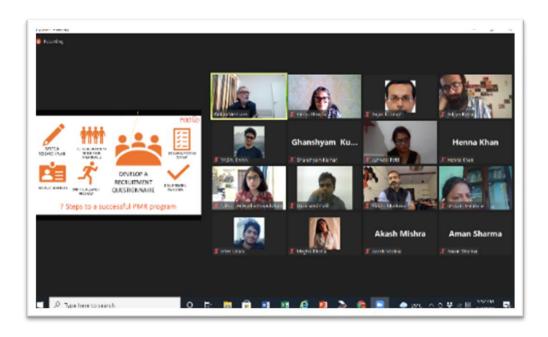
Sustainability Initiatives (6/7)



Education



Sponsored 230 underserved adolescents to develop leadership skills in them through football, with a focus on breaking gender stereotypes, gender mainstreaming and equipping these children with life skills to be problem solvers and role models.



Through UnLtd India, we supported 32 Social Entrepreneurs to grow in their leadership skills through incubation support, immersive residential workshops, capacity building and increasing the network of their supporters.

Sustainability Initiatives (7/7)



Education



Through Fidai Girls Educational Institute, we **supported 72 children** of under privileged families of Maharashtra and Gujarat region by providing them an environment to excel in their academic life.



Supported as a co-funder in Mission Vriddhi, a project designed by Mantra to transform learning, teaching and leading school improvement in Bihar.

☐ We are supporting more than 200 trainees (unemployed youth) by providing them practical exposure through on-the-job training at Metro Brands Ltd, thus enhancing their skills and making them employable.



Awards & Recognition – (1/2)





Forbes India Leadership Awards 2022

Farah Malik Bhanji and Alisha Malik won the GenNext Entrepreneur award for a successful expansion and listing at the markets in 2021.



MAPIC India Retail Awards

Most Admired Retailer of the year

Footwear Category, 2022



IMAGE Retail Awards

Most Admired Retailer - Footwear, 2022



India Retail Champions Award, Retailers Association of India

Footwear category,2022



IMAGE Fashion Awards

India's Most Admired Retailer, 2022



Economic Times Awards

Iconic Brands of India Award, 2022



Awards & Recognition – (2/2)





Image Business Of Fashion

Fashion Brand Icon - Nissan Joseph, CEO



MYNTRA - Tech Threads Award

Best Women's Footwear Brand, 2022



PETA India - Vegan Fashion Awards

Best Vegan Shoe Line



Recognition: Leadership

Nissan Joseph , CEO featured in Entrepreneur Magazine

Most Daring CEO



DMA Asia Sparkies Awards

Best Conversion Campaign – SEO



Technology Excellence Awards

Best Use Of Cloud Services – Ecommerce,

2022



















Industry Overview (1/2)

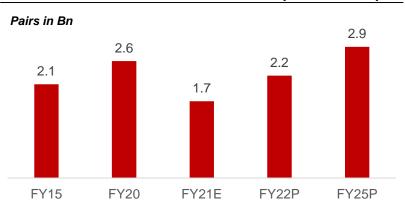


Low per capita footwear consumption in India as compared to other countries

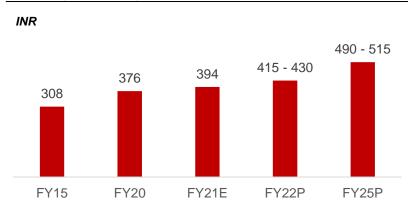
Per Capita Consumption of Footwear (2019) 8.1 6.4 6.2 6.2 5.8 4.3 4.0 3.3 3.2 1.9 USA UK France Germany Brazil China World Pakistan India Japan Indonesia

Figures represent pairs of footwear

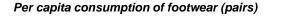
Indian Footwear Market Size (in Volume)

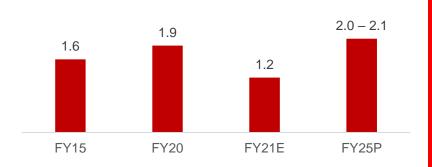


Avg. Selling Price for Footwear in India

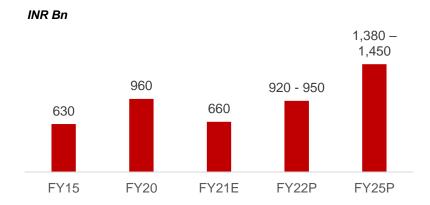


Per Capita footwear consumption India





Indian Footwear Consumption in Value



Source : CRISIL Research

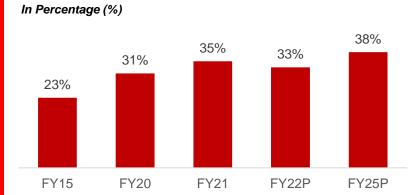
Note: Numbers and decimals rounded off



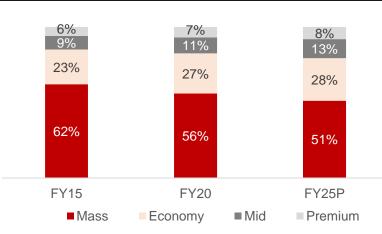
Industry Overview (2/2)



Organized Retail Penetration - Footwear

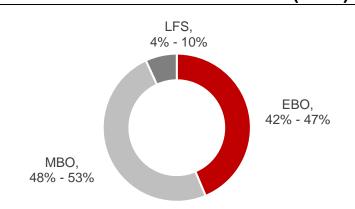


Segment wise market composition



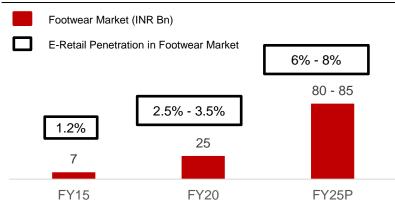
Note: % Share in Total Footwear Industry

Share of various Retail Formats (FY21)

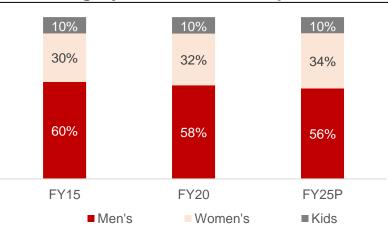


Note: Broad split of traditional offline formats for organized footwear industry

E-Retail Market in India

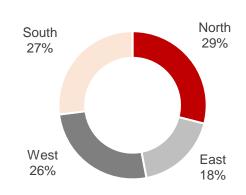


Category wise market composition

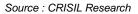


Note: % Share in Total Footwear Industry

Region wise market composition (FY20)



Note: Breakup of Footwear Market in India

















THANK YOU