

Regd. Office:

1, Golf Avenue, Adjoining KGA Golf Course,
HAL Airport Road, Kodihalli, Bangalore - 560 008, India.
T +91 80 41783000, F: +91 80 252 03366
www.royalorchidhotels.com
CIN: L55101KA1986PLC007392

email: investors@royalorchidshotels.com

Date: September 02, 2023

To,
The Manager,
Department of Corporate Services, **Bombay Stock Exchange Limited**Floor 25, P. J. Towers,
Dalal Street,
Mumbai – 400 001

BSE Scrip Code: 532699

To,

The Manager,

Department of Corporate Services,

National Stock Exchange of India Limited Exchange Plaza, Plot no. C/1, G Block

Bandra Kurla Complex, Bandra (E)

Mumbai - 400 051

NSE Scrip Symbol: ROHLTD

Dear Sir/Madam,

Subject: Submission of Annual Report for Financial Year 2022 - 2023

Pursuant to Regulation 34(1) of SEBI (Listing Obligations & Disclosure Requirements) Regulations, 2015, we are enclosing herewith Annual Report of the Company for Financial Year 2022 - 23 along with the notice of 37th Annual General Meeting of the Company being sent to the members through electronic mode.

The Annual Report including Notice is also uploaded on the Company's website and can be accessed at www.royalorchidhotels.com.

Please take the above intimation on record and kindly acknowledge.

Thanking you,

Yours Sincerely,

For Royal Orchid Hotels Limited

Ranabir Sanyal Company Secretary & Compliance Officer FCS – 7814

Encl: As above





ANNUAL REPORT
2022 - 23

www.royalorchidhotels.com

Dear Shareholders,

It's my honor and pleasure to congratulate all members of the Royal Orchid & Regenta Hotels (RORH) Group as we complete 23 Glorious Years of existence. After graduating from IIM Ahmedabad, I decided to start the first hotel of the Group in a city that was to become the IT capital of the country. There was eagerness to chart my own journey, and though my father had the famous Baljee's restaurant in Shimla, starting a new Hotel, far away from my hometown Shimla, required a different template. I am sure many of our young brigade of talent, who recently joined us, feel the same adrenaline rush. I would urge you all to enjoy every moment of it.

Today, we are at the cusp of joining the list of some of the India's best hospitality companies by becoming a 100-hotel company soon. We are presently managing 5600+ rooms, villas and suites, with services designed to win hearts and loyalty. We have grown to become the preferred choice for international conferences and summits, business meetings, weddings, grand functions, as well as small parties. Visitors of any drive - leisure travellers, corporate guests, wedding planners or those looking for blended experiences - all rely on the Royal Orchid & Regenta Hotels brand to roll out exemplary services. All of this should make our hearts swell with pride and I thank and congratulate each member of the RORH Group for their contribution in achieving this fascinating feat.

Remarkable success is achieved when we all work together as micro-entrepreneurs, responding with stragility to circumstances. It is for this reason that I'm happy to inform you that we have delivered industry-leading profitable growth in Q4FY23 with a total income of Rs 48.67 crore compared to Rs 26.57 crore in the corresponding quarter of the previous fiscal thereby nearly doubling sequential growth. For the year ending March 2023, we reported total consolidated income of Rs 279.69 crore compared to Rs 155.93 crore for the previous fiscal. Similarly, EBIDTA for FY2023 stood at Rs 98.03 crore compared to Rs 40.35 crore for FY2022. We are proud of our remarkable progress on strategic expansion of our portfolio as we added 17 properties during the financial year. We opened properties in multiple cities including Manali, Shimla, Vadodara, Varanasi, Dharamsala, Bengaluru, Jhansi, Amritsar, Goa and Greater Noida, positioning us well as we continue our growth journey.

In the upcoming fiscal year 2023-24, we have an ambitious plan to inaugurate 20+ hotels, marking a significant milestone of overseeing 100 hotels by December 2023. Our expansion includes a diverse range of destinations, both on a national and international scale. Locations such as Gangtok, Pushkar, MacLeod Ganj, Gulbarga, Nellore, Coorg, Solapur, Gir, Nanded, and even Nepal are among the exciting additions to our portfolio.

Hospitality is intimately connected with India's brand journey, and that's been my inspiration for growth. I love my country and I am here to make a lasting impact. Monetary rewards usually follow such determination.

In any journey, we must learn to embrace the challenges, and let me say, many have come our way! The biggest challenge we all faced in recent times, was the pandemic. But the momentous change further validated our vision, strategy and capabilities. We scaled that peak too. Our strategy of accelerating innovation and digitisation to reengage in a contactless world has helped us sustain our growth momentum while staying ahead of market trends. Digital has become core to the new business model; immersive experiences are as important to today's version of hospitality. People come to relax and unwind, not to be bothered about sundry details that we work on, behind the scenes.

As we move forward, numerous milestones await our achievement, propelled by the rapid pace of change. Emerging technologies are rapidly gaining momentum, and as a corporate brand, we have

proactively embraced the Metaverse, AI, and ML to maintain a competitive edge. However, the essence of victory lies in collective progress. Let us always adhere to the three R's: Real, Relevance, and Revenue Generation. The spotlight now falls on Sustainability and Diversity &ESG. We must be conscientious about waste and innovate ways to curtail water and energy consumption. The unpredictable weather shifts due to global warming directly impact our industry. Hence, we must ensure that all our hotels are attuned to climate changes and remain environmentally sensitive.

In this pursuit, hospitality remains pivotal. It accounts for a significant slice of our nation's GDP, contributing to both growth and positive impact. Remember, success stems from action, not mere wishes.

Finally, to all members of the Group, I would like to say, there is no magic wand for success: you need a "bias for action" and contribute towards success, as has been the drive all the time. I wholeheartedly thank all our stakeholders and shareholders for believing in us and their continued support.

Chander K Baljee

Chairman & Managing Director Royal Orchid & Regenta Hotels

Board of Directors



Chander K. Baljee
Chairman & Managing Director



Bhaskar Pramanik Independent Director



Ashutosh Chandra Independent Director



Leena S Pirgal Independent Director



Sunil Sikka Non-Executive Director



Keshav Baljee Non-Executive Director

Management Team



Amit Jaiswal
Chief Financial Officer
E: cfo@royalorchidhotels.com



Perkin Rocha
Sr. Vice President - Operations (North)
E: perkin@royalorchidhotels.com



Vijay Krishnan Vazhvelil Vice President - Operations (South) E: vijaykrishnan@royalorchidhotels.com



Tarun Kumar Maity

AVP - Operations (East)

E: avp.east@royalorchidhotels.com



Sandeep Rajput

AVP - Sales North

E: srajput@royalorchidhotels.com



ASMa Begum

AVP - Service Excellence

E: asma@royalorchidhotels.com



Sundeep Shenava AVP - Human Resources E: sundeep@royalorchidhotels.com



Chidambaram Pillai

AVP - Engineering

E: chidambaram@royalorchidhotels.com



Shailendra Ahire Corporate IT Head E: shailendra@royalorchidhotels.com



Philip Logan
Chief Operating Officer
E: philip@royalorchidhotels.com



Vikas Passi Vice President - Operations (West) E: vikaspassi@royalorchidhotels.com



Shiwam Verma Vice President - Operations (Goa) E: shiwam@royalorchidhotels.com



Utkarsh Faujdar
Vice President - International
E: utkarsh@royalorchidhotels.com



Rajesh Kattakam

AVP - Sales South

E: rajesh@royalorchidhotels.com



Ranabir Sanyal
Company Secretary & Compliance Officer
E: cosec@royalorchidhotels.com



Koteswar Rao


AVP - Human Resources

E: koteswar@royalorchidhotels.com



Jitender Kapur
AVP - Engineering
E: jitender@royalorchidhotels.com

Milestones





Regenta Central Antarim, Ahmedabad

A much sought-after destination among travelers and entrepreneurs, Ahmedabad attracts people for both luxury and business. Regenta Central Antarim is strategically located along the city's CG Road, Navarangapura, in the vicinity of major industrial centers.

With four categories, the hotel offers comfortable living spaces with a mix of contemporary interiors and traditional wall art. There are three dining outlets at the hotel specializing in oriental cuisine, world cuisine and fresh offerings from the bakery. It also has numerous banqueting options to host MICE events, weddings and other social gatherings.



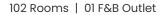
72 Rooms | 03 F&B Outlets



Regenta Inn Ranip, Ahmedabad

Regenta Inn Ranip, Ahmedabad is a business hotel adjoining the Arved Transcube Mall. Our hotel is located close to both the airport and the railway station, making it an ideal base for leisure and business travelers.

Our 102 rooms are beautifully appointed and are a blend of elegant and contemporary design. Our hotel offers extensive conference and banqueting facilities, which make it an ideal venue for an important business meeting, special event or a stylish wedding. Whether you're on a break or on a business trip, you will leave refreshed.







Regenta Central, Amritsar

Whether you're in Amritsar for a productive busness meeting or on a vacation, the Regenta Central Amritsar has the perfect room for you. The hotel is just 1.5kms from the Golden Temple, 12kms from Amritsar International Airport, 3km from Amritsar Railway Terminal, and popular markets.

Book one of our 38 comfortable rooms for an excellent stay in the heart of the city. The hotel also hosts large social gatherings and corporate events in its elegant banquet halls in close proximity.



38 Rooms | 02 F&B Outlets | 05 Banquet Halls



Hotel Royal Orchid, Bangalore

A 5-star hotel adjacent to the Karnataka Golf Association and 1.4 Km away from Embassy Golf Links Business Park. The hotel is one destination of choice for discerning travellers. 195 rooms of the hotel are categorized into - the Deluxe Room, the Royal Club Room, One-Bedroom Apartment, Orchid Suite and the Royal Suite.

The hotel features 3 banquet halls, a poolside lounge and a lawn ideal for hosting social and corporate events. The hotel offers a variety of dining options, this hotel has Limelight- a multi-cuisine restaurant, Tiger Trail - an Indian specialty restaurant, Ginseng- a Pan Asian restaurant and Jeff's- a restobar and lounge.







Royal Orchid Central, Bangalore

Located in the center of the city just off MG Road, Royal Orchid Central, Bangalore is just 5 minutes from important attractions like Cubbon Park and key attractions. Situated in proximity to the Central Business Districts, it is an ideal hotel for business travelers.

The 130 rooms of this hotel are divided into 3 categories - Standard Rooms, Club Rooms and Executive Suites. Allowing guests to conveniently host corporate events, business meetings and social events, the hotel offers 4 banquet halls, 1 boardroom and 1 roof terrace. The hotel has an Infinity spa and a fitness, center accompanied by an award-winning oriental bar and kitchen named Ging, a multi-cuisine restaurant, Pinxx and also a coworking Café.







Regenta Inn, Devanahalli, Bangalore

Regenta Inn located in Devanahalli, is 10 minutes away from Kempegowda International Airport. The boutique hotel allows access for business travelers and tourists in Bengaluru.

Regenta Inn offers a stay in 40 rooms categorized into Superior Room, Executive Suite and Suite. Burgundy is the multi-cuisine restaurant of this hotel, which is well known for its local delicacies. Guests can also make use of the fitness center offered by the hotel.



40 Rooms | 01 F&B Outlet



Royal Orchid Resort & Convention Centre, Bangalore

Royal Orchid Resort & Convention Centre, one of the luxury resorts in Bangalore, is surrounded by 8 acres of tropical gardens and lush green lawns. The resort is located in close proximity to booming business centers. Providing accommodation in three categories - Deluxe Rooms, Superior Rooms and Luxury Cottages - the hotel features 54 rooms.

'9th Mile Dhaba' offers Indian delicacies. The resort also has a bar and multicuisine restaurant, 'Verve'. The resort's convention facility and huge lawns can cater to any event between 100 – 1000 guests and will be an ideal venue for corporate events and social gatherings. Perfect for weekend getaways and short holidays, the resort also has various games and activities available for guests.







Regenta Place, Bangalore

Regenta Place, Bangalore occupies a prime location in the city. Being a favorable 4-star hotel for the business as well as leisure travelers, it is situated in a radius of 4 km from famous tourist spots such as Bangalore Palace, Cubbon Park, UB City and Indian Express.

This hotel comprises of 83 rooms that are divided into three categories: Standard Room, Deluxe Room and Suite. This hotel is equipped with an Indian cuisine restaurant named 'Tiger Trail'. Besides accommodation and restaurants, the hotel builds on its reputation with 4 well-appointed event spaces.

83 Rooms | 01 F&B Outlet | 04 Banquet Halls





Regenta Resort, Belagavi

Amidst the picturesque Western Ghats of Karnataka, at the foothills of the Sahaydri range lies Belagavi, an ancient town which enamours travellers from across the world. A brand new destination, the Regenta Resort Belagavi with it's 58 rooms & cottages is designed to offer a calm just enough to surprise you, a lively ambience to rejuvenate you, and warm service to delight you.

Located on the old Belagavi - Goa road, our contemporary resort offers rooms and villas which promise space, privacy, unmatched views and a great night of sleep. Guests can indulge at Limelight, our all-day dining restaurant offering cuisine that pleases versatile palates.



58 Rooms | 02 F&B Outlets | 02 Banquet Halls & Lawn



Regenta Resort Bharatpur

Regenta Resort Bharatpur is well connected to the Jaipur International Airport and Bharatpur Junction. Comprising of 3 categories of rooms: Premium Rooms, Executive Suites and Presidential Suites, the hotel is a perfect choice for leisure travelers.

Our spacious banquet halls and lawns can accommodate up to 1000 guests for MICE events, weddings and social gatherings. Dine at Pinxx, our in-house coffee shop, as we serve you, various multi-cuisine delicacies. We also have a few recreational facilities for our guests – a swimming pool, spa, indoor activities and a fitness center.







Regenta Central Harimangla, Bharuch

Regenta Central Harimangla is 5 km away from the city's major commercial and tourist centers like the railway station, Golden Bridge and Surpaneshwar Shiva Temple.

The hotel comprises of 104 rooms and suites, which have been divided into five categories: Executive Rooms, Deluxe Rooms, Hollywood Twin Rooms, Suites and Presidential Suites. The hotel also has two multi-cuisine dining outlets: Pinxx and Sky Light. The hotel also features 4 banquet halls.







Regenta Resort, Bhuj

Located in the vicinity of the Mirzapur Highway. This resort in Bhuj is one of the most preferred hotels for both business activities and families traveling for holidays or weekend getaways. Regenta Resort Bhuj has an inventory of 65 rooms, which have been classified into four categories: Heritage, Executive, Deluxe Rooms and Heritage Huts.

Each of these rooms is designed keeping in mind the various needs of guests, ensuring a comfortable stay at a competitive price. The resort has two multi-cuisine dining outlets – Gazebo (featuring a live kitchen) and B-Zaika. Its banquet halls and open-air venues are well suited for corporate activities and large-scale family gatherings. The gymnasium, spa and swimming pool are some of the recreational facilities that this luxury resort in Bhuj offers.



65 Rooms | 02 F&B Outlets | 02 Banquet Halls & Lawn



Regenta Central Cassia, Chandigarh

Regenta Central Cassia, is a business hotel that provides luxurious accommodation and excellent services for business travelers. The hotel is located close to the airport, offering a convenient location for those traveling to Chandigarh on business.

We provide a choice of 50 luxurious and well-appointed rooms. Our rooms are designed to ensure that your stay is comfortable. We provide you with an atmosphere of ease and coziness. The banquet halls and meeting rooms promise an inviting venue for all events. Our restaurant offers a variety of multi-cuisine dishes to tickle every guest's taste buds.







Regenta Central Deccan, Chennai

Chennai, known as the 'Detroit of India', is the cultural capital of Southern India. Regenta Central Deccan, located in the city-centre, Royapettah, is just 10 minutes away from Marina Beach. It features two categories of Luxury Suites and Superior Rooms with complimentary Wi-Fi and a well-stocked mini-bar in each room.

Regenta Central Deccan has space to host various corporate and social events at its spacious banquet halls and boardrooms. It has two F&B outlets – Olives, a multi-cuisine restaurant and Maami Samayal- a south Indian restaurant, and a bar. Apart from quality accommodation and good food, the hotel also offers options for rejuvenation with a spa and a gym.







Regenta Central RS, Chennai

Regenta Central RS, Chennai, a business hotel, offers an ideal blend of comfort and convenience. Ideal for business travellers, the hotel is just 10 minutes away from Sipcot IT Park which houses all the major corporations. The hotel is adjacent to Marina Mall, one of the biggest malls on OMR. The hotel offers a beautiful view of the city from its rooms and restaurants. Our service reflects our tradition of warm and impeccable hospitality.

The 120 tastefully furnished rooms provide a comfortable stay and are equipped with contemporary amenities. For business or leisure, the hotel offers you all that you may need. From intriguing flavors of Indian cuisine to global delicacies, our fine-dining restaurants bring together these great contrasts. Savor refreshing spirits and delve into our delectable delicacies that will leave you speechless.



120 Rooms | 03 F&B Outlets | 04 Banquet Halls



Regenta Central Hestia, Dahej

Located off the coastline of Gujarat, the city of Dahej is known for its bustling trade and commerce. Strategically situated at a convenient distance of 12 km from the highway to Bharuch, Regenta Central Hestia, Dahej is a suitable destination for transit and long-stay travelers. This hotel in Dahej is situated in the vicinity of major industrial hubs and tourist points.

Regenta Central Hestia, Dahej offers 69 rooms to stay in, which have been segregated into different categories such as Standard Rooms, Deluxe Rooms, Superior Rooms and Executive Suites. We also have Pinxx- our multicuisine coffee shop. With well-equipped banquet halls, we are adept at handling MICE events. We have a swimming pool and a gym for guest to unwind.



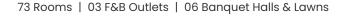




Royal Orchid Beach Resort & Spa, Goa

Nestled in South Goa's Uttroda Beach, the Royal Orchid Beach Resort & Spa is easily accessible from the Goa Airport & Madgoan Railway Station. Royal Orchid Beach Resort & Spa spans an area of five acres and has 73 rooms divided into 3 categories: Club Rooms, Luxury Suites and Royal Suites with Plunge Pool.

The resort has 3 banquet spaces and lawns for business and social events, the most popular of which are beach weddings. It has a multi-cuisine all-day restaurant; Cosmos, a poolside bar; Sunken Bar, and Barbeque by the Pool for grills, sizzlers and steaks. It has several recreational options such as a swimming pool, a fitness center, spa, a gaming zone, karaoke, an in-house water park and a kids' play area.







Regenta Central, North Goa

Regenta Central North Goa is a premier business and leisure hotel. The hotel is surrounded by commercial offices and shopping centers, hence making it an ideal place for business travelers and vacationers both. The hotel is well connected to the airport and the railway station.

46 tastefully furnished rooms offer all amenities of a business hotel and make your stay comfortable and pleasant. We have Club Rooms and Suite Rooms which are designed with all essential comforts. All the double bedrooms offer a great view of the club road and greens lawns outside.





Regenta Central Noida

Located in the heart of Noida, in close vicinity to corporate and industrial hubs, the Regenta Central Noida is the hotel of choice for business travellers. As one of the most preferred hotels in the vicinity, the hotel offers value stays and great connectivity for leisure and business travelers.

An ideal venue for corporate and social events, the hotel houses two large banquet halls; on the ground and first floor which can accommodate 300 and 350 guests separately, while two banquets located on the second floor comfortable accommodate up to 100 guests each. Guests can enjoy global cuisines at Pinxx restaurant, savour a chef's special at the alfresco dining area. Sundowners are a favourite at the hotel's well-stocked bar. A private dining area is also on offer for the discerning ones.



55 Rooms | 01 F&B Outlet | 01 Banquet Hall



Royal Orchid Central, Kireeti, Hampi

Hotel Royal Orchid Central Kireeti is located in Hampi, the ancient capital of "the city of Victory", Vijayanagar. Hampi is a World Heritage Site and rich in mineral resources that are visited by leisure as well as business travelers. This hotel is strategically located just a minute away from the Hospet Railway Station and is 13 Km away from famous tourist spots such as Hampi Bazaar, Royal Enclosure Hampi and Matunga Hills.

Rooms are categorized into: Deluxe Rooms, Executive Suites and Presidential Suites. A gym and a swimming pool let the guests have a relaxing experience while staying at Hotel Royal Orchid Central, Kireeti. Enabling guests to host events and weddings right inside the hotel, we provide a banquet hall, a board room and a lawn. The hotel has Echo, a coffee shop, a Mix-Lounge Bar, The Regal Garden, an Indian cuisine restaurant and Sunken Bar – a poolside bar.



135 Rooms | 04 F&B Outlets | 03 Banquet Halls & Lawn



Regenta Orkos, Haridwar

Easily accessible from strategic transit points such as the main Haridwar-Rishikesh highway and the Railway Station is Hotel Regent Orkos. This hotel in Haridwar is conveniently located within a radius of 10 km from prominent places such as Mansa Devi Temple and Har ki Pauri along the banks of the holy Ganga River.

Regenta Orkos also has three venues with modern facilities to host your MICE events and social gatherings. We also offer luxury at an affordable price to our guests by providing them with numerous accommodation options – Royal Club Rooms, Executive Suites and Presidential Suites. Each of these rooms is furnished in a way to facilitate a seamless stay for the guests. We also have a multi-cuisine restaurant, Limelight, and a bar – Salsa. There are also other facilities to unwind in our hotel – a gym and a spa.



56 Rooms | 02 F&B Outlets | 02 Banquet Halls



Regenta Central Rajkot

Conveniently situated at the prime location in Rajkot, Kalawad Road, Regenta Central Rajkot is located 7 Km away from tourist spots such as the Rotary Dolls Museum, Kaba Gandhi No Delo and Watson Museum. It's also easily accessible from the airport, the railway station and the bus stand.

Regenta Central, Rajkot provides accommodation in three categories of rooms named Deluxe Rooms, Executive Rooms and Suites. The hotel has a multi-cuisine restaurant, Pinxx, offering a wide range of culinary delights. The two banquet halls in the hotel are used for social and business events and can be clubbed together for bigger gatherings.








Regenta Central, Indore

Strategically located in close proximity of Indore's major industrial hubs, Regenta Central Indore is located on the Mangliya bypass. It is also accessible from the major tourist places in the city; thus making it a suitable destination for tourists. Regenta Central Indore features 50 rooms and suites, which have been clubbed into categories such as Superior Rooms, Executive Rooms and Suites.

All rooms have been equipped with modern-day comforts to facilitate a seamless stay for guests. It also has a banqueting arrangement for MICE events and social get-together like weddings. The hotel in Indore also has dining options; It has two bistros – Bistro 76 & Fountain Café. It also has a multi-cuisine restaurant, Masala Craft. The hotel has a pool, gym and spa where guests can unwind.







Hotel Royal Orchid, Jaipur

Overlooking the Tonk Road, the city's business street, lies Hotel Royal Orchid, Jaipur which is the only hotel in Jaipur with eight plunge pool rooms. It is located just a few minutes away from Jaipur International Airport and Railway Station and has numerous places of interest, like Jal Mahal, Hawa Mahal, Jaipur Exhibition and Convention Centre and more within a 15 km radius.

With vast banqueting spaces, the hotel in Jaipur is the preferred destination for both weddings and corporate events. It has 139 rooms and suites, classified into Club Rooms, Deluxe Rooms, Plunge Pool Rooms, Suites and a Suite with a Pool. It features three dining outlets: Tiger Trail - a restaurant serving Indian delicacies, Limelight- an all-day multi-cuisine café and Salsa Bar - a multi-cuisine bar lounge. The hotel also has a beautiful rooftop swimming pool along with a gym.





Regenta Central, Jaipur

Hotel Regenta Central Jaipur has some of the best state-of-the-art facilities and lavish décor its 70 comfortable rooms are well equipped to offer a pleasant and comfortable stay for the guests.

The hotel offers two pillarless banquet halls to host corporate meetings, weddings and other events; thereby, delivering the best facilities that any banquet halls in Jaipur could dream of. Further adding comfort to our guests is our 24-hour multi-cuisine restaurant Pinxx, which serves the best buffet and a-la-carte menu offering tasty Indian, Chinese and Continental delicacies for guests for a perfectly relaxing stay. Our hotel is undoubtedly the best choice of accommodation for all modern-day travelers visiting the area.



70 Rooms | 04 F&B Outlets | 02 Banquet Halls



Royal Orchid Central, Jaipur

Royal Orchid Central is located in the close proximity to the Jaipur Airport and Jaipur Railway Station and commercial hubs. Various tourist hubs such as Chandpol Bazaar, Bani Park and Hawa Mahal fall within a radius of 7 km from the hotel. This makes it a suitable location for business and leisure travelers. Hotel Royal Orchid Central has a banquet and board room where quests can plan various social, corporate and private events.

It features a total of 70 rooms, which have been labeled as Deluxe Rooms and Club Rooms. Priced economically, these rooms are equipped with features such as Wi-Fi, tea and coffee maker, electronic safe and minibar. The hotel has a rooftop swimming pool. There are four dining options: Ginseng- the award-winning Pan-Asian cuisine restaurant; Pinxx- the all-day coffee shop; Kloud- the multi-cuisine rooftop restaurant; and Bar - a multi-cuisine lounge.



70 Rooms | 04 F&B Outlets | 02 Banquet Halls



Regenta Inn, Jaipur

Regenta Inn Jaipur located centrally in the Heart of Pink city of India aesthetically designed business hotel will basic amenities and services. This hotel offers 44 exclusively appointed rooms that feature a business decor, free Wi-Fi and TVs. Close to large organisation, banks and other commercial companies this hotel is preferred by both business and leisure travellers.

The hotel has two categories of rooms – Deluxe Rooms and Suite Rooms. Home a multicuisine restaurant, Vintage Journey offers a wide selection of mouth-watering dishes that create a memorable gourmet experience for those who dine here. The restaurant is one of the most sought-after restaurants in the city. The hotel also has two well-equipped banqueting facilities.





Regenta Central The Crystal, Kanpur

Located on the mall road in this bustling city, Regenta Central The Crystal is easily accessible from the Airport and Kanpur Central railway station. The mall road houses several business centers and important offices, also lending their proximity to the hotel.

It is a major destination for corporate events and weddings in the city with a modern conference room and a beautiful banquet hall. Hotel Regenta Central The Crystal offers comfortable accommodation options with 44 Executive Rooms and 3 Executive Suites. There is a lively multi-cuisine restaurant on the first floor called Red Olive, and a rooftop lounge that can accommodate over 50 people at a time.







Regenta Orkos, Kolkata

Situated in Kasba, Regenta Orkos is a 3-star hotel in Kolkata is close to the Howrah Bridge. Being just 20 km away from Netaji Subhash Chandra Bose International Airport and Kolkata Railway Station Belgachia, it is easily accessible for travelers. Popular tourist attractions such as the Victoria Memorial, Indian Museum, Shaheed Minar and Eden Gardens are situated in a radius of 12 km from this hotel.

Hotel Regenta Orkos offers a swimming pool and a spa for all guests. With 67 rooms, this hotel provides comfortable accommodation in the centre of the city. A multi-cuisine restaurant named Orkos, a rooftop pool restaurant named Skyline and a Lounge Bar are the three dining options here. The three banqueting spaces allow guests to host business and social events.







Regenta Inn Larica, Kolkata

Kolkata is a center of art, culture and history. Once known as the capital of British India, the city has various historic landmarks. Located on Biswa Bangala Road, Regenta Inn Larica is one of the best hotels in Kolkata, which is near Netaji Subhash Chandra Bose International Airport. Major attractions such as Eco Park, Mother's Wax Museum and Titumir Metro Station are within a radius of 5 km from this hotel.

Surrounded by many business centers, it becomes an ideal place to stay for travelers. Rooms are categorized into Premium Rooms, Executive Rooms and Suites. Dine at two restaurants, Breeze and Coriander, while staying at the Regenta Inn Larica. Offering two banquet spaces, this hotel provides options of hosting different types of events. The swimming pool available within the premises of the hotel provides a refreshing ambiance.





Regenta Central Klassik, Ludhiana

Regenta Central Klassik is situated within a radius of 5 km from the city's major industrial clusters and tourist hubs such as Nehru Rose Garden and Leisure Valley Trail, making it a convenient choice for luxury and business travelers. Regenta Central Klassik has a North Indian specialty restaurant, Punjabi Bhatti and a 24*7 multi-cuisine café, Bon Appetite.

Guests can also enjoy premium spirits, wines, and beers at 'Starbar and Lounge'. Priced reasonably, the hotel accommodation features an inventory of 75 rooms divided into 4 categories: Standard Rooms, Club Rooms, Deluxe Suites, and Luxury Suites. The hotel in Ludhiana also has banquet halls and boardrooms where guests can host social or corporate affairs. It also has recreational facilities – a swimming pool, spa and gymnasium for guests to unwind.



75 Rooms | 03 F&B Outlets | 05 Banquet Halls



Royal Orchid Fort Resort, Mussoorie

Fondly called the 'Queen of Hills', Mussoorie has been a prominent family holiday destination since the colonial era. Located amidst the quaint valleys and lakes of Mussoorie is the Royal Orchid Fort Resort. The hotel is situated near major tourist attractions such as Gun Hill Point, Mossy Falls and Mussoorie Lake.

The Royal Orchid Fort Resort houses several banquet halls with modern facilities to ensure hassle-free meetings and events. It also features 56 rooms and suites that have the comforts for all modern-day travelers. It also features a dining outlet, 'Pinxx', which is a multi-cuisine restaurant. It has a spa and a gym for your recreation.



58 Rooms | 01 F&B Outlet | 04 Banquet Halls



Regenta MPG Club, Mahabaleshwar

Regenta MPG Club, Mahabaleshwar, is a heritage property, which is over 100 years old and located in the lap of nature, converted into a beautiful resort. Constructed in an old colonial style, it is set amidst the lush tropical foliage of Mahabaleshwar. The city's vital business districts, main market and city bus stand are within a close distance from the resort, as well as the popular sites such as Venna Lake & Wilson Point.

It has conference halls and banqueting options, which make it suitable for facilitating weddings or corporate events. Rooms are categorized into – Standard, Deluxe and Suites. The resort also has two multi-cuisine dining options, including an open-air restaurant serving barbeque. It also has a swimming pool, spa, indoor and outdoor games, cycling and horse riding to make for a complete holiday.



32 Rooms | 01 F&B Outlet | 01 Banquet Hall & Lawn



Royal Orchid Brindavan Garden Palace & Spa, Mysore

The Royal Orchid Brindavan hotel sits at the edge of the Brindavan Garden, it covers a vast area of 1.16 acres. Just 2.4 km away from KRS Waterfalls. The hotel is a favorite choice among leisure and MICE travelers.

A pet-friendly luxury hotel, rooms are categorized into: King-Size and Queen-Size. From Garden Café- a coffee shop to C.K.'s- a multi-cuisine restaurant and Elephant Bar, this hotel has various F&B options for guests. Its spacious banquet hall, KRS is perfect for hosting social and corporate events, including weddings.



24 Rooms | 03 F&B Outlets | 01 Banquet Hall



Royal Orchid Metropole, Mysore

Royal Orchid Metropole is located 2 km away from the Mysore Palace and 3.5 km away from Mysore Zoo and is spread across an area of 2.5 acres, the Hotel Royal Orchid Metropole consists of 30 rooms that are categorized into Royal Room, Heritage Room and Maharaja Suite.

It features two multi-cuisine restaurants- Shikari- known for its barbecued delights and Skan'del- with an open bar, Tiger Trail, Indian cuisine restaurant and High Tea, a lounge. There is a one-hour yoga class conducted from Monday to Saturday for all the in-house guests as well. The Royal Orchid Metropole also has three banquet and conference halls that are perfect for hosting business and social events.



30 Rooms | 04 F&B Outlets | 04 Banquet Halls & Lawn



Regenta Central Herald, Mysore

Regenta Central is a business class hotel in Mysore, which is located very close to the palace. It is near the other tourist attractions such as Tipu Sultan's Palace, Mysore Zoo and Chamundi Hill; and transit points, including the Railway Station.

Regenta Central Herald offers 70 rooms allowing guests to choose from the three categories: Deluxe Rooms, Executive Rooms and Suites. We have a multi-cuisine dining outlet, Pinxx. The boardrooms allow business travelers to organize meetings and small corporate events.





Regenta Resort Soma Vine Village, Nashik

Known as the 'Wine Capital of India', Nashik is a city with many surprises. Nashik is also a favorite destination for tourists due to its pleasant climate and scenic charm. The resort is close to the Mukthidam Temple, the Pandavleni Caves, the Gangapur Dam and the Trimbakeshwar Temple. Nashik is located 90km from Shirdi.

The pet-friendly resort has an amphitheater in its vineyard as well as a conference hall where corporate events, product launches, weddings, and other social events can be hosted. It also features two restaurants: Surahi- a multi-cuisine restaurant cum coffee-shop with a la carte menu and buffet on weekends. The resort also has game zones within 500 meters from the property which includes go-karting, rock climbing, etc.



32 Rooms | 02 F&B Outlets | 01 Banquet Hall & Lawn



Regenta Inn Blossoms, Manali

The Regenta Inn Blossoms, Kullu Manali welcomes travelers with 25 luxury guest rooms. The hotel is ideally located on the river-side along the road that leads to Manali. The hotel is a haven of bliss and relaxation. After exploring the city, guests can enjoy a great night of sleep in our tastefully appointed and elegantly furnished rooms.

The hotel features an in-house multi-cuisine restaurant, Pinxx offering an exquisite dining experience. Our restaurant is open 24 hours so that you can have a delicious meal anytime. Connect with our front desk for more exciting activities at "Beas" for boating, paragliding and river rafting.



25 Rooms | 02 F&B Outlets



Regenta Central Hotel & Convention Centre, Nagpur

India's 'Orange City', Nagpur has been a favorite destination among travelers for its endless beauty and countless experiences. It is also counted among the top greenest cities in India, thanks to the beautiful parks and wildlife sanctuaries. So, whether you're traveling for business or leisure, Nagpur is going to be a memorable experience for you.

A total of 47 rooms at Regenta Central Hotel & Convention Centre in Nagpur are segregated into four types and provide relaxed accommodation. Taking your experience a notch higher, the hotel houses three classy restaurants named 'Dejabrew', 'Feliz Café' and 'Zone'. Regenta Central Hotel & Convention Centre in Nagpur allows guests to host any kind of large-scale event.





Royal Orchid Central Grazia, Navi Mumbai

A suburb of Mumbai, Navi Mumbai is a flourishing business location. Royal Orchid Central Grazia, Navi Mumbai is conveniently situated in the vicinity of major industrial centers of the city such as its Central Business District (CBD). It is also easily accessible from the city's major entertainment hubs such as Raghuleela Mall and its transit points - Mumbai-Pune Expressway & Vashi Railway Station. This makes the hotel a suitable stop for travelers.

Offering luxury to its guests at competitive rates, this 4-star hotel in Navi Mumbai has 67 rooms, which have been segregated into Deluxe & Club Rooms. We also have suitable arrangements for MICE and other important events. The hotel houses Echo, all-day dining restaurant accompanied by a rooftop pool and fitness center.



67 Rooms | 01 F&B Outlet | 02 Banquet Halls



Royal Orchid Central, Pune

Royal Orchid Central in Kalyani Nagar is just 3.7 km away from the airport and 5.4 km from the railway station. Surrounded by various Tech Parks, it is situated near famous tourist attractions such as the Aga Khan Palace, Koregaon Park and Wagheshwar Lake.

Hotel Royal Orchid Central provides accommodation in 115 rooms, categorized into Deluxe Room and Club Room, and Suites. Tiger Trail, Pinxx and Mix are trendy dining options offered to guests. The swimming pool and fitness center are the two recreational activities of this hotel. Two indoor banqueting spaces and two outdoor venues allow guests to host social and corporate events.



115 Rooms | 03 F&B Outlets | 06 Banquet Halls



Royal Orchid Golden Suites, Pune

Royal Orchid Golden Suites is a business hotel in Pune, located in the vicinity of commercial and various tech parks. The hotel is easily accessible from the airport and railway station and located within a radius of 16 km from tourist attractions such as the Gandhi National Memorial Society, Rajiv Gandhi Zoological Park, Aga Khan Palace and Wagheshwar Lake.

The hotel has a boardroom and a banquet hall where guests can organize their important meetings or other social events. It offers accommodation in 71 suites, characterized as Executive Suite and Deluxe Suite. Guests can avail in-room dining services from the two multi-cuisine dining outlets, Kasba and Atrium or dine at the 2 beautiful restaurants.



71 Rooms | 02 F&B Outlets | 02 Banquet Halls



Royal Orchid Central, Vadodara

Not just for archaeological fans, Vadodara is a city of interest for many travelers. Known for its rich culture, glorious past and royal traditions, this city is a perfect location for a quick escapade. Royal Orchid Central, Vadodara is located near Shivajee Circle and Mujmahuda. It is situated near the business centre and within 4 km radius of Laxmi Vilas Palace, Sri Aurobindo Ashram Dandia and Department of Archaeology and Ancient History.

Royal Orchid Central, Vadodara offers three options of accommodation – Deluxe Rooms, Club Rooms and Suites. The Pinxx Coffee Shop is a multicuisine restaurant, which offers buffet service, à la carte and in-room dining facility. This hotel has a banquet hall and a boardroom where guests can host social and corporate events.

80 Rooms | 01 F&B Outlet | 02 Banquet Halls





Regenta Inn, Vadodara

Located on the banks of Vishwamitri River, Vadodara (Baroda) is lined with ancient palaces and old markets that make it one of the most fascinating cities of Gujarat. Amidst all tourist places, Regenta Inn, is located at a walking distance from Central Bus Station and Railway Station. It is located near business centers and within a radius of 4 km from major tourist spots such as Laxmi Vilas Palace, Sayaji Bang Zoo, Sur Sagar Lake and Sayaji Garden.

With essential amenities and fine interiors, rooms are categorized into Deluxe Room, Superior Room, Studio Suite and Suite. To let the guests, conveniently organize public and social events inside the hotel, we offer 2 banquet halls and 1 boardroom. The multi-cuisine restaurant, Casablanca, provides all-day dining buffets for guests.

94 Rooms | 01 F&B Outlet | 02 Banquet Halls





Regenta Central Harsha, Vapi

Vapi, is an industrial city surrounded by the Union Territories of Daman to the West and Dadra and Nagar Haveli to the East. Vapi is known for its historical legacy and stunning ancient temples, which hold great religious value and is an ideal destination for archaeological enthusiasts.

Regenta Central Harsha is located in Khadki, a developed industrial hub in Gujarat. The hotel features 57 well equipped and luxurious rooms. Enjoy a culinary journey with a variety of cuisines to experience at Pinxx, the all-day dining restaurant serving a combination of international cuisines. Spacious banquet halls are ideal for wedding, parties and corporate gatherings.



57 Rooms | 01 F&B Outlet | 01 Banquet Hall



Regenta Resort Vanya Mahal, Ranthambore

Just 12.5 km away from the National Park, Regenta Resort Vanya Mahal is a beautiful resort in Ranthambore. Surrounded by business centers and situated within a range of 5 km from Sawai Madhopur and Wild Dragon Adventure Park, it occupies a favorable location for all kinds of travellers.

Promising a comfortable stay in the land of Maharajas, the resort offers accommodation in 70 rooms categorized as Executive Rooms, Premium Rooms, Cottages, Suites and Rajputana Tents. With an outdoor venue and two banquet halls, guests can host several events. Treat yourself to some Indian delicacies at Tiger Trail. A safari tour and swimming pool are also available here.



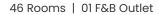
70 Rooms | 01 F&B Outlet | 02 Banquet Halls & Lawn



Regenta Central Point, Srinagar

Regenta Central Point, Srinagar is located amidst panoramic valleys and charming lakes of scenic Himalayan peaks. Strategically situated in the middle of the bustling business hub in Srinagar, the hotel embodies premium luxury and exemplary services. The hotel comprises of numerous well-appointed rooms, featuring chic interiors, which have been designed to meet the needs of modern-day travelers.

The hotel has a fitness center with the latest high-end facilities for guests to stay fit while they are vacationing. They can also drop by at the sauna and feel refreshed after their vigorous workout or after a hectic day of exploring the city. The experience of staying at Regenta Central Point, Srinagar is one that our guests will truly cherish for a long time.







Royal Orchid Central, Shimoga

Shimoga, Karnataka, is a bustling city known for its prospering mineral industry. Strategically located in proximity to KIADB Mandli Kallur Industrial Area, KSRTC Bus Stand, Shimoga Railway Station and the City Centre Mall, is Hotel Royal Orchid Central. This makes it a suitable hotel in Shimoga for all those travelers who are here for a business or a vacation.

Royal Orchid Central, Shimoga houses 108 rooms and suites furnished with all amenities required for a comfortable stay. Dining options; Tiger Trail (Authentic Indian Cuisine); Pinxx (Coffee Shop) and Mix Bar (Lounge Bar). With 3 banquet spaces and 1 board room, we are adept at handling MICE events and other social occasions.



108 Rooms | 03 F&B Outlets | 04 Banquet Halls



Regenta Inn Morbi

Regenta Inn Morbi is a 54 keys business hotel nestled in the main commercial hub of Morbi with ceramic companies, banks and other commercial companies in close vicinity.

With an array of restaurants and bars, the hotel offers a culinary experience like no other hotel in the vicinity. Starting with The Lo:un:ge, the in-house coffee shop, serves fine multi-cuisine food and an array of beverages and finger food. The Pal:a:te this multi-cuisine restaurant offers an opportunity to experience authentic Indian and international cuisines. The hotel has a spa, salon, health Club and well equipped banqueting options too.







Regenta Place Green Leaf Mahabaleshwar

Cradled in the hill's of Mahabaleshwar, Regenta Place Green Leaf offers a joyful retreat away from the pandemonium of city life. This traditional yet contemporary resort built using red-cut bricks is both luxurious and cosythe perfect place to celebrate life with loved ones.

Located just 130 km from Pune, the resort is an ideal destination for nature enthusiasts, bird watchers, stargazers and for those looking for a quick weekend getaway.



55 Rooms | 01 F&B Outlet | 02 Banquet Halls



Regenta Inn, Koramangala, Bangalore

Regenta Inn Grand Koramangala is a 40 keys business hotel nestled in the main commercial hub of Bengaluru with IT companies, banks and other commercial companies in close vicinity. The hotel offers value stays and great connectivity for leisure and business travelers.

The hotel has two categories of rooms – executive room and deluex room. Home to 3 dining outlets – The Wine Lo:un:ge – which offers a variety of wines and a tranquil ambiance which makes this wine cafe an ideal place to meet your guests/friends/clients. The Multi-Cuisine Roof-Top Restaurant offers a wide selection of mouth-watering dishes. The hotels one well-equipped banqueting facility and a gym





Regenta SG Greenotel

Located in the heart of Lonavala, Regenta SG'S Greenotel has been designed to offer quests a spectrum of diverse experiences. The hotel is designed to present a deep escape in the lap of nature while providing guests state of the art amenities during their stay.

This palatial accommodation is complemented with two dining option, White Spice, A multi cusine restaurant and Starfire a roof top bar serving a gamut of delectable cuisines. The Hotel also boasts of 4 banqueting space including a lawn that is perfect for conferences, grand weddings, shows and product launches.



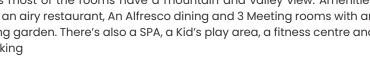
75 Rooms | 02 F&B Outlet | 05 Banquet Hall



Regenta Resort Mashobra

Regenta Resort & Spa, Mashobra, Shimla is 48 room hotel which is nestled among fir trees and surrounded by mountains on all sides. Swirled in the mist of time and set in the Himalayan foothills Regenta Resort and SPA is scenic, elegant and upscale hotel. It is in close proximity to the Himalayan Nature Park and The Ridge at Shimla Mall Road. The hotel is a wonderful mix of old-world charm and new-age conveniences, and promises to give its guests an unparalleled experience.

The exclusively appointed rooms feature a cottage -style decor, free Wi-Fi and TVs most of the rooms have a mountain and valley view. Amenities include an airy restaurant, An Alfresco dining and 3 Meeting rooms with an adjoining garden. There's also a SPA, a Kid's play area, a fitness centre and free Parkina





48 Rooms | 02 F&B Outlets | 01 Banquet Hall



Regenta Inn - Indira Nagar, Bangalore

This chic business hotel sits in the heart of the city and within the greater CBD area. The hotel is also in close proximity to many fortune 500 companies, tech parks, metro station, Manipal hospital, Indrinagar 100 feet road, high street shopping and entertainment hub of the city.

The hotels comfortable rooms have neutral – toned walls, beds with soft linen, well-lit desks, modern and well equipped bathrooms which are specially designed to suit the fast paced business traveler.



40 Rooms | 01 F&B Outlet | 01 Banquet Hall



Regenta Inn Placio de, Goa

Regenta inn Palacio de goa by "Royal Orchids Hotels" is situated in the heart of the Panjim city where you are a footstep away from all the happening places; surrounded with Famous casinos on river Mandovi; makes it an appropriate choice for travelers revering to explore Goa Capital. Be it Corporate traveller or Leisure trip for Family; Regenta inn Palacio de goa offers ideal location & best of the services

The hotel offers spacious 55 rooms, mixture of Portuguese & contemporary architecture !!! Hotel offers 24 hours reception service, free WIFI, "SPICES "a multi-cuisine restaurant & in room dining services; in a highly safe & secured environment. The Hotel Offers " SALA DE CONFRENCIA ", a conference hall for 35 Pax be it either for Business meetings or small Social Events.

55 Rooms | 01 F&B Outlets | 01 Banquet Hall





Regenta Inn, Ajmer

Regenta Inn, Ajmer is one of the best destinations that guests can choose from on their travels trip to the city. Located in the heart of the city the hotel has 36 well-appointed rooms and suites with all modern amenities to make their stay a memorable affair.

The hotel has three categories of rooms – Executive Rooms, Family Rooms, and Royal Suite Rooms. Home a multicuisine restaurant, Status offers a wide selection of mouth-watering dishes that create a memorable gourmet experience for those who dine here. The restaurant is one of the most sought after restaurants in the city. The hotel also has one board room with all the amenities required for conducting corporate meetings.







Regenta Central Mewargarh, Udaipur

The 4 Star Hotel set amidst the foothills of the famous SAJJAN GARH FORT and at the entrance of biological park, Regenta Central Mewargarh boast contemporary design architecture supported with professionally appointed accommodation of 50 spacious rooms over viewing the lakes Pichola & Fatehsagar and heritage of the city.

The hotel has five categories of rooms – Premier Rooms, Premier Lake View Rooms, Luxury Suite, Luxury Suite With Plunge Pool and Family Suite. Home to 3 dining outlets – Coffee Lounge which is a trendy coffee shop, Artisan Restaurant, which offers authentic regional and north Indian delicacies served traditionally in equally matched royal interiors and Teraso which is a roof top restaurant. The hotels also have a Spa and well-equipped banqueting facilities The hotels is also has a swimming pool and two well-equipped banqueting facilities.



50 Rooms | 03 F&B Outlets | 02 Banquet Halls



Regenta Kabini Springs Resort, Kabini

Far from hustle and bustle of city life there exist a land where the air is clean, the roads are winding and the landscape is evergreen. Surrounded by indigenous wildlife, a dense tropical jungle and a beautiful river, Regenta Kabini Springs Resort, Kabini distinctly offers surreal and bespoke experiences as wild as mother nature herself.

The exclusively appointed rooms feature a contemporary -style decor, free Wi-Fi and TVs and all the rooms have views of the stunning kabini river flowing just few meters away from the room. In addition to this, you also get to dine under the stars, go on a safari, lounge and experience sunset views, plunge into the turquoise blue waters of the large swimming pool, take long walks under the moonlight in the open-air gardens and do much more to make your holidays memorable and rejuvenating.



20 Rooms | 01 F&B Outlet | 01 Banquet Hall



Regenta Central Somnath

Regenta Central Somnath by Royal Orchid Hotels is a great choice for travelers looking for a 4 star hotel in Somnath. As Somnath is home to one of the holiest sites in the country, this hotel is among the most preferred hotels in the vicinity. All 58 rooms in the hotel are well appointed and well furnished.

The hotel has four categories of rooms – Deluxe Room, Family Suite, Deluxe Suite and Royal Suites. Home a multicuisine restaurant, Pinxx offers a wide selection of mouth-watering dishes. The resturant it is one of the most sought after restaurants in the city. The hotels is also has a swimming pool and four well-equipped banqueting facilities.








Regenta Inn Amritsar

Regenta Inn, Amritsar is located on airport road and just 3 km away Sri Guru Ram Dass Ji International Airport, 9.5 km from railway station and 22 mins drive from bus stand. This newly built smart economic hotel offers 24 keys with main road side view where guest will experience a "Home away from home" feel. The hotels offers all standard room amenities and facilities.

The hotel has three categories of rooms – Executive room, premium room, and suite room. Home to a Open Air Bar Cum multicuisine restaurant, the restaurant offers a wide selection of mouth-watering dishes. The restaurant it is one of the most sought-after restaurants in the city.



24 Rooms | 01 F&B Outlet



Regenta Place Amritsar

The Regenta Place, Amritsar hotel offers 4-star accommodation that is well connected to the airport, main train station, and city center sights. The hotel offers a premium of 52 rooms with all amenities and services. It is the perfect choice for travellers, whether you are visiting for business or pleasure.

It offers international quality accommodation in the spiritual and historical city of Amritsar.



52 Rooms | 03 F&B Outlets | 03 Banquet Halls



Regenta Inn, Sambalpur

Swirled in the mist of time and set in the Tribal City of Odisha, Regenta Inn Sambalpur is contemporary and elegant hotel. It is in close proximity to the City and The Central Railway junction at Sambalpur. The hotel is a wonderful mix of corporate and boutique hotel that promises to give its guests an unparalleled experience.

The exclusively appointed rooms feature a differently themed decor, free Wi-Fi, TVs & safe locker inside. The hotel has three categories of rooms – Executive Rooms, Deluxe Rooms, and Suite Rooms. Home a multicuisine restaurant, Pinxx offers a wide selection of mouth-watering dishes that create a memorable gourmet experience for those who dine here. The restaurant is one of the most sought after restaurants in the city. The hotel also has a Spa, a gym two well-appointed banqueting facilities.



33 Rooms | 01 F&B Outlet | 02 Banquet Halls



Regenta Central Udaipur

Conveniently located in the heart of the lake city the Hotel offers 52 tastefully done guest rooms and suites with the décor based on the theme of the seasons- autumn, Summer, Winter, and Monsoon. To tickle your taste buds, the Pinxx restaurant with a kaleidoscope theme offers an array of Indian and International cuisine.

For those who wish to unwind at the end of the day the place offers an exclusive selection of contemporary mocktails, cocktails, and a choice of after-dinner drinks. The rooftop swimming pool with a panoramic view of the city would be an ideal place for chilling out after a hectic day.



52 Rooms | 01 F&B Outlet | 02 Banquet Halls



Lasermo Ladakh Managed by Royal Orchid Hotels Ltd.

Lasermo Ladakh is a modern blend of personality and elegance. A brandnew design, unified and unique, Lasermo Ladakh has entered the elite club of business hotels, making it unique in the city.

Our 45 rooms have been fully built from scratch, offering relaxation and serenity in pastel color tones. The furniture has a unique design and each executive room comes stranded with a huge comfortable bed. Premium material, the lighting, and the tasteful wall color evoke the high-class interiors of the modern era.

45 Rooms | 01 F&B Outlet





Regenta Resort Ukhimath, Kedarnath

Unwind in the lap of the Himalayas. Cocooned in the Himalayas the tiny hamlet of UKHIMATH is the perfect place for travelers who are in quest of peace and spirituality. Regenta Resort Madhuganga offers 37 luxurious rooms, which provide an enchanting view of the beautiful valley.

This beautiful resort ensures you both the pleasures of Royalty as well as the leisure of Family with its array of facilities like tastefully done rooms, a multicuisine restaurant, Room service, Satellite television, in-room Wi-Fi, GYM, Gaming zone, Banquet and Conferencing facilities.

37 Rooms | 01 F&B Outlet | 03 Banquet Halls





Regenta Suites, Gurgaon

Regenta Suites is centrally located in the heart of Gurguram's new IT & Ancillary district, Sohna Road. Our great location offers easy accessibility to the Business District and City Centre. The hotel features 90 thoughtfully designed comfortable Suites rooms with modern décor that offers everything one needs for a great stay.

It is a mixed-use complex of a shopping mall, restaurants, entertainment, and wellness facilities which makes it a perfect lifestyle destination for business visitors, people on vacation, and inveterate shoppers At a Glance: Close to Golf Course Extension & Sohna Road Adjacent to Element one & Good earth city mall 90 Guest Rooms & Suites Largest Hotel Rooftop Terrace in the city Pillar fewer Banquets Rooftop Swimming Pool.



90 Rooms | 02 F&B Outlets | 02 Banquet Halls

Hotels Opened FY 2022 - 23

13 Hotels | 543 Keys | 12 Restaurants & Bar



Regenta Resort, Exotica Dharamshala On Hilltop

Nestled in the picturesque town of Dharamshala, Regenta Resort offers an experience that will remain etched in your hearts forever. Renowned for its ethereal location in the midst of lush green forests with a clear view of the pristine Dhauladhar Ranges, a stay at Regenta Resort Exotica is one of its kind

Wake up to a magnificent sunrise, swim in the expanse of our endless rooftop swimming pool, pamper yourself at head out for a short hike – all of this while relishing delectable food served fresh. Immerse yourself in an experience like no other away from the madness of the city to give yourself a much deserved rejuvenation.



22 Rooms | 03 F&B Outlets | 01 Banquet Hall



Regenta Place Verka By Pass, Amritsar

Regenta Place, Verka Bypass Amritsar, offers tailor-made immersive experiences for both business and leisure travelers. Nestled in the heart of Amritsar, this contemporary hotel near the airport and a short drive from the revered Golden Temple presents a fusion of local culture and art to provide guests with an extravagant yet authentic stay.

Reflecting the city's joy, unmatched hospitality, cultural richness, and delectable cuisine, Regenta embodies the essence of Amritsar. Rooted in Punjab's spirit, the hotel elegantly combines history, art, culture, and modernity, inviting leisure tourists worldwide to explore this vibrant universe within a grand architectural setting. With a commitment to excellence and elegance, Regenta aims to elevate your stay through meaningful encounters that enrich your journey.





Regenta Place Green Leaf, Manali

Discover tranquility at The Regenta Place Green Leaf Manali, a nature-inspired haven located 3 kms from the Mall. Far from urban clamor, embrace panoramic views of snow-capped peaks, cascading water-streams, apple orchards, and the majestic Hamta range.

Experience soulful comfort in an eco-friendly ambiance, offering both serenity and personalized hospitality. Nestled in Prini, Naggar Road, our resort ensures a comfortable stay, providing top-notch amenities and a serene atmosphere. Designed with care, our rooms offer a blend of style, comfort, and privacy. Indulge in local and global cuisine at our in-house Restobar, boasting nature views, or dine by the hill-stream with alfresco seating and bonfires. Banqueting, conferencing facilities, a travel desk, gym, spa, kids' zone, and game room enrich your experience.



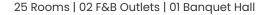
37 Rooms | 03 F&B Outlets | 02 Banquet Halls



Regenta Place, Shimla

Perched atop Prospect Hill, Regenta Place Shimla offers an idyllic retreat for a tranquil and unforgettable getaway. Set at a lofty elevation of 2200 meters above sea level, the resort presents breathtaking 360-degree views of both Shimla and Chandigarh. The charming rooms and suites provide a serene haven, ensuring a comfortable and memorable stay.

Expert chefs curate a diverse culinary journey, spanning local delights to global cuisines. Revel in the quintessential sunrise and sunset vistas. The well-appointed rooms showcase contemporary décor, complimentary Wi-Fi, and mountain-valley panoramas. The resort boasts an airy restaurant, a revolving restaurant, alfresco dining, and complimentary parking.







Regenta Central Candolim, Goa

Regenta Central Imperial Candolim is conveniently situated on Candolim Road, a stone's throw away from the captivating tourist spots of North Goa.

The hotel boasts a collection of 73 rooms, encompassing four imperial suites, 18 Junior Suites, 10 Deluxe Suites, and 41 Club rooms with balconies. Each room is a haven of luxury and comfort, equipped with contemporary amenities. The property also hosts a multi-cuisine restaurant, catering to diverse palate preferences.



73 Rooms | 01 F&B Outlets



Gulab Kothi, Varanasi by Royal Orchid Hotels Ltd.

Gulab Kothi, part of the Royal Orchid group of hotels, offers a range of facilities for guests' comfort in a serene ambiance. A peaceful retreat in Varanasi, it allows guests to immerse themselves in the city's spiritual essence.

The hotel's convenient location near the railway station, temples, and Assi Ghat enhances its appeal. Services include front desk, room service, and laundry. With 14 well-appointed rooms, each featuring an attached bathroom, guests enjoy clean, comfortable spaces with modern amenities.

14 Rooms | 01 F&B Outlet | 01 Banquet Hall





Sapta Puri, Varanasi by Royal Orchid Hotels Ltd.

Indulge in serenity on the Ganga River's banks, near the historic Malviya Bridge and the abode of esteemed saint Sri Awdhoot Bhagwan Ram ji. In spiritually significant Varanasi, Saptapuri offers a tranquil retreat. With spacious rooms overlooking the Ganga, it's perfect for spiritual quests, family gatherings, or team-building corporate events.

Set amid 7 acres of greenery, Saptapuri provides a serene panorama of the Ganga and Sri Awdhoot Bhagwan Ram ji's shrine. Our well-appointed rooms, including Cottages, River-facing, and Lawn-facing options, feature thoughtful furnishings. Enjoy eco-friendly cuisine in our fully equipped kitchen and restaurant. A fusion of heritage and contemporary architecture, our Boutique Homestay offers 5-star amenities, blending tradition and modernity, complete with free Wi-Fi, modern decor, and attentive service.



10 Rooms | 01 F&B Outlet



Regenta Inn Grand, Mahadevpura, Bangalore

Regenta Inn Grand, ORR - Mahadevpura, offers an optimal blend of business and leisure, conveniently situated within walking distance from Bagmane World Technology Centre. With a strategic location, the hotel ensures seamless connectivity to major transit and shopping hubs.

Boasting 49 well-appointed rooms, it's in close proximity to Baiyappanahalli Metro Station (6.9 kms), K.R Puram Railway Station (3.2 kms), and Kempe Gowda International Airport (40.1 kms). Notably, MG Road is 11.9 kms away, while Koramangala and Indiranagar are respectively 11.6 kms and 9.5 kms away.



49 Rooms | 01 F&B Outlet | 01 Banquet Hall



Regenta Fairlark, Vadodara

Regenta Fairlark, Vadodara is situated in Bhayli, in close proximity to the industrial belt Padra and just 1.2 kms from Navrachna University. The hotel is conveniently located 12 kms from the airport, 7.5 kms from the bus stand, 7.5 kms from the railway station, and 8.7 kms from the splendid 19th Century Laxmi Vilas Palace.

Vadodara, known for its Banyan Trees and archaeological heritage, boasts a rich cultural legacy, glorious history, and royal traditions, making it an ideal destination for a swift getaway. With Executive Rooms, Club Rooms, Junior Suites, Orchid Suites, and Royal Suites. The "Lark Kitchen" Coffee Shop cum multi-cuisine restaurant serves buffet, à la carte, and in-room dining. The hotel features a banquet hall and boardroom suitable for hosting social and corporate events.







Regenta Inn, Greater Noida

Located at the heart of the rapidly developing Greater Noida, Regenta Inn-Greater Noida enjoys a strategic position adjacent to key attractions such as The India Expo Centre & Mart and the main Corporate & Industrial hub. Its close proximity to the Yamuna Expressway, linking to Agra, enhances accessibility.

The hotel benefits from being near several metro stations, including Pari Chowk, Alpha 1, and Delta 1, all within a five-minute drive. Just a 15-minute drive away is the Buddh International Circuit, India's sole Formula One track, while prominent tourist spots in Agra are reachable in under two hours. Our accommodations range from spacious guest rooms to well-equipped suites, catering to various budgets.







Regenta Resort, Hoskote, Bangalore

Regenta Resort Golden Amoon is your serene escape from Bangalore's chaos, sprawled over 18 acres against the stunning Narsapura Hills backdrop. A modern Egyptian-themed sanctuary amid lush greenery, it's an ideal spot for staycations and city-escapes.

The resort features 75 rooms, including Private Pool Villas & Presidential Chalets. Ideal for grand weddings and corporate events, the Banquet halls & lawns accommodate up to 6000 guests. Outdoor activities like cricket, team building, and a Kids play area, along with indoor options like badminton, carrom, and more are available. Unwind at the Cave Discotheque for couples' evenings.



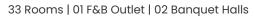
49 Rooms | 01 F&B Outlet | 01 Banquet Hall



Regenta Place Jhansi

Situated in the heart of Jhansi's Corporate District, Regenta Place, Jhansi, is an ideal haven for both business and leisure travelers. While exploring the historic city of Jhansi, this centrally located hotel offers a memorable base. After productive meetings, visits to the historic Fort and temples, or shopping, retreat to the hotel for a delectable meal and relaxation.

The culinary expertise of the hotel's chefs spans from local delicacies to international cuisines, ensuring a delightful dining experience. The elegantly designed rooms boast modern luxury decor, complimentary Wi-Fi, and Smart TVs, equipped with all amenities for a comfortable stay. The hotel's facilities encompass the PINXX Multi Cuisine Restaurant, two Banquet Halls, one Meeting Room, a Salon & Spa, and a Roof Top Resto Bar, providing comprehensive options for various needs.







Regenta Place Mohali

Regenta Place Mohali, strategically situated in the vicinity of Mohali Airport, showcases modern architectural design complemented by well-appointed accommodations comprising 36 spacious rooms. With an array of dining choices including a Multi-cuisine Restaurant, a Rooftop Restaurant, and a sophisticated Bar, the hotel offers a diverse culinary experience.

The venue provides banquet facilities suitable for a range of occasions, from weddings and social gatherings to corporate meetings and cocktail dinners. The establishment features a splendid restaurant, along with two banquet halls and two meeting rooms. Moreover, a rooftop restaurant and bar, as well as a separate bar on the ground level, contribute to the hotel's comprehensive offerings.



36 Rooms | 03 F&B Outlets | 03 Banquet Halls

BOARD OF DIRECTORS

Chairman & Managing Director Mr. C.K. Baljee (DIN: 00081844) Mr. Sunil Sikka (DIN: 00083032) Non-Executive Directors Mr. Keshav Baljee (DIN: 00344855)

Independent Directors Mr. Bhaskar Pramanik (DIN: 00316650)

Mr. Naveen Jain (DIN: 00051183) (tenure ended on 24.10.2022)

Ms. Lilian Jessie Paul (DIN: 02864506) (tenure ended on

01.11.2022)

Mr. Ashutosh Chandra (DIN: 09766619) (appointed W.e.f

21.10.2022)

Ms. Leena S Pirgal (DIN: 10042575) (appointed W.e.f

13.02.2023)

Mr. Amit Jaiswal

Dr. Ranabir Sanyal

Chief Financial Officer

Company Secretary & Compliance Officer

Statutory Auditors Registered Office

M/s Walker Chandiok & Co LLP. Chartered Accountants, Bengaluru

No -1, Golf Avenue, Adjoining KGA Golf Course HAL Airport

Road, Bengaluru, Karnataka- 560 008

Corporate Identity Number L55101KA1986PLC007392

Registrar & Share Transfer Agent Integrated Registry Management Services Private Limited

30, Ramana Residency, 4th Cross, Sampige Road, Malleswaram,

Bengaluru - 560 003

CONTENTS

S.No.	Description	Page No.
1	Boards' Report	1
2	Report on Corporate Governance	30
3	Management Discussion and Analysis Report	52
4	Auditors' Report for Standalone Financial Statements	61
5	Balance Sheet - Standalone	72
6	Profit & Loss - Standalone	73
7	Statement of changes in Equity - Standalone	74
8	Cash Flow Statement - Standalone	75
9	Notes to the Standalone Financial Statements	77
10	Auditors' Report to Consolidated Financial Statements	117
11	Balance Sheet - Consolidated	127
12	Profit and Loss - Consolidated	128
13	Statement of changes in Equity - Consolidated	129
14	Cash Flow Statement - Consolidated	130
15	Notes to the Consolidated Financial Statements	132
16	Notice	176

CAUTIONARY STATEMENT: Statements in this Annual report describing the company's objectives, projections, estimates and expectations may be 'forward looking statements' within the meaning of applicable laws and regulations. Actual results might differ substantially or materially from those expressed or implied. Important developments that could affect the company's operations include a downtrend in the hospitality sector, significant changes in political and economic environment in India or key financial markets abroad, tax laws, litigation, labour relations, exchange rate fluctuations, interest and other costs.



Board's Report

Dear Members,

The Board of Directors of your Company, with immense pleasure, present the Thirty Seventh Annual Report of your Company along with the Audited Balance Sheet, Statement of Profit and Loss, Statement of changes in equity and Cash Flow Statement (Standalone and Consolidated), Schedules and Notes to Accounts for the year ended March 31, 2023.

Financial Performance

The Company's financial performance, for the financial year ended March 31, 2023 on standalone and consolidated basis is summarized below:

(Rs. in Lakhs)

Particulars	As on March 31, 2023		As on March 31, 2022	
	Consolidated	Standalone	Consolidated	Standalone
Revenue from operations	26,354.88	16,994.62	13,852.39	7,973.90
Other Income	1,613.88	667.02	1,740.74	851.27
Total revenues	27,968.76	17,661.64	15,593.13	8,825.17
Food and Beverages Consumed	2,671.73	1,777.18	1,727.99	1,110.31
Employee Benefit Expenses	5,597.41	2,855.58	3,468.31	1,622.96
Finance Costs	1,605.02	1,205.80	1,609.71	885.76
Depreciation	1,837.18	1,132.71	1,944.33	854.87
Other Expenses	9,897.08	6,843.52	6360.94	3,738.22
Total Expenses	21,608.42	13,814.79	15,111.28	8,212.12
Profit before exceptional items, tax and minority interest	6,360.34	3,846.85	481.85	613.05
Exceptional Item	-	-	2,505.34	(501.66)
Profit before tax and minority interest	6,360.34	3,846.85	2,987.19	111.39
Tax expense	1,666.53	1,029.25	308.73	184.03
Profit/(Loss) for the year	4,693.81	2,817.60	2,678.46	(72.64)
Share of profit of associate	228.50	-	-	-
Net Profit for the year and share of profit of associate	4922.31	2,817.60	2,678.46	(72.64)
Other comprehensive income/(loss), net of tax	76.52	4.93	9.25	(12.39)
Total comprehensive income/(loss) for the year	4,998.83	2,822.53	2,687.71	(85.03)

External Environment & Indian Hospitality Industry

The details of the External Environment & Indian Hospitality Industry and Business Overview are given in the Management's Discussion and Analysis Report.

Key Financial and Operational Highlights:

Standalone performance:

During the financial year 2022-23, the Company earned revenue from operations amounting to Rs. 16,994.62 lakhs as compared to Rs. 7973.90 lakhs in the previous financial year, thus marking an increase of 113.13% over the previous financial year. Total revenues of the Company have increased by Rs. 8,836.47 lakhs over the previous financial year. The Company incurred total comprehensive Income of Rs. 2,822.53 Lakhs during the year ended March 31, 2023 as compared to Rs. (85.03) lakhs in the previous financial year, thus registering an increase of 3419.45% over the previous financial year.

Consolidated/Group performance:

During the financial year 2022-23, the Group earned revenue from operations amounting to Rs. 26,354.88 lakhs as compared to Rs. 13,852.39 lakhs in the previous financial year, thus marking a growth of 90.26% over the previous financial year. The Group generated total comprehensive income of Rs 4,998.83 lakhs during the year ended March 31, 2023 as compared to income of Rs. 2,687.71 lakhs in the previous financial year, thus registering a growth of 85.99% over the previous financial year.

Changes in nature of Business:

During the year under review, there was no change in the nature of Company's business.

Share Capital of the Company and changes thereof:

During the financial year under review, the issued and paid-up share capital of the Company was Rs.2,742.52 Lakhs divided into 27,425,215 equity shares of face value of Rs. 10 per share. In the Financial Year 2022-23 none of the Employees have exercised their Right under the Employee Stock Option Plan.

Appropriations

Dividend and transfers to Reserve:

The Board recommended a dividend of Rs 2 /- per share fully paid Equity Share on 2,74,25,215 Equity Share of face value of Rs. 10/- each, for the year ended March 31, 2023.

Loans, Guarantees or Investments:

Your Company is exempt from the provisions of Section 186 of the Companies Act, 2013 ('Act') with regard to Loans and Guarantees. Details of Investments made are given in Note No.7, 8 and 14 to the Standalone Financial Statements.



1

Public Deposits:

In terms of the provisions of Sections 73 and 74 of the Companies Act, 2013 read with Companies (Acceptance of Deposits) Rules, 2014, the Company had no opening or closing balances of public deposits and during the year under review, the Company has also not accepted any public deposits and as such, no amount of principal or interest was outstanding as on March 31, 2023.

Material Changes and commitments affecting financial position between the end of financial year and date of report:

There have been no material changes and commitments, affecting the financial position of the Company which occurred between the end of the financial year to which the financial statements relate and the date of this report.

Significant and Material Orders passed by the Regulators or Courts or details of ongoing significant and material Court Cases:

SEBI passed an Interim Order against the treatment of KSDPL as a subsidiary company and had sent notice. Company had filed an appeal before Honourable Securities Appellate Tribunal ("SAT") against the Interim Order Cum Show Cause Notice issued by SEBI and SAT on the hearing held on 09.05.2023 has passed a stay on the order cum show cause notice of SEBI.

The details of significant and material orders passed by the Regulators or Courts or details of ongoing significant and material Court cases has been provided in Note no. 63 of the Notes to Consolidated Financial Statement.

Revision in Financial statements or Boards' Report under section 131(1) of the Companies Act, 2013:

In terms of Section 131 of the Companies Act, 2013, the Financial Statements and Board's Report are in compliance with the provisions of Section 129 or Section 134 of the Companies Act, 2013 and that no revision has been made during any of the three preceding financial years.

Management Discussion and Analysis Report:

The Management's Discussion and Analysis Report on Company's performance - industry trends and other material changes with respect to the Company and its subsidiaries, wherever applicable, forms part of this Annual Report.

Subsidiaries, Associates and Joint Ventures:

During the year under review no company has become the Subsidiary, Associate or Joint venture of the Company.

Pursuant to Section 129 (3) of the Companies Act, 2013, a statement containing salient features, brief financial details of the Company's subsidiaries for the financial year ended March 31, 2023 and their contribution to the consolidated financials in Form AOC - 1 is appended as Annexure - I to the Boards' Report and in consolidated financials forming part of this Report. The annual accounts of the Subsidiary Companies and the related information will be made available to any Member of the Company seeking such information and are available for inspection by any Member of the Company at the Registered Office of the Company.

Pursuant to Section 136 of the Companies Act, 2013, the financial statements of your Company, Consolidated Financial statements along with relevant documents and separate audited accounts in respect of subsidiaries are available on the website of your Company at the following link: http://www.royalorchidhotels.com/investors

The policy for determining material subsidiaries can be accessed on your Company's website under the link http://www.royalorchidhotels.com/investors

Promoter Group:

The names of the Promoters and entities comprising "group" (and their shareholding) are as follows:

S. No.	Name of Promoter including Persons Acting in Concert	Total Shareholding as on March 31, 2023	Percentage of Shareholding
1.	Chander Kamal Baljee	1,07,56,595	39.22
2.	Sunita Baljee	3,26,260	1.19
3.	Sunil Sikka	19,000	0.07
4.	Keshav Baljee	0	0
5.	Arjun Baljee	0	0
6.	Baljees Hotels and Real Estate Private Limited	57,14,689	20.84
7.	Hotel Stay Longer Private Limited	2,29,337	0.84
8.	Harsha Farms Private Limited	3,97,200	1.45

Particulars of Contracts or Arrangements made with Related Parties under section 188(1) and (2) of the Companies Act, 2013:

In line with the requirements of the Act and the Listing Regulations, your Company has formulated a policy on dealing with Related Party Transactions ('RPTs') which can be accessed on the Company's website under the link: http://www.royalorchidhotels.com/investors

The Policy intends to ensure that proper reporting, approval and disclosure processes are in place for all transactions between the Company and Related Parties.

Prior omnibus approval is obtained for RPTs which are of a repetitive nature and entered in the Ordinary Course of Business and are at Arm's Length. A statement on RPTs specifying the details of the transactions, pursuant to each omnibus approval granted, has been placed on a quarterly basis for review by the Audit Committee. The particulars of contracts/arrangements with related parties referred to in Section 188(1) and (2) of the Companies Act, 2013, are provided in the prescribed Form AOC - 2, appended as Annexure - II to this Boards' Report.



Development in Human Resources and Industrial Relations:

The Company continues to maintain a very cordial and healthy relationship with its workforce across all its units.

The Company is ensuring the best place to work to attract and retain good employees in the Company. The Company continued to strive towards attracting, retaining, training, multiskilling employees. With the increase in workforce due to expansion in business, envisaging the requirement of adequate on-the-job training across the various levels of employees, a major thrust to the training and development of multiskilled certification programmes has been initiated through Presidency college of Hotel Management. Baljee Foundation continues to offer financial support for medical and educational needs of certain category of employees. The Human Resource Team carried out the following programs across the group during the year:

- 1. Online Hospitality Training Program
- 2. Food Festivals to make staff experience cuisines of multiple types
- 3. Plantation drive as an environmental awareness initiative.
- 4. Many Employees were recognized and rewarded with financial benefits under the service bonus program. It helps in recognizing and rewarding key talent and resulting in quality talent retention.

The disclosure pursuant to Section 197 (12) of the Companies Act, 2013 read with Rule 5(2) of the Companies (Appointment and Remuneration of Managerial Personnel) Rules, 2014, (as amended up to date) have been detailed in the **Annexure - III** to this Boards' Report.

Conservation of energy, technology Absorption, Foreign exchange earnings and outgoes:

Your Company is continuously striving towards conservation of energy across all its units and has implemented various Energy Conservation programs and latest technology upgradation measures, your Company also earned foreign currency in Financial Year 2022- 2023, complete details of which has been disclosed in **Annexure - IV** to this Boards 'Report.

Particulars of Loans/Guarantees/Investments:

The Company has not given any Inter Corporate loans during the financial year 2022-23, except for the subsidiaries & associate companies amounting to Rs.2702.64 lakhs, which were duly approved under the applicable provisions of the Companies Act, 2013. Particulars relating to Investments have been detailed in the Notes to Financial Statements, forming part of this Annual Report.

Corporate Governance:

Your Company has been practising the principles of good corporate governance. Pursuant to Securities and Exchange Board of India (Listing Obligations and Disclosure Requirements) Regulations, 2015 ("LODR") (applicable from December 01, 2015), a detailed report on corporate governance is available as a separate section in this Annual Report.

A certificate of the Company Secretary in whole-time practice regarding compliance with the conditions stipulated in the said clause and the LODR is provided separately as an **Annexure** - **A** to the Corporate Governance Report.

Board of Directors and changes thereof during Financial Year 2022 - 2023:

As on March 31, 2023, your Board has following Directors:

S. No.	Name	DIN	Category	Designation
1.	Mr. C. K. Baljee	00081844	Executive	Chairman & Managing Director
2.	Mr. Sunil Sikka	00083032	Non-Executive	Non - Independent Director
3.	Mr. Keshav Baljee	00344855	Non-Executive	Non - Independent Director
4.	Mr. Naveen Jain*	00051183	Non-Executive	Independent Director
5.	Ms. Lilian Jessie Paul**	02864506	Non-Executive	Independent Director
6.	Mr. Bhaskar Pramanik	00316650	Non-Executive	Independent Director
7.	Mr. Ashutosh Chandra	09766619	Non-Executive	Independent Director
8.	Ms. Leena S Pirgal	10042575	Non-Executive	Independent Director

- * Tenure ended on October 24, 2022;
- ** Tenure ended on November 01, 2022.

During the financial year 2022-23 the following changes took place in the Board:

Mr. Naveen Jain was Independent Director of the company whose tenure got over on October 24, 2022.

Mr. Ashutosh Chandra, was appointed as Additional Independent Director w.e.f. October 21, 2022 and the Shareholders of the Company approved his appointment as an Independent Director through postal ballot on February 27, 2023.

Ms. Lilian Jessie Paul was Independent Director of the company whose tenure got over on November 01, 2022.

Ms. Leena S Pirgal, was appointed as Additional Independent Director w.e.f. February 13, 2023 and the Shareholders of the Company approved her appointment as an Independent Director through postal ballot on March 27, 2023.

Committees of the Board:



As on March 31st 2023, your Board has following Statutory Committees:

- a. Audit Committee:
- b. Nomination and Remuneration Committee;
- c. Stakeholders Relationship Committee;

The details of the composition, meetings held during the year, attendance at the meetings and the terms of reference of the above Committees of the Board are provided in the Corporate Governance Report.

Formal Annual evaluation of Board:

Pursuant to section 134 (3) (p) of the Companies Act, 2013 and Rule 8(4) of Companies (Accounts) Rules, 2014, it is mandatory to monitor and review the Board evaluation framework, the Board has carried out peer evaluation of all Board members, annual performance evaluation of its own performance, as well as the evaluation of the working of the Committees of Board as per the criteria laid down in the Nomination and Remuneration Policy. The said policy including above said criteria for the evaluation of the Board, individual Directors including Independent Directors and the Committees of the Board has been laid down in the Corporate Governance Report, which forms part of this report.

Meetings of the Board held during the Year:

During the year under review, your Board met 5 (Five) times on 30.05.2022, 05.08.2022, 21.10.2022, 09.11.2022 and 13.02.2023. All the Board Meetings were conducted in due compliance with Companies Act, 2013 and the Corporate Governance principles specified in the LODR.

Following are the details of Board Meeting and attendance of directors in the Board Meeting:

S. No.	Date	No. of directors entitled to attend the meeting	No. of directors present
1	30.05.2022	6	6
2	05.08.2022	6	6
3	21.10.2022	7	5
4	09.11.2022	5	5
5	13.02.2023	6	6

The details of sitting fees/ remuneration paid to the Directors are disclosed in the Corporate Governance Report.

Board Meetings were conducted in due compliance with Companies Act, 2013 and the Corporate Governance principles specified in the LODR.

Key Managerial Personnel:

The details of KMPs & Management Team of the Company are provided at the cover page of this Annual Report.

Policy on Directors' Appointment & Remuneration:

All the policies pertaining to appointment and remuneration of Directors are available on your Company's website at: http://www.royalorchidhotels.com/investors

Declaration by Independent Directors:

As on March 31, 2023, your Company has following Independent Directors:

- 1. Mr. Bhaskar Pramanik
- 2. Mr. Ashutosh Chandra
- 3. Ms. Leena S Pirgal

In pursuance of Section 149(7) of the Companies Act, 2013, all the three Independent Directors of the Company have submitted, a declaration, under Section 149(6) of the Companies Act, 2013 and Regulation 16(1) (b) of the LODR, that they meet the criteria of independence.

Familiarisation programme for Independent Directors:

The Company has made a familiarisation programme for the Independent Directors, which has been disclosed on Company's website at www.royalorchidhotels.com/investors

Separate Meeting of Independent Directors and performance evaluation of Board by them:

In due compliance with the provisions of Regulation 25(3) of the LODR, a separate meeting of Independent Directors was held on 21.10.2022, to inter alia consider and discuss the performance of Non-Independent Directors, the Chairman and to assess the quality, quantity and timeliness of flow of information between the management of the listed entity and the Board in order to help the Board to perform its duties.

Audit Committee and its Recommendation(s):

In accordance with Section 177 of the Companies Act, 2013, rules made there under and Regulation 18 of the LODR, the Company has duly constituted the Audit Committee, details of which has been disclosed in the Corporate Governance Report forming part of this Annual Report and all recommendations made by the Audit Committee were accepted by the Board.



Nomination and Remuneration Committee:

In accordance with Section 178 of Companies Act, 2013 read with Rule 6 of Companies (Meetings of Board and its Powers) Rules, 2014 and Regulation 19 of LODR, the Company has constituted a Nomination and Remuneration Committee, details of which has been disclosed in the Corporate Governance Report forming part of this Annual Report and also on Company's website at www.royalorchidhotels.com/investors and your Company has also formulated Nomination and Remuneration Policy which is available website of the Company at: https://www.royalorchidhotels.com/investors

Stakeholders' Relationship Committee:

In terms of Section 178 of the Companies Act, 2013 read with Rule 6 of Companies (Meetings of Board and its Powers) Rules, 2014 and Regulation 20 of LODR, the Company has constituted a Stakeholders' Relationship Committee (erstwhile Shareholders' Grievance Committee), details of which, along with terms of reference, has been disclosed in the Corporate Governance Report forming part of this Annual Report and also on Company's website at https://www.royalorchidhotels.com/investors

Auditors:

Statutory Auditor

The Shareholders at their 34th AGM held on 9th November, 2020 approved the appointment of M/s. Walker Chandiok & Co LLP, Chartered Accountants (Firm Registration No. 001076N/N500013) as the Statutory Auditors of the Company to hold the office from the conclusion of this 34th Annual General Meeting till the conclusion of 39th Annual General Meeting of the Company.

The Auditors' Report on the financial statements of the Company for the year ending March 31, 2023 is unmodified i.e. it does not contain any qualification, reservation or adverse remark. The Auditors' Report is enclosed with the financial statements forming part of this Annual Report.

Secretarial Auditor:

Pursuant to the provisions of Section 204 of the Companies Act, 2013 and the Companies (Appointment and Remuneration of Managerial Personnel) Rules, 2014, the Board has appointed Mr. G. Shanker Prasad (ACS 6357), Practicing Company Secretary (COP No. 6450) to undertake the Secretarial Audit of the Company for Financial Year 2022- 2023.

There were no qualifications by the Secretarial Auditor in their Secretarial Audit Report in Form MR-3 for the Financial Year ended 31st March 2023 except those as mentioned below which was due to MCA site whose details are given below:

1. Regulation 17(1) Securities and Exchange Board of India (Listing Obligations and Disclosure Requirements) Regulations, 2015 in respect of the requirements pertaining to the composition of the Board not complied with the failure to appoint the woman director in time.

The Company had paid the fine amount of Rs. 70,800 (Including GST) to the National Stock Exchange ("NSE") and the Bombay Stock Exchange ("BSE") under Regulation 17(1) of the Securities and Exchange Board of India (Listing Obligations and Disclosure Requirements) Regulations, 2015 and company had applied for Waiver of fine on representation that the delay was due to issue in the MCA site i.e. DIN was not getting generated which is required for the appointment of Independent Director.

Therefore, there were a slight delay of few days i.e. 12 Days, due to MCA V3 Portal issues/glitches.

2. Regulation 18(1) Securities and Exchange Board of India (Listing Obligations and Disclosure Requirements) Regulations, 2015 in respect of the requirements pertaining to constitution of the audit committee.

The Company had paid the fine amount of Rs. 28,320 (Including GST) to the National Stock Exchange ("NSE") and the Bombay Stock Exchange ("BSE") under Regulation 18(1) of the Securities and Exchange Board of India (Listing Obligations and Disclosure Requirements) Regulations, 2015 and company had applied for Waiver of fine on representation that the delay was due to issue in the MCA site i.e. DIN was not getting generated which is required for the appointment of Independent Director.

Therefore, there were a slight delay of few days i.e. 12 Days, due to MCA V3 Portal issues/glitches, with respect to constitution of committee.

Regulation 19(1) / 19(2) Securities and Exchange Board of India (Listing Obligations and Disclosure Requirements)
Regulations, 2015 in respect of the requirements pertaining to constitution of nomination and remuneration
committee.

The Company had paid the fine amount of Rs. 28,320 (Including GST) to the National Stock Exchange ("NSE") and the Bombay Stock Exchange ("BSE") under Regulation 19(1)/19(2) of the Securities and Exchange Board of India (Listing Obligations and Disclosure Requirements) Regulations, 2015 and company had applied for Waiver of fine on representation that the delay was due to issue in the MCA site i.e. DIN was not getting generated which is required for the appointment of Independent Director.

Therefore, there were a slight delay of few days i.e. 12 Days, due to MCA V3 Portal issues/glitches, with respect to constitution of committee.



4. Regulation 3(5) & 3(6) SEBI (Prohibition of Insider Trading) Regulations, 2015 were not complied with in that there was one instance of purchase of 425 shares by Mr. Sunil Sikka, Promoter Non-Executive director during the period when trading window was closed.

The Company has reported this incident to the Audit Committee and Explanation received from Mr. Sunil Sikka is that he erroneously missed the closure intimation email sent by the Company and purchased 425 shares on January 02, 2023, after the closure of trading window. The Audit Committee discussed this matter and directed issue of Cautionary Letter, which has been issued by the Compliance Officer of the Company and same has been reported to the stock exchanges on 13-Feb-2023.

The issues faced by the Company along with detailed justification is available at the Waiver Application which is at the website of the Company i.e. www.royalorchidhotels.com/investors.

The aforesaid report is appended as Annexure - V to this Board's Report. The Secretarial Audit Reports of material subsidiaries of the Company are attached as Annexure - VI.

Credit Rating:

The details of the Credit Rating of the Company are given in point no. 10A of the Corporate Governance Report forming part of this Annual Report.

Corporate Social Responsibility:

In accordance with Section 135 of Companies Act, 2013 read with Companies (Corporate Social Responsibility Policy) Amendment Rules, 2021, the provisions of CSR are not applicable to the company. Hence, the disclosure related to CSR are not given in this report.

Sustainability:

In line with the philosophy of ROHL, your Company is committed to following sustainable practices in its operations. The details of the initiatives taken by your Company in this regard are given in **Annexure-IV** attached to this report.

Business Responsibility Report:

The requirement of Business Responsibility Report under clause (f) of sub-regulation (2) of Regulation 34 of Securities and Exchange Board of India (Listing Obligations and Disclosure Requirement) Regulations, 2015 is not applicable to the Company.

Risk Management:

The Company has established an effective Compliance Mechanism to mitigate the risk and will be reviewed by the Board periodically. The Company has adopted Risk Management Policy, pursuant to the provision of Section 134 of the Act, to identify and evaluate business risks and approach for mitigation of such risks. The Company has identified various risks and also has mitigation plans for each risk identified and reviewed periodically.

Insider Trading Regulations:

Based on the requirements under SEBI (Prohibition of Insider Trading) Regulations, 2015 (erstwhile, SEBI (Prohibition of Insider Trading) Regulations, 1992), as amended till date, the Code of Conduct for prevention of Insider Trading and the Code of fair disclosure, as approved by the Board from time to time, are enforced by the Company.

The Company has adopted a Code of Conduct to regulate, monitor and report trading by insiders under the SEBI (Prohibition of Insider Trading) Regulations, 2015. This Code of Conduct also includes code for practices and procedures for fair disclosure of unpublished price sensitive information and this is made available on the Company's website: https://www.royalorchidhotels.com/investors

The objective of this Code is to protect the interest of Stakeholders at large, to prevent misuse of any price sensitive information and to prevent any insider trading activity by dealing in shares of the Company by its Directors, Officers and Designated Employees. The Company also adopts the concept of Closure of Trading Window, to prevent its Directors, Officers, Designated Employees and other employees from trading in the securities of the Company at the time when there is unpublished price sensitive information.

Vigil Mechanism and Whistle Blower Policy:

The Board of Directors of your Company has adopted the Vigil Mechanism and Whistle Blower Policy in compliance with Section 177(9) and (10) of the Companies Act, 2013 and regulations specified under LODR.

The Company has adopted a channel for receiving and redressing of employees' complaints. Under this policy, we encourage our employees to report any reporting of fraudulent financial or other information to the stakeholders, any conduct that results in violation of the Company's Code of Business Conduct. Likewise, under this policy, we have prohibited discrimination, retaliation or harassment of any kind against any employees who, based on the employee's reasonable belief is of the opinion that such conduct or practice have occurred or are occurring. No individual in the Company has been denied access to the Audit Committee or its Chairman.

The Whistle Blower policy can be accessed on your Company's website at the link: https://www.royalorchidhotels.com/investors

The Audit Committee periodically reviews the functioning of this mechanism. This meets the requirement under the said provisions above.



Employees' Stock Options:

Employees' Stock Options represent a reward system based on overall performance of the individual employee and the Company. It helps the Company to attract, retain and motivate the best available talent. This also encourages employees to align individual performances with those of the Company and promotes increased participation by the employees in the growth of the Company.

During the year under review, pursuant to SEBI (Share Based Employee Benefits) Regulations, 2014 (as amended from time to time), no options were granted to the employees.

Your Company has received a certificate from Practicing Company Secretary that the scheme has been implemented in accordance with SEBI (Share Based Employee Benefits) Regulations, 2014. The certificate was placed at the 36th Annual General Meeting for inspection by Members of the Company.

Details required to be provided under Regulation 13 of the SEBI (Share Based Employee Benefits and Sweat Equity) Regulations, 2021 are available on the Company's website at: https://www.royalorchidhotels.com/investors

Directors' Responsibility Statement:

Your Company's Directors make the following statement in terms of Section 134(5) of the Companies Act, 2013, which is to the best of their knowledge and belief and according to the information and explanations obtained by them:

- 1. In the preparation of the Annual Accounts for the year ended March 31, 2023, the applicable accounting standards read with requirements set out under Schedule III to the Act, have been followed and there are no material departures from the same;
- 2. The Directors have selected such accounting policies and applied them consistently and made judgments and estimates that are reasonable and prudent so as to give a true and fair view of the state of affairs of the Company as at March 31, 2023 and of the profit of the Company for the year ended on that date;
- 3. The Directors have taken proper and sufficient care for the maintenance of adequate accounting records in accordance with the provisions of the Act for safeguarding the assets of the Company and for preventing and detecting fraud and other irregularities;
- 4. The Directors have prepared the annual accounts on 'a going concern basis';
- 5. The Directors have laid down internal financial controls to be followed by the Company and that such internal financial controls are adequate and are operating effectively;

Internal Financial Controls and their adequacy:

Your Company has an adequate internal controls system, commensurate with the size and nature of its business. The system is supported by documented policies, guidelines and procedures to monitor business and operational performance which are aimed at ensuring business integrity and promoting operational efficiency. The Company also has an Internal Auditor reporting to the Audit Committee. During the year under review, the Statutory Auditors and Secretarial Auditor have not reported any instances of frauds committed in the Company by its Officers or Employees to the Audit Committee under Section 143(12) of the Act, details of which needs to be mentioned in this Report.

Consolidated Financial Statements:

The Consolidated Financial Statements of the Company and its subsidiaries and associate company prepared in accordance with the Act and applicable Accounting Standards form part of this Annual Report.

For the purpose of preparation of the Consolidated Audited Financial Statements of the Company for the financial year ended March 31, 2023 as per Ind AS, the latest audited financial results of all the subsidiaries and associate company were considered and consolidation was done as per the provisions of Section 129 of the Act.

Annual Return:

Pursuant to Section 92(3) read with section 134(3)(a) of the Companies Act, 2013, copies of the Annual Returns of the Company prepared in accordance with Section 92(1) of the Companies Act, 2013 read with Rule 11 of the Companies (Management and Administration) Rules, 2014 are placed on the website of the Company and is accessible at the web-link: https://www.royalorchidhotels.com/investors

Compliance with secretarial standards on Board Meetings and General Meetings:

The Company has complied with Secretarial Standards issued by the Institute of Company Secretaries of India on Board Meetings and General Meetings.

Payment of Listing Fee and Custodial Fee:

Your Company has paid the both, Annual Listing Fee and Annual Custodial Fee for the Financial Year 2022 - 2023, to the National Stock Exchange ("NSE") and the Bombay Stock Exchange ("BSE") and to National Securities and Depositories Limited (NSDL) and Central Depository Services (India) Limited (CDSL) respectively.

Commission or Remuneration received from Holding or subsidiary Companies:

During the year under review, no Commission or Remuneration was paid to the Executive Directors from Holding/Subsidiary Companies.



Disclosures as per the Sexual Harassment of Women at Workplace (Prevention, Prohibition and Redressal) Act, 2013;

The Company has zero tolerance for sexual harassment at its workplace and in line with the provisions of the Sexual Harassment of Women at Workplace (Prevention, Prohibition and Redressal) Act, 2013 and the Rules there under, your Board of Directors has approved and adopted a "Policy on Prevention of Sexual Harassment at Workplace" to provide equal employment opportunity and is committed to provide a work environment that ensures every woman employee is treated with dignity and respect and afforded equitable treatment.

During the year under review the Company has not received any complaints on sexual harassment. The Company has complied with the Information required under Sexual Harassment of Women at Workplace (Prevention, Prohibition & Redressal) Act, 2013.

Dematerialisation:

The Company's shares are available for dematerialization with both the Depositories viz., National Securities Depository Limited (NSDL) and Central Depository Services (India) Limited (CDSL). About 99.90% of the paid-up equity share capital of the Company has been dematerialized as on 31st March 2023.

Disclosure of Frauds in the Boards' Report under section 143 of the Companies Act, 2013:

During the year under review, your Directors did not observe any contract, arrangement and transaction which could result in a fraud; your Directors hereby take responsibility to ensure you that the Company has not been encountered with any fraud or fraudulent activity during the Financial Year 2022 - 2023.

Policies, Affirmations and Disclosures in line with ROHL's philosophy for adhering to ethical and governance standards and ensure fairness, accountability, responsibility and transparency to all its stakeholders, ROHL inter-alia, has adopted all the applicable policies and codes. The aforesaid policies have been uploaded on the website at: https://www.royalorchidhotels.com/investors

The Details pursuant to Schedule V (A) (2) of SEBI (LODR), 2015 are as follows:

- 1. The company does not have any Holding Company, hence this disclosure is not applicable.
- 2. The loans and advances to Subsidiaries along with name and amounts are given in Note no. 45 to the notes to accounts enclosed in the standalone financials.
- 3. There are no loans and advances given to any Firms / Companies where directors are Interested.
- 4. The Disclosures in the subsidiary Companies to the aforesaid regulations are available in the accounts of the respective subsidiary companies which are available at the website of the company at the following web-link: https://www.royalorchidhotels.com/investors.
- 5. Details of transactions with entities belonging to Promoter/ Promoters Group are given in Note no. 45 to the Notes to Accounts enclosed in the standalone financials.
- 6. The provisions in respect of maintenance of cost records as specified under sub-section (1) of Section 148 of the Act are not applicable to your Company.
- 7. The Directors have devised proper systems to ensure compliance with the provisions of all applicable Secretarial Standards issued by the Institute of Company Secretaries of India and that such systems are adequate and operating effectively.
- 8. During the year under review, no revision was made in the previous financial statements of the Company.
- 9. During the year under review, the Company has not made any application and there are no proceedings pending under the Insolvency and Bankruptcy Code, 2016.
- 10. The Company has not defaulted in repayment of any of its loans with Banks or Financial Institutions and hence the requirement of providing details of difference between amount of the valuation done at the time of one-time settlement and the valuation done while taking loan from the Banks / Financial Institutions along with the reasons thereof is not applicable to the Company.

Other Disclosures

- 1. During the year under review, the Company has not bought its own shares nor has given any loans to its employees (including Key Managerial Personnel) of the Company for purchase of the Company's shares.
- 2. Your Company provides e-voting facility, to all its members to enable them to cast their votes electronically on all resolutions set forth in the Notice. This is pursuant to the Section 108 of the Companies Act, 2013 and Rule 20 of the Companies (Management and Administration) Amendment Rules, 2015.
- 3. Other disclosures with respect to Board's Report as required under the Companies Act, 2013 and the Rules notified thereunder and Securities and Exchange Board of India (Listing Obligations and Disclosure Requirement) Regulations, 2015 are either NIL or NOT APPLICABLE.
- 4. Pursuant to clause q under sub-section 3 of section 134 of the Companies Act, 2013, the statutory disclosures required to be given in the Board's Report which are available in the financial statements are not repeated. They may be referred in the financial statements which forms a part of this Annual Report.



Acknowledgments

Your Directors place on record, their deep sense of appreciation to all Employees, support staff, for adopting to the values of the Company, viz., collaborative spirit, unrelenting dedication and expert thinking, to be an expertise led organization and the Company's Customers for letting us deliver the Company's Mission statement, to help the businesses and societies flourish. The Board also immensely thank all the Shareholders, Investors, Vendors, Service Providers, Bankers and all other Stakeholders for their continued and consistent support to the Company during the year.

Your Directors would like to make a special mention of the support extended by the various Banks, Departments of Government of India, the State Governments, the Tax Authorities, the Ministry of Commerce, Ministry of Tourism, Government of India, Karnataka State Tourism Development Corporation (KSTDC), Ministry of Corporate Affairs, Ministry of Finance, SEBI, NSE and BSE and others and look forward to their continued support in all future endeavors.

For and on behalf of the Board of Directors of Royal Orchid Hotels Limited

Place: Bangalore Date: 07/08/2023 Chander K. Baljee Chairman & Managing Director (DIN: 00081844)



Annexure - I

FORM AOC -1

1 2 3 4 5	Indian Icon Hospitality Private Limited Maruti Comforts & Inn Private Limited Royal Orchid Hyderabad Private	INR INR	04.04.2003	Rs. In lakhs	Rs. In	Rs. In		Surplus)						(loss), net of tax	Loss) for the year		
4	Icon Hospitality Private Limited Maruti Comforts & Inn Private Limited Royal Orchid Hyderabad Private	INR	04.04.2003		lakhs	lakhs	Rs. In lakhs	Rs. In lakhs	Rs. In lakhs	Rs. In lakhs		Rs. In lakhs					
4	Private Limited Maruti Comforts & Inn Private Limited Royal Orchid Hyderabad Private	INR	04.04.2003				1										
4	Inn Private Limited Royal Orchid Hyderabad Private			1,900.41	301.49	-681.78	4,449.94	2,929.82	-	2,621.13	190.32	-	190.32	3.94	194.26	51.07	-
4	Hyderabad Private		21.11.2005	624.97	106.65	511.58	3,009.10	1,765.90	-	2,887.44	558.85	147.49	411.36	-0.29	411.07	65.22	-
	Limited	INR	30.09.2006	177.00	-	-29.79	150.00	2.79	-	-	-0.19	-	-0.19	-	-0.19	100.00	-
5	Royal Orchid South Private Limited	INR	28.03.2007	91.00	-	-104.60	25.42	39.02	-	-	-1.08	-	-1.08	-	-1.08	100.00	ē
•	A B Holdings Private Limited *	INR	01.03.2007	26.00	-	-126.38	143.70	244.08	48.00	-	-0.19	-	-0.19	-	-0.19	100.00	-
6	Royal Orchid Jaipur Private Limited	INR	09.10.2006	124.75	-	32.48	196.43	39.20	-	4.19	2.97	0.63	2.34	-	2.34	100.00	-
7	Royal Orchid Maharashtra Private Limited	INR	05.06.2008	5.00	-	-27.07	232.84	254.91	-	0.27	0.08	-	0.08	-	0.08	100.00	-
8	Royal Orchid Goa Private Limited	INR	05.06.2008	5.00	-	-1.56	3.62	0.18	-	0.27	0.09	-	0.09	-	0.09	100.00	-
9	Royal Orchid Shimla Private Limited	INR	29.05.2008	5.00	-	-1.52	3.65	0.18	-	0.24	0.05	-	0.05	-	0.05	100.00	-
10	Royal Orchid Mumbai Private Limited	INR	20.04.2009	5.00	-	-6.73	-	1.73	-	0.24	0.06	-	0.06	-	0.06	100.00	-
11	Cosmos Premises Private Limited	INR	05.09.2012	37.50	-	2,347.99	2,928.18	542.69	-	2,587.37	1,042.41	266.11	776.30	-0.98	775.32	100.00	-
12	Royal Orchid Associated Hotels Private Limited**	INR	01.10.2007	50.00	-	1,207.57	4,271.79	3,014.22	-	3,769.78	801.15	223.07	578.08	-8.25	569.83	100.00	-
13	J H Builders Private Limited #	INR	18.04.2007	1.00	-	857.45	904.71	46.25	-	-	-10.92	-	-10.92	-	-10.92	50.00	=
14	Ksheer Sagar Buildcon Private Limited #	INR	18.04.2007	1.00	-	858.44	904.71	45.27	-	-	-10.92	-	-10.92	-	-10.92	50.00	-
15	Raj Kamal Buildcon Private Limited #	INR	18.04.2007	1.00	-	858.41	904.71	45.30	-	-	-10.92	-	-10.92	-	-10.92	50.00	-
16	Foreign	@ INR	18.04.2007	0.01				·	·								

Statement pursuant to Section 129 (3) of the Companies Act, 2013 related to Associate Companies and Joint Ventures:

Name of Associates or Joint Ventures	Ksheer Sagar Developers Private Limited
1. Latest audited Balance Sheet Date	31/03/2023
2. Date on which the Associate or Joint Venture was associated or acquired	KSDPL become an Associate Company w.e.f. March 02, 2022
3. Shares of Associate or Joint Ventures held by the company on the year end 31.03.2023	
No.	2,99,99,996
Amount of Investment in Associates or Joint Venture	Rs. 3527.70 (Lakhs)
Extent of Holding (in percentage)	50 % (Including its Subsidiaries holdings)
4. Description of how there is significant influence	50 % shares and out of 7 Directors, 3 Directors are nominees
5. Reason why the associate/Joint venture is not consolidated.	N.A.
6. Net worth attributable to shareholding as per latest audited Balance Sheet	Rs. 377.81 (lakhs)
7. Profit or Loss for the year	
i. Considered in Consolidation	Rs. 228.50 (lakhs)
ii. Not Considered in Consolidation	Rs. 228.50 (lakhs)

Note:

- i. The financial statements of all subsidiaries are drawn upto the same reporting date as that of the Parent Company, i.e., March 31, 2023.
- ii. None of the Subsidiaries has recommended or proposed dividend during the year.
- iii. The above format has been adopted from the Companies (Accounts) Amendment Rules, 2016
- iv. The shareholding per cent also includes the beneficial holding of Royal Orchid Hotels Limited.
- * Investment column denotes investment in Royal Orchid Associated Hotels Private Limited.
- # Subsidiary by Board majority.
- ** Held by AB Holdings Private Limited (i.e. Subsidiary of Subsidiary).
- Foreign Subsidiary is situated at Tanzania and their home currency is Tanzanian Shilling. Reported above in Indian Rupees at conversion rate of 1 TZS = INR 0.035137 as on 31.03.2023.

Annexure - II

FORM NO. AOC - 2

(Pursuant to clause (h) of sub-section (3) of Section 134 of the Act and Rule 8(2) of the Companies (Accounts) Rules, 2014)

Form for Disclosure of particulars of contracts/arrangements entered into by the company with related parties referred to in sub- section (1) of section 188 of the Companies Act, 2013 including certain arm's length transaction under third proviso thereto.

Details of contracts or arrangements or transactions not at Arm's length basis: NIL

Details of contracts or arrangements or transactions at Arm's length basis: The Major contracts covered/entered during the current year are given below and detailed in note no 45 of the Standalone Financial Statements and note no 48 of the Consolidated Financial Statements

S. No.	Name of related Party	Nature of Relationship	Nature of contract/ arrangements / transaction	Duration of contract/ arrangements / transaction	Salient terms of the contracts or arrangements or transaction including the value, if any	Date of approval by the Board (via Admin Committee)	Amount paid as advance, if any
1.	Presidency Educational Trust	Related Company	Lease Deed	01.04.2021 to 31.03.2026	Lease Deed b/w ROHL & Presidency Educational Trust. Rs. 0 Rent only Lease Deposit of Rs. 30 lakhs	17.06.2021	NIL
2	Multi Hotels Ltd	Wholly owned Subsidiary Company	Loan	Dated 17.06.2021	Interest Free Loan upto Rs. 20 Crores to be given by ROHL to Multi Hotels as and when funds are required and the resolution will be approved by Administrative Committee of Board of Directors of ROHL	17.06.2021	NIL
3	Baljees Hotels & Real Estates Private Limited	Related Company	Loan	21.03.2022 to 20.03.2024	Extension of term for repayment of Loan for sum of Rs. 3,25,00,000/- at 10.55% p.a for another 24 months	17.06.2021	NIL
4	Hotel Staylonger Private limited	Related Company	Loan	20.03.2022 to 19.03.2024	Extension of term for repayment of Loan for sum of Rs. 75,00,000/-* at 10.55% p.a for another 24 months	17.06.2021	NIL
5	Mr. C K Baljee	Chairman & Managing Director	Loan	22.03.2022 to 21.03.2024	Extension of term for repayment of Loan for sum of Rs. 1,00,00,000/-* at 10.55% p.a for another 24 months	17.06.2021	NIL
6	Cosmos Premises Pvt Ltd	Subsidiary Company	Agreement	Dated 17.06.2021 On Going	Addendum to Hotel Operation Agreement	17.06.2021	NIL
7	Hotel Stay Longer Pvt Ltd	Related Company	Rent	01.10.2021 to 31.03.2022	Rent of Rs. 15 lacs p.m. plus municipal taxes	11.11.2021	NIL
8	Baljees Hotels & Real Estates Private Limited	Related Company	Loan	26.11.2021 to 25.11.2023	Loan for Rs. 3,10,00,000/- at 10.55% p.a. for 2 years	11.11.2021	NIL
9	Hotel Stay Longer Pvt Ltd	Related Company	Loan	25.11.2021 to 24.11.2023	Loan for Rs. 80,00,000/- at 10.55% p.a. for 2 years	11.11.2021	NIL

10	Baljees Hotels & Real Estates Private Limited	Related Company	Loan	25.11.2021 to 24.11.2023	Loan for Rs. 10,06,00,000/-* at 18% p.a. for 2 years	21.08.2021	NIL
11	Maruti Comforts & Inn Pvt Ltd	Subsidiary Company	Corporate Guarantee & Security	Dated 18.04.2022 On Going	ROHL gave corporate guarantee & security for loan amount of Rs. 15,00,00,000/- (Rupees Fifteen Crores Only) which was given by HDFC Bank to Maruti Comforts & Inn Pvt Ltd	05.02.2022 (Approved by the Admin Committee which was authorized by the Board)	NIL
12	Icon Hospitality Pvt Ltd	Subsidiary Company	Pledge Agreement	Dated 29.04.2022 On Going	ROHL gave corporate guarantee & security for loan amount of Rs. 22,97,00,000/- (Rupees Twenty Two Crores Ninety Seven Lakhs Only) which was given by TATA CAPITAL FINANCIAL SERVICES LIMITED to Icon Hospitality Pvt Ltd	25.04.2022	NIL
13	Hotel Staylonger Private Limited And Baljees Hotels and Real Estates Private Limited	Related Company	Lease	01.04.2022 to 30.06.2023	 Lease Commencement Date: April 01, 2022 Term of the Lease: 15 Months Lease Rent for the property located at No.11, Shivajinagar, Bangalore Rs. 25,00,000/- per month from plus municipal taxes wef (April 01, 2022) 	30.05.2022	
14	Ksheer Sagar Developers Private Limited	Associate Company	Corporate Guarantee	Dated 06.04.2016	Corporate Guarantee of Rs. 45 Crores	28.01.2016	NIL

Note:

- The duration of contract/arrangements/transaction date is date of original or renewed date of respective transaction given.
 All the aforesaid transactions are approved/ratified/recommended by the Audit Committee.
- Reimbursement including online booking payments are not covered above but their details are available for inspection at the registered office of the Company.

^{*} The above is the original amount of loans as per the agreement their outstanding balance as on 31st March, 2023 is available in the note no 45 to the standalone account.

Annexure - III

Particulars of employees Information as per Rule 5(1) of Chapter XII, Companies (Appointment and Remuneration of Managerial Personnel) Rules, 2014

	her				
i.	The ratio of Remuneration of each Director to the median				
	remuneration of the employees of the Company for the financial Year;		Name of the Directors	Ratio	to the Median
			N.A.	N.A.	
		No	one of the Director	s other	than Managing
		Di	rector are being pa	aid any	remuneration apart
			eetings	DOdiu a	ina Committee
ii.	The percentage increase in remuneration of each director, chief financial officer, company secretary in the financial				
	year;	•	Name		Percentage increase of
			C. K. Baljee		-
			Managing Directo	or	9%
			Chief Financial C	Officer	
			Ranabir Sanyal Company Secreta	arv &	10%
			Compliance	,	
			Officer		
iii.	Percentage increase in the median remuneration of employees in the financial year;			9.75%	
iv.	Number of employees including contractual on the rolls of company;		958	staff Av	erage per month
٧.	Average percentile increase already made in the salaries of employees other than the managerial personnel in the last financial year and its comparison with the percentile increase in the managerial remuneration and justification thereof and point out if there are any exceptional circumstances for			Nil	
	increase in the managerial remuneration;				
vi.	The key parameters for any variable component of remuneration availed by the directors;			NA	
vii.	Affirmation that the remuneration is as per the remuneration policy of the company			Yes	
viii.	No of employee drawing remuneration of Rs. 8.50 Lacs per month or Rs. 1.02 Crores per year or at a rate which, in the aggregate, is in excess of that drawn by the managing director or whole- time director or manager and employees holding by himself or along with his spouse and dependent children, more than two percent of the equity shares of the Company.			Nil	



Annexure - IV

CONSERVATION OF ENERGY, TECHNOLOGY ABSORPTION & FOREIGN EXCHANGE EARNINGS AND OUTGO.

Section 134(3) (m) of the Companies Act, 2013 read with, Rule 8(3) of The Companies (Accounts) Rules, 2014 Your company is continuously striving towards conservation of energy across all its units and has implemented various Energy Conservation programs and latest technology upgradation measures including:

A. Conservation of energy:

- Steps taken or impact on conservation of energy: The Operations of your company are not energy intensive. However adequate measure has been initiated to reduce energy consumption further by implementing the additional measures are various hotels in the group:
 - 1. Installation of STP / ETP Plant with tertiary system for final treatment and utilization of treated water for cooling tower, flushing, landscaping and cleaning purpose.
 - Centralized Air-conditioning chillers system, waste heat dissipated in the cooling tower is captured in the de-super heater and hot water is generated for domestic use and utilized in Guest room and public area.
 - 3. Replacement of Inefficient / Defective Water Cooled chilled water Air-conditioning Plant.
 - 4. Replacement of Water cooled chilled water Air- conditioning Plant with low efficiency and beyond repair condition to VRV System to enhance efficiency and reduce energy consumption.
 - 5. Replacement of Rusted MS Chilled water pipe to PPR Pipeline to increase life and efficiency.
 - 6. Replacement of Rusted Hot water & Cold water Pipeline with CPVC Pipeline to increase life and efficiency and reduce operating cost.
 - VRV & VRF Air conditioning system installed in New Hotels less than 100 rooms for conserving energy.
 - 8. Replacing inefficient AHU & FCU with Efficient units to conserve energy.
 - 9. In place of HSD/LPG fired boilers, we are using heat pump to generate hot water which has resulted in giving us 70% saving on the boiler fuel cost and the cold air which comes out of the heat pump is used as treated fresh air and pumped into the back area or Guest area, thereby giving double advantage on energy conservation.
 - 10. Extensive drive has been taken in replacing high energy consuming Incandescent lamp, Halogen lamp, and Metal Halide & Sodium Vapor lamp to COB LED.
 - 11. Natural Light is introduced into the building space to reduce the lighting electricity consumption.
 - 12. Occupancy sensors are provided for lighting and ACin public area, Back of the house, Toilets, Gym, and Staircase etc.
 - 13. Dawn & Dusk Sensor, Analog & Digital Timers are used for street lights, Hotel Periphery lights, Building focus lights, Hoardings, Signage's etc.
 - 14. Energy audit, Environment audits are regularly carried out and the recommendations are implemented which gives good returns and reduces operation cost.
 - 15. Rolling out extracts from HACCP, ISO14001, and Green Globe etc.
 - 16. Implementation of Total Productive Maintenance -Japanese Concept for upkeep / Operational efficiency of Plant and machinery, Kitchen equipment, Guest Area, Back Area & public area.
 - 17. Implementation of Green Building requirements ina phased manner.
 - 18. Implementation of Balance score card for development of Process to improve operational efficiency.
 - 19. Building Management System is installed for efficient operation of engineering system.
 - 20. Smart LED TV's are installed in the guest room to meet the present requirement of the guest and reduce energy consumption.
 - 21. All New hotel projects have achieved 100% LED Lighting for energy conservation.
 - 22. Rain water harvesting is implemented for water conservation and water conservation program is implemented across the group.
 - 23. All the cold equipment's purchased for new upcoming hotels use eco-friendly Refrigerant Gas.
 - 24. All the hotel room we are using only energy efficient Absorption system minibar bar Refrigerators.
 - 25. In all the buffet counters we have replace the fuel usage with energy efficient induction heating.
 - New VFD Driven energy efficient Screw chillers installed, phasing out old chillers which consumes high energy.
 - 27. Conventional Hydropenomatic systems replaced with Latest VFD Driven Hydropenomatic system.
 - 28. Replacing of OLD Transformer & Old DG Set is in done with to increase the Electrical operational efficiency
 - 29. Incorporating OLTC For Newly installed transformer to save energy
 - 30. Introduced servo stabilizer in Cities where the power quality is not good.
 - 31. Optimum utilization of Maximum Demand by introducing MD Controllers.
 - 32. RO system is installed in all the hotels for drinking water, thereby reducing the cost on purchase of Mineral Water Bottles.
 - 33. Replacement of defective & Week chilled water pipeline insulation to increase the efficiency of the centralized system.
 - 34. Upgradation of power factor panels to maintain the Power factor at the efficient level.
 - 35. Replacement of Old Split unit to efficient 5 star & inverter split unit across the group.
- ii. Steps taken by the Company for utilizing alternate sources of energy:
 - 1. Solar System for hot water generation and lighting is implemented at various hotels.
 - 2. In staff cafeterias we are using eco-friendly cooking units with pellets.
 - 3. Solar panels have been installed at appropriate places.
 - 4. Rain water harvesting is done to re-activated the old and abandoned bore wells
 - 5. Rain water harvesting is done and water is used for Gardening, Cleaning and for cooling tower condenser circulation.
- iii. The capital investment in energy conservation equipment: Rs. 70 Lakhs.



- Technology absorption
 i. Efforts made towards technology absorption: The Company continues to absorb and upgrade modern technologies and advances hotel management techniques in various guest contact areas
 - ii. The benefits derived like product improvement

C. Foreign Exchange Earnings and Outgoes
For the Financial Year ended March 31, 2023, the Foreign Exchange Earnings is Rs. 4,95,08,980 and the Foreign Exchange Outgo is 71,15,709.



Annexure - V

G. SHANKER PRASAD ACS ACMA PRACTISING COMPANY SECRETARY

#10, AG's Colony, Anandnagar, Bangalore - 560024 Tel: 080 42146796
E-mail: gsp@graplind.com

SECRETARIAL AUDIT REPORT

FOR THE FINANCIAL YEAR ENDED 31st MARCH 2023

[Pursuant to section 204(1) of the Companies Act, 2013 and Rule No.9 of the Companies (Appointment and Remuneration of Managerial Personnel) Rules, 2014]

To,

The Members.

Royal Orchid Hotels Limited, CIN: L55101KA1986PLC007392

No -1, Golf Avenue, Adjoining KGA Golf Course,

Airport Road, Bangalore KA 560008

I have conducted the secretarial audit of the compliance of applicable statutory provisions and the adherence to good corporate practices by Royal Orchid Hotels Limited (hereinafter called the "Company"). The Secretarial Audit was conducted in a manner that provided me a reasonable basis for evaluating the corporate conducts/statutory compliances and expressing my opinion thereon.

Based on my verification of the Company's books, papers, minute books, forms and returns filed and other records maintained by the company and also the information provided by the Company, its officers, agents and authorized representatives during the conduct of secretarial audit, I hereby report that in my opinion, the company has, during the audit period covering the financial year ended on 31st March 2023 complied with the statutory provisions listed hereunder and also that the Company has proper Board-processes and compliance-mechanism in place to the extent, in the manner and subject to the reporting made hereinafter.

I have examined the books, papers, minute books, forms and returns filed and other records maintained by the Company for the financial year ended on 31st March 2023 according to the provisions of:

- i. The Companies Act, 2013 (the Act) and the rules made thereunder and the applicable provisions of Companies Act, 1956.
- ii. The Securities Contracts (Regulation) Act, 1956 ('SCRA') and the rules made thereunder;
- iii. The Depositories Act, 1996 and the Regulations and Bye-laws framed thereunder;
- iv. Foreign Exchange Management Act, 1999 and the rules and regulations made thereunder to the extent of Foreign Direct Investment, Overseas Direct Investment and External Commercial Borrowings;
- v. The following Regulations and Guidelines (and any amendments thereto) prescribed under the Securities and Exchange Board of India Act, 1992 ('SEBI Act') to the extent applicable:
 - a) The Securities and Exchange Board of India (Substantial Acquisition of Shares and Takeovers) Regulations, 2011;
 - b) The Securities and Exchange Board of India (Prohibition of Insider Trading) Regulations, 2015;
 - c) The Securities and Exchange Board of India (Issue of Capital and Disclosure Requirements) Regulations, 2009 and The Securities and Exchange Board of India (Issue of Capital and Disclosure Requirements) Regulations 2018:
 - d) The Securities and Exchange Board of India (Share Based Employee Benefits and Sweat Equity) Regulations, 2021;
 - e) The Securities and Exchange Board of India (Issue and Listing of Debt Securities) Regulations, 2008;
 - f) The Securities and Exchange Board of India (Registrars to an Issue and Share Transfer Agents) Regulations, 1993 regarding the Companies Act and dealing with client;
 - g) The Securities and Exchange Board of India (Listing Obligations and Disclosure Requirement) Regulations 2015.
 - h) The Securities and Exchange Board of India (Buyback of Securities) Regulations, 1998 and The Securities and Exchange Board of India (Buyback of Securities) Regulations, 2018,



- vi. The other laws specifically applicable to the Company:
 - a) Food Safety and Standards Act, 2006 and Food Safety and Standards Rules, 2011
 - b) Food Safety and Standards (Packing & Labelling) Regulations, 2011.

For the purpose of examining adequacy of compliances with other applicable laws reliance has been placed on the Compliance Certificate issued by the officials of the Company, at each Board Meeting, based on the report received by the Company from its hotels and service units etc. as part of the Company's Compliance Management and Reporting System. Based on the aforesaid internal compliance certificates, we are of the opinion that the Company has generally complied with the Deposit of Provident Fund, Employee State Insurance, Employee Deposit Linked Insurance and other employee related statutory dues and applicable stipulations pertaining to the Payment of Wages Act, Minimum wages Act, Contract Labour (Regulation and Abolition) Act and other related legislations.

However, notices received from the statutory authorities, if any, are reported as part of Board process for compliance reporting and appropriate action is taken from time to time.

I have also examined compliance with the applicable clauses of the Secretarial Standards 1 and 2 issued by The Institute of Company Secretaries of India.

During the period under review the Company has complied with the provisions of the Act, Rules, Regulations, Guidelines and Standards mentioned above *except those which are mentioned in Annexure A*.

I further report that:

- The Board of Directors of the Company is duly constituted with proper balance of Executive Directors, Non-Executive Directors, Independent Directors, and Women Directors. The changes in the composition of the Board of Directors that took place during the period under review were carried out in compliance with the provisions of the Act.
- Adequate notice was given to all Directors to schedule the Board/ Committee meeting, agenda and detailed notes on agenda were duly sent and a system exists for seeking and obtaining further information and clarifications on the agenda items before the meeting and for meaningful participation at the meeting.
- The decisions at the Board meetings were carried with requisite majority/taken unanimously and the related discussions were duly recorded in the minutes.

I further report that there are adequate systems and processes in the Company commensurate with the size and operations of the Company to monitor and ensure compliance with applicable laws, rules, regulations and guidelines.

An Order was issued by SEBI alleging violation of the provisions of the SEBI Act, 1992, SEBI (Listing Obligations and Disclosure Requirements) Regulations, 2015 and SEBI (Prohibition of Fraudulent and Unfair Practices relating to Securities Market) Regulations, 2003. The impugned Order further issued directions in the nature of final order, *inter alia* calling upon the company to prepare its financial statements for FY 2022-2023 considering Ksheer Sagar Developers Private Limited as its subsidiary and also to prepare a report detailing the changes to the consolidated financial statement for the FY 2021-2022 and its impact within one month of the Order. However, the company had appealed against this Order and the Hon'ble SAT has stayed the aforesaid Order of the SEBI.

G. Shanker Prasad ACS No.: 6357 CP No: 6450

PR: 1366/2021 Place: Bengaluru Date: 28/07/2023

UDIN: A006357E000697883

This report is to be read with our letter of even date Annexure-B and forms an integral part of this report.



Annexure -A

1. Regulation 17(1) Securities and Exchange Board of India (Listing Obligations and Disclosure Requirements) Regulations, 2015 in respect of the requirements pertaining to the composition of the Board not complied with the failure to appoint the woman director in time.

The company has represented that the delay was due to problems in the working of the MCA official website because of which generating DIN for the proposed appointee was delayed and hence the consequent delay of 12 days in the appointment of the Woman Independent Director.

2. Regulation 18(1) Securities and Exchange Board of India (Listing Obligations and Disclosure Requirements) Regulations, 2015 in respect of the requirements pertaining to constitution of the audit committee.

The company has represented that the delay was due to problems in the working of the MCA official website because of which generating DIN for the proposed appointee was delayed and hence the consequent delay of 12 days in the appointment of the Woman Independent Director and the respective committee constitution.

3. Regulation 19(1) 19(2) Securities and Exchange Board of India (Listing Obligations and Disclosure Requirements) Regulations, 2015 in respect of the requirements pertaining to constitution of nomination and remuneration committee.

The company has represented that the delay was due to problems in the working of the MCA official website because of which generating DIN for the proposed appointee was delayed and hence the consequent delay of 12 days in the appointment of the Woman Independent Director and the respective Committee constitution.

4. Regulation 3(5) & 3(6) SEBI (Prohibition of Insider Trading) Regulations, 2015 were not complied with in that there was one instance of purchase of 425 shares by Mr. Sunil Sikka, Promoter Non-Executive director during the period when trading window was closed to the said directors and same has been reported to the stock exchanges too.



Annexure - B

To,

The Members

Royal Orchid Hotels Limited,

CIN: L55101KA1986PLC007392

No -1, Golf Avenue, Adjoining KGA Golf Course,

Airport Road, Bangalore KA 560008

Our report of even date is to be read along with this letter.

1. The maintenance of secretarial records is the responsibility of the management of the company. My responsibility is to express an opinion on these secretarial records based on my audit.

2. I have followed the audit practices and processes as were appropriate to obtain reasonable assurance about the correctness of the contents of the secretarial records. The verification was done on test basis to ensure that correct facts are reflected in secretarial records. I believe that the processes and practices, I followed provide a reasonable basis for my opinion.

3. I have not verified the correctness and appropriateness of financial records and books of accounts of the company.

4. Wherever required, I have obtained the Management representation about the compliance of laws, rules and regulations and happening of events etc.

5. The compliance of the provisions of Corporate and other applicable laws, rules, regulations, standards is the responsibility of management. My examination was limited to the verification of procedures on test basis.

6. The Secretarial Audit report is neither an assurance as to the future viability of the company nor of the efficacy or effectiveness with which the management has conducted the affairs of the company.

G. Shanker Prasad ACS No.: 6357 CP No: 6450 PR:1366/2021

Place: Bengaluru Date: 28/07/2023



Annexure - VI

G. SHANKER PRASAD ACS ACMA PRACTISING COMPANY SECRETARY

#10, AG's Colony, Anandnagar, Bangalore - 560024 Tel: 080 42146796 E-mail: gsp@graplind.com

SECRETARIAL AUDIT REPORT

FOR THE FINANCIAL YEAR ENDED MARCH 31, 2023

[Pursuant to section 204 (1) of the Companies Act, 2013 and Rule No. 9 of the Companies (Appointment and Remuneration of Managerial Personnel) Rules, 2014]

To,
The Members,
Icon Hospitality Private Limited,
The Central Park, No.47/1, Dickenson Road,
Bangalore, Karnataka-560 042

I have conducted the secretarial audit of the compliance of applicable statutory provisions and the adherence to good corporate practices by Icon Hospitality Private Limited (hereinafter called the "Company"). The Secretarial Audit was conducted in a manner that provided me a reasonable basis for evaluating the corporate conducts/statutory compliances and expressing my opinion thereon.

Based on my verification of the Company's books, papers, minute books, forms and returns filed and other records maintained by the company and also the information provided by the Company, its officers, agents and authorized representatives during the conduct of secretarial audit, I hereby report that in my opinion, the company has, during the audit period covering the financial year ended March 31, 2023 complied with the statutory provisions listed hereunder and also that the Company has proper Board-processes and compliance-mechanism in place to the extent, in the manner and subject to the reporting made hereinafter.

I have examined the books, papers, minute books, forms and returns filed and other records maintained by the Company for the financial year ended March 31, 2023 according to the provisions of:

- i. The Companies Act, 2013 (the Act) and the rules made there under and the applicable provisions of Companies Act, 1956.
- ii. The Securities Contracts (Regulation) Act, 1956 ('SCRA') and the rules made thereunder; (Not applicable to the Company during the reporting period)
- iii. The Depositories Act, 1996 and the Regulations and Bye-laws framed thereunder; (Notapplicable to the Company during the reporting period) or eign Exchange Management Act, 1999 and the rules and regulations made thereunder to the extent of Foreign Direct Investment, Overseas Direct Investment and External Commercial Borrowings; (Not applicable to the Company during the reporting period)
- iv. The following Regulations and Guidelines (and any amendments thereto) prescribed under the Securities and Exchange Board of India Act, 1992 ('SEBI Act') to the extent applicable: (Notapplicable to the Company during the reporting period)
 - The Securities and Exchange Board of India (Substantial Acquisition of Shares and Takeovers) Regulations, 2011;
 - b) The Securities and Exchange Board of India (Prohibition of Insider Trading) Regulations, 2015;
 - c) The Securities and Exchange Board of India (Issue of Capital and Disclosure Requirements) Regulations, 2009 and The Securities and Exchange Board of India (Issue of Capital and Disclosure Requirements) Regulations 2018;
 - d) The Securities and Exchange Board of India (Share Based Employee Benefits) Regulations, 2014;



- e) The Securities and Exchange Board of India(Issue and Listing of Debt Securities) Regulations, 2008;
- f) The Securities and Exchange Board of India (Registrars to an Issue and Share Transfer Agents) Regulations, 1993 regarding the Companies Act and dealing with client;
- g) The Securities and Exchange Board of India (Listing Obligations and Disclosure Requirement) Regulations 2015.
- h) The Securities and Exchange Board of India (Buyback of Securities) Regulations, 1998 and The Securities and Exchange Board of India (Buyback of Securities) Regulations, 2018.
- v. The other laws specifically applicable to the Company:
 - a) Food Safety and Standards Act, 2006 and Food Safety and Standards Rules, 2011
 - b) Food Safety and Standards (Packing & Labelling) Regulations, 2011.

For the purpose of examining adequacy of compliances with other applicable laws reliance has been placed on the Compliance Certificate issued by the officials of the Company, at each BoardMeeting, based on the report received by the Company from its hotels and service units etc. as part of the Company's Compliance Management and Reporting System. Based on the aforesaid internal compliance certificates, we are of the opinion that the Company has generally compliedwith the Deposit of Provident Fund, Employee State Insurance, Employee Deposit Linked Insurance and other employee related statutory dues and applicable stipulations pertaining to the Payment of Wages Act, Minimum wages Act, Contract Labour (Regulation and Abolition) Act and other related legislations.

However, notices received from the statutory authorities, if any, are reported as part of Board process for compliance reporting and appropriate action is taken from time to time.

I have also examined compliance with the applicable clauses of the Secretarial Standards 1 and 2 issued by The Institute of Company Secretaries of India.

During the period under review the Company has complied with the provisions of the Act, Rules, Regulations, Guidelines and Standards mentioned above.

I further report that:

The Board of Directors of the Company is duly constituted with proper balance of Executive Directors, Non-Executive Directors and Independent Directors. The changes in the composition of the Board of Directors that took place during the period under review were carried out in compliance with the provisions of the Act.

Adequate notice was given to all Directors to schedule the Board/ Committee meeting, agenda and detailed notes on agenda were sent at least seven days in advance, and a system exists for seeking and obtaining further information and clarifications on the agenda items before the meeting and for meaningful participation at the meeting.

The decisions at the Board meetings were carried with requisite majority/taken unanimously and the related discussions were duly recorded in the minutes.

There are adequate systems and processes in the Company commensurate with the size and operations of the Company to monitor and ensure compliance with applicable laws, rules, regulations and guidelines.

G. Shanker Prasad ACS No. 6357 CP No. 6450

Place: Bengaluru Date: 26/07/2023

UDIN: A006357E000684529

This report is to be read with our letter of even date (Part I) of the Annexure and forms an integral part of this report.



(Part I) of the Annexure

To,
The Members
Icon Hospitality Private Limited,
The Central Park, No.47/1, Dickenson Road,
Bangalore, Karnataka-560 042

Our report of even date is to be read along with this letter.

- 1. The maintenance of secretarial records is the responsibility of the management of the company. My responsibility is to express an opinion on these secretarial records based onmy audit.
- 2. I have followed the audit practices and processes as were appropriate to obtain reasonable assurance about the correctness of the contents of the secretarial records. The verification was done on test basis to ensure that correct facts are reflected in secretarial records. I believe that the processes and practices, I followed provide a reasonable basisfor my opinion.
- 3. I have not verified the correctness and appropriateness of financial records and books of accounts of the company.
- 4. Wherever required, I have obtained the Management representation about the compliance of laws, rules and regulations and happening of events etc.
- 5. The compliance of the provisions of Corporate and other applicable laws, rules, regulations, standards is the responsibility of management. My examination was limited to the verification of procedures on test basis.
- 6. The Secretarial Audit report is neither an assurance as to the future viability of the company nor of the efficacy or effectiveness with which the management has conducted the affairs of the company.

G. Shanker Prasad ACS No. 6357 CP No. 6450

Place: Bengaluru Date: 26/07/2023

UDIN: A006357E000684529



GOPICHAND ROHRA FCS, MICA PRACTISING COMPANY SECRETARY 10, AG's Colony, Anandnagar, Bangalore - 560024 Tel: 080 42146796 E-mail: gopichandrohra@gmail.com

SECRETARIAL AUDIT REPORT FOR THE FINANCIAL YEAR ENDED MARCH 31, 2023 [Pursuant to section 204 (1) of the Companies Act, 2013 and Rule No. 9 of the Companies (Appointment and Remuneration of Managerial Personnel) Rules, 2014]

To,

The Members,

ROYAL ORCHID ASSOCIATED HOTELS PRIVATE LIMITED,

No 1, Golf Avenue, Adjoining KGA Golf CourseAirport Road Bangalore

KA- 560008

I have conducted the secretarial audit of the compliance of applicable statutory provisions and the adherence to good corporate practices by ROYAL ORCHID ASSOCIATED HOTELS PRIVATE LIMITED (U55101KA2006PTC040290) (hereinafter called the "Company"). The Secretarial Audit was conducted in a manner that provided me a reasonable basis for evaluating the corporate conducts/statutory compliances and expressing my opinion thereon.

Based on my verification of the Company's books, papers, minute books, forms and returns filed and other records maintained by the company and also the information provided by the Company, its officers, agents and authorized representatives during the conduct of secretarial audit, I hereby report that in my opinion, the company has, during the audit period coveringthe financial year ended March 31, 2023 complied with the statutory provisions listed hereunder and also that the Company has proper Board-processes and compliance-mechanism in place to the extent, in the manner and subject to the reporting made hereinafter.

I have examined the books, papers, minute books, forms and returns filed and other records maintained by the Company for the financial year ended March 31, 2023 according to the provisions of:

- i. The Companies Act, 2013 (the Act) and the rules made there under and the applicable provisions of Companies Act, 1956.
- ii. The Securities Contracts (Regulation) Act, 1956 ('SCRA') and the rules made thereunder; (Not applicable to the Company during the reporting period)
- iii. The Depositories Act, 1996 and the Regulations and Bye-laws framed thereunder; (Notapplicable to the Company during the reporting period)
- iv. Foreign Exchange Management Act, 1999 and the rules and regulations made thereunder to the extent of Foreign Direct Investment, Overseas Direct Investment and External Commercial Borrowings; (Not applicable to the Company during the reporting period)
- v. The following Regulations and Guidelines (and any amendments thereto) prescribed under the Securities and Exchange Board of India Act, 1992 ('SEBI Act'); (Not applicable to the Company during the reporting period)
 - The Securities and Exchange Board of India (Substantial Acquisition of Shares and Takeovers) Regulations, 2011;
 - b) The Securities and Exchange Board of India (Prohibition of Insider Trading) Regulations, 2015;
 - The Securities and Exchange Board of India (Issue of Capital and Disclosure Requirements) Regulations,
 2009 and The Securities and Exchange Board of India (Issue of Capital and Disclosure Requirements)
 Regulations 2018 and amendments from time to time;
 - d) The Securities and Exchange Board of India (Share Based Employee Benefits) Regulations, 2014;
 - e) The Securities and Exchange Board of India (Issue and Listing of Debt Securities) Regulations, 2008;
 - f) The Securities and Exchange Board of India (Registrars to an Issue and Share Transfer Agents) Regulations, 1993 regarding the Companies Act and dealing with client;
 - g) The Securities and Exchange Board of India (Listing Obligations and Disclosure Requirement) Regulations 2015.
 - h) The Securities and Exchange Board of India (Buyback of Securities) Regulations, 1998 and the Securities and Exchange Board of India (Buyback of Securities) Regulations, 2018.



- vi. The other laws specifically applicable to the Company:
 - a) Food Safety and Standards Act, 2006 and Food Safety and Standards Rules, 2011
 - b) Food Safety and Standards (Packing & Labelling) Regulations, 2011.

For the purpose of examining adequacy of compliances with other applicable laws reliance has been placed on the Compliance Certificate issued by the officials of the Company, at each Board Meeting, based on the report received by the Company from its hotels and service units etc. as part of the Company's Compliance Management and Reporting System. Based on the aforesaid internal compliance certificates, we are of the opinion that the Company has generally complied with the Deposit of Provident Fund, Employee State Insurance, Employee Deposit Linked Insurance and other employee related statutory dues and applicable stipulations pertaining to the Payment of Wages Act, Minimum wages Act, Contract Labour (Regulation and Abolition) Act and other related legislations.

However, notices received from the statutory authorities, if any, are reported as part of Board process for compliance reporting and appropriate action is taken from time to time.

I have also examined compliance with the applicable clauses of the Secretarial Standards 1 and 2 issued by The Institute of Company Secretaries of India.

During the period under review the Company has complied with the provisions of the Act, Rules, Regulations, Guidelines and Standards mentioned above.

I further report that:

The Board of Directors of the Company is duly constituted with proper balance of Executive Directors and Non-Executive Directors. The changes in the composition of the Board of Directors that took place during the period under review were carried out in compliance with the provisions of the Act.

Adequate notice was given to all Directors to schedule the Board Meeting, agenda and detailed notes on agenda were sent at least seven days in advance, and a system exists for seeking and obtaining further information and clarifications on the agenda items before the meeting and formeaningful participation at the meeting.

The decisions at the Board meetings were carried with requisite majority/taken unanimously and the related discussions were duly recorded in the minutes.

There are adequate systems and processes in the Company commensurate with the size and operations of the Company to monitor and ensure compliance with applicable laws, rules, regulations and guidelines.

 Place: Bengaluru
 Gopichand Rohra

 Date: 28-07-2023
 ACS No.: 974

 UDIN: F000974E000698825
 CP No.: 44

This report is to be read with our letter of even date (Annexure) and forms an integral part of this report.



Annexure

To, The Members ROYAL ORCHID ASSOCIATED HOTELS PRIVATE LIMITED, No 1, Golf Avenue, Adjoining KGA Golf Course Airport Road Bangalore KA- 560008

Our report of even date is to be read along with this letter.

- 1. The maintenance of secretarial records is the responsibility of the management of the company. My responsibility is to express an opinion on these secretarial records based on my audit.
- 2. I have followed the audit practices and processes as were appropriate to obtain reasonable assurance about the correctness of the contents of the secretarial records. The verification was done on test basis to ensure that correct facts are reflected in secretarial records. I believe that the processes and practices, I followed provide a reasonable basis for my opinion.
- 3. I have not verified the correctness and appropriateness of financial records and books of accounts of the company.
- Wherever required, I have obtained the Management representation about the compliance of laws, rules and regulations and happening of events etc.
- 5. The compliance of the provisions of Corporate and other applicable laws, rules, regulations, standards is the responsibility of management. My examination was limited to the verification of procedures on test basis.
- 6. The Secretarial Audit report is neither an assurance as to the future viability of the company nor of the efficacy or effectiveness with which the management has conducted the affairs of the company.

Place: Bengaluru Date: 28-07-2023

UDIN: F000974E000698825

Gopichand Rohra ACS No.: 974 CP No. 44



GOPICHAND ROHRA FCS, MICA PRACTISING COMPANY SECRETARY

10, AG's Colony, Anandnagar, Bangalore - 560024 Tel: 080 42146796 E-mail: gopichandrohra@gmail.com

SECRETARIAL AUDIT REPORT
FOR THE FINANCIAL YEAR ENDED MARCH 31, 2023
[Pursuant to section 204 (1) of the Companies Act, 2013 and Rule No. 9 of the Companies (Appointment and Remuneration of Managerial Personnel) Rules, 2014]

To, The Members, COSMOS PREMISES PRIVATE LIMITED, Room No. 1, R 063 Forest Country, Kharadi, Pune, 411 014

I have conducted the secretarial audit of the compliance of applicable statutory provisions and the adherence to good corporate practices by COSMOS PREMISES PRIVATE LIMITED (U70100PN1997PTC133546) (hereinafter called the "Company"). The Secretarial Audit was conducted in a manner that provided me a reasonable basis for evaluating the corporate conducts/statutory compliances and expressing my opinion thereon.

Based on my verification of the Company's books, papers, minute books, forms and returns filed and other records maintained by the company and also the information provided by the Company, its officers, agents and authorized representatives during the conduct of secretarial audit, I hereby report that in my opinion, the company has, during the audit period covering the financial year ended March 31, 2023 complied with the statutory provisions listed hereunder and also that the Company has proper Board-processes and compliance-mechanism in place to the extent, in the manner and subject to the reporting made hereinafter.

I have examined the books, papers, minute books, forms and returns filed and other records maintained by the Company for the financial year ended March 31, 2023 according to the provisions of:

- i. The Companies Act, 2013 (the Act) and the rules made there under and the applicable provisions of Companies Act, 1956.
- ii. The Securities Contracts (Regulation) Act, 1956 ('SCRA') and the rules made thereunder; (Not applicable to the Company during the reporting period)
- iii. The Depositories Act, 1996 and the Regulations and Bye-laws framed thereunder; (Not applicable to the Company during the reporting period)
- iv. Foreign Exchange Management Act, 1999 and the rules and regulations made thereunder to the extent of Foreign Direct Investment, Overseas Direct Investment and External Commercial Borrowings; (Not applicable to the Company during the reporting period)
- v. The following Regulations and Guidelines (and any amendments thereto) prescribed under the Securities and Exchange Board of India Act, 1992 ('SEBI Act'); (Not applicable to the Company during the reporting period)
 - a) The Securities and Exchange Board of India (Substantial Acquisition of Shares and Takeovers) Regulations,
 - b) The Securities and Exchange Board of India (Prohibition of Insider Trading) Regulations, 2015;
 - c) The Securities and Exchange Board of India (Issue of Capital and Disclosure Requirements) Regulations, 2009 and The Securities and Exchange Board of India (Issue of Capital and Disclosure Requirements) Regulations 2018 and amendments from time to time;
 - d) The Securities and Exchange Board of India (Share Based Employee Benefits) Regulations, 2014;
 - e) The Securities and Exchange Board of India (Issue and Listing of Debt Securities) Regulations, 2008;
 - f) The Securities and Exchange Board of India (Registrars to an Issue and Share Transfer Agents) Regulations, 1993 regarding the Companies Act and dealing with client;
 - g) The Securities and Exchange Board of India (Listing Obligations and Disclosure Requirement) Regulations 2015.
 - h) The Securities and Exchange Board of India (Buyback of Securities) Regulations, 1998 and the Securities and Exchange Board of India (Buyback of Securities) Regulations, 2018.
- vi. The other laws specifically applicable to the Company:
 - a) Food Safety and Standards Act, 2006 and Food Safety and Standards Rules, 2011;
 - b) Food Safety and Standards (Packing & Labelling) Regulations, 2011.



For the purpose of examining adequacy of compliances with other applicable laws reliance has been placed on the Compliance Certificate issued by the officials of the Company, at each Board Meeting, based on the report received by the Company from its hotels and service units etc. as part of the Company's Compliance Management and Reporting System. Based on the aforesaid internal compliance certificates, we are of the opinion that the Company has generally complied with the Deposit of Provident Fund, Employee State Insurance, Employee Deposit Linked Insurance and other employee related statutory dues and applicable stipulations pertaining to the Payment of Wages Act, Minimum wages Act, Contract Labour (Regulation and Abolition) Act and other related legislations.

However, notices received from the statutory authorities, if any, are reported as part of Board process for compliance reporting and appropriate action is taken from time to time.

I have also examined compliance with the applicable clauses of the Secretarial Standards 1 and 2 issued by The Institute of Company Secretaries of India.

During the period under review the Company has complied with the provisions of the Act, Rules, Regulations, Guidelines and Standards mentioned above.

I further report that:

The Board of Directors of the Company is duly constituted with proper balance of Executive Directors and Non-Executive Directors. The changes in the composition of the Board of Directors that took place during the period under review were carried out in compliance with the provisions of the Act.

Adequate notice was given to all Directors to schedule the Board Meeting, agenda and detailed notes on agenda were sent at least seven days in advance, and a system exists for seeking and obtaining further information and clarifications on the agenda items before the meeting and for meaningful participation at the meeting.

The decisions at the Board meetings were carried with requisite majority/taken unanimously and the related discussions were duly recorded in the minutes.

There are adequate systems and processes in the Company commensurate with the size and operations of the Company to monitor and ensure compliance with applicable laws, rules, regulations and guidelines.

Place: Bengaluru
Date: 28.07.2023

UDIN: F000974E000698891

Gopichand Rohra ACS No.: 974 CP No.: 44

This report is to be read with our letter of even date (Annexure) and forms an integral part of this report.



Annexure

To, The Members COSMOS PREMISES PRIVATE LIMITED, Room No. 1, R 063 Forest Country, Kharadi, Pune, 411 014

Our report of even date is to be read along with this letter.

- 1. The maintenance of secretarial records is the responsibility of the management of the company. My responsibility is to express an opinion on these secretarial records based on my audit.
- I have followed the audit practices and processes as were appropriate to obtain reasonable assurance about the correctness of the contents of the secretarial records. The verification was done on test basis to ensure that correct facts are reflected in secretarial records. I believe that the processes and practices, I followed provide a reasonable basis for my opinion.
- 3. I have not verified the correctness and appropriateness of financial records and books of accounts of the company.
- 4. Wherever required, I have obtained the Management representation about the compliance of laws, rules and regulations and happening of events etc.
- 5. The compliance of the provisions of Corporate and other applicable laws, rules, regulations, standards is the responsibility of management. My examination was limited to the verification of procedures on test basis.
- 6. The Secretarial Audit report is neither an assurance as to the future viability of the company nor of the efficacy or effectiveness with which the management has conducted the affairs of the company.

Place: Bengaluru Date: 28.07.2023

UDIN: F000974E000698891

Gopichand Rohra ACS No.: 974 CP No. 44

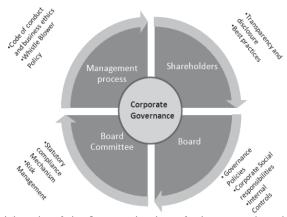


Corporate Governance Report for the year ended March 31, 2023

COMPANY'S PHILOSOPHY ON CORPORATE GOVERNANCE

Royal Orchid Hotels Limited (hereinafter referred to as "ROHL" or "your Company"), observes the Corporate Governance principles and practices as key to sustainable corporate growth and long-term shareholders' value creation. ROHL and it's Subsidiary companies, as a group values and believes in excellence in Corporate Governance as a good corporate citizen and is committed to ethical corporate practices based on conscience, openness, fairness, professionalism and accountability, for the benefit to its stakeholders and for its long term success.

Your Company believes in maintaining the highest standards of corporate governance, not only in form but also in substance by incorporating highest levels of transparency, accountability and equity in all facets of its operations and in all its transactions with its stakeholders, including its Employees, Customers, Shareholders, Vendors, supporting agencies,



Government, and society at large. The corporate governance philosophy of the Company has been further strengthened with the adoption of the Code of Conduct, Whistle Blower Policy, CSR Policy, and Code for Prohibition of Insider Trading and such other policies. We have summarized the same in this Corporate Governance Report.

Good corporate governance is about maximizing shareholder value on a sustainable basis while ensuring fairness to all stakeholders: customers, vendor-partners, investors, employees, government and society.

ROHL's Corporate Governance philosophy is based on the following ideologies:

- Ensure transparency, high degree of disclosure, and good practices in our operations;
- Openness in communication externally and internally with all stakeholders;
- Maintain high standards of clean, healthy and safe environment;
- Institutionalize Corporate Governance at all levels within the Company with best practices, policies and procedures:
- Act in the spirit of the law and not merely the letter of the law.

THE 4 TIER GOVERNANCE STRUCTURE AT ROHL

Corporate Governance philosophy is put into practice at ROHL group through the following four layers, namely,

- · Governance by Board of Directors,
- Governance by Sub-committees of Board of Directors,
- Governance through Management process, and
- Governance to Shareholders.
- i. The Shareholders appoint the Board of Directors and authorizes the Board to conduct the business and ensure accountability to all the stakeholders.
- ii. The Board of Directors is responsible for the vision, strategy and good governance of the Company. The Board ensures good returns to the Stakeholders through strategic management.
- iii. The Committees of the Board are responsible to set governance policies and principles and overview the internal controls of the Company.
- iv. The Executive Management, appointed by the Board is responsible for day to day management of the Company in line with the strategies and principles set by the Board.

I. GOVERNANCE BY BOARD

A. Board of Directors

 The Board of Directors of your Company which consists of an optimum mix of Executive and Non-Executive Directors. The composition of the Board consists of a fine blend of professionals from diverse backgrounds which enables the Board to discharge its responsibilities more efficiently and provide effective leadership by taking the Company's business to achieve greater heights.

Pursuant to Regulation 17 of Securities and Exchange Board of India (Listing Obligations and Disclosure Requirements) Regulations, 2015 ("LODR"), the Board has six directors out of which one is Executive Director, two are Non-Executive Non-Independent Directors and three, i.e., half of the Board comprises of Independent Directors.



Directorships and Committee Memberships held by Directors in companies other than Royal Orchid Hotels Limited as on March 31, 2023.

Name of the Director	Age(in years)	Position / Designation / Promoter	DIN	Date of appointment	Directorship in other Public Companies	Position in committees of the Board of other Indian Public Companies		the Board of other Indian Public Companies		Name of the other listed companies in which Directorships are held	Category of directorships held in other listed companies
						As Chairman	As member				
Mr. C. K. Baljee*	72	Chairman & Managing Director	00081844	03/01/1986	-	-	-	-	-		
Mr. Sunil Sikka*	64	Non- Executive Director	00083032	30/09/2000	1	-	-	-	-		
Mr. Keshav Baljee*	39	Non- Executive Director	00344855	11/11/2019	-	-	-	-	-		
Mr. Bhaskar Pramanik	72	Non-executive and Independent Director	00316650	31/08/2021	3	3	5	Route Mobile Limited TCNS Clothing Co. Limited Tbo Tek Limited	Independent Director		
Mr. Naveen Jain**	64	Non-executive and Independent Director	00051183	25/10/2016	1 -	-	-	-	-		
Ms. Lilian Jessie Paul***	53	Non-executive and Independent Director	02864506	02/11/2017	-	-	-	-	-		
Mr. Ashutosh Chandra	66	Non-executive and Independent Director	09766619	21/10/2022	-	-	-	-	-		
Ms. Leena S Pirgal	40	Non-executive and Independent Director	10042575	13/02/2023	-	-	-	-	-		

^{*}Promoter of the Company

^{**}Tenure ended on 24th October, 2022 and replaced by Mr. Ashutosh Chandra on 21st October, 2022; ***Tenure ended on 01st November, 2022 and replaced by Ms. Leena S Pirgal on 13th February, 2023;

- 2. Number of Directorships held in other public companies includes all companies, whether listed or unlisted but excludes foreign companies, other body corporate and professional bodies but does not include subsidiaries of public companies. The limits on directorships of Independent Directors and Executive Directors are within the permissible limits.
- 3. During the year under review, necessary disclosures regarding change in Committee positions, if any, have been made by all the Directors. None of the Directors is a member of more than 10 Committees or Chairman of more than 5 Committees across all Indian Companies.
- 4. As on April 01, 2023, all Independent Directors have submitted their declarations to the effect that they fulfill the criteria as laid down in Regulation 16(1) (b) of LODR, Sections 2 (47) and 149(6) of the Companies Act, 2013 and rules made there under.
- 5. The Company has issued a formal letter of appointment to its Independent Directors and the said Letter published on the website of the Company. The maximum tenure of Independent Directors is in accordance with the Companies Act, 2013 and the LODR.
- 6. Except Mr. Keshav Baljee & Mr. Sunil Sikka, Directors of the Company, who are relatives of Mr. C. K. Baljee, Chairman & Managing Director of the Company, none of the Directors on Board are related to each other. Mr. Keshav Baljee is the son of Mr. C.K. Baljee and Mr. Sunil Sikka is Brother in law of Mr. C. K. Baljee.
- 7. Meetings of the Board and Attendance there at Scheduling of Board meetings and agenda fixation:
 - The schedule of Board Meetings is communicated to all the Directors in advance, to enable them to schedule their effective participation during Board Meetings.
 - b. As a system, information to Directors is submitted along with the agenda papers well in advance of the Board meeting. Inputs and feedback of Board members are taken in preparation of agenda and documents for the Board meeting.
 - c. During the year under review, your Board met five times on 30.05.2022; 05.08.2022; 21.10.2022; 09.11.2022 and 13.02.2023 and the gap between two meetings did not exceed 120 days.
 - d. The Annual General Meeting for the Financial Year 2021 2022 was held on September 27, 2022.

The attendance at the Board Meetings during the year and at the Annual General Meeting is as below:

Name	Board Meetin	g	AGM Attendance
	Held	Attended	
Mr. C. K. Baljee	5	5	Yes
Mr. Sunil Sikka	5	4	Yes
Mr. Keshav Baljee	5	5	No
Mr. Bhaskar Pramanik	5	5	Yes
Mr. Naveen Jain *	5	3	Yes
Mr. Ashutosh Chandra**	5	3	No
Ms. Lilian Jessie Paul***	5	2	Yes
Ms. Leena S Pirgal ****	5	1	No

During the financial year 2022-23 the following changes took place in the Board:

- * Mr. Naveen Jain, was Independent Director of the company whose tenure got over on October 24, 2022.
- ** Mr. Ashutosh Chandra, was appointed as Additional Independent Director w.e.f. October 21, 2022.
- *** Ms. Lilian Jessie Paul, was Independent Director of the company whose tenure got over on November 01, 2022.
- Ms. Leena S Pirga, was appointed as Additional Independent Director w.e.f. February 13, 2023.
 - e. Information provided to the Board and its Committees
 - Annual operating plans and budgets and anyupdates.
 - Capital budgets and any updates.
 - Quarterly results for the listed entity and itsoperating divisions or business segments.
 - Minutes of meetings of audit committee and other committees of the board of directors.
 - The information on recruitment andremuneration of senior officers just below the level of Board of Directors, including appointment or removal of Chief Financial Officer and the Company Secretary.
 - Show cause, demand, prosecution notices and penalty notices, which are materially important.
 - Fatal or serious accidents, dangerous occurrences, any material effluent or pollution problems.
 - Any material default in financial obligations to and by the listed entity, or substantial non-payment for goods sold by the listed entity.
 - Any issue, which involves possible public or product liability claims of substantial
 nature, including any judgment or order which, may have passed strictures on
 the conduct of the listed entity or taken an adverse view regarding another
 enterprise that may have negative implications on the listed entity.



- Details of any joint venture or collaboration agreement.
- Transactions that involve substantial payment towards goodwill, brand equity, or intellectual property significant labour problems and their proposed solutions. Any significant development in Human Resources/ Industrial Relations front like signing of wage agreement, implementation of Voluntary Retirement Scheme etc.
- Sale of investments, subsidiaries, assets which are material in nature and not in normal course of business.
- Quarterly details of foreign exchange exposures and the steps taken by management to limit the risks of adverse exchange rate movement, if material.
- Non-compliance of any regulatory, statutory or listing requirements and shareholders service such as non-payment of dividend, delay in share transfer etc.

Post-meeting follow-up system

After the Board Meeting, we have a formal system of follow up, review and reporting on actions taken by the management on the decisions of the Board and sub-committees of the Board

f. Directors Shareholding in the Company as on March 31, 2023:

Name of the Director	Designation	No. of Equity Shares held by the Directors	Percentage of holding (%)
Mr. C. K. Baljee	Chairman & Managing Director	1,07,56,595	39.22
Mr. Sunil Sikka	Non-Executive Director	19,000	0.07
Mr. Keshav Baljee	Non-Executive Director	0	0.00
Mr. Bhaskar Pramanik	Independent and Non- Executive Director	0	0.00
Mr. Ashutosh Chandra	Independent and Non- Executive Director	0	0.00
Ms. Leena S Pirgal	Independent and Non- Executive Director	0	0.00

g. Familiarisation programme for Independent Directors:

The Company proactively keeps its Directors informed of the activities of the Company, its management and operations and provides an overall industry perspective as well as issues being faced by the Industry as well as key regulatory changes and reporting requirements as per the Companies Act and SEBI Guidelines etc.

The Company has made a familiarisation programme for the Independent Directors, which has been disclosed on Company's website at www.royalorchidhotels.com/investors

h. Other Disclosures Regarding Board:

A chart or a matrix setting out the skills/expertise/competence of the Board of Directors:

Pursuant to the Schedule V(C)(2)(h), the Board is of the view that it requires a mix of expertise in Operations, Marketing, Finance, IT and Sales. The Board also believes that in its present composition it has the aforesaid diversity and expertise. The details of the expertise of Directors is given in the brief profile of the Directors. The further details regarding the skills/expertise/competence of the Board of Directors are available on the website of the Company at: www.royalorchidhotels.com/investors

Confirmation of the Board:

In the Opinion of the Board, all the Independent Directors fulfill the conditions specified in these regulations and are independent of the management.



B. Brief Profile of Board of Directors

Mr. C. K. Baljee

A Management Graduate from Indian Institute of Management, Ahmedabad, is the Founder Promoter and chairman & Managing Director of Royal Orchid Hotels. He has over four decades of experience in hospitality industry. He has been featured in the IIM Ahmedabad book "Stay Hungry Stay Foolish" which chronicles the rise of 25 entrepreneurs. He is a certified Hotel Administrator from American Hotel and Lodging Association (AH and LA).

Mr. Sunil Sikka

Mr. Sunil Sikka is Managing Partner of Houzz N Dezins a leading Floor covering sourcing solutions provider. Mr. Sikka was one of the first to open a warehouse and distribution center in USA to market directly Floor Covering and Handicrafts from India and lived and gained experience for five years in early 80s on a L1 visa prior to returning to India. Mr. Sikka has won awards for development of Modern and Transitional Designs of Carpets at International Forums like Domotex, and is a regular speaker in Export Promotion forums like CEPC, EPCH and UPEPC. He is known for his passion for development of new Designs and textures in fashion colors for the Industry.

Mr. Keshav Baljee

Mr. Keshav Baljee is founder of Kensington Villas, a luxury villa development company. Mr. Keshav Baljee is a proud alumnus of various prestigious institutes. He studied at the Doon School, Dehradun, a leading boarding school. He then went to the University of Pennsylvania where he pursued the Jerome Fisher Program in Management and Technology, a joint-degree program where he simultaneously completed degrees in Computer Engineering, and finance (at The Wharton School). He then worked as aninvestment banker in New York. He completed an MBA from the Indian School of Business (ISB), Hyderabad. He was earlier the CEO of Smaaash Entertainment, a leading pan-India Indoor Entertainment venture. He is also a member of the Mumbai chapter of the Entrepreneurs Organisation (EO).

Mr. Bhaskar Pramanik

Mr. Bhaskar Pramanik is an accomplished management leader and professional from the Technology Industry. He has held National and Global Leadership positions in leading Multinational Technology Companies. He has worked in India, Singapore, and the US. He was on the Executive Committee of NASSCOM, the National Committee of CII and AMCHAM. He recently retired from the Central Board of SBI, India's largest Bank. He retired as Chairman of Microsoft India in September 2017 after a successful 45 years career in the technology industry. Before this, he was the Managing Director of Oracle Corporation and Sun Microsystems in India. He was also the Global VP for Commercial Systems at Sun Microsystems Inc based out of Menlo Park, CA. Mr. Pramanik is currently an Independent Board member and Advisor to different companies. He mentors and invests in startups and has also made investments in a few. He is on the Advisory Board of Schulich University, Toronto, Canada, and Bennett University, Noida, India. He regularly speaks at Industry and Leadership forums. Mr. Pramanik has received multiple awards throughout his career, notably the Baton Award at Digital Equipment Corporation, the Global Leadership and the best GEM VP award at Sun Microsystems, and the Platinum award for the best Area at Microsoft. Recent industry awards at Microsoft include the IMA award for best MNC, the Ranstadt Award for the most attractive employer in India, the Great Place to work in Asia by GPTW.

Mr. Ashutosh Chandra

- Joined the Indian Revenue Service in 1982.
 - Held various positions in the Income tax Department, (under the Department of Revenue, Ministry of Finance, Govt. of India) as Director of Investigation, Assessment, Audit, Appellate Commissioner, Director in CBDT, Principal Commissioner 1 Bangalore, Chief Commissioner etc
 - Retired in June 2016 as Chief Commissioner of Income tax (International Taxation), South Zone, Bangalore; and Chief Commissioner of Income tax, Karnataka and Goa.
- Joined as Member (Revenue), Authority for Advance Rulings (Income tax), New Delhi (under the Department of Revenue, Ministry of Finance, Govt. of India), from August 2016 till June 2018
- Joined as Member (Technical), National Company Law Tribunal (under the Ministry of Company Affairs, Govt. of India) and served in the Guwahati and Bangalore Benches, from July 2019 till June 2021.

Ms. Leena S Pirgal

- Ms. Leena S Pirgal is holding Diploma in Marketing & Communication certified by The University of Oklahoma.
- An accomplished Marketing & Communications expert and comes with 15 years of professional career is spread across Traditional Advertising, Strategy, Social/Digital Media, Content Marketing and Technology Solutions.



- Currently, Ms. Pirgal is a strategic consultant as Business Director of Metropol9, which is marketing communications agency, from October 2022 to till date. She recently supervised the campaign for Infosys's partnership with Australian Open to bring alive their brand promise. (Infosys collaborates with Australian Open as Digital Innovation Partners).
- As Business Director at Rephrase.ai, a company that builds generative AI tools to build
 customized video content, she was part of industry-first and award-winning advertising
 campaigns for brands like Cadbury's and GoDigit.
- Ms. Leena was a Senior Territory Head (South) at Zee Enterprises leading content integration and brand solutions, as part of the Network's overall business development.
- She was the Operations Head at the Digital outfit at WYP Brand Solutions Private Limited.
- She has also had tenures with Happy McGarry Bowen, Lowe Lintas as brand custodian on Britannia, 3M, hike Messenger, Tata Tea Beverages and Flipkart in carrying out noteworthy campaigns.
- Ms. Leena garnered valuable experience in the B2B communications vertical while working with Saatchi & Saatchi, on businesses like Madura Coats, Leela Palace hotels, TNT Logistics, and Bosch India.

II. GOVERNANCE BY BOARD COMMITTEES

COMMITTEES OF BOARD

The Board has constituted following Committees and each Committee has its terms of reference as Charter.

The Chairman of each Committee along with other Members, decides the agenda, frequency and duration of each meeting and if required, with other Members of the Board also.

As on March 31, 2023, the Board has following Three Statutory Committees:

- Audit Committee
- · Nomination and Remuneration Committee;
- Stakeholders Relationship Committee; and;

Audit Committee -

1. Terms of Reference

The Audit Committee reports to the Board and the roles, responsibilities and the terms of reference of the Committee are available on the website of the Company at the following link: https://www.royalorchidhotels.com/investors

2. Composition of Committee:

In accordance with Section 177 of the Companies Act, 2013 and Regulation 18 of LODR, as on March 31, 2023, Audit Committee of the Company is duly constituted having three members, all of them are Non-Executive Independent Directors and the Chairman of the Committee is financially literate.

Details of the Members of Audit Committee are given below:

Name of the Member	Position in the Board	Position in the Committee
Mr. Bhaskar Pramanik	Non-ExecutiveIndependent Director	Member
Mr. NaveenJain*	Non-Executive Independent	Chairman
	Director	
Ms. Lilian Jessie Paul**	Non-ExecutiveIndependent Director	Member
Mr. Ashutosh Chandra***	Non-executive	Chairman
	Independent Director	
Ms. Leena S Pirgal****	Non-executive	Member
	Independent Director	

- * Mr. Naveen Jain was Independent Director of the company whose tenure got over on October 24, 2022.
- ** Ms. Lilian Jessie Paul, was Independent Director of the company whose tenure got over on November 01, 2022.
- *** Mr. Ashutosh Chandra, was appointed as Additional Independent Director w.e.f. October 21, 2022.
- **** Ms. Leena S Pirgal, was appointed as Additional Independent Director w.e.f. February 13, 2023.

Note: The Company Secretary of the Company acts as the secretary for Audit Committee.



3. Meetings and Attendance of the Members of the Audit Committee:

During the financial year 2022-23, the Audit Committee has met 5 times, i.e., 30.05.2022; 05.08.2022; 21.10.2022, 09.11.2022 and 13.02.2023 and attendance of the members is given below:

Name	Audit Committee Meetings				
Name	Held	Attended			
Mr. Naveen Jain*	5	3			
Ms. Lilian Jessie Paul**	5	2			
Mr. Bhaskar Pramanik	5	5			
Mr. Ashutosh Chandra***	5	2			
Ms. Leena S Pirgal****	5	0			

- * Mr. Naveen Jain was Independent Director of the company whose tenure got over on October 24, 2022.
- ** Ms. Lilian Jessie Paul was Independent Director of the company whose tenure got over on November 01, 2022.
- *** Mr. Ashutosh Chandra, was appointed as Additional Independent Director w.e.f. October 21, 2022.
- **** Ms. Leena S Pirgal, was appointed as Additional Independent Director w.e.f. February 13, 2023.

Nomination and Remuneration Committee-

 Brief Terms of Reference and Performance evaluation and Payment criteria for Directors and Independent Directors

The terms of reference of Nomination and Remuneration Committee are available on the website of the Company at the following link: https://www.royalorchidhotels.com/investors

The Company's remuneration policy is driven by the success and performance of the individual employees and the Company. Our compensation philosophy is to align Directors and employee compensation with our business objectives, so that compensation is used as a strategic tool that helps us recruit, motivate and retain highly talented individuals who are committed to our core values. We believe that our compensation programs are integral to achieving our goals. Through its compensation programme, the Company endeavors to attract, retain, develop and motivate a high performance workforce. The Company follows a compensation mix of fixed pay, benefits and performance based variable pay. Individual performance pay is determined by business performance of the Company.

The Nomination and Remuneration Committee recommends the all remuneration, in whatever form, including the commission based on the net profits of the Company for the Directors and Senior Management Personnel. This recommendation is then approved by the Board and Shareholders for payment of remuneration to Executive Directors and Senior Management Personnel.

The Company pays remuneration by way of salary, benefits, perquisites and allowances (fixed component) to its Managing Director. Annual increments are decided by the Nomination and Remuneration Committee within the salary scale approved by the Board and Shareholders.

Independent Non-Executive Directors are appointed for their professional expertise in their individual capacity as Independent Professionals/Business Executives. Independent Non-Executive Directors receive sitting fees for attending the meetings of the Board and Board Committees.

During the year under review the Independent Directors were oriented on various provisions and compliances of Companies Act, 2013, introduction of Listing Regulation, SEBI guidelines, Internal Financial Controls and Accounting Standards by Consultants and Statutory Auditors.

Criteria for selection of Independent Directors

- 1. The Non-Executive Directors shall be of high integrity with relevant expertise and experience so as to have a diverse Board with Directors having expertise in the fields of information technology, sales/ marketing, finance, taxation, law, governance and general management.
- 2. In case of appointment of Independent Directors, the Committee shall satisfy itself with regard to the independent nature of the Directors vis-à-vis the Company so as to enable the Board to discharge its function and duties effectively.
- 3. The Nomination and Remuneration Committee shall consider the following attributes/ criteria, whilst recommending to the Board the candidature for appointment as Director:
 - a) Qualification, expertise and experience of the Directors in their respective fields;
 - b) Personal, Professional or business standing; and
 - c) Diversity of the Board.

In case of re-appointment of Non-Executive Directors, the Board shall take into consideration the performance evaluation of the Director and his/ her engagement level.



2. Composition of the Nomination and Remuneration Committee:

In accordance with Section 178 of the Companies Act, 2013 and Regulation 19 of the LODR, as on March 31, 2023, Nomination and Remuneration Committee of the Company is duly constituted comprising of three members, all of them are Non-Executive Independent Directors and the chairperson is a Non-Executive Independent Director.

Name of the Member	Position in the Board	Position in the Committee
Ms. Lilian Jessie Paul*	Non-Executive Independent Director	Chairperson
Mr. Naveen Jain**	Non-Executive Independent Director	Member
Mr. Bhaskar Pramanik	Non-Executive Independent Director	Chairman
Mr. Ashutosh Chandra***	Non-Executive Independent Director	Member
Ms. Leena S Pirgal****	Non-Executive Independent Director	Member

- * Ms. Lilian Jessie Paul was Independent Director of the company whose tenure got over on November 01, 2022.
- ** Mr. Naveen Jain was Independent Director of the company whose tenure got over on October 24, 2022.
- *** Mr. Ashutosh Chandra, was appointed as Additional Independent Director w.e.f. October 21, 2022.
- **** Ms. Leena S Pirgal, was appointed as Additional Independent Director w.e.f. February 13, 2023.

3. Meetings and Attendance of Members of Nomination and Remuneration Committee:

During the Financial Year 2022-2023, the Nomination and Remuneration Committee has met 4 times, i.e., 30.05.2022, 05.08.2022, 21.10.2022 and 13.02.2023 attendance of the members are given below:

Name	Nomination and Remuneration Committee Meetings	
Name	Held	Attended
Ms. Lilian Jessie Paul*	4	2
Mr. Naveen Jain**	4	3
Mr. Bhaskar Pramanik	4	4
Mr. Ashutosh Chandra***	4	1
Ms. Leena S Pirgal****	4	0

- Ms. Lilian Jessie Paul was Independent Director of the company whose tenure got over on November 01, 2022.
- ** Mr. Naveen Jain was Independent Director of the company whose tenure got over on October 24, 2022.
- *** Mr. Ashutosh Chandra, was appointed as Additional Independent Director w.e.f. October 21, 2022.
- **** Ms. Leena S Pirgal, was appointed as Additional Independent Director w.e.f. February 13, 2023.

4. Performance evaluation criteria for Independent Directors:

The performance evaluation criteria for Independent Directors and payment criteria for other Non-Executive Directors are disclosed on the web link: https://www.royalorchidhotels.com/investors

Details of remuneration paid to the Directors for the year 2022-2023: Erstwhile as per the provisions of Section 197 read with Schedule V of the Companies Act 2013 approval of members and Central Government were required for payment of remuneration in case of inadequate profits accordingly Members of the Company vide Special resolution dated 25.03.2020 by way of postal ballot of the Company has approved a total remuneration of Rs. 2,77,76,844/- p.a. to Mr. C. K. Baljee (DIN: 00081844), Chairman & Managing Director of the Company, for Financial Year 2022 - 2023.

In accordance with the members approval and the remuneration policy of the Company following are the details of remuneration to the Board:

(Amount in Actuals)

				(Minoune in Mecaulo)
S. No.	Name of Director	Sitting fees (₹)	Salary (₹)	Commission (₹)
1.	Mr. C. K. Baljee	NIL	2,77,76,844	NIL
2.	Mr. Keshav Baljee	2,75,000	NIL	NIL
3.	Mr. Sunil Sikka	2,20,000	NIL	NIL
4.	Mr. Naveen Jain	4,40,000	NIL	NIL
5.	Ms. Jessie Paul	2,64,000	NIL	NIL
6.	Mr. Bhaskar Pramanik	7,26,000	NIL	NIL
7.	Mr. Ashutosh Chandra	3,41,000	NIL	NIL
8.	Ms. Leena S Pirgal	55,000	NIL	NIL

Note: No other benefits in form of bonuses, pension, stock options, etc. have been granted to any of the Directors during the financial year 2022-2023. All the details relating to appointment of Directors, e.g., appointment letters, etc. are available at the website of the Company at the following link: https://www.royalorchidhotels.com/investors

No stock options have been granted to any of the Directors during the financial year 2022-2023.



Pecuniary Relationship or transactions of non-executive Directors vis-à-vis the listed entity;

The details of all pecuniary relationships and transactions of non-executive Directors vis-à-vis the listed entity are given in Note no. 45 of the Notes to standalone financial statements and Note no. 48 of the Notes to Consolidated Financial Statements of the Company which form part of this Annual Report.

Stakeholders' Relationship Committee -

1. Terms of reference:

The terms of reference of Stakeholders' Relationship Committee are available on the website of the Company at the following link: https://www.royalorchidhotels.com/investors

2. Composition of Stakeholders Relationship Committee:

In terms of Section 178 of the Companies Act, 2013 and Regulation 20 of LODR, the Stakeholders' Relationship Committee of the Company as on March 31, 2023 is duly constituted comprises of Four members out of which three members are Non- Executive Independent Directors and One is an Executive Director and the Chairman of the Committee is a Non-Executive Independent Director.

Name of the Member	Position in the Board	Position in the Committee
Mr. Bhaskar Pramanik	Non-Executive Independent Director	Chairman
Mr. Naveen Jain*	Non-Executive Independent Director	Member
Mr. Ashutosh Chandra**	Non-Executive Independent Director	Member
Ms. Leena S Pirgal***	Non-Executive Independent Director	Member
Mr. C. K. Baljee	Chairman & Managing Director	Member

- * Mr. Naveen Jain was Independent Director of the company whose tenure got over on October 24, 2022.
- ** Mr. Ashutosh Chandra, was appointed as Additional Independent Director w.e.f. October 21, 2022.
- *** Ms. Leena S Pirgal, was appointed as Additional Independent Director w.e.f. February 13, 2023.

3. Meetings and Attendance of members of Stakeholders' Relationship Committee

As a good corporate governance practice at your Company, such number of meetings as may be required are usually held in order to consider, discuss and review the quarterly stock exchange compliances of the Company, share transfers and stakeholders' grievances.

During the financial year 2022-2023, the Stakeholders' Relationship Committee has met 4 time, i.e., 30.05.2022, 05.08.2022, 09.11.2022 and 13.02.2023 attendance of the members is given below:

Name	Stakeholders Relationship Committee Meetings	
Name	Held	Attended
Mr. Bhaskar Pramanik	4	4
Mr. Naveen Jain	4	2
Mr. Ashutosh Chandra	4	2
Ms. Leena S Pirgal	4	0
Mr. C.K. Baljee	4	4

4. Dr. Ranabir Sanyal, Company Secretary & Compliance officer, monitors the share transfer process and reports to the Company's Board in each meeting and the said Officer also directly liaises with the authorities such as SEBI, Stock Exchanges, ROC etc., and investors with respect to implementation of various clauses, rules, regulations and other directives of such authorities and investor service and complaints related matter. There is no share transfer pending for more than 15 days.

Your Company has a designated email ID, investors@royalorchidhotels.com for the Redressal of any Stakeholders' related grievances exclusively for the purpose of registering complaints by Members/ Stakeholders. Your Company has also displayed the said email ID under the investors section at its website, www.royalorchidhotels.com and other relevant details prominently for creating investor/stakeholder awareness.

Your Company maintains a functional website containing necessary information about the Company e.g. details of its business, financial information, shareholding pattern, compliance with corporate governance, contact information of the designated officials of the Company who are responsible for assisting and handling investor grievances, details of agreements entered into with the media companies and / or their associates, etc., at www.royalorchidhotels.com/investors and the contents of the said website are updated at any given point of time as per the requirements of Companies Act, 2013 and Regulation 46 of the SEBI (Listing Obligations and Disclosure Requirements), Regulations, 2015.

The Company has appointed Integrated Registry Management Services Private Limited as its Registrar and Share Transfer Agent, they are entitled to handle the Investor's Grievances as and when received the Company, they have sufficient infrastructure to process and resolve these grievances.

The Registrar and Share Transfer Agent, in every quarter, sends the Company, a status of investor's grievances and as on 31st March, 2023, there were no complaints pending to be resolved. Following is the complete status of Investor's Grievances during the Financial Year 2022-2023:

No. of shareholders' complaints	No. of complaints not resolved to the	No. of pending complaints
received during the year	satisfaction of shareholders during the year	during the year
1	NIL	NIL



III. GOVERNANCE THROUGH MANAGEMENT

Process Empowerment and Control:

Royal Orchid's Board believes that it is essential for effective corporate governance; management must have the freedom to drive the business forward. The Board believes in this principle and has vested the decision-making powers at the most appropriate levels in the organizational hierarchy. It is the core principle of corporate governance that while the Board of Directors are accountable to the shareholders, the management is accountable to the Board. With an optimum combination of the empowerment with accountability, it would lead to improved effectiveness, thereby enhancing shareholder value. The aforesaid would not yield any results without adequate control which is necessary and thus freedom of management should be exercised within a framework of appropriate checks and balances. Control should prevent misuse of power, facilitate timely management response to change, and ensure that business risks are pre-emptively and effectively managed.

Risk Management:

Your Company has a well-established risk management process and framework for all hotels and managed properties across India and overseas. The Audit Committee reviews the risks relevant to the business including changes in key regulations or political risks, competitor activities, economic or business risks, strategic acquisitions, attrition risk, health and safety. Business risk, inter-alia, further includes financial risk, political risk, fidelity risk, legal risk, employee, guest, asset safety and safety of community and to establish a prevention system to safeguard the future.

Pursuant to Regulation 21 of Securities and Exchange Board of India (Listing Obligations and Disclosure Requirements) Regulations, 2015, the requirement for constituting the Risk Management Committee is not applicable to the Company.

Environment Initiatives:

Your Company has constantly given high priority to social concerns. Your Company continually strive towards sustainable development by trying to find a balance between the needs of our customers and responsible care for the environment. Your Company is committed to protect and promote the environment and has a well-defined Environment Policy and all our units have proper environmental management system in place. The several initiatives taken are given in the Board's Report.

IV. GOVERNANCE TO SHAREHOLDERS

General Body Meetings Annual General Meeting for the year 2022 - 2023 is scheduled to be held on the day and time as per the details in the AGM notice annexed to this annual report. The meeting will be conducted via video conference.

1. Annual General Meetings

Financial Year	Date	Time	Venue	Special Resolutions/ important items passed in the Annual General Meeting
2019-20	09.11.2020	11:00 A.M.	Hotel Royal Orchid Regenta, No.1 Golf Avenue, Adjoining KGA Golf Course, Bangalore - 560008, Karnataka. And	 Reappointment of Ms. Jessie Paul (DIN:02864506) as an Independent Director of the Company Appointment of Mr. Keshav Baljee (DIN:00344855) as a Director
			VideoConferencing ('VC') / Other Audio Visual Means ('OAVM')	
2020-21	24.09.2021	11:30 A.M.	Hotel Royal Orchid Regenta, No.1 Golf Avenue, Adjoining KGA Golf Course, Bangalore - 560008, Karnataka. And	 To insert a new sub clause in the object clause of Memorandum of Association To appoint Mr. Bhaskar Pramanik as an Independent Director.
			Through Video Conferencing ('VC') / Other Audio Visual Means ('OAVM')	
2021-22	27.09.2022	10:00 A.M.	Hotel Royal Orchid Regenta, No.1 Golf Avenue, Adjoining KGA Golf Course, Bangalore - 560008, Karnataka. And	To approve Remuneration of Mr. Chander K. Baljee (DIN: 00081844) as the Managing Director of the Company;
			Through Video Conferencing ('VC') / Other Audio Visual Means ('OAVM')	



2. Extraordinary General Meeting(s)

Financial Year	Date	Time	Venue	Special Resolutions passed in the Extraordinary General Meeting
2019-20	No Extra	ordinary Ge	neral Meeting	was conducted during last three years
2020-21				
2021-22	Ī			

3. E-Voting/Postal Ballot voting pattern, procedure and result.

During the year under review, at the Annual General Meeting, the Company passed the Resolutions through E-Voting system of Central Depository Services Limited (CDSL) and voting at through Poll Paper (MGT - 12). The result of the E-voting and voting through poll is detailed herein below:

Resolution No.	No. of E-votes/ postal ballots in favour	Total Votes cast in favour of Resolution	No. of Evotes/postal ballots against	Votes cast against the Resolution	Percentage of votes in favour of total votes
1	74	19475446	5	1237	99.99
2	69	1370229	6	1937	99.88
3	68	1370228	7	1938	99.86

The result of the voting through electronic means and through poll was announced on September 27, 2022. After declaration, the result was communicated to the stock exchanges and the report of the Scrutinizer (MGT-13) was also posted on the Company's website at

https://www.royalorchidhotels.com/Images/factsheet/ScrutinerReport27092022.pdf

Scrutinizer: Mr. G. Shanker Prasad, Practising Company Secretary, Bangalore was appointed as Scrutinizer for conducting the e-voting / postal ballot process in a fair and transparent manner.

4. Postal Ballot and result held during the Financial Year 2022-2023:

1) February 27, 2023:

During the year, Postal Ballot was held on **February 27, 2023** the Company passed the Resolution through E-Voting system of Central Depository Services Limited (CDSL) and voting through Postal Ballot. The result of the E-voting and voting through Postal Ballot is detailed herein below:

Resolution No.	No. of E-votes/ postal ballots in favour	Total Votes cast in favour of Resolution	No. of Evotes/posta I ballots against	Votes cast against the Resolution	Percentage of votes in favour of total votes
1	75	18981752	6	836	100

The result of the voting through electronic means and through postal ballot was announced on **February 28**, **2023**. After declaration, the result was communicated to the stock exchanges and the report of the Scrutinizer was also posted on the Company's website at

https://www.royalorchidhotels.com/Images/factsheet/Voting_Result_Finalsigned.pdf

Scrutinizer: Mr. G. Shanker Prasad, Practising Company Secretary, Bangalore was appointed as Scrutinizer for conducting the e-voting / postal ballot process in a fair and transparent manner.

2) March 27, 2023:

During the year, Postal Ballot was held on March 27, 2023 the Company passed the Resolution through E-Voting system of Central Depository Services Limited (CDSL) and voting through Postal Ballot. The result of the E-voting and voting through Postal Ballot is detailed herein below:

Resolution No.	No. of E- votes/ postal ballots in favour	Total Votes cast in favour of Resolution	No. of Evotes/post al ballots against	Votes cast against the Resolution	Percentage of votes in favour of total votes
1	89	20805156	8	442371	97.92
2	65	2062793	28	1760653	53.95

The result of the voting through electronic means and through postal ballot was announced on March 29, 2023. After declaration, the result was communicated to the stock exchanges and the report of the Scrutinizer was also posted on the Company's website at

https://www.royalorchidhotels.com/Images/factsheet/VotingResultsFinalsigned.pdf

Scrutinizer: Mr. G. Shanker Prasad, Practising Company Secretary, Bangalore was appointed as Scrutinizer for conducting the e-voting / postal ballot process in a fair and transparent manner.

Means of Communication:



1	Quarterly results	The Quarterly unaudited financials of the Company are published in newspapers and also on the Company's website.
2	Newspapers in which results are normally published	The Financial Express and Vijayavani
3	Company's Website	www.royalorchidhotels.com
4	Websites' investor's section	www.royalorchidhotels.com/investors
5	Whether website also displays official News Releases and the presentations made to Institutional Investors or to the analysts	The official news releases presentations to investors are also displayed on the website of the Company & Stock Exchanges

General Shareholder Information:

1. Annual General Meeting:

Date : Detailed in AGM notice Time : Detailed in AGM notice

2. Financial Calendar:

Financial Year:	2022-23
Book Closures Dates:	NA
Cut-off date for the purpose of remote E- voting	Detailed in AGM notice
	The National Stock Exchange of India Limited Exchange Plaza, Bandra- Kurla Complex, Bandra (E) Mumbai - 400 051
	BSE Limited
	Bombay Stock Exchange
	Floor 25, P J Towers, Dalal Street, Mumbai - 400 001

3. Financial Reporting (held and tentative)

For the quarter ended 30.06.2022	August 2022
For the quarter ending 30.09.2022	November 2022
For the quarter ending 31.12.2022	February 2023
For the guarter ending 31.03.2023	May 2023

4. Listing fees for the year ending 2022-23 has been paid to both the Stock Exchanges where shares are listed.

5. Scrip Code:

Particulars	Scrip Code
The National Stock Exchange of India Limited	ROHLTD
The Bombay Stock Exchange Limited	532699
ISIN Numbers in NSDL and CDSL	INE283H01019

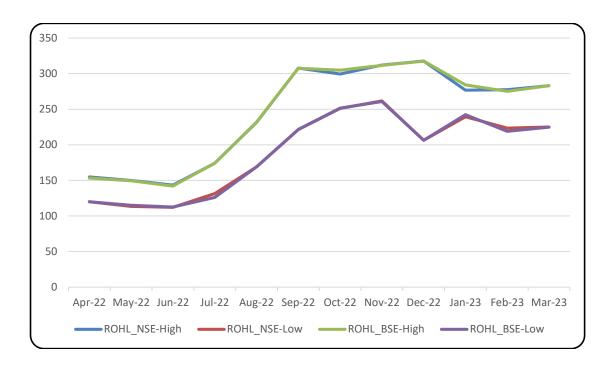
6. Market Price Data:

The Equity Shares of the Company were listed with Stock Exchanges on February 06, 2006. The following is the data of high and low closing quotations of Equity Shares of the Company during April 2022 to March 2023.

Month	National Stock Exc	:hange (NSE)	Bombay Stock Exchange (BSE)		
MOIILII	ROHL_NSE-High	ROHL_NSE-Low	ROHL_BSE-High	ROHL_BSE- Low	
Apr-22	154.85	119.9	153.35	120	
May-22	150	113.5	149.4	115	
Jun-22	143.45	112.15	142.05	112.55	
Jul-22	174.3	131.55	174.3	126	
Aug-22	231.45	169.10	232	169	
Sep-22	307.9	221.5	307.7	221.7	
Oct-22	299.5	251.15	304.9	251.65	
Nov-22	312	261.6	311.6	260.7	
Dec-22	317.7	206.4	317.8	206.35	
Jan-23	276.8	239.5	284.15	242.4	
Feb-23	277.4	223.55	275.1	219	
Mar-23	283	225	283.05	224.9	

(Source: www.nseindia.com) and www.bseindia.com)



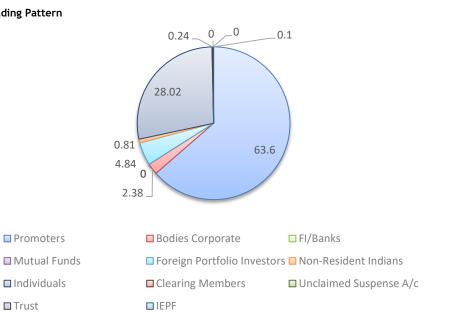


7. Distribution of Shareholding as on March 31, 2023

Category	No of shares held	% to Paid up capital
Promoters	17443081	63.6
Bodies Corporate	653353	2.38
FI/Banks	0	0
Mutual Funds	0	0
Foreign Portfolio Investors	1326176	4.84
Non-Resident Indians	223378	0.81
Individuals	7684545	28.02
Clearing Members	64806	0.24
Unclaimed Suspense A/c	0	0
Trust	1100	0
IEPF	28776	0.1
TOTAL	27425215	100

Shareholding Pattern

■ Trust





8. Distribution Schedule as on March 31, 2023:

Category	No. of Members	% of Total	Amount	% of Total
Upto 5000	18521	92.08	14295370	5.21
5001 - 10,000	721	3.58	5740630	2.09
10,001 - 20,000	398	1.98	6054430	2.21
20,001 - 3,000	139	0.69	3501640	1.28
30,001 - 40,000	70	0.35	2510190	0.92
40,001 - 50,000	53	0.26	2477090	0.90
50,001 - 1,00,000	109	0.54	8006220	2.92
1,00,001 and above	103	0.51	231666580	84.47
Total	20114	100.00	274252150	100.00

Top ten shareholders of the Company (excluding promoters) as on March 31, 2023 (Based on Pan Number merge):

Sr. No.	Name of Shareholder	No. of Shares
1.	VAIBHAV DOSHI	891930
2.	JUPITER INDIA FUND	829685
3.	GAURAV DOSHI	350222
4.	rajesh kumar agrawal	275281
5.	RAHUL MADHUSUDAN BHANGADIA	251000
6.	JYOTIPRASAD TAPARIA	187500
7.	HIPPOCRATES ADVISORS LLP	185250
8.	JUPITER SOUTH ASIA INVESTMENT COMPANY LIMITED - SOUTH ASIA ACCESS FUND	183116
9.	NIDHI VISHWANSHU AGARWAL	173000
10.	ACADIAN EMERGING MARKETS MICRO-CAP EQUITY MASTER FUND	158669

10. Dematerialization of Shares and Liquidity

The Company's shares are available for dematerialization with both the Depositories viz., National Securities Depository Limited (NSDL) and Central Depository Services (India) Limited (CDSL). About 99.90% of the paid-up equity share capital of the Company has been dematerialized as on 31 March 2023.

Description	No. of Shareholders	No. of shares	% of Equity
Physical	49	27366	0.10
CDSL	9760	4009079	14.62
NSDL	10305	23388770	85.28
Total	20114	27425215	100.00

10A. Credit Rating:

Details of the Credit Rating of the Company as on 31.03.2023 as follows:

			(Rs. crore)
Instrument	Previous Rated Amount	Current Rated Amount	Rating Action
Term Loan	37.92	37.92	[ICRA]A- (Stable); reaffirmed
Proposed Non-convertible debentures	-	100	[ICRA]A- (Stable); assigned
Unallocated Facilities	8.08	8.08	[ICRA]A- (Stable); reaffirmed
Total	46	146	

11. Registrar and Share Transfer Agent

Company has appointed a Registrar and Share Transfer Agent to smoothen the share transfer process. Any request for transfers, transmissions, duplicate share certificates, updation of folio records etc., can be made to our Registrar and Share Transfer Agent at following address:

Integrated Registry Management Services Pvt. Ltd

30, Ramana Residency, 4th Cross, Sampige Road, Malleswaram, Bengaluru - 560 003

Tel No. 080 - 23460815 - 818 Fax No. 080 - 23460819

E-mail ID: irg@integratedindia.in

Note: Shareholders holding shares in electronic mode should address all correspondence to their respective Depository Participants.



Hotels and Resorts Locations: 12.

The Hotel Locations consisting of address and other contact details have been provided separately in this Annual Report and also available at www.royalorchidhotels.com

Address for Correspondence:

Dr. Ranabir Sanyal Company Secretary & Compliance officer Royal Orchid Hotels Limited

No. 1, Golf Avenue, Adjoining KGA Golf Course Bengaluru - 560 008 Tel No. 080 - 41783000 Fax No. 080 - 2520 3366

E-mail ID: cosec@royalorchidhotels.com

14. Details of Material Subsidiaries:

The details of the material subsidiary during the period under review, are as follows:

S. No.	Name of material subsidiaries	Date & Place of incorporation	Name of Statutory Auditors	Date of appointment
1	Icon Hospitality Private Limited	28/01/2003 & Bangalore	Walker Chandiok & Co LLP	24/10/2020
2	Cosmos Premises Private Limited	14/02/1997 & Pune	Walker Chandiok & Co LLP	27/10/2020
3	Royal Orchid Associated Hotels Private Limited	25/08/2006 & Bangalore	P. Chandrasekar LLP	30/09/2022

The details of financials of the Subsidiaries are available at website of the company at www.royalorchidhotels.com/investors.

Senior Management:

The changes in the Senior Management during the financial year as follows:

S. No.	Name	Designation	Date of Joining / Last Date
1	Mr. Philip Logan	Chief Operating Officer	19-06-2023 (Joining Date)
2	Mr. Koteswar Rao	Assistant Vice President - Human Resources	16-01-2023 (Joining Date)
3	Mr. Maurice Reddy	Assistant Vice President - Finance	14-07-2023 (Joining Date)
4	Mr. Shailendra Ahire	Head IT	04-04-2023 (Joining Date)
5	Mr. Chidambaram Pillai	Assistant Vice President - Engineering	11-05-2023 (Joining Date)
6	Mr. Ranjith Reddy	Assistant Vice President - Chennai, Srilanka	01-04-2023 (Joining Date)
7	Ms. Asma Begum	Assistant Vice President - Customer Excellence	01-04-2023 (Promotion Date)
8	Mr. Tarun Maity	Assistant Vice President - East	01-11-2022 (Joining Date)
9	Mr. Utkarsh Faujdar	VP International Hotels	18-10-2022 (Joining Date)
10	Mr. Vijay K Vazhvelil	VP South	05-12-2022 (Joining Date)
11	Mr. Jitender Kapur	Assistant Vice President - Engineering North	11-02-2022 (Joining Date)
12	Mr. Prashant Mehrotra	Chief Operating Officer	21-10-2022 (Last Date)
13	Mr. Jagdev Sharma	Head IT	07-05-2023 (Last Date)
14	Mr. Thyagarajan Selvaraj	Assistant Vice President - Engineering	30-04-2023 (Last Date)

Note: The details of Senior Management considered from April 2022 to till date of signing of Director Report of the Company.



Other Disclosures:

1. Related Party Transactions:

Disclosures on materially significant related party transactions that may have potential conflict with the interests of Company at large: Required approval from Audit Committee, Board & Shareholders were taken for Materially Significant Related Parties Transactions details of which are given in Note no. 45 of the Notes to Standalone Financial Statements and Note no. 48 of the Notes to Consolidated Financial Statements of the Company.

2. Statutory compliances, penalties:

Details of non-compliance by the Company, penalties, and strictures imposed on the Company by Stock Exchange or SEBI or any statutory authority, on any matter related to capital markets, during the last three years. Details of non-compliance mentioned in the Annual Secretarial Compliance Report and available at the following link: https://drive.google.com/file/d/1VF5KdJ0JzQynFMDtsEBNBy15602cutu5/view?usp=sharing

3. Vigil Mechanism and Whistle Blower Policy:

Establishment of Vigil Mechanism and Whistle Blower policy and affirmation that no personnel have been denied access to the Audit Committee: Royal Orchid Hotels Limited and its subsidiaries (collectively referred to as "the Company" or "ROHL") are committed to the highest standards of transparency, professionalism, honesty, integrity, ethical behaviour and accountability in conducting its business. The Company is committed to developing a culture where it is safe for all employees to raise concerns about any poor or unacceptable practice and any event of misconduct.

The Company has adopted a Whistle Blower Policy and has established the vigil mechanism in line with the Companies Act, 2013 and the LODR, for employees to report concerns about alleged wrongful conduct, including unethical behaviour, financial irregularities, sexual harassment, infringement and misuse of property. It also provides protection against victimization of employees who avail of the mechanism and also allows direct access to the Audit Committee. The policy is displayed on the intranet of the Company and it is also available on the website of the Company at https://www.royalorchidhotels.com/investors

- Compliance with mandatory and non-mandatory requirements under Chapter IV of LODR:
 The Company has disclosed all the mandatory requirements under Chapter IV of LODR and Schedules thereto.
- 5. Disclosure on Policies for Determining Material Subsidiaries and Material Related Party Transactions:

 The Board, in its meeting held on November 04, 2015, had reviewed and revised the Policy for Determining Material Subsidiary and Policy for Determining Material Related Party Transactions. The same has been disclosed on weblink: https://www.royalorchidhotels.com/investors
- 6. Compliance with Regulation 6 of the Listing Obligations and Disclosure Requirements (LODR):
 In compliance with the provisions of Regulation 6 of LODR, a separate designated e-mail ID,
 investors@royalorchidhotels.com operates as a dedicated ID solely for the purpose of registering investor
 grievances.

7. Compliance Certificate of Corporate Governance:

The Company has obtained a Certificate from the Company Secretary in whole-time Practice regarding compliances as stipulated under the Listing Obligations and Disclosure Requirements (LODR). The Certificate is appended as Annexure - A.

8. Declaration on Compliance with Code of Conduct of the Company:

Pursuant to Regulation 17 of the LODR, all Board Members and Senior Management personnel shall affirm Compliance with code on annual basis. Company has obtained a Certificate from the Managing Director regarding compliances as stipulated in Regulation 17 of the LODR. The Certificate is appended as Annexure - B.

9. CEO/CFO Certification:

Pursuant to Regulation 17(8) and Part B of Schedule II of the SEBI (LODR) Regulation 2015, Chairman & Managing Director and the Chief Financial Officer of the Company shall certify to the Board the provisions stipulated herein. The Company has obtained a Certificate from the Chairman & Managing Director and the CFO, appended as Annexure - C.

10. Reconciliation of Share Capital Audit:

As required under Regulations 76 of the Securities and Exchange Board of India (Depositories and Participants) Regulations, 2018, quarterly audit of the Company's share capital is being carried out by an independent external auditor with a view to reconcile the total share capital admitted with National Securities Depository Limited (NSDL) and Central Depository Services (India) Limited (CDSL) and held in physical form, with the issued and listed capital. The Certificate issued by the Company Secretary in Whole-time Practice in regard to the same is submitted to BSE Limited and NSE Limited and is also placed before the Board of Directors in every quarter.

11. Subsidiary:

The Company has 15 Indian Subsidiaries, 1 foreign subsidiary and 1 Associate Company as on the year ended 31st March 2023. One of the Independent Directors of the Company is also on the Board of material Subsidiary i.e. Icon Hospitality Pvt Ltd. The details of Subsidiaries and Associate Company of the listed entity are given as Annexure I to Board's Report.



12. Unclaimed Dividends:

Under the provisions of the Companies Act, 2013, dividends that are unclaimed for a period of seven years are required to be transferred to the Investor Education and Protection Fund (IEPF) administered by the Central Government along with interest and shares in respect of which unclaimed dividend has been transferred. The details of the unclaimed dividend along with the due date for transfer to Investor Education and Protection Fund is given hereunder:

Financial Year	Dividend declared (%)	Date of declaration of dividend	Last date for claiming unpaid dividend	Unclaimed Dividend amount (Rs.)	Due date for transfer to IEPF
2011-12	NIL	NA	NA	NA	NA
2012-13	NIL	NA	NA	NA	NA
2013-14	NIL	NA	NA	NA	NA
2014-15	NIL	NA	NA	NA	NA
2015-16	NIL	NA	NA	NA	NA
2016-17*	10%	18.02.2017	25.03.2024	97,986	24.03.2024
2017-18	15%	28.09.2018	02.11. 2025	132,685.50	02.11.2025
2018-19	20%	23.09.2019	28.10. 2026	141,332	28.10.2026

^{*} Interim Dividend for the financial year 2016-17 declared on 18.02.2017.

Note: No dividend was declared for the FY 2019-20, 2020-21 and 2021-22.

The details of a Dividend for the Financial Year 2022-23 are given in Director Report.

Shareholders who have not yet claimed the dividends as mentioned above are requested to contact the Secretarial Department (e-mail ID: cosec@royalorchidhotels.com) at the Registered Office of the Company.

The Company has uploaded on its website the details of unpaid and unclaimed amounts laying with the Company and also the details of shares liable for transfer in the name of IEPF Authority. The aforesaid details are put on the Company's website and can be accessed at: http://www.royalorchidhotels.com/investors The Company has also uploaded details of shares liable for transfer in the name of IEPF Authority on the website of the Ministry of Corporate. (www.mca.gov.in).

13. The Company has complied with all mandatory requirements of Regulation 34 of the Listing Regulations.

AUDIT QUALIFICATION

The financial statements does not have any audit qualifications except emphasis of mater whose explanation is given in Note No 61 to the standalone financial statement.

DETAILS OF REMUNERATION TO STATUTORY AUDITORS

The details of remuneration paid to the Statutory Auditors for the Company and its subsidiary Companies are given in Note no. 47 of Consolidated Financial Statements.

REPORTING OF INTERNAL AUDITOR

The Internal Audit is done by in house Internal Audit "Lovi Mehrotra and Associates" who acts as per the directions of the Audit Committee.

- 14. A certificate from a Company Secretary in practice stating that none of the Directors on the Board of the Company have been debarred or disqualified from being appointed or continuing as Directors of Companies by the Board/Ministry of Corporate Affairs or any such statutory authority is enclosed as **Annexure D**.
- 15. All recommendations made by the respective committees are accepted by the Board.
- 16. Disclosures regarding Sexual Harassment at workplace are made in the Board's Report which forms a part of this Annual Report.
- 17. As per the applicable provisions the Company was not required to make any suspense account.



18. Compliance of Corporate Governance Requirements specified in Regulation 17 to 27 and Regulation 46(2) (b) to (i) of Listing Regulations:

Regulation	Particulars of Regulations	Compliance status during the Financial Year 2022-23
17	Board of Directors	Yes
18	Audit Committee	Yes
19	Nomination and Remuneration Committee	Yes
20	Stakeholders Relationship Committee	Yes
21	Risk Management Committee	N.A
22	Vigil Mechanism	Yes
23	Related Party Transactions	Yes
24	Corporate Governance requirements with respect to subsidiary of listed entity	Yes
25	Obligations with respect to Independent Directors	Yes
26	Obligations with respect to Directors and Senior Management	Yes
27	Other Corporate Governance requirements	Yes
46(2)(b) to (i)	Website	Yes

19. Details of Compliance with Discretionary Requirements:

The status report on compliance with the discretionary requirements as specified in part E of Schedule II of Listing Regulations is available on the website of the Company at the following link: www.royalorchidhotels.com/investors.

- 20. Details pursuant to clause 5A to Para A of Part A of schedule III:

 The details of agreements/Contract/Arrangements are provided in the Form AOC-2, appended as Annexure II

 of Director Report and also available at the website of the Company at www.royalorchidhotels.com/investors.
- 21. Other disclosures with respect to Corporate Governance Report as required under Securities and Exchange Board of India (Listing Obligations and Disclosure Requirement) Regulations, 2015 are either NIL or NOT APPLICABLE.



Annexure - A

G. SHANKER PRASAD ACS, ACMA PRACTISING COMPANY SECRETARY #10, AG's Colony, Anandnagar, Bangalore - 560 024, Tel: 080 42146796 Email: gsp@graplind.com

CERTIFICATE ON CORPORATE GOVERNANCE

To the Members of Royal Orchid Hotels Limited

I have examined the compliance of conditions of Corporate Governance by M/s. Royal Orchid Hotels Limited having CIN: L55101KA1986PLC007392 ("the Company") for the financial year ended March 31, 2023, as stipulated in the Securities Exchange Board of India (Listing Obligations and Disclosure Requirements) Regulations, 2015 entered into by the said Company with the Stock Exchanges.

The Compliance of conditions of corporate governance is the responsibility of the management. My examination was limited to a review of the procedures and implementation thereof, adopted by the Company for ensuring compliance with conditions of the Corporate Governances. It is neither an audit nor an expression of opinion on the financial statements of the Company.

In my opinion and to the best of my information and according to the explanation given to me, I certify that the Company has complied with the condition of Corporate Governance as stipulated in the above mentioned Securities Exchange Board of India (Listing Obligations and Disclosure Requirements) Regulations, 2015.

I further state that such compliance is neither an assurance as to the future viability of the Company nor the efficiency or effectiveness with which the management has conducted the affairs of the Company.

Place: Bengaluru Date: 28-07-2023

UDIN: A006357E000697861

G. Shanker Prasad ACS No.: 6357 CP No: 6450 PR:1366/2021



Annexure - B

Declaration by the C. K. Baljee, Chairman & Managing Director regarding Compliance with Code of Conduct

I hereby confirm that, all the Directors and the Senior Management Personnel of the Company have affirmed compliance with Code of Conduct, as applicable to them, for the financial year ended on March 31, 2023.

Place: Bengaluru Date: 28-07-2023 Chander K Baljee

Chairman & Managing Director

DIN: 00081844



Annexure - C

Chief Executive Officer (CEO) and Chief Financial Officer (CFO) Certification (Pursuant to Regulation 17(8) and Part B of Schedule II of the SEBI (Listing Obligations and Disclosure Requirements) Regulations, 2015)

To,

The Board of Directors of Royal Orchid Hotels Limited

We, Chander K Baljee, Chairman & Managing Director and Mr. Amit Jaiswal, Chief Financial Officer, to the best of our knowledge and belief, certify that:

- 1. We have reviewed financial statements and the cash flow statement for the year ended March 31, 2023 and that to the best of our knowledge and belief:
 - i. These statements do not contain any materially untrue statement or omit any material fact or contain statements that might be misleading;
 - ii. These statements together present, a true and fair view of the Company's affairs, and are in compliance with existing accounting standards, applicable laws and regulations.
- 2. There are, to the best of our knowledge and belief, no transactions entered into by the Company during the year which are fraudulent, illegal or which violate the Company's code of conduct.
- 3. We accept responsibility for establishing and maintaining internal controls for financial reporting and that they have evaluated the effectiveness of internal control systems of the company pertaining to financial reporting and they have disclosed to the auditors and the audit committee, deficiencies in the design or operation of such internal controls, if any, of which we are aware and the steps we have taken or propose to take to rectify these deficiencies.
- 4. We have indicated to the auditors and the auditors and the Audit committee:
 - i. There are no significant changes in internal control over financial reporting during the year;
 - ii. There are no significant changes in accounting policies during the year and that the same have been disclosed in the notes to the financial statement; and
 - iii. There are no instances of significant fraud of which we have become aware and the involvement therein, of the management or an employee having significant role in the company's internal control system over financial reporting.

Chander K Baljee Chairman & Managing Director Amit Jaiswal Chief Financial Officer

Place: Bengaluru Date: 28-07-2023



Annexure-D

G. SHANKER PRASAD ACS, ACMA PRACTISING COMPANY SECRETARY

#10, AG's Colony, Anandnagar, Bangalore - 560 024, Tel: 080 42146796 Email: gsp@graplind.com

CERTIFICATE OF NON-DISQUALIFICATION OF DIRECTORS

(pursuant to Regulation 34(3) and Schedule V Para C clause (10)(i) of the SEBI (Listing Obligations and Disclosure Requirements) Regulations, 2015)

To, The Members, Royal Orchid Hotels Limited, Bangalore.

I have examined all the relevant registers, records, forms, returns and disclosures received from the Directors of Royal Orchid Hotels Limited having CIN L55101KA1986PLC007392 and having registered office at No -1, Golf Avenue, Adjoining KGA Golf Course Airport Road Bangalore Ka 560008 (hereinafter referred to as 'the Company'), produced before me by the Company for the purpose of issuing this Certificate, in accordance with Regulation 34(3) read with Schedule V Para-C Sub clause 10(i) of the Securities Exchange Board of India (Listing Obligations and Disclosure Requirements) Regulations, 2015.

In my opinion and to the best of my information and according to the verifications (including Directors Identification Number (DIN) status at the portal www.mca.gov.in) as considered necessary and explanations furnished to me by the Company & its officers, I hereby certify that none of the Directors on the Board of the Company, for the Financial Year ended on 31st March, 2023, have been debarred or disqualified from being appointed or continuing as Directors of companies by the Securities and Exchange Board of India, Ministry of Corporate Affairs or any such other Statutory Authority.

Ensuring the eligibility of for the appointment / continuity of every Director on the Board is the responsibility of the management of the Company. Our responsibility is to express an opinion on these based on our verification. This certificate is neither an assurance as to the future viability of the Company nor of the efficiency or effectiveness with which the management has conducted the affairs of the Company.

Place: Bangalore Date: 28/07/2023

UDIN: A006357E000697630

G. Shanker Prasad ACS No.: 6357 CP No: 6450 PR:1366/2021

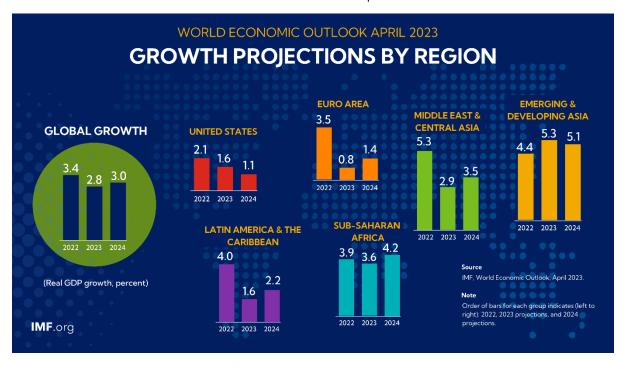


Management Discussion & Analysis Report

Economic Outlook

The World Bank Global Economic Prospects is a report that examines global economic developments and prospects, with a special focus on emerging market and developing economies (EMDEs). It is issued twice a year, in January and June2. The latest report, published in January 2023, projects that global growth will fall to 2.9 percent in 2023 but rise to 3.1 percent in 2024. The 2023 forecast is higher than predicted in the October 2022 report but below the historical average of 3.8 percent. Rising interest rates and the war in Ukraine continue to weigh on economic activity. China's recent reopening has paved the way for a faster-than-expected recovery. Global inflation is expected to fall to 6.6 percent in 2023 and 4.3 percent in 2024, still above pre-pandemic levels.

The outlook for the Indian hospitality industry remains positive. Domestic demand will continue to be strong and international travel is also expected to pick up, despite the looming threat of a recession in the US and Europe, growing global geopolitical issues, and an increase in COVID cases in some countries. In addition, the G20 presidency of India and the fact that India is hosting a number of international events, including the ICC Men's World Cup and the likes of the Dior global event in Mumbai, will increase demand for hotels in the cities where these events will take place.

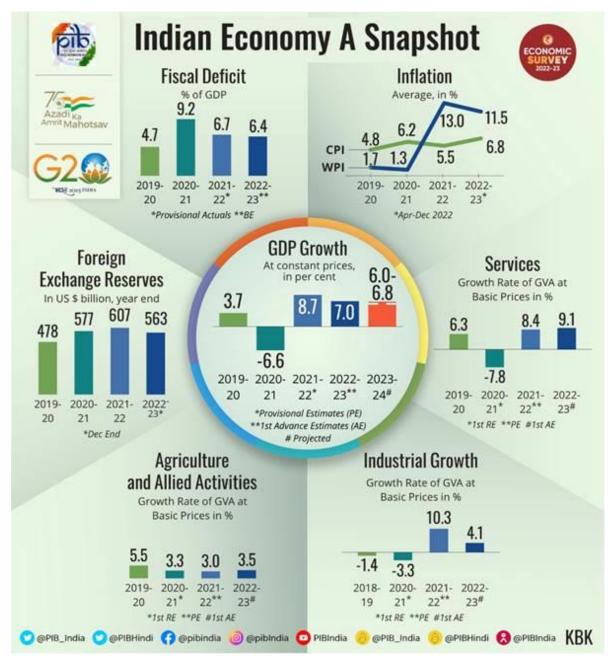


GDP Growth

The GDP of 2023 is a measure of the total value of goods and services produced in a country or region in a given year. Different sources may have different methods and data to estimate the GDP of 2023, so the results may vary slightly. Here are some of the sources that provide GDP estimates or forecasts for 2023:

The Indian government released its Economic Survey 2022-23 on January 31, 2023, which projects that India's GDP will grow by 7.2 per cent in FY2022-23 and by 6.5 per cent in FY2023-24. The survey cites various factors that support the growth outlook, such as the rebound of private consumption, higher capital expenditure, near-universal vaccination coverage, and the return of migrant workers to construction activities, the strengthening of the balance sheets of the corporates and banks, and the surge in credit growth to the MSME sector.





Global Tourism

The outlook for global tourism in 2023 is expected to show signs of recovery and growth following the significant impact of the COVID-19 pandemic on the travel industry. While the exact trajectory of recovery may vary across regions, several factors indicate a positive outlook for the global tourism:

- Increasing vaccination rates will boost traveler confidence and contribute to the recovery of global tourism.
- Countries are gradually easing travel restrictions and implementing flexible entry requirements to encourage international travel.
- Pent-up travel demand, combined with a desire for new experiences, is expected to drive a surge in travel bookings.
- Domestic tourism will play a vital role in the initial stages of recovery, revitalizing local tourism industries.
- Travel companies prioritizing health, safety, and sustainability will attract more tourists.
- Technology adoption, such as contactless check-ins and digital health passports, will enhance traveler confidence and improve the travel experience.
- Sustainable tourism is gaining momentum, with environmentally conscious travelers seeking eco-friendly and authentic destinations.



Global tourism trends in 2023



130% rise in global tourism in 2023¹



180%

of pre-pandemic tourism arrival levels have been regained in Europe⁸



\$1.4T+
projected total in
global tourist spend¹⁴



89M

tourists expected in Spain by 2027⁹



London is already seeing a sharp year-round increase⁴

FDI inflows in the Tourism & Hospitality

The Indian tourism and hospitality industry has emerged as one of the critical drivers of growth among the services sector in India. Tourism in India has significant potential considering the rich cultural and historical heritage, variety in ecology, terrains, and places of natural beauty spread across the country. Tourism is also a potentially large employment generator besides being a significant source of foreign exchange for the country.

In the World Economic Forum's Travel and Tourism Competitive Index (TTCI), India ranked 46th place in 2019 and 54th place in 2021. This sector is going to contribute \$250 billion to country's GDP by 2030.

Tourism tends to encourage the development of multiple-use infrastructure, including hotels, resorts & restaurants, transport infrastructure (aviation, roads, shipping & railways), and healthcare facilities. Five tourism mega economic zones were announced in the previous budget to attract global tourism players to India and drive the tourism sector's contribution to GDP.

100% FDI in tourism industries is allowed under automatic route.

100% FDI in tourism and hospitality sectors is allowed, including tourism construction projects like hotels, resorts, and recreational facilities.

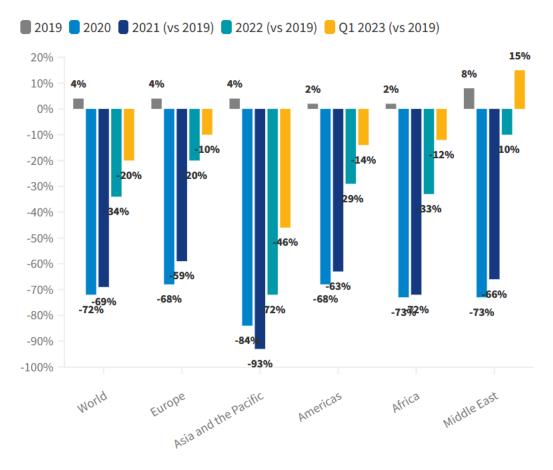
(Source: Invest India)

World Tourism Economy Trends

According to new data UNWTO, more than 900 million tourists travelled internationally in 2022 - double the number recorded in 2021 though still 63% of pre-pandemic levels. Every global region recorded notable increases in international tourist numbers. The Middle East enjoyed the strongest relative increase as arrivals climbed to 83% of pre-pandemic numbers. Europe reached nearly 80% of pre-pandemic levels as it welcomed 585 million arrivals in 2022. Africa and the Americas both recovered about 65% of their pre-pandemic visitors, while Asia and the Pacific reached only 23%, due to stronger pandemic-related restrictions which have started to be removed only in recent months. The first UNWTO World Tourism Barometer of 2023 also analyses performance by region and looks at top performers in 2022, including several destinations which have already recovered 2019 levels.



International Tourist Arrivals, World and Regions



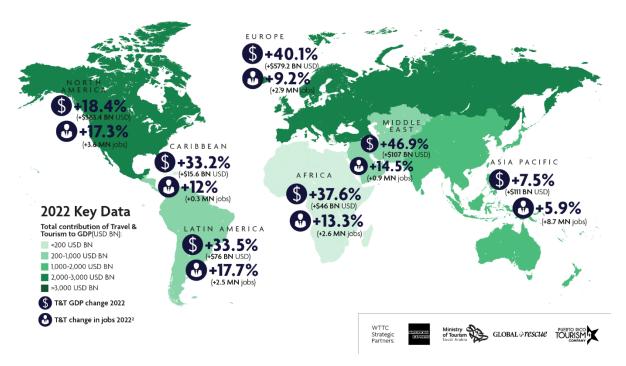
Source: World Tourism Organization (UNWTO) © Data as collected by UNWTO, May 2023. Published: 09/05/2023

UNWTO Secretary-General Zurab Pololikashvili said: "A new year brings more reason for optimism for global tourism. UNWTO anticipates a strong year for the sector even in the face of diverse challenges including the economic situation and continued geopolitical uncertainty. Economic factors may influence how people travel in 2023 and UNWTO expects demand for domestic and regional travel to remain strong and help drive the sector's wider recovery."





All values are in constant 2022 prices & exchange rates. As reported in March 202:
 Where the country or region has implemented job support schemes and supported jobs are still recorded as employment by national statistical authorities iob losses exclude those supported jobs (where known and the price of the



Source: WTTC

India Tourism

According to the statistics of India Brand Equity Foundation (IBEF), the Tourism and Hospitality Industry in India is reaching to robust demand, and the travel market is projected to reach US\$125 billion by FY27 from an estimated US\$75 billion in FY20. The influx of international tourists in India is projected to reach 30.5 million by 2028. The statistics are a reflection of the booming growth and potential of the hospitality sector in India that is rising after the lull created by the pandemic. India is one of the most popular travel destinations in the world that has resulted in Indian tourism and hospitality as industry to emerge as the one of the key growth drivers amongst service sectors in India. The tourism and hospitality sector encompass hospitality services like restaurants and hotels that are a significant source of foreign exchange and crucial for socioeconomic growth. (Source: IBEF)

The Union Budget 2023 iterated the fact that the Government is recognizing the importance of the tourism sector as an employment generator and is looking to promote the sector on a mission mode with active participation from all stakeholders, including public-private-partnerships.

The revival of 50 additional airports, heliports, and water aerodromes to increase regional air connectivity and the development of fifty tourism destinations as a complete package for domestic and international tourism, as well as the government's continued emphasis on infrastructure development, including the significant investment in railways and last-mile connectivity, bode well for the sector. The Government's stated objective to actively promote tourism is a welcome announcement. Furthermore, the reduction in personal income tax will increase disposable income, which will drive demand in the tourism and hospitality sectors. (Source: Hotelier India)

Trend of Tourism in 2023

Also, experts predict an increase in the popularity of tourist routes based on sports, ecotourism and a healthy lifestyle in the period from 2023 to 2027. For example, trips during which most of the time is devoted to yoga, well-being and medical procedures in SPA centres as prescribed by a doctor.

Beach holidays, adventure and green tourism will be in demand, as the appeal of outdoor recreation continues to grow after the pandemic. According to forecasts, it will account for 57% of trips in 2023.

Currently, most people on the planet strive to have the most positive impact on the environment in their everyday life. For example, 57.3% of tourists noted that during their trip they are willing to pay more for environmentally friendly products or



sourcing local food and beverages, using alternative energy sources, offsetting carbon emissions and paying fair wages for workers.

Also, with the support of tourists, governments and private businesses, the decarbonisation movement will become increasingly popular in 2023.

Sustainability at the core

Sustainability in the hospitality industry is the practice of minimizing the environmental, social, and economic impacts of the industry while maximizing the benefits for guests, employees, communities, and destinations. Sustainability in the hospitality industry is important for several reasons, such as:

- Preserving the natural and cultural resources that attract tourists and support local livelihoods.
- Enhancing the guest experience and satisfaction by offering eco-friendly products and services, authentic local experiences, and opportunities to contribute to social causes.
- Improving the brand reputation and customer loyalty by demonstrating corporate social responsibility and meeting the expectations of increasingly conscious travelers.
- Reducing operational costs and risks by saving energy and water, reducing waste and emissions, and complying with regulations and standards.
- Innovating and creating new business opportunities by adopting circular economy principles, green technologies, and sustainable business models.

At our core, we prioritize environmental sustainability through responsible management of energy and water resources, waste reduction, and carbon emission control. We strive to increase the utilization of renewable energy sources. By embracing innovative technologies, we efficiently plan, execute, and monitor our operations to mitigate climate-related risks, benefiting both our business and the communities we serve.

Sustainability is deeply ingrained in every aspect of our business strategy, from the initial design phase to the ultimate guest experience. We actively engage and collaborate with our associates, hotel owners, franchisees, brands, suppliers, business partners, and guests to actively minimize our environmental impact. Our focus is on constructing and operating hotels that align with sustainable practices, reducing potential risks to our business while preserving the environment.

Leveraging technology

Following technology which are implemented in our properties PAN India:

- Sales Force Simplify the workflows of our sales, empower our team to be more productive
- Quality Management System Stay one step ahead of the competition by addressing concern areas and highlighting opportunities
- Cloud technology connecting hotels.
- Contactless payment (All upi payment and smart pay options)
- Digital Loyalty Program(WANDERLUST)
- Contactless Menu(Dotpe & banquet cart)
- Virtual Events
- Metaverse
- Suitability EV Station across the group
- E-procurement
- HRIS- Human Resource Information System.

Wedding Market

The wedding market in 2023-2024 is expected to rebound and see increased activity compared to the pandemic years. Key points include:

- 1. Postponed weddings will lead to a surge in demand as couples reschedule their ceremonies and receptions.
- 2. There is pent-up demand from couples who had to delay their plans and are now eager to celebrate.
- 3. With gathering restrictions easing, larger guest lists are expected, boosting various aspects of the wedding market.
- 4. Couples seek personalized and unique experiences, driving demand for innovative wedding services.
- 5. Technology integration, such as live streaming and online planning tools, will continue to shape the wedding market.
- 6. Sustainable weddings are gaining popularity, with couples opting for eco-friendly practices and vendors.

Regional variations and pandemic uncertainties may impact the market, but the wedding industry is poised for growth due to pent-up demand and the desire for celebrations of love and togetherness.

Details of Owned Hotels Website: Revenue & Room Nights



We made significant improvements to our website, resulting in a remarkable increase in direct bookings for our hotels. This success can be attributed to our diverse marketing strategies and unique selling propositions, such as tailor-made packages, seasonal offers, last-minute deals, weekend getaways, and festive promotions. By consistently innovating the digital aspects of the guest experience, we strive to go above and beyond in surprising and delighting our guests, thereby enhancing the overall quality of their stay. As a result, our website has become our most cost-effective customer acquisition channel, showcasing a substantial growth in numbers.

Owned Hotels	Room Nights	Revenue (In Lacs)	% Rev vs Total
Brand Web	10526	667.7	4.3%

Competition Report

Based on verified third-party data, our performance across various markets has been exceptionally strong, with consistently high occupancy levels serving as the foundation for our success. Through our strategic efforts to maximize room nights during periods of lockdowns and partial lockdowns, we have emerged as the market leader in occupancy across the majority of our target markets.


Apr 2022-Mar 2023	Occupancy	ARR	RevPAR
Hotels	MPI	ARI	RGI
Hotel Royal Orchid Bangalore	122.4	87.0	106.6
Royal Orchid Central Bangalore	112.6	70.4	79.2
Regenta Place Bangalore	109.1	45.6	49.8
Royal Orchid Resort & Convention Centre Bangalore	120.6	84.7	102.1
Royal Orchid Metropole Mysore	138.6	117.9	163.4
Royal Orchid Brindavan Garden Mysore	140.1	125.6	176.0
Royal Orchid Central Kireeti, Hampi	60.4	91.5	55.3
Royal Orchid Central Pune	132.5	78.2	103.6
Royal Orchid Beach Resort & Spa Goa	119.2	78.8	93.9
Hotel Royal Orchid Jaipur	114.3	65.2	74.5
Regenta Central Hotel & Convention Centre Nagpur	158.1	68.5	108.3
Regenta Suites Gurugram	128.8	54.8	70.6

Company Strategy towards performance

With over 90+ properties across India, having a Diversified Portfolio like wildlife (3), religious (8+), Hill stations(15+), Leisure (20+), Wedding (18+), Business (35+).



BY TOP BRANDS



Source: HVS 2022

Royal Orchid Group has established itself as one of the top two brands in India (FYHVS 2022) when it comes to opening properties nationwide. Our approach has evolved to become highly localized and targeted, focusing on specific groups of potential guests. We have been actively promoting drivable destinations within a 300-400 km radius of selected cities, along with tailor-made packages and campaigns highlighting heritage, wildlife, hill stations, beach holidays, staycations, day-cations, and driving destinations.

We have witnessed an encouraging trend of guests checking into remote and off-beat properties across the country. Despite ongoing global challenges and intermittent COVID-related concerns, the Indian hospitality sector is projected to experience accelerated growth in 2023. This growth will be primarily driven by robust domestic demand, the resurgence of inbound travel, and the Indian governments renewed focus on expanding the tourism industry, which is anticipated to contribute \$250 billion to the nation's GDP by 2030. Additionally, the government intends to release the National Tourism Policy in the near future, aiming to foster sustainable and inclusive growth within the tourism sector.

To capitalize on the emerging opportunities in the Indian tourism industry, hoteliers should develop comprehensive strategies that address both short-term and long-term prospects. It is essential to stay abreast of the latest trends that will shape the industry in the coming year.

Company Performance and other details:

- 1. The details of the Financial Performance of Company are given in Director's report and the details of all the hotels and Management team are given in the Preface of the Annual Report. The Details are also available at the website of the Company https://www.royalorchidhotels.com/investors
- 2. The details of product-wise performance is given in Note no. 35 of Notes to Standalone Financial Statements and the details of segment-wise performance is given in Note no. 47 and 57 of Notes to Standalone Financial Statements.
- 3. The details of Risks and Concerns have been given in detail in Note no. 53 of the Notes to Consolidated Financial Statements.
- 4. The details of the Internal Control System are given in the Director's Report.
- 5. Details under the HR section are given in Annexure III to Directors Report.
- 6. Ratio analysis: The details of all applicable ratios are given in note no 59 of Standalone Financial Statements.
- 7. The Net worth of the company as on 31st March, 2023 is 215.45 Cr. The details of change in Return on Net Worth (i.e. the amount of profit or earnings a Company generates on the sheer strength of its shareholders' equity) are available in Note no. 44 of the Notes to the Standalone Financial Statements.

Human Resource

Employees are your most valuable assets. Our employee's very strong commitment to giving their best and looking out for the interest of the organization. It does not matter whether they stay for a mere 2-3 years; rather, what matters is how intensely they feel about the organization, while they are with our organization.

Below details are the HR data of year on Year:



		Consolidated		
Year	FY20-21	FY 21-22	FY 22-23	
Total Head Count Employees				
Employees	9,641	11,602	11244	
Average age	·			
Average age	34	31	28	
Employees by gender				
Male	88%	87%	84%	
Female	11%	13%	16%	
Employees by age group				
Age group 22-35	65%	69%	75%	
Age group 36-45	23%	21%	18%	
Age group 46-60	12%	10%	8%	
Profile of employees as per education				
Graduates	37%	42%	36%	
Diploma	55%	48%	58%	
Masters	8%	10%	8%	
Person-hours spent towards training				
Training in person hours	8,440	11,137	8664	
Employee cost as a percentage of total revenue				
Employee cost as % of revenue	27%	21%	17%	
Employees by tenure				
More than 5 years (as % of total)	23%	22%	15%	
Room to Manpower Ratio	0.79	0.89	1.29	

Outlook

We are thrilled to share our outlook for the financial year 2022-2023. The resilience we have demonstrated throughout the pandemic has brought us to a pivotal moment of transformation. With the pandemic's shadow gradually lifting, we are now striding forward confidently toward a phase of increased profitability and remarkable growth.

In the preceding year, we observed pockets of pent-up demand that contributed to the hospitality sector's recovery across the nation. Today, we witness trends that not only invigorate our spirit but also display a promising momentum that shows no signs of abating.

Although the initial phase of this year posed challenges, our collective efforts have compensated for any setbacks. Our portfolio of hotels and resorts is currently thriving, poised to instigate a turnaround for our group. Fueled by our growth aspirations, we are resolutely seizing every opportunity that crosses our path.

At Royal Orchid and Regenta Hotels, the core of our ethos lies the profound realization that "Adoptability to the market demand." This foundational principle has not only served as our navigational beacon during periods of adversity but has also been the catalyst propelling us toward growth and transformation. As we stand on the threshold of the approaching year, our unwavering dedication to this maxim persists.

Our unwavering allegiance to this doctrine resonates in our resolute determination to uphold it. As we chart our course forward, we remain firmly dedicated to the tenets it encompasses. Our strategy remains a dynamic embodiment of change, innovation, and adaptability, converging to forge a trajectory of unceasing achievement.



Independent Auditor's Report

To the Members of Royal Orchid Hotels Limited Report on the Audit of the Standalone Financial Statements

Opinion

- 1. We have audited the accompanying standalone financial statements of Royal Orchid Hotels Limited ('the Company'), which comprise the Standalone Balance Sheet as at 31 March 2023, the Standalone Statement of Profit and Loss (including Other Comprehensive Income), the Standalone Statement of Cash Flow, the Standalone Statement of Changes in Equity for the year then ended and notes to the standalone financial statements, including a summary of the significant accounting policies and other explanatory information.
- 2. In our opinion and to the best of our information and according to the explanations given to us, the aforesaid standalone financial statements give the information required by the Companies Act, 2013 ('the Act') in the manner so required and give a true and fair view in conformity with the Indian Accounting Standards ('Ind AS') specified under Section 133 of the Act read with the Companies (Indian Accounting Standards) Rules, 2015 and other accounting principles generally accepted in India, of the state of affairs of the Company as at 31 March 2023, its profit (including other comprehensive income), its cash flows and the changes in equity for the year ended on that date.

Basis for Opinion

3. We conducted our audit in accordance with the Standards on Auditing specified under Section 143(10) of the Act. Our responsibilities under those standards are further described in the Auditor's Responsibilities for the Audit of the Standalone Financial Statements section of our report. We are independent of the Company in accordance with the Code of Ethics issued by the Institute of Chartered Accountants of India ('ICAI') together with the ethical requirements that are relevant to our audit of the financial statements under the provisions of the Act and the rules thereunder, and we have fulfilled our other ethical responsibilities in accordance with these requirements and the Code of Ethics. We believe that the audit evidence we have obtained is sufficient and appropriate to provide a basis for our opinion.

Emphasis of Matter - Interim order cum show cause notice issued by SEBI

4. We draw attention to Note 61 to the accompanying standalone financial statements, which describes that an 'interim order cum show cause notice' dated 31 March 2023 was issued by the Securities and Exchange Board of India ('SEBI') to the Company, its Managing Director, Director and Chief Financial Officer regarding alleged incorrect accounting of 'loss of control' with respect to an erstwhile subsidiary of the Company, Ksheer Sagar Developers Private Limited ('KSDPL'), in the previous year ended 31 March 2022. The Company has filed an appeal before the Securities Appellate Tribunal ('SAT') against the interim order which has been stayed by the SAT and the matter is yet to be adjudicated upon. As further described in aforementioned note, the management is of the view that evaluation of 'loss of control' and classification of KSDPL as an associate during the year ended 31 March 2022 is appropriate in accordance with the 'control assessment' principles enunciated under Ind AS 110, Consolidated Financial Statements and accordingly, no adjustments are required to be made in respect of this matter in the accompanying standalone financial statements. Our opinion is not modified in respect of this matter.

Key Audit Matter

5. Key audit matters are those matters that, in our professional judgment, were of most significance in our audit of the standalone financial statements of the current period. These matters were addressed in the context of our audit of the financial statements as a whole, and in forming our opinion thereon, and we do not provide a separate opinion on these matters.



6. We have determined the matter described below to be the key audit matters to be communicated in our report.

Key audit matter

Impairment assessment of investments, loans and other receivables in subsidiary and associate companies.

As disclosed in Notes 7, 8, 9, 12, 14, 15, 18 and 20, the standalone financial statements of the Company as at 31 March 2023 includes Investments of ₹15,759.94 lakhs (net of impairment of ₹1,097.20 lakhs), Assets held for sale of ₹342.77 lakhs (net of impairment of ₹ 397.83 lakhs), Loans (including interest accrued thereon) of ₹ 2,720.64 lakhs and Other current / non-current financial assets of ₹2,578.47 lakhs invested in / recoverable from its subsidiaries and associate which amounts to 50% of the total assets of the Company.

During the year ended 31 March 2023, the management has identified that indicators exist that requires the management to test the carrying value of such investments and receivables for possible impairment in accordance with the requirements of Ind AS 36, Impairment of Assets ('Ind AS 36').

Management's assessment of the recoverable amount of investments in and loans given to these subsidiary and associate companies requires estimation and judgement around assumptions used in the Discounted Cash Flow valuation model adopted by the Company for the purpose, primarily around, estimated growth in the operations in the form of occupancy rate and room rates to assess ability to generate cash profits in the future, and the discount rates applied in the model and fair value of immovable properties. Changes to such assumptions could lead to material changes in estimated recoverable amounts, resulting in impairment of the investment in subsidiary and associate companies.

Considering the significance of the amounts involved and auditor attention required to test the appropriateness of accounting estimate that involves high estimation uncertainty and significant management judgement, this matter has been determined to be a key audit matter for the current year audit.

How our audit addressed the key audit matter

Our audit procedures included, but were not limited to, the following:

- Obtained an understanding of the management process for identification of possible impairment indicators and process performed by the management for impairment testing.
- Evaluated the design and implementation of relevant controls and tested the operating effectiveness of such internal controls which interalia include controls around the reasonableness of input data considered and assumptions made in determining the recoverable value of investments.
- Obtained the impairment assessment prepared by the management for the investments and performed the following procedures:
- Held discussions with the Company/Subsidiaries' and Associate's personnel to identify additional factors, if any, which, in our professional judgement, should have been considered in determination of recoverable value.
- Assessed the competence, independence and objectivity of the management's experts involved in determining recoverable value of the investments, as applicable.
- Involved our internal valuation specialists to assess the appropriateness of the methodology applied in determining the recoverable amount and test the key valuation assumptions considered by the Management in such models.
- Tested the mathematical accuracy of the management computations of cash flows and sensitivity analysis.
- Reconciled the cash flows to the business plans approved by the respective Board of Directors of the identified investee companies.
- Evaluated key assumptions in management's valuation models used to determine recoverable amount including assumptions of projected adjusted EBITDA, growth rate and assessed the forecasts considering our understanding of the business and industry based on internal and external sources of information.
- Performed independent sensitivity analysis of aforesaid key assumptions to assess the effect of reasonably possible variations on the current estimated recoverable amount for respective subsidiaries and associate to evaluate sufficiency of headroom between recoverable value and carrying amounts.
- 4. Evaluated the appropriateness and adequacy of the disclosures made in the standalone financial statements in respect of aforesaid matter in accordance with the requirements of the accounting standards.

Information other than the Standalone Financial Statements and Auditor's Report thereon

7. The Company's Board of Directors are responsible for the other information. The other information comprises the information included in the Annual Report, but does not include the standalone financial statements and our auditor's report thereon. The Annual Report is expected to be made available to us after the date of this auditor's report.

Our opinion on the standalone financial statements does not cover the other information and we will not express any form of assurance conclusion thereon.



In connection with our audit of the standalone financial statements, our responsibility is to read the other information identified above when it becomes available and, in doing so, consider whether the other information is materially inconsistent with the standalone financial statements or our knowledge obtained in the audit or otherwise appears to be materially misstated.

When we read the Annual Report, if we conclude that there is a material misstatement therein, we are required to communicate the matter to those charged with governance.

Responsibilities of Management and Those Charged with Governance for the Standalone Financial Statements

- 8. The accompanying standalone financial statements have been approved by the Company's Board of Directors. The Company's Board of Directors are responsible for the matters stated in Section 134(5) of the Act with respect to the preparation and presentation of these standalone financial statements that give a true and fair view of the financial position, financial performance including other comprehensive income, changes in equity and cash flows of the Company in accordance with the Ind AS specified under Section 133 of the Act and other accounting principles generally accepted in India. This responsibility also includes maintenance of adequate accounting records in accordance with the provisions of the Act for safeguarding of the assets of the Company and for preventing and detecting frauds and other irregularities; selection and application of appropriate accounting policies; making judgments and estimates that are reasonable and prudent; and design, implementation and maintenance of adequate internal financial controls, that were operating effectively for ensuring the accuracy and completeness of the accounting records, relevant to the preparation and presentation of the standalone financial statements that give a true and fair view and are free from material misstatement, whether due to fraud or error.
- 9. In preparing the standalone financial statements, the Board of Directors are responsible for assessing the Company's ability to continue as a going concern, disclosing, as applicable, matters related to going concern and using the going concern basis of accounting unless the Board of Directors either intend to liquidate the Company or to cease operations, or has no realistic alternative but to do so.
- 10. Those Board of Directors are also responsible for overseeing the Company's financial reporting process.

Auditor's Responsibilities for the Audit of the Standalone Financial Statements

- 11. Our objectives are to obtain reasonable assurance about whether the standalone financial statements as a whole are free from material misstatement, whether due to fraud or error, and to issue an auditor's report that includes our opinion. Reasonable assurance is a high level of assurance, but is not a guarantee that an audit conducted in accordance with Standards on Auditing will always detect a material misstatement when it exists. Misstatements can arise from fraud or error and are considered material if, individually or in the aggregate, they could reasonably be expected to influence the economic decisions of users taken on the basis of these standalone financial statements.
- 12. As part of an audit in accordance with Standards on Auditing, specified under Section 143(10) of the Act we exercise professional judgment and maintain professional skepticism throughout the audit. We also:
- Identify and assess the risks of material misstatement of the standalone financial statements, whether due to fraud or error, design and perform audit procedures responsive to those risks, and obtain audit evidence that is sufficient and appropriate to provide a basis for our opinion. The risk of not detecting a material misstatement resulting from fraud is higher than for one resulting from error, as fraud may involve collusion, forgery, intentional omissions, misrepresentations, or the override of internal control;
- Obtain an understanding of internal control relevant to the audit in order to design audit procedures that are
 appropriate in the circumstances. Under Section 143(3)(i) of the Act we are also responsible for expressing our
 opinion on whether the Company has adequate internal financial controls with reference to standalone financial
 statements in place and the operating effectiveness of such controls;
- Evaluate the appropriateness of accounting policies used and the reasonableness of accounting estimates and related disclosures made by management;
- Conclude on the appropriateness of Board of Directors' use of the going concern basis of accounting and, based on the audit evidence obtained, whether a material uncertainty exists related to events or conditions that may cast significant doubt on the Company's ability to continue as a going concern. If we conclude that a material uncertainty exists, we are required to draw attention in our auditor's report to the related disclosures in the standalone financial statements or, if such disclosures are inadequate, to modify our opinion. Our conclusions are based on the audit evidence obtained up to the date of our auditor's report. However, future events or conditions may cause the Company to cease to continue as a going concern; and
- Evaluate the overall presentation, structure and content of the standalone financial statements, including the disclosures, and whether the standalone financial statements represent the underlying transactions and events in a manner that achieves fair presentation.
- 13. We communicate with those charged with governance regarding, among other matters, the planned scope and timing of the audit and significant audit findings, including any significant deficiencies in internal control that we identify during our audit.
- 14. We also provide those charged with governance with a statement that we have complied with relevant ethical requirements regarding independence, and to communicate with them all relationships and other matters that may reasonably be thought to bear on our independence, and where applicable, related safeguards.



15. From the matters communicated with those charged with governance, we determine those matters that were of most significance in the audit of the standalone financial statements of the current period and are therefore the key audit matters. We describe these matters in our auditor's report unless law or regulation precludes public disclosure about the matter or when, in extremely rare circumstances, we determine that a matter should not be communicated in our report because the adverse consequences of doing so would reasonably be expected to outweigh the public interest benefits of such communication.

Report on Other Legal and Regulatory Requirements

- 16. As required by Section 197(16) of the Act based on our audit, we report that the Company has paid remuneration to its directors during the year in accordance with the provisions of and limits laid down under Section 197 read with Schedule V to the Act.
- 17. As required by the Companies (Auditor's Report) Order, 2020 ('the Order') issued by the Central Government of India in terms of Section 143(11) of the Act we give in the Annexure I, a statement on the matters specified in paragraphs 3 and 4 of the Order, to the extent applicable.
- 18. Further to our comments in Annexure I, as required by Section 143(3) of the Act based on our audit, we report, to the extent applicable, that:
- a) We have sought and obtained all the information and explanations which to the best of our knowledge and belief were necessary for the purpose of our audit of the accompanying standalone financial statements;
- b) In our opinion, proper books of account as required by law have been kept by the Company so far as it appears from our examination of those books;
- c) The standalone financial statements dealt with by this report are in agreement with the books of account;
- d) In our opinion, the aforesaid standalone financial statements comply with Ind AS specified under Section 133 of the Act;
- e) On the basis of the written representations received from the directors and taken on record by the Board of Directors, none of the directors are disqualified as on 31 March 2023 from being appointed as a director in terms of Section 164(2) of the Act;
- f) With respect to the adequacy of the internal financial controls with reference to standalone financial statements of the Company as on 31 March 2023 and the operating effectiveness of such controls, refer to our separate Report in Annexure II wherein we have expressed an unmodified opinion; and
- g) With respect to the other matters to be included in the Auditor's Report in accordance with Rule 11 of the Companies (Audit and Auditors) Rules, 2014 (as amended), in our opinion and to the best of our information and according to the explanations given to us:
- i. the Company, as detailed in Note 54 to the standalone financial statements, has disclosed the impact of pending litigations on its financial position as at 31 March 2023;
- ii. the Company did not have any long-term contracts including derivative contracts for which there were any material foreseeable losses as at 31 March 2023;
- iii. There were no amounts which were required to be transferred to the Investor Education and Protection Fund by the Company during the year ended 31 March 2023;
- iv. (a) The management has represented that, to the best of its knowledge and belief, as disclosed in Note 60 to the standalone financial statements, no funds have been advanced or loaned or invested (either from borrowed funds or securities premium or any other sources or kind of funds) by the Company to or in any person(s) or entity(ies), including foreign entities ('the intermediaries'), with the understanding, whether recorded in writing or otherwise, that the intermediary shall, whether, directly or indirectly lend or invest in other persons or entities identified in any manner whatsoever by or on behalf of the Company ('the Ultimate Beneficiaries') or provide any guarantee, security or the like on behalf the Ultimate Beneficiaries;
 - (b) The management has represented that, to the best of its knowledge and belief, as disclosed in Note 60 to the standalone financial statements, no funds have been received by the Company from any person(s) or entity(ies), including foreign entities ('the Funding Parties'), with the understanding, whether recorded in writing or otherwise, that the Company shall, whether directly or indirectly, lend or invest in other persons or entities identified in any manner whatsoever by or on behalf of the Funding Party ('Ultimate Beneficiaries') or provide any guarantee, security or the like on behalf of the Ultimate Beneficiaries; and
 - (c) Based on such audit procedures performed as considered reasonable and appropriate in the circumstances, nothing has come to our notice that has caused us to believe that the management representations under subclauses (a) and (b) above contain any material misstatement.
 - v. As stated in Note 21 to the accompanying standalone financial statements, the Board of Directors of the Company have proposed final dividend for the year ended 31 March 2023 which is subject to the approval of the members at the ensuing Annual General Meeting. The dividend declared is in accordance with Section 123 of the Act to the extent it applies to declaration of dividend.



vi. Proviso to Rule 3(1) of the Companies (Accounts) Rules, 2014 requires all companies which use accounting software for maintaining their books of account, to use such an accounting software which has a feature of audit trail, with effect from the financial year beginning on 1 April 2023 and accordingly, reporting under Rule 11(g) of Companies (Audit and Auditors) Rules, 2014 (as amended) is not applicable for the current financial year.

For Walker Chandiok & Co LLP

Chartered Accountants

Firm's Registration No.: 001076N/N500013

Hemant Maheshwari

Partner

Membership No.: 096537 UDIN: 23096537BGVERQ3385

Bengaluru 30 May 2023



Annexure I referred to in Paragraph 17 of the Independent Auditor's Report of even date to the members of Royal Orchid Hotels Limited on the standalone financial statements for the year ended 31 March 2023

In terms of the information and explanations sought by us and given by the Company and the books of account and records examined by us in the normal course of audit, and to the best of our knowledge and belief, we report that:

- (i) (a) (A) The Company has maintained proper records showing full particulars, including quantitative details and situation of property, plant and equipment and right of use assets.
- (B) The Company has maintained proper records showing full particulars of intangible assets.
- (b) The Company has a regular programme of physical verification of its property, plant and equipment and right of use assets under which the assets are physically verified in a phased manner over a period of three years, which in our opinion, is reasonable having regard to the size of the Company and the nature of its assets. In accordance with this programme, certain property, plant and equipment and right of use assets were verified during the year and no material discrepancies were noticed on such verification.
- (c) The title deeds of all the immovable properties held by the Company (other than properties where the Company is the lessee and the lease agreements are duly executed in favour of the lessee) as disclosed in Note 3 to the standalone financial statements are held in the name of the Company.
- (d) The Company has not revalued its property, plant and equipment including right of use assets or intangible assets during the year.
- (e) No proceedings have been initiated or are pending against the Company for holding any benami property under the Prohibition of Benami Property Transactions Act, 1988 (as amended) and rules made thereunder.
- (ii) (a) The management has conducted physical verification of inventory at reasonable intervals during the year. In our opinion, the coverage and procedure of such verification by the management is appropriate and no discrepancies of 10% or more in the aggregate for each class of inventory were noticed as compared to book records.
- (b) The Company has not been sanctioned working capital limits by banks or financial institutions on the basis of security of current assets at any point of time during the year. Accordingly, reporting under clause 3(ii)(b) of the Order is not applicable to the Company.
- (iii) (a) The Company has not made any investment in or provided any advances in the nature of loans or security to any entity during the year. However, the Company has provided loans and guarantees to Subsidiaries during the year as per details given below:

(₹ in lakhs)

Particulars	Guarantees	Security	Loans	Advances in nature of loans
Aggregate amount provided/granted during the year: - Subsidiaries	2,297.00	-	25.67	-
Balance outstanding as at balance sheet date in respect of above cases: - Subsidiaries	2,297.00	-	1,736.43	-

- (b) In our opinion, and according to the information and explanations given to us, guarantees provided and terms and conditions of the grant of all loans and guarantees provided are, prima facie, not prejudicial to the interest of the Company. The Company has not given any securities or advances in the nature of loan during the year.
- (C) In respect of loans and advances in the nature of loans granted by the Company, the schedule of repayment of principal and the payment of the interest has not been stipulated and accordingly, we are unable to comment as to whether the repayments/receipts of principal and interest are regular.
- (d) In the absence of stipulated schedule of repayment of principal and payment of interest in respect of loans or advances in the nature of loans, we are unable to comment as to whether there is any amount which is overdue for more than 90 days. Reasonable steps have been taken by the Company for recovery of such principal amounts and interest.
- (e) In respect of loans and advances in the nature of loans granted by the Company, the schedule of repayment of principal has not been stipulated. Further, no interest is receivable on such loans and advances in the nature of loans. According to the information and explanation given to us, such loans have not been demanded for repayment as on date.



Annexure I referred to in Paragraph 17 of the Independent Auditor's Report of even date to the members of Royal Orchid Hotels Limited on the standalone financial statements for the year ended 31 March 2023 (cont'd)

(f) The Company has granted loans or advances in the nature of loans which are repayable on demand or without specifying any terms or period of repayment, as per details below:

(₹ in lakhs)

Particulars	All Parties	Promoters	Related Parties
Aggregate of loans/advances in nature of loan			
- Repayable on demand (A)	-	-	-
- Agreement does not specify any terms or period of	2,761.04	-	2,702.64
repayment (B)			
Total (A+B)	2,761.04	-	2,702.64
Percentage of loans/advances in nature of loan to the total	100%	-	100%
loans			

- (iv) The Company has not entered into any transaction covered under Sections 185 and 186 of the Act. Accordingly, reporting under clause 3(iv) of the Order is not applicable to the Company.
- (v) In our opinion, and according to the information and explanations given to us, the Company has not accepted any deposits or there are no amounts which have been deemed to be deposits within the meaning of sections 73 to 76 of the Act and the Companies (Acceptance of Deposits) Rules, 2014 (as amended). Accordingly, reporting under clause 3(v) of the Order is not applicable to the Company.
- (vi) The Central Government has not specified maintenance of cost records under sub-section (1) of Section 148 of the Act, in respect of Company's business activities. Accordingly, reporting under clause 3(vi) of the Order is not applicable.
- (vii) (a) In our opinion, and according to the information and explanations given to us, undisputed statutory dues including goods and services tax, provident fund, employees' state insurance, income-tax, sales-tax, service tax, duty of customs, duty of excise, value added tax, cess and other material statutory dues, as applicable, have not been regularly deposited with the appropriate authorities and there have been significant delays in a large number of cases. Undisputed amounts payable in respect thereof, which were outstanding at the year-end for a period of more than six months from the date they became payable are as follows:

Statement of arrears of statutory dues outstanding for more than six months:

(₹ in lakhs)

					(* *** *******************************
Name of the statute	Nature of the dues	Amount (₹)	Period to which the amount relates	Due Date	Date of Payment
Income Tax Act, 1961	Tax deducted at source	229.31	AY 2019-20 to AY 2023-24	Various dates	₹ 135 paid on 28 th April 2023

(b) According to the information and explanations given to us, there are no statutory dues referred in sub-clause (a) which have not been deposited with the appropriate authorities on account of any dispute except for the following:
(₹ in lakhs)

Name of the statute	Nature of dues	Gross Amount (₹)	Amount paid under Protest (₹)	Period to which the amount relates	Forum where dispute is pending
Income Tax Act, 1961	Income Tax	198.74	-	AY 2011-12	Income Tax Appellate Tribunal
		78.79	-	AY 2018-19	Commissioner of Income Tax (Appeals)
		529.10	-	AY 2020-21	Assessing Officer

(viii) According to the information and explanations given to us, no transactions were surrendered or disclosed as income during the year in the tax assessments under the Income Tax Act, 1961 (43 of 1961) which have not been previously recorded in the books of accounts.



Annexure I referred to in Paragraph 17 of the Independent Auditor's Report of even date to the members of Royal Orchid Hotels Limited on the standalone financial statements for the year ended 31 March 2023 (cont'd)

- (ix) (a) According to the information and explanations given to us, the Company has not defaulted in repayment of its loans or borrowings or in the payment of interest thereon to any lender.
- (b) According to the information and explanations given to us including representation received from the management of the Company, and on the basis of our audit procedures, we report that the Company has not been declared a willful defaulter by any bank or financial institution or government or any government authority.
- (b) In our opinion and according to the information and explanations given to us, the Company has not raised any money by way of term loans during the year and there has been no utilisation during the current year of the term loans obtained by the Company during any previous years. Accordingly, reporting under clause 3(ix)(c) of the Order is not applicable to the Company.
- (c) In our opinion and according to the information and explanations given to us, the Company has not raised any funds on short term basis during the year. Accordingly, reporting under clause 3(ix)(d) of the Order is not applicable to the Company.
- (d) According to the information and explanations given to us and on an overall examination of the standalone financial statements of the Company, the Company has not taken any funds from any entity or person on account of or to meet the obligations of its subsidiaries or associate.
- (f) According to the information and explanations given to us, the Company has not raised any loans during the year on the pledge of securities held in its subsidiaries or associate.
- (x) (a) The Company has not raised any money by way of initial public offer or further public offer (including debt instruments), during the year. Accordingly, reporting under clause 3(x)(a) of the Order is not applicable to the Company.
- (b) According to the information and explanations given to us and on the basis of our examination of the records of the Company, the Company has not made any preferential allotment or private placement of shares or (fully, partially or optionally) convertible debentures during the year. Accordingly, reporting under clause 3(x)(b) of the Order is not applicable to the Company.
- (xi) (a) To the best of our knowledge and according to the information and explanations given to us, no fraud by the Company or no material fraud on the Company has been noticed or reported during the period covered by our audit.
- (b) According to the information and explanations given to us including the representation made to us by the management of the Company, no report under sub-section 12 of Section 143 of the Act has been filed by the auditors in Form ADT-4 as prescribed under Rule 13 of Companies (Audit and Auditors) Rules, 2014, with the Central Government for the period covered by our audit.
- (c) According to the information and explanations given to us including the representation made to us by the management of the Company, there are no whistle-blower complaints received by the Company during the year.
- (xii) The Company is not a Nidhi Company and the Nidhi Rules, 2014 are not applicable to it. Accordingly, reporting under clause 3(xii) of the Order is not applicable to the Company.
- (xiii) In our opinion and according to the information and explanations given to us, all transactions entered into by the Company with the related parties are in compliance with Sections 177 and 188 of the Act, where applicable. Further, the details of such related party transactions have been disclosed in the standalone financial statements, as required under Indian Accounting Standard (Ind AS) 24, Related Party Disclosures specified in Companies (Indian Accounting Standards) Rules 2015 as prescribed under Section 133 of the Act.
- (xiv) (a) In our opinion and according to the information and explanations given to us, the Company has an internal audit system as per the provisions of Section 138 of the Act which is commensurate with the size and nature of its business.
- (b) We have considered the reports issued by the Internal Auditors of the Company till date for the period under audit.
- (xv) According to the information and explanation given to us, the Company has not entered into any non-cash transactions with its directors or persons connected with its directors and accordingly, reporting under clause 3(xv) of the Order with respect to compliance with the provisions of Section 192 of the Act are not applicable to the Company.



Annexure I referred to in Paragraph 17 of the Independent Auditor's Report of even date to the members of Royal Orchid Hotels Limited on the standalone financial statements for the year ended 31 March 2023 (cont'd)

- (xvi) The Company is not required to be registered under Section 45-IA of the Reserve Bank of India Act, 1934. Accordingly, reporting under clauses 3(xvi)(a), (b) and (c) of the Order are not applicable to the Company.
- d) Based on the information and explanations given to us and as represented by the management of the Company, the Group (as defined in Core Investment Companies (Reserve Bank) Directions, 2016) does not have any CIC.
- (xvii) The Company has not incurred any cash losses in the current financial year as well as the immediately preceding financial year.
- (xviii) There has been no resignation of the statutory auditors during the year. Accordingly, reporting under clause 3(xviii) of the Order is not applicable to the Company.
- (xix) According to the information and explanations given to us and on the basis of the financial ratios, ageing and expected dates of realisation of financial assets and payment of financial liabilities, other information accompanying the standalone financial statements, our knowledge of the plans of the Board of Directors and management and based on our examination of the evidence supporting the assumptions, nothing has come to our attention, which causes us to believe that any material uncertainty exists as on the date of the audit report indicating that Company is not capable of meeting its liabilities existing at the date of balance sheet as and when they fall due within a period of one year from the balance sheet date. We, however, state that this is not an assurance as to the future viability of the company. We further state that our reporting is based on the facts up to the date of the audit report and we neither give any guarantee nor any assurance that all liabilities falling due within a period of one year from the balance sheet date, will get discharged by the Company as and when they fall due.

(xx) According to the information and explanations given to us, the Company does not meet the criteria as specified under sub-section (1) of Section 135 of the Act read with the Companies (Corporate Social Responsibility Policy) Rules, 2014 and according, reporting under clause 3(xx) of the Order is not applicable to the Company.

(xxi) The reporting under clause 3(xxi) of the Order is not applicable in respect of audit of standalone financial statements of the Company. Accordingly, no comment has been included in respect of said clause under this report.

For Walker Chandiok & Co LLP Chartered Accountants

Firm's Registration No.: 001076N/N500013

Hemant Maheshwari

Partner

Membership No.: 096537 UDIN: 23096537BGVERQ3385

Bengaluru 30 May 2023



Annexure II to the Independent Auditor's Report of even date to the members of Royal Orchid Hotels Limited on the standalone financial statements for the year ended 31 March 2023

Independent Auditor's Report on the internal financial controls with reference to the standalone financial statements under Clause (i) of Sub-section 3 of Section 143 of the Companies Act, 2013 ('the Act')

1. In conjunction with our audit of the standalone financial statements of Royal Orchid Hotels Limited ('the Company') as at and for the year ended 31 March 2023, we have audited the internal financial controls with reference to financial statements of the Company as at that date.

Responsibilities of Management and Those Charged with Governance for Internal Financial Controls

2. The Company's Board of Directors is responsible for establishing and maintaining internal financial controls based on the internal financial controls with reference to standalone financial statements criteria established by the Company considering the essential components of internal control stated in the Guidance Note on Audit of Internal Financial Controls over Financial Reporting ('the Guidance Note') issued by the Institute of Chartered Accountants of India. These responsibilities include the design, implementation and maintenance of adequate internal financial controls that were operating effectively for ensuring the orderly and efficient conduct of the Company's business, including adherence to the Company's policies, the safeguarding of its assets, the prevention and detection of frauds and errors, the accuracy and completeness of the accounting records, and the timely preparation of reliable financial information, as required under the Act.

Auditor's Responsibility for the Audit of the Internal Financial Controls with Reference to Standalone Financial Statements

- 3. Our responsibility is to express an opinion on the Company's internal financial controls with reference to standalone financial statements based on our audit. We conducted our audit in accordance with the Standards on Auditing issued by the Institute of Chartered Accountants of India ('ICAI') prescribed under Section 143(10) of the Act, to the extent applicable to an audit of internal financial controls with reference to standalone financial statements, and the Guidance Note on Audit of Internal Financial Controls Over Financial Reporting ('the Guidance Note') issued by the ICAI. Those Standards and the Guidance Note require that we comply with ethical requirements and plan and perform the audit to obtain reasonable assurance about whether adequate internal financial controls with reference to standalone financial statements were established and maintained and if such controls operated effectively in all material respects.
- 4. Our audit involves performing procedures to obtain audit evidence about the adequacy of the internal financial controls with reference to standalone financial statements and their operating effectiveness. Our audit of internal financial controls with reference to standalone financial statements includes obtaining an understanding of such internal financial controls, assessing the risk that a material weakness exists, and testing and evaluating the design and operating effectiveness of internal control based on the assessed risk. The procedures selected depend on the auditor's judgement, including the assessment of the risks of material misstatement of the standalone financial statements, whether due to fraud or error.
- 5. We believe that the audit evidence we have obtained is sufficient and appropriate to provide a basis for our audit opinion on the Company's internal financial controls with reference to standalone financial statements.

Meaning of Internal Financial Controls with Reference to Standalone Financial Statements

6. A company's internal financial controls with reference to standalone financial statements is a process designed to provide reasonable assurance regarding the reliability of financial reporting and the preparation of standalone financial statements for external purposes in accordance with generally accepted accounting principles. A company's internal financial controls with reference to standalone financial statements include those policies and procedures that (1) pertain to the maintenance of records that, in reasonable detail, accurately and fairly reflect the transactions and dispositions of the assets of the company; (2) provide reasonable assurance that transactions are recorded as necessary to permit preparation of standalone financial statements in accordance with generally accepted accounting principles, and that receipts and expenditures of the company are being made only in accordance with authorisations of management and directors of the company; and (3) provide reasonable assurance regarding prevention or timely detection of unauthorised acquisition, use, or disposition of the company's assets that could have a material effect on the standalone financial statements.

Inherent Limitations of Internal Financial Controls with Reference to Standalone Financial Statements

7. Because of the inherent limitations of internal financial controls with reference to standalone financial statements, including the possibility of collusion or improper management override of controls, material misstatements due to error or fraud may occur and not be detected. Also, projections of any evaluation of the internal financial controls with reference to standalone financial statements to future periods are subject to the risk that the internal financial controls with reference to standalone financial statements may become inadequate because of changes in conditions, or that the degree of compliance with the policies or procedures may deteriorate.



Annexure II to the Independent Auditor's Report of even date to the members of Royal Orchid Hotels Limited on the standalone financial statements for the year ended 31 March 2023 (cont'd)

Opinion

8. In our opinion, the Company has, in all material respects, adequate internal financial controls with reference to standalone financial statements and such controls were operating effectively as at 31 March 2023, based on the internal financial controls with reference to standalone financial statements criteria established by the Company considering the essential components of internal control stated in the Guidance Note.

For Walker Chandiok & Co LLP Chartered Accountants

Firm's Registration No.: 001076N/N500013

Hemant Maheshwari

Partner

Membership No.: 096537 UDIN: 23096537BGVERQ3385

Bengaluru 30 May 2023



Royal Orchid Hotels Limited

Standalone Balance Sheet as at 31 March 2023

(All amounts are in Indian Rupees (₹) Lakhs, unless otherwise stated)

	Notes	As at 31 March 2023	As at 31 March 2022
ASSETS			
Non-current assets			
(a) Property, plant and equipment	3	2,390.71	2,399.84
(b) Capital work-in-progress	4	66.97	20.95
(c) Right-of-use assets	5	6,386.19	5,016.72
(d) Other intangible assets	6	1.25	4.78
(e) Financial assets (i) Investments	7	15,759.94	15,733.82
(ii) Loans	8	1,455.31	1,454.14
(iii) Other financial assets	9	2,898.71	2,232.35
(f) Deferred tax assets, net	10	539.39	595.30
(g) Current Tax Assets, net	11	536.75	536.75
(h) Other non-current assets	12	1,110.31	130.10
•		31,145.53	28,124.75
Current assets			
(a) Inventories	13	143.94	135.67
(b) Financial assets			
(i) Loans	14	1,305.73	1,358.32
(ii) Trade receivables	15	2,186.35	1,183.89
(iii) Cash and cash equivalents	16	1,491.19	843.55
(iv) Bank balances other than (iii) above	17	1,621.17	2,255.02
(v) Other financial assets	18	303.91 191.93	210.57
(c) Other current assets	19	7,244.22	360.67 6,347.69
			·
Assets held-for-sale	20	342.77	342.77
TOTAL ASSETS		38,732.52	34,815.21
EQUITY AND LIABILITIES			
Equity			
(a) Equity share capital	21	2,742.52	2,742.52
(b) Other equity	22	18,803.11	15,980.58
.,		21,545.63	18,723.10
Liabilities			
Non-current liabilities			
(a) Financial liabilities	1 22	F 007 30	F F47 F0
(i) Borrowings	23	5,006.39	5,517.58
(ii) Lease liabilities (iii) Other financial liabilities	25	6,289.68 333.35	4,858.66 244.98
(b) Provisions	26	128.25	124.38
(c) Other non-current liabilities	27	24.32	19.89
(c) other horredrene dabities		11,781.99	10.765.49
Current liabilities		11,701.77	10,703.47
(a) Financial liabilities			
(i) Borrowings	28	510.69	534.29
(ii) Lease liabilities	29	661.33	674.74
(iii) Trade Payables	30		
(a) total outstanding dues of micro enterprises and small enterprises		-	10.00
(b) total outstanding dues of creditors other than micro enterprises and small		2,915.70	3,212.29
enterprises			
(iv) Other financial liabilities	31	613.15	467.91
(b) Provisions	32	136.34	121.41
(c) Current tax liabilities, net	33	64.40	- 205.00
(d) Other current liabilities	34	503.29	305.98
		5,404.90	5,326.62
TOTAL EQUITY AND LIABILITIES		38,732.52	34,815.21
Summary of significant accounting policies	2		
The accompanying notes are an integral part of these standalone financial statem	ents.		
This is the Standalone Balance Sheet referred to in our report of even date.			

For Walker Chandiok & Co LLP Chartered Accountants

For and on behalf of the Board of Directors of Royal Orchid Hotels Limited

Firm's Registration No.: 001076N/N500013

Hemant MaheshwariChander K Baljee
Partner
Membership No.: 096537Chander K Baljee
Managing Director
DIN: 00081844Keshav Baljee
Director
DIN: 00344855Amit Jaiswal
Chief Financial OfficerDr. Ranabir Sanyal
Company Secretary
MM No. F7814Bengaluru
30 May 2023Bengaluru
30 May 2023Bengaluru
30 May 2023Bengaluru
30 May 2023Bengaluru
30 May 2023Bengaluru
30 May 2023Bengaluru
30 May 2023



..., ___

Royal Orchid Hotels Limited

Standalone Statement of Profit and Loss for the year ended 31 March 2023

(All amounts are in Indian Rupees (₹) Lakhs, unless otherwise stated)

	Notes	Year ended	Year ended
		31 March 2023	31 March 2022
INCOME			
Revenue from operations	35	16,994.62	7,973.90
Other income	36	667.02	851.27
Total Income		17,661.64	8,825.17
Expenses			
Food and beverages consumed	37	1,777.18	1,110.31
Employee benefits expense	38	2,855.58	1,622.96
Finance costs	39	1,205.80	885.76
Depreciation and amortization expense	40	1,132.71	854.87
Other expenses	41	6,843.52	3,738.22
Total expenses		13,814.79	8,212.12
Profit before exceptional item and tax		3,846.85	613.05
E 2 19	1.42		(504.(4)
Exceptional item	42	-	(501.66)
Profit before tax		3,846.85	111.39
Tax expense	43		
Current tax		975.24	-
Deferred tax charge		54.01	184.03
Total tax expense		1,029.25	184.03
Profit / (loss) for the year		2,817.60	(72.64)
Other comprehensive income / (loss)			
()	I		
Items that will not be reclassified to profit or loss:			
a) Remeasurement (losses) / gains in defined benefit plans		6.83	(17.16)
b) Income tax	43	(1.90)	4.77
Other comprehensive income / (loss), net of tax		4.93	(12.39)
Total comprehensive income / (loss) for the year		2,822.53	(85.03)
Earnings / (loss) per equity share of ₹ 10 each	44	1	
Basic	44	10.27	(0.26)
Diluted		10.27	(0.26)
Summary of significant accounting policies	2		
The accompanying notes are an integral part of these standalone f	inancial statement		
This is the Standalone Statement of Profit and Loss referred to in o	our report of even	date.	

For Walker Chandiok & Co LLP

For and on behalf of the Board of Directors of Royal Orchid Hotels Limited

Chartered Accountants

Firm's Registration No.: 001076N/N500013

Chander K Baljee Hemant Maheshwari Keshav Baljee Amit Jaiswal Dr. Ranabir Sanyal Partner Managing Director Director Chief Financial Officer Company Secretary Membership No.: 096537 DIN: 00081844 DIN: 00344855 MM No. F7814 Bengaluru 30 May 2023 Bengaluru Bengaluru Bengaluru Bengaluru 30 May 2023 30 May 2023 30 May 2023 30 May 2023



Royal Orchid Hotels Limited

Standalone Statement of Changes in Equity for the year ended 31 March 2023

(All amounts are in Indian Rupees (₹) Lakhs, unless otherwise stated)

Equity shares of ₹ 10 each, fully paid-up				Number	Amount
As at 01 April 2021				2,74,25,215	2,742.52
Add: Issued and subscribed during the year				-	-
As at 31 March 2022				2,74,25,215	2,742.52
Add: Issued and subscribed during the year				-	-
As at 31 March 2023				2,74,25,215	2,742.52
B. Other equity					
	Reserves and Surplus				
	Securities Premium Account	Share Based Payment Reserve	Retained Earnings	General Reserve	Total
Balance as at 01 April 2021	11,511.77	31.22	3,440.30	1,082.32	16,065.61
Loss for the year	-	- 1	(72.64)	- 1	(72.64)
Other comprehensive loss, net of tax Employee Stock Options forfeited / lapsed	-	(31.22)	(12.39)	31.22	(12.39)
Balance as at 31 March 2022	11,511.77	-	3,355.27	1,113.54	15,980.58
Profit for the year	-	-	2,817.60	-	2,817.60
Other comprehensive income, net of tax	-	-	4.93	-	4.93
Balance as at 31 March 2023	11,511.77	-	6,177.80	1,113.54	18,803.11
The accompanying notes are an integral part o	f these standalor	ne financial st	atements.		
This is the Standalone Statement of Changes in					

For Walker Chandiok & Co LLP

For and on behalf of the Board of Directors of Royal Orchid Hotels Limited

Chartered Accountants

Firm's Registration No.: 001076N/N500013

Hemant MaheshwariChander K BaljeeKeshav BaljeeAmit JaiswalDr. Ranabir SanyalPartnerManaging DirectorDirectorChief Financial OfficerCompany SecretaryMembership No.: 096537DIN: 00081844DIN: 00344855MM No. F7814

 Bengaluru
 Bengaluru
 Bengaluru
 Bengaluru
 Bengaluru
 Bengaluru
 Bengaluru
 Bengaluru
 Bengaluru
 30 May 2023
 30 May 2023



Standalone Cash Flow Statement for the year ended 31 March 2023 (All amounts are in Indian Rupees (₹) Lakhs, unless otherwise stated)

	Year ended	Year ended
	31 March 2023	31 March 2022
A. Cash flow from operating activities		
Profit before tax for the year	3,846,85	111.39
Adjustments for:	2,0 .0,00	
Depreciation and amortisation	1,132.71	854.87
Loss on property, plant and equipment sold / written off	0.07	3.94
Interest expense	642.68	527.52
Interest expense on lease liabilities	563.12	358.24
Provision for doubtful trade receivables, advances and security deposits	56.28	(4.48)
Other receivables, written off	-	37.42
Unrealised exchange (gain)	(96.08)	(33.74)
Interest income	(322.04)	(254.26)
Provisions / liabilities no longer required, written back	-	(519.59)
Guarantee commission income	(20.51)	(22.20)
Provision for impairment of investment in a subsidiary	-	331.66
Operating profit before working capital changes	5,803.09	1,390.77
Changes in working capital:		
Increase in inventories	(8.27)	(21.08)
Increase in trade receivables and unbilled revenue	(1,015.32)	(295.52)
(Increase) / Decrease in other non-current and current assets	(1,572.01)	221.26
Increase in provisions	25.63	4.60
(Decrease) / Increase in trade payables	(445.80)	473.92
Increase / (Decrease) in other non-current and current liabilities	339.90	(194.55)
Cash generated from operations	3,127.21	1,579.40
Direct taxes paid (net)	910.84	163.07
Net cash generated from operating activities	2,216.37	1,416.33
B. Cash flows from investing activities		
B. Cash nows from investing activities		
Purchase of Property, plant and equipment (including changes in capital work-in- progress, net of project creditors and retention money payable)	(388.46)	(126.73)
Proceeds from sale of fixed assets	1.35	-
Interest received	200.69	810.45
Loans given to subsidiaries	(24.93)	(22.15)
Loan repayment received from others	172.43	295.73
Investment in subsidiary	-	(5,250.00)
Sale of investment in subsidiary	-	2,900.00
Change in other bank balances	633.85	(62.40)
Net cash generated from / (used in) investing activities	594.93	(1,455.10)



Standalone Cash Flow Statement for the year ended 31 March 2023

(All amounts are in Indian Rupees (₹) Lakhs, unless otherwise stated)

					Year ended	Year ended
					31 March 2023	31 March 2022
C. Cash flows from financing activ	ities					
Interest paid					(554.07)	(371.92)
Proceeds from borrowings from rela	ated parties				-	1,416.33
Repayment of borrowings to relate	d parties				(37.00)	(23.00)
Repayment of borrowings to banks					(497.79)	(214.93)
Payment of lease liabilities (princip	al)				(511.68)	(211.39)
Payment of lease liabilities (interes	it)				(563.12)	(141.63)
Net cash (used in) / generated fro	m financing ac	tivities			(2,163.66)	453.46
Net increase in cash and cash equ	ivalents (A+B+	C)			647.64	414.69
Cash and cash equivalents at the b					843.55	428.86
Cash and cash equivalents at the e	end of the year	(Note 16)			1,491.19	843.55
	As at 01 April	Cash flows	Addition to lease	lon-cash cha Interest expense	Other non- cash changes	As at 31 March 2023
	2022		liabilities			
Borrowings (Refer Note 23 and Note 28)	6,051.87	(534.79)	-	-	-	5,517.08
Lease Liabilities (Refer Note 56)	5,533.40	(1,074.80)	2,068.50	563.12	(139.21)	6,951.01
			<u> </u>	lon-cash cha	anges	
	As at 01 April 2021	Cash flows	Addition to lease liabilities	Interest expense	Other non- cash changes	As at 31 March 2022
Borrowings (Refer Note 23 and Note 28)	4,873.47	1,178.40	-	-	-	6,051.87
Lease Liabilities (Refer Note 56)	4,051.85	(353.02)	1,893.96	358.24	(417.63)	5,533.40
See accompanying notes forming pa	art of these star	ndalone financia	al statements.			
This is Standalone Cash Flow Staten			-		-	

For Walker Chandiok & Co LLP

Chartered Accountants

Firm's Registration No.: 001076N/N500013

For and on behalf of the Board of Directors of Royal Orchid Hotels Limited

Hemant Maheshwari Partner Membership No.: 096537	Chander K Baljee Managing Director DIN: 00081844	Keshav Baljee Director DIN: 00344855	Amit Jaiswal Chief Financial Officer	Dr. Ranabir Sanyal Company Secretary MM No. F7814
Bengaluru	Bengaluru	Bengaluru	Bengaluru	Bengaluru
30 May 2023	30 Mav 2023	30 May 2023	30 May 2023	30 May 2023



Summary of significant accounting policies and other explanatory information

(All amounts are in Indian Rupees (₹) Lakhs, unless otherwise stated)

1. Corporate Information

Royal Orchid Hotels Limited ('the Company') is a public company and is domiciled in India. The Company was incorporated in 1986. The shares of the Company are listed on BSE Limited and the National Stock Exchange of India Limited. The Company is engaged in the business of operating and managing hotels/ resorts and providing related services, through its portfolio of hotel properties across the country. The registered office of the Company is located at No.1, Golf Avenue, Adjoining KGA Golf Course, Airport Road, Bengaluru - 560 008.

Summary of significant accounting policies and other explanatory information 2A Basis of Preparation

a. Statement of compliance

The Standalone Financial Statements of the Company have been prepared in accordance with the Indian Accounting Standards (Ind-AS) as notified under section 133 of the Companies Act 2013 read with the Companies (Indian Accounting Standards) Rules 2015 by Ministry of Corporate Affairs ('MCA') and the guidelines issued by the Securities and Exchange Board of India. The Company has uniformly applied the accounting policies during the periods presented. The aforesaid standalone financial statements have been approved by the Board of Directors in the meeting held on 30 May 2023.

b. Basis of preparation and presentation

The standalone financial statements have been prepared on the historical cost basis except for certain financial instruments that are measured at fair values at the end of each reporting period, as explained in the accounting policies below.

Historical cost is generally based on the fair value of the consideration given in exchange for goods and services.

Fair value is the price that would be received to sell an asset or paid to transfer a liability in an orderly transaction between market participants at the measurement date, regardless of whether that price is directly observable or estimated using another valuation technique. In estimating the fair value of an asset or a liability, the Company takes in to account the characteristics of the asset or liability if market participants would take those characteristics into account when pricing the asset or liability at the measurement date. Fair value for measurement and/or disclosure purposes in these standalone financial statements is determined on such a basis, except for share based payment transactions that are within the scope of Ind AS 102, 'Share-based Payment', leasing transactions that are within the scope of Ind AS 116, 'Leases', and measurements that have some similarities to fair value but are not fair value, such as net realizable value in Ind AS 2 'Inventories', or value in use in Ind AS 36 'Impairment of assets'.

In addition, for financial reporting purposes, fair value measurements are categorised into Level 1, 2, or 3 based on the degree to which the inputs to the fair value measurements are observable and the significance of the inputs to the fair value measurement in its entirety, which are described as follows:

Level 1 inputs are quoted prices (unadjusted) in active markets for identical assets or liabilities that the entity can access at the measurement date;

Level 2 inputs are inputs, other than quoted prices included within Level 1, that are observable for the asset or liability, either directly or indirectly; and

Level 3 inputs are unobservable inputs for the asset or liability.

c. Use of estimates and judgements

The preparation of the standalone financial statements in conformity with the recognition and measurement principals of Ind AS requires the Management to make estimates and assumptions considered in the reported amounts of assets and liabilities and disclosure relating to contingent liabilities as at the date of standalone financial statements and the reported amounts of income and expenditure during the reported year. The Management believes that the estimates used in preparation of the standalone financial statements are prudent and reasonable. Future results could differ due to these estimates and the differences between the actual results and the estimates are recognised in the periods in which the results are known / materialise.

In particular, information about significant areas of estimation, uncertainty and critical judgments in applying accounting policies that have the most significant effect on the amounts recognized in the standalone financial statements pertain to:

Useful lives of property, plant and equipment and intangible assets

The Company reviews the useful life of property, plant and equipment and intangible assets at the end of each reporting period. This reassessment may result in change in depreciation and amortization expense in future periods

Income taxes

Deferred tax assets are recognized to the extent that it is regarded as probable that deductible temporary differences can be realized. The Company estimates deferred tax assets and liabilities based on current tax laws and rates and in certain cases, business plans, including management's expectations regarding the manner and timing of recovery of the related assets. Changes in these estimates may affect the amount of deferred tax liabilities or the valuation of deferred tax assets and thereby the tax charge in the Statement of Profit or Loss.

Provision for tax liabilities require judgements on the interpretation of tax legislation, developments in case law and the potential outcomes of tax audits and appeals which may be subject to significant uncertainty. Therefore the actual results may vary from expectations resulting in adjustments to provisions, the valuation of deferred tax assets, cash tax settlements and therefore the tax charge in the Statement of Profit or Loss.



Summary of significant accounting policies and other explanatory information (Cont'd)

(All amounts are in Indian Rupees (₹) Lakhs, unless otherwise stated)

2A Basis of Preparation (cont'd)

c. Use of estimates and judgements (cont'd)

Defined benefit plans

The cost of the defined benefit plans and the present value of the defined benefit obligation are based on actuarial valuation using the projected unit credit method. An actuarial valuation involves making various assumptions that may differ from actual developments in the future. These include the determination of the discount rate, future salary increases and mortality rates. Due to the complexities involved in the valuation and its long term nature, a defined benefit obligation is highly sensitive to changes in these assumptions. All assumptions are reviewed at each Balance Sheet date.

Contingent liability

At each balance sheet date basis the management estimate, changes in facts and legal aspects, the Company assesses the requirement of provisions against the outstanding guarantees and litigations. However, the actual future outcome may be different from this estimate.

Fair value measurements

Management applies valuation techniques to determine the fair value of financial instruments (where active market quotes are not available) and non-financial assets. This involves developing estimates and assumptions consistent with how market participants would price the instrument. Management bases its assumptions on observable data as far as possible but this is not always available. In that case management uses the best information available. Estimated fair values may vary from the actual prices that would be achieved in an arm's length transaction at the reporting date.

Recoverability of advances / receivables

At each balance sheet date, based on historical default rates observed over expected life, the management assesses the expected credit loss on outstanding receivables and advances.

Impairment of investments

The Company reviews its carrying value of investments carried at cost or amortised cost annually, or more frequently when there is indication for impairment. If the recoverable amount is less than its carrying amount, the impairment loss is accounted for.

Litigation

From time to time, the Company is subject to legal proceedings the ultimate outcome of each being always subject to many uncertainties inherent in litigation. A provision for litigation is made when it is considered probable that a payment will be made and the amount of the loss can be reasonably estimated. Significant judgement is made when evaluating, among other factors, the probability of unfavourable outcome and the ability to make a reasonable estimate of the amount of potential loss. Litigation provisions are reviewed at each accounting period and revisions made for the changes in facts and circumstances.

d. Current versus non-current classification

The Company presents assets and liabilities in the balance sheet based on current/ non-current classification.

An asset is treated as current when it is:

- Expected to be realized or intended to be sold or consumed in normal operating cycle;
- Held primarily for the purpose of trading;
- Expected to be realized within twelve months after the reporting period, or
- Cash or cash equivalent unless restricted from being exchanged or used to settle a liability for at least twelve months after the reporting period

All other assets are classified as non-current.

A liability is current when:

- It is expected to be settled in normal operating cycle;
- It is held primarily for the purpose of trading;
- It is due to be settled within twelve months after the reporting period, or
- There is no unconditional right to defer the settlement of the liability for at least twelve months after the reporting period.

All other liabilities are classified as non-current

The operating cycle is the time between the acquisition of assets for processing and their realization in cash and cash equivalents. The Company has evaluated and considered its operating cycle as 12 months.

Deferred tax assets/liabilities are classified as non-current assets/liabilities.

2B Summary of significant accounting policies

e. Revenue recognition

Revenue is recognised at an amount that reflects the consideration to which the Company expects to be entitled in exchange for transferring the promised goods or services to a customer i.e. on transfer of control of the goods or service to the customer. Revenue from sales of goods or rendering of services is net of Indirect taxes, returns and variable consideration on account of discounts and schemes offered by the Company as part of the contract. The specific recognition criteria described below must also be met before revenue is recognized.



Summary of significant accounting policies and other explanatory information (Cont'd)

(All amounts are in Indian Rupees (₹) Lakhs, unless otherwise stated)

2B Summary of significant accounting policies (cont'd)

e. Revenue recognition (cont'd)

Income from operations

Revenues comprise income from the sale of room nights, food and beverages, banquet services and allied services during a guest's stay at the hotel. Room revenue is recognized based on occupation and revenue from sale of food, beverages, banquet services and allied services, as the respective services are rendered with reasonable certainty of ultimate collection. Other revenues are recognized as and when the services are performed or the right to receive claim is established, with reasonable certainty for ultimate collection. Rebates and discounts granted to customers are reduced from revenue.

Income from management and technical services are recognised as the services are rendered based on the terms of the contract.

Unbilled revenues' represent revenues recognised on services rendered, for which amounts are to be billed in subsequent periods.

Other Income

Interest income

Interest income from a financial asset is recognized when it is probable that the economic benefits will flow to the Company and the amount of income can be measured reliably. Interest income is accrued on a time basis, by reference to the principal outstanding and at the effective interest rate applicable, which is the rate that exactly discounts estimated future cash receipts through the expected life of the financial asset to that asset's net carrying amount on initial recognition.

Contract balances

Contract assets

A contract asset is the right to consideration in exchange for goods or services transferred to the customer. If the Company performs by transferring goods or services to a customer before the customer pays consideration or before payment is due, a contract asset is recognised for the earned consideration that is conditional.

Contract liabilities

A contract liability is the obligation to transfer services to a customer for which the Company has received consideration from the customer. If a customer pays consideration before the Company transfers goods or services to the customer, a contract liability is recognised when the payment is made. Contract liabilities are recognised as revenue when the Company performs under the contract.

f. Employee benefits

Employee benefits include provident fund, employee state insurance scheme, labour welfare fund, gratuity and compensated absences. Expenses and liabilities in respect of employee benefits are recorded in accordance with Ind AS 19, Employee Benefits.

Defined contribution plan

Retirement benefit in the form of provident fund and employee state insurance scheme is a defined contribution scheme. The Company is generally liable for specified contributions to a separate entity and has no obligation to pay any further amounts. The Company's contribution is recognized as an expense in the statement of profit and loss during the period in which the employee renders the related service.

Defined benefit plan

Gratuity

The liability recognised in the Balance Sheet in respect of defined benefit gratuity plans is the present value of the defined benefit obligation at the end of the reporting period determined based on actuarial valuation at the Balance Sheet date. The cost of providing benefits under the defined benefit plan is determined using the projected unit credit method.

Compensated absences

The Company provides benefit of compensated absences under which unveiled leave are allowed to be accumulated to be availed in future. The compensated absences comprises of vesting as well as non-vesting benefit. The cost of short term compensated absences are provided for based on estimates. Long term compensated absence costs are provided for based on actuarial valuation using the project unit credit method.

Compensated absences which are not expected to occur within twelve months after the end of the period in which the employee renders the related services are recognised as an actuarially determined liability at the present value of the defined benefit obligation at the Balance Sheet date.

Service cost on the Company's defined benefit plan is included in employee benefits expense. Employee contributions, all of which are independent of the number of years of service, are treated as a reduction of service cost.

Gains and losses through re-measurements of the defined benefit plans are recognized in Other Comprehensive Income, which are not reclassified to profit or loss in a subsequent period. Further, as required under Ind AS compliant Schedule III, the Company transfers those amounts recognized in Other Comprehensive Income to retained earnings in the Statement of Changes in Equity and in the Balance Sheet.



Summary of significant accounting policies and other explanatory information (Cont'd)

(All amounts are in Indian Rupees (₹) Lakhs, unless otherwise stated)

2B Summary of significant accounting policies (cont'd)

f. Employee benefits (cont'd)

Short-term employee benefits

The costs of all short-term employee benefits (that are expected to be settled wholly within 12 months after the end of the period in which the employees render the related service) are recognised during the period in which the employee renders the related services. The accruals for employee entitlements of benefits such as salaries, bonuses and annual leave represent the amount which the Company has a present obligation to pay as a result of the employees' services and the obligation can be measured reliably. The accruals have been calculated at undiscounted amounts based on current salary levels at the Balance Sheet date.

g. Property, plant and equipment

Property, plant and equipment are stated at cost, less accumulated depreciation (other than freehold land) and impairment losses, if any.

All property, plant and equipment are initially recorded at cost. Cost includes the acquisition cost or the cost of construction, including duties and non-refundable taxes, expenses directly related to bringing the asset to the location and condition necessary for making them operational for their intended use and, in the case of qualifying assets, the attributable borrowing costs. Initial estimate of costs of dismantling and removing the item and restoring the site on which it is located is also included if there is an obligation to restore it.

Subsequent expenditure relating to property, plant and equipment is capitalised only when it is probable that future economic benefits associated with these will flow to the Company and the cost of the item can be measured reliably.

An asset's carrying amount is written down immediately to its recoverable amount if the asset's carrying amount is greater than its estimated recoverable amount.

Depreciation is charged to Statement of Profit and Loss so as to expense the cost of assets (other than freehold land and properties under construction) less their residual values over their useful lives, using the straight line method, as per the useful life prescribed in Schedule II to the Companies Act, 2013.

Asset Category	Useful lives (in years)
Buildings	30
Plant and equipment	15
Furniture and fixtures	8
Vehicles	8
Office equipment	5
Computer equipment	3

The Company has evaluated the applicability of component accounting as prescribed under Ind AS 16 and Schedule II of the Companies Act, 2013, the management has not identified any significant component having different useful lives.

Depreciation methods, useful lives and residual values are reviewed periodically and updated as required, including at each financial year end.

Capital work in progress represents projects under which the property, plant and equipment are not yet ready for their intended use and are carried at cost determined as aforesaid.

h. Intangible assets

Intangible assets include cost of acquired software. Intangible assets are initially measured at acquisition cost including directly attributable costs of preparing the asset for its intended use.

Gains or losses arising from derecognition of an intangible asset are measured as the difference between the net disposal proceeds and the carrying amount of the asset and are recognised in the Statement of Profit and Loss when the asset is derecognised.

The residual values, useful lives and methods of amortization of intangible assets are reviewed at each financial year end and adjusted prospectively, if appropriate.

The Company amortises intangible over their estimated useful lives using the straight-line method. Intangible assets are amortised over a period of three years.



Summary of significant accounting policies and other explanatory information (Cont'd)

(All amounts are in Indian Rupees (₹) Lakhs, unless otherwise stated)

2B Summary of significant accounting policies (cont'd)

i. Impairment of assets

Assets that are subject to amortisation are reviewed for impairment whenever events or changes in circumstances indicate that the carrying amount may not be recoverable. An impairment loss is recognised for the amount by which the asset's carrying amount exceeds its recoverable amount.

Recoverable amount is the higher of fair value less costs of disposal and value in use. In assessing value in use, the estimated future cash flows are discounted to their present value using a pre-tax discount rate that reflects current market assessments of the time value of money and the risks specific to the asset for which the estimates of future cash flows have not been adjusted.

If the recoverable amount of an asset (or cash-generating unit) is estimated to be less than its carrying amount, the carrying amount of the asset (or cash-generating unit) is reduced to its recoverable amount. An impairment loss is recognized immediately in the Statement of Profit and Loss.

When an impairment loss subsequently reverses, the carrying amount of the asset (or a cash-generating unit) is increased to the revised estimate of its recoverable amount, but so that the increased carrying amount does not exceed the carrying amount that would have been determined had no impairment loss been recognized for the asset (or cash-generating unit) in prior years. A reversal of an impairment loss is recognized immediately in Statement of Profit and Loss.

i. Assets held-for-sale

The Company classifies non-current assets and disposal groups as held for sale if their carrying amounts will be recovered principally through a sale rather than through continuing use. Non-current assets and disposal groups classified as held for sale are measured at the lower of their carrying amount and fair value less costs to sell. Costs to sell are the incremental costs directly attributable to the disposal of an asset (disposal group), excluding finance costs and income tax expense.

k. Foreign currency translations

The functional currency of the Company is the Indian Rupee (₹).

Initial Recognition

On initial recognition, all foreign currency transactions are recorded by applying to the foreign currency amount the exchange rate between the reporting currency and the foreign currency at the date of the transaction.

Subsequent Recognition

As at the reporting date, non-monetary items which are carried at historical cost and denominated in a foreign currency are reported using the exchange rate at the date of the transaction. All non-monetary items which are carried at fair value denominated in a foreign currency are retranslated at the rates prevailing at the date when the fair value was determined

Income and expenses in foreign currencies are recorded at exchange rates prevailing on the date of the transaction. Foreign currency denominated monetary assets and liabilities are translated at the exchange rate prevailing on the balance sheet date and exchange gains and losses arising on settlement and restatement are recognised in the Statement of Profit and Loss.

l. Inventories

Inventory comprises food, beverages, stores and spare parts and are valued at the lower of cost and net realisable value. Cost includes cost of purchase and other costs incurred in bringing the goods to their present location and condition and is determined on a weighted average basis. Net realisable value is the estimated selling price in the ordinary course of business, less estimated costs of completion to make the sale.

m. Leases

The Company's lease asset classes primarily consist of leases for land and buildings. The Company, at the inception of a contract, assesses whether the contract is a lease or not lease. A contract is, or contains, a lease if the contract conveys the right to control the use of an identified asset for a time in exchange for a consideration. This policy has been applied to contracts existing and entered into on or after April 1, 2019.

The Company recognises a right-of-use asset and a lease liability at the lease commencement date. The right-of-use asset is initially measured at cost, which comprises the initial amount of the lease liability adjusted for any lease payments made at or before the commencement date, plus any initial direct costs incurred and an estimate of costs to dismantle and remove the underlying asset or to restore the underlying asset or the site on which it is located, less any lease incentives received.

The right-of-use asset is subsequently depreciated using the straight-line method from the commencement date to the end of the lease term.



Summary of significant accounting policies and other explanatory information (Cont'd)

(All amounts are in Indian Rupees (₹) Lakhs, unless otherwise stated)

2B Summary of significant accounting policies (cont'd)

m. Leases (cont'd)

The useful life of the right-of-use asset is between 10 and 30 years.

The lease liability is initially measured at the present value of the lease payments that are not paid at the commencement date, discounted using the Company's incremental borrowing rate. It is remeasured when there is a change in future lease payments arising from a change in an index or rate, if there is a change in the Company's estimate of the amount expected to be payable under a residual value guarantee, or if the Company changes its assessment of whether it will exercise a purchase, extension or termination option. When the lease liability is remeasured in this way, a corresponding adjustment is made to the carrying amount of the right-of-use asset, or is recorded in profit or loss if the carrying amount of the right-of-use asset has been reduced to zero.

The Company has elected not to recognise right-of-use assets and lease liabilities for short-term leases that have a lease term of 12 months or less and leases of low-value assets. The Company recognises the lease payments associated with these leases as an expense over the lease term.

In the comparative period, leases under which the Company assumes substantially all the risks and rewards of ownership are classified as finance leases. When acquired, such assets are capitalized at fair value or present value of the minimum lease payments at the inception of the lease, whichever is lower. Lease payments and receipts under operating leases are recognised as an expense and income respectively, on a straight line basis in the statement of profit and loss over the lease term except where the lease payments are structured to increase in line with expected general inflation.

n. Borrowing costs

Borrowing costs directly attributable to the acquisition, construction or production of an asset that necessarily takes a substantial period of time to get ready for its intended use or sale are capitalised as part of the cost of the asset. All other borrowing costs are expensed in the period in which they occur. Borrowing costs consist of interest expense as per Effective Interest Rate (EIR) and other costs that an entity incurs in connection with the borrowing of funds.

o. Provisions, Contingent liabilities and Contingent assets

Provisions

A provision is recognised if, as a result of a past event, the Company has a present legal or constructive obligation that is reasonably estimable, and it is probable that an outflow of economic benefits will be required to settle the obligation. If the effect of the time value of money is material, provisions are determined by discounting the expected future cash flows at a pre-tax rate that reflects current market assessments of the time value of money and the risks specific to the liability. The increase in the provision due to the passage of time is recognised as interest expense.

Contingent liabilities

A contingent liability is a possible obligation that arises from past events whose existence will be confirmed by the occurrence or non-occurrence of one or more uncertain future events not wholly within the control of the Company or a present obligation that is not recognised because it is not probable that an outflow of resources will be required to settle the obligation or it cannot be measured with sufficient reliability. The Company does not recognise a contingent liability but discloses its existence in the standalone financial statements.

Contingent asset

Contingent assets are neither recognised nor disclosed. However, when realisation of income is virtually certain, related asset is recognised.

p. Income taxes

Income tax expense comprises current tax expense and the net change in the deferred tax asset or liability during the year. Current and deferred tax are recognised in statement of profit and loss, except when they relate to items that are recognised in other comprehensive income or directly in equity, in which case, the current and deferred tax are also recognised in other comprehensive income or directly in equity, respectively.

1. Current tax:

Current tax expenses are accounted in the same period to which the revenue and expenses relate. Provision for current income tax is made for the tax liability payable on taxable income after considering tax allowances, deductions and exemptions determined in accordance with the applicable tax rates and the prevailing tax laws.

Current tax assets and current tax liabilities are offset when there is a legally enforceable right to set off the recognised amounts and there is an intention to settle the asset and the liability on a net basis.

While determining the tax provisions, the Company assesses whether each uncertain tax position is to be considered separately or together with one or more uncertain tax positions depending upon the nature and circumstances of each uncertain tax position.



Summary of significant accounting policies and other explanatory information (Cont'd)

(All amounts are in Indian Rupees (₹) Lakhs, unless otherwise stated)

2B Summary of significant accounting policies (cont'd)

p. Income taxes (cont'd)

2. Deferred tax:

Deferred income tax is recognised using the balance sheet approach. Deferred income tax assets and liabilities are recognised for deductible and taxable temporary differences arising between the tax base of assets and liabilities and their carrying amount in standalone financial statements, except when the deferred income tax arises from the initial recognition of goodwill, an asset or liability in a transaction that is not a business combination and affects neither accounting nor taxable profits or loss at the time of the transaction.

Deferred income tax assets are recognised to the extent that it is probable that taxable profit will be available against which the deductible temporary differences and the carry forward of unused tax credits and unused tax losses can be utilised.

Deferred tax liabilities are generally recognized for all taxable temporary differences except in respect of taxable temporary differences associated with investments in subsidiaries, associates and interests in joint ventures where the timing of the reversal of the temporary difference can be controlled and it is probable that the temporary difference will not reverse in the foreseeable future.

The carrying amount of deferred tax assets is reviewed at each Balance Sheet date and reduced to the extent that it is no longer probable that sufficient taxable profits will be available to allow all or part of the deferred income tax asset to be utilised.

Deferred tax liabilities and assets are measured at tax rates that are expected to apply in the period in which the liability is settled or the asset realised, based on tax rates (and tax laws) that have been enacted or substantially enacted by the end of the reporting period.

Deferred tax assets and liabilities are offset when there is a legally enforceable right to set off current tax assets against current tax liabilities and when they relate to income taxes levied by the same taxation authority and the Company intends to settle its current tax assets and liabilities on a net basis.

Deferred tax relating to items recognised outside profit or loss is recognised outside profit or loss (either in other comprehensive income or in equity). Deferred tax items are recognised in correlation to the underlying transaction either in OCI or directly in equity.

Minimum Alternative Tax ("MAT") credit forming part of Deferred tax assets is recognized as an asset only when and to the extent there is reasonable certainty that the Company will pay normal income tax during the specified period. Such asset is reviewed at each Balance Sheet date and the carrying amount of the MAT credit asset is written down to the extent there is no longer a reasonable certainty to the effect that the Company will pay normal income tax during the specified period.

q. Statement of Cash Flows

Cash flows are reported using the indirect method, whereby profit/ (loss) before tax is adjusted for the effects of transactions of non cash nature and any deferrals or accruals of past or future cash receipts or payments. Cash flow for the year are classified by operating, investing and financing activities."

Earnings / (Loss) Per Share

Basic earnings per share is computed by dividing the profit or loss after tax by the weighted average number of equity shares outstanding during the year including potential equity shares on compulsory convertible debentures. Diluted earnings per share is computed by dividing the profit / (loss) after tax as adjusted for dividend, interest and other charges to expense or income (net of any attributable taxes) relating to the dilutive potential equity shares, by the weighted average number of equity shares considered for deriving basic earnings per share.

s. Share based payments

The Company has equity-settled share-based remuneration plans for its employees. None of the Company's plans are cash-settled.

Where employees are rewarded using share-based payments, the fair value of employees' services is determined indirectly by reference to the fair value of the equity instruments granted. This fair value is appraised at the grant date and excludes the impact of non-market vesting conditions (for example profitability and sales growth targets and performance conditions).

All share-based remuneration is ultimately recognised as an expense in profit or loss with a corresponding credit to equity. If vesting periods or other vesting conditions apply, the expense is allocated over the vesting period, based on the best available estimate of the number of share options expected to vest.

Upon exercise of share options, the proceeds received, net of any directly attributable transaction costs, are allocated to share capital up to the nominal (or par) value of the shares issued with any excess being recorded as share premium.



Summary of significant accounting policies and other explanatory information (Cont'd)

(All amounts are in Indian Rupees (₹) Lakhs, unless otherwise stated)

2B Summary of significant accounting policies (cont'd)

t. Segment reporting

Operating segments are reported in a manner consistent with the internal reporting provided to the chief operating decision maker. The Company is engaged in the business of operating and managing hotels/ resorts and providing related services, which constitutes its single reportable segment.

u. Financial Instruments

Financial assets

Initial recognition and measurement

Financial assets are recognised when, and only when, the Company becomes a party to the contractual provisions of the financial instrument. The Company determines the classification of its financial assets at initial recognition.

When financial assets are recognised initially, they are measured at fair value, plus, in the case of financial assets not at fair value through profit or loss directly attributable transaction costs. Transaction costs of financial assets carried at fair value through profit or loss are expensed in the Statement of Profit and Loss. However, trade receivables that do not contain a significant financing component are measured at transaction price.

Classification

- Cash and Cash Equivalents Cash comprises cash on hand and demand deposits with banks. Cash equivalents
 are short-term balances (with an original maturity of three months or less from the date of acquisition),
 highly liquid investments that are readily convertible into known amounts of cash and which are subject to
 insignificant risk of changes in value.
- Debt Instruments the Company classifies its debt instruments as subsequently measured at amortised cost, fair value through Other Comprehensive Income or fair value through profit or loss based on its business model for managing the financial assets and the contractual cash flow characteristics of the financial asset.
 - a. Financial assets at amortised cost Financial assets are subsequently measured at amortised cost if these financial assets are held for collection of contractual cash flows where those cash flows represent solely payments of principal and interest. Interest income from these financial assets is included as a part of the Company's income in the Statement of Profit and Loss using the effective interest rate method.
 - b. Financial assets at fair value through Other Comprehensive Income (FVOCI) Financial assets are subsequently measured at fair value through Other Comprehensive Income if these financial assets are held for collection of contractual cash flows and for selling the financial assets, where the assets' cash flows represent solely payments of principal and interest. Movements in the carrying value are taken through Other Comprehensive Income, except for the recognition of impairment gains or losses, interest revenue and foreign exchange gains or losses which are recognised in the Statement of Profit and Loss. When the financial asset is derecognised, the cumulative gain or loss previously recognised in Other Comprehensive Income is reclassified from Other Comprehensive Income to the Statement of Profit and Loss. Interest income on such financial assets is included as a part of the Company's income in the Statement of Profit and Loss using the effective interest rate method.
 - c. Financial assets at fair value through profit or loss (FVTPL) Assets that do not meet the criteria for amortised cost or FVOCI are measured at fair value through profit or loss. A gain or loss on such debt instrument that is subsequently measured at FVTPL and is not part of a hedging relationship as well as interest income is recognised in the Statement of Profit and Loss.
- Equity Instruments The Company subsequently measures all equity investments (other than the investment
 in subsidiaries, joint ventures and associates which are measured at cost) at fair value. Where the Company
 has elected to present fair value gains and losses on equity investments in Other Comprehensive Income
 ("FVOCI"), there is no subsequent reclassification of fair value gains and losses to profit or loss. Dividends
 from such investments are recognised in the Statement of Profit and Loss as other income when the
 Company's right to receive payment is established.
- At the date of transition to Ind AS, the Company has made an irrevocable election to present in Other Comprehensive Income subsequent changes in the fair value of equity investments that are not held for trading.
 - When the equity investment is derecognised, the cumulative gain or loss previously recognised in Other Comprehensive Income is reclassified from Other Comprehensive Income to the Retained Earnings directly.



(All amounts are in Indian Rupees (₹) Lakhs, unless otherwise stated)

2B Summary of significant accounting policies (cont'd)

u. Financial Instruments (cont'd)

De-recognition

A financial asset is derecognised only when the Company has transferred the rights to receive cash flows from the financial asset. Where the Company has transferred an asset, the Company evaluates whether it has transferred substantially all risks and rewards of ownership of the financial asset. In such cases, the financial asset is derecognised.

Where the Company has not transferred substantially all risks and rewards of ownership of the financial asset, the financial asset is not derecognised. Where the Company retains control of the financial asset, the asset is continued to be recognised to the extent of continuing involvement in the financial asset.

2. Financial liabilities

Initial recognition and measurement

Financial liabilities are recognised when, and only when, the Company becomes a party to the contractual provisions of the financial instrument. The Company determines the classification of its financial liabilities at initial recognition. All financial liabilities are recognised initially at fair value, plus, in the case of financial liabilities not at fair value through profit or loss directly attributable transaction costs.

Subsequent measurement

After initial recognition, financial liabilities that are not carried at fair value through profit or loss are subsequently measured at amortised cost using the effective interest method. Gains and losses are recognised in the Statement of Profit and Loss when the liabilities are derecognised, and through the amortisation process.

De-recognition

A financial liability is de-recognised when the obligation under the liability is discharged or cancelled or expires. When an existing financial liability is replaced by another from the same lender on substantially different terms, or the terms of an existing liability are substantially modified, such an exchange or modification is treated as a de-recognition of the original liability and the recognition of a new liability, and the difference in the respective carrying amounts is recognised in the Statement of Profit and Loss.

Derivatives

Derivatives are initially recognised at fair value on the date a derivative contract is entered into and are subsequently re-measured to their fair value at the end of each reporting period. The accounting for subsequent changes in fair value depends on whether the derivative is designated as a hedging instrument, and if so, the nature of the item being hedged and the type of hedge relationship designated. During the years reported, no hedge relationship was designated.

Equity instruments

An equity instrument is any contract that evidences a residual interest in the assets of an entity after deducting all of its liabilities. Equity instruments issued by the Company are recognised at the proceeds received, net of direct issue costs.

Repurchase of the Company's own equity instruments is recognised and deducted directly in equity. No gain or loss is recognised in the Statement of Profit and Loss on the purchase, sale, issue or cancellation of the Company's own equity instruments.

3. Impairment of financial assets

The Company assesses, at each reporting date, whether a financial asset or a group of financial assets is impaired. Ind AS-109 on Financial Instruments, requires expected credit losses to be measured through a loss allowance. For trade receivables only, the Company recognises expected lifetime losses using the simplified approach permitted by Ind AS-109, from initial recognition of the receivables. For other financial assets (not being equity instruments or debt instruments measured subsequently at FVTPL) the expected credit losses are measured at the 12 month expected credit losses or an amount equal to the lifetime expected credit losses if there has been a significant increase in credit risk since initial recognition.

4. Offsetting of financial instruments

Financial assets and financial liabilities are offset and the net amount is reported in the balance sheet if there is a currently enforceable legal right to offset the recognised amounts and there is an intention to settle on a net basis, to realise the assets and settle the liabilities simultaneously.



Summary of significant accounting policies and other explanatory information (Cont'd)

(All amounts are in Indian Rupees (₹) Lakhs, unless otherwise stated)

2B Summary of significant accounting policies (cont'd)

v. Cash and cash equivalents

Cash and cash equivalent in the statement of financial position comprises cash at banks and on hand, demand deposits, short-term deposits with an original maturity of three months or less and highly liquid investments that are readily convertible into known amounts of cash, which are subject to an insignificant risk of changes in value

w. Rounding of amounts

All amounts disclosed in the standalone financial statements and notes have been rounded off to the nearest lakhs with two decimals as per the requirement of Schedule III, unless otherwise stated.

x. Recent accounting pronouncements

Ministry of Corporate Affairs ("MCA") notifies new standards or amendments to the existing standards under Companies (Indian Accounting Standards) Rules as issued from time to time. On 31 March 2023, the MCA amended the Companies (Indian Accounting Standards) Amendment Rules, 2023, as below:

Ind AS 1 - Presentation of Financial Statements

This amendment requires the entities to disclose their material accounting policies rather than their significant accounting policies. The effective date for adoption of this amendment is annual periods beginning on or after 01 April 2023. The Company has evaluated the amendment and the impact of the amendment is insignificant in the financial statements.

Ind AS 8 - Accounting Policies, Changes in Accounting Estimates and Error

This amendment has introduced a definition of 'accounting estimates' and included amendments to IndAS 8 to help entities distinguish changes in accounting policies from changes in accounting estimates. The effective date for adoption of this amendment is annual periods beginning on or after 01 April 2023. The Company has evaluated the amendment and there is no impact on its financial statements.

Ind AS 12 - Income Taxes

This amendment has narrowed the scope of the initial recognition exemption so that it does not apply to transactions that give rise to equal and offsetting temporary differences. The effective date for adoption of this amendment is annual periods beginning on or after 01 April 2023. The Company has evaluated the amendment and there is no impact on its financial statement.



Summary of significant accounting policies and other explanatory information (Cont'd)

(All amounts are in Indian Rupees (₹) Lakhs, unless otherwise stated)

3	Property, plant and equipment								
	Troporty, plantana equipment	Land (Freehold)	Buildings (including improvements)	Plant and equipment	Furniture and fixtures	Vehicles	Office equipments	Computer equipments	Total
	Gross carrying amount								
	Balance as at 01 April 2021	32.81	3,448.88	2,491.68	2,756.22	396.67	196.24	272.23	9,594.73
	Additions	-	43.08	61.94	12.75	-	30.68	21.50	169.95
	Disposals / adjustments	-	-	22.88	2.45	-	0.88	•	26.21
	Balance as at 31 March 2022	32.81	3,491.96	2,530.74	2,766.52	396.67	226.04	293.73	9,738.47
	Additions	-	77.24	81.77	59.64	-	102.27	21.47	342.39
	Disposals / adjustments	-	4.50	24.53	19.34	(16.28)	2.39	4.37	38.85
	Balance as at 31 March 2023	32.81	3,564.70	2,587.98	2,806.82	412.95	325.92	310.83	10,042.01
	Accumulated depreciation								
	Balance as at 01 April 2021	-	1,821.51	2,052.16	2,320.84	381.27	180.14	251.98	7,007.89
	Charge for the year	-	98.15	90.76	135.26	13.14	5.80	9.89	353.00
	Reversal on disposals/ adjustments	-	-	19.33	2.06	-	0.87	-	22.26
	Balance as at 31 March 2022	-	1,919.66	2,123.59	2,454.04	394.41	185.07	261.87	7,338.63
	Charge for the year	-	85.87	78.97	139.97	9.15	21.06	15.09	350.11
	Reversal on disposals / adjustments	I.	-	3.19	32.07	-	2.16	0.02	37.44
	Balance as at 31 March 2023	-	2,005.53	2,199.37	2,561.94	403.56	203.97	276.94	7,651.30
	Net block								
	Balance as at 31 March 2022	32.81	1,572,30	407.15	312.48	2,26	40.97	31,86	2,399.84
	Balance as at 31 March 2023	32.81	1,559,17	388.61	244.88	9.39	121.95	33.89	2,390,71
	Notes:	02,01	.,,	555,51	211,00	7.07	.2.,,,,	55,57	2,070,77
1	Land (freehold) includes ₹ 24.30 representing	the Company's share o	of undivided land jointly owne	d with its subsidiarie	s viz. Roval Orchid Ja	aipur Private Limited	and Royal Orchid Sou	th Private Limited and	other entities.
2	Unless otherwise stated all assets are owned				,,				
3	Certain Property, plant and equipment are pl				n described in Note	23 pertaining to Borro	wings.		
4	Title deeds pertaining to the freehold land is			3		3			
Ė	The second per taming to the received tame is								
								As at	As at
								As at 31 March 2023	As at 31 March 2022
1	Canital work-in-progress								
4	1 9								
4	Capital work-in-progress Opening balance								
4								31 March 2023	31 March 2022
4	Opening balance							31 March 2023 20.95	31 March 2022 64.17
4	Opening balance Add: Additions during the year							31 March 2023 20.95 48.89	31 March 2022 64.17 18.08
4	Opening balance Add: Additions during the year	9						31 March 2023 20.95 48.89 (2.87)	31 March 2022 64.17 18.08 (61.30)
4	Opening balance Add: Additions during the year Less: Capitalised during the year	9				Amount in Ca	pital work in progr	31 March 2023 20.95 48.89 (2.87)	31 March 2022 64.17 18.08 (61.30)
4	Opening balance Add: Additions during the year Less: Capitalised during the year Capital work-in-progress ageing schedule	9			< 1 year	Amount in Ca 1-2 years	npital work in progr 2-3 years	20.95 48.89 (2.87) 66.97	31 March 2022 64.17 18.08 (61.30)
4	Opening balance Add: Additions during the year Less: Capitalised during the year Capital work-in-progress ageing schedule As at 31 March 2023	9			•	1-2 years	2-3 years	20.95 48.89 (2.87) 66.97 ress for a period of >3 years	31 March 2022 64.17 18.08 (61.30) 20.95
4	Opening balance Add: Additions during the year Less: Capitalised during the year Capital work-in-progress ageing schedule	9			< 1 year 48.89			20.95 48.89 (2.87) 66.97	31 March 2022 64.17 18.08 (61.30) 20.95
4	Opening balance Add: Additions during the year Less: Capitalised during the year Capital work-in-progress ageing schedule As at 31 March 2023	9			•	1-2 years	2-3 years	20.95 48.89 (2.87) 66.97 ress for a period of >3 years	31 March 2022 64.17 18.08 (61.30) 20.95
4	Opening balance Add: Additions during the year Less: Capitalised during the year Capital work-in-progress ageing schedule As at 31 March 2023 Projects in progress	9			48.89	1-2 years 18.08	2-3 years	20.95 48.89 (2.87) 66.97 ress for a period of >3 years	31 March 2022 64.17 18.08 (61.30) 20.95 Total
4	Opening balance Add: Additions during the year Less: Capitalised during the year Capital work-in-progress ageing schedule As at 31 March 2023 Projects in progress As at 31 March 2022	9			48.89	1-2 years 18.08	2-3 years	20.95 48.89 (2.87) 66.97 ress for a period of >3 years	31 March 2022 64.17 18.08 (61.30) 20.95 Total
4	Opening balance Add: Additions during the year Less: Capitalised during the year Capital work-in-progress ageing schedule As at 31 March 2023 Projects in progress	9			48.89 48.89 18.08	1-2 years 18.08 18.08	2-3 years	20.95 48.89 (2.87) 66.97 ress for a period of >3 years	31 March 2022 64.17 18.08 (61.30) 20.95 Total 66.97 20.95
4	Opening balance Add: Additions during the year Less: Capitalised during the year Capital work-in-progress ageing schedule As at 31 March 2023 Projects in progress As at 31 March 2022 Projects in progress	9			48.89 48.89	1-2 years 18.08 18.08	2-3 years	20.95 48.89 (2.87) 66.97 ress for a period of >3 years	31 March 2022 64.17 18.08 (61.30) 20.95 Total 66.97
	Opening balance Add: Additions during the year Less: Capitalised during the year Capital work-in-progress ageing schedule As at 31 March 2023 Projects in progress As at 31 March 2022 Projects in progress Notes:		ch 2022 and 24 Harsh 2022		48.89 48.89 18.08	1-2 years 18.08 18.08	2-3 years	20.95 48.89 (2.87) 66.97 ress for a period of >3 years	31 March 2022 64.17 18.08 (61.30) 20.95 Total 66.97 66.97
1 2	Opening balance Add: Additions during the year Less: Capitalised during the year Capital work-in-progress ageing schedule As at 31 March 2023 Projects in progress As at 31 March 2022 Projects in progress	ompletion as on 31 Mar			48.89 48.89 18.08	1-2 years 18.08 18.08	2-3 years	20.95 48.89 (2.87) 66.97 ress for a period of >3 years	31 March 2022 64.17 18.08 (61.30) 20.95 Total 66.97 66.97

	Land	Buildings	Total
Gross carrying amount			
Balance as at 01 April 2021	346.57	4,087.17	4,433.74
Additions	340.37	1,931.46	1,931.46
	-	1,731.40	1,731.40
Disposals / adjustments	-	-	-
Balance as at 31 March 2022	346.57	6,018.63	6,365.20
Additions	-	2,147.31	2,147.31
Disposals / adjustments	-	-	-
Balance as at 31 March 2023	346.57	8,165.94	8,512.51
Accumulated depreciation			
Accumulated depreciation			
Accumulated depreciation Balance as at 01 April 2021	20.79	830.58	851.37
Balance as at 01 April 2021 Charge for the year	20.79 10.38	830.58 486.73	851.37 497.11
Balance as at 01 April 2021 Charge for the year		·	
Balance as at 01 April 2021		·	
Balance as at 01 April 2021 Charge for the year Disposals / adjustments	10.38	486.73	497.11
Balance as at 01 April 2021 Charge for the year Disposals / adjustments Balance as at 31 March 2022 Charge for the year Disposals / adjustments	10.38 - 31.17	486.73 - 1,317.31	497.11 - 1,348.48
Balance as at 01 April 2021 Charge for the year Disposals / adjustments Balance as at 31 March 2022 Charge for the year	10.38 - 31.17	486.73 - 1,317.31	497.1 ² 1,348.48 777.8 ²
Balance as at 01 April 2021 Charge for the year Disposals / adjustments Balance as at 31 March 2022 Charge for the year Disposals / adjustments	10.38 - 31.17 10.38	486.73 - 1,317.31 767.46	497.11 1,348.48 777.84
Balance as at 01 April 2021 Charge for the year Disposals / adjustments Balance as at 31 March 2022 Charge for the year Disposals / adjustments Balance as at 31 March 2023	10.38 - 31.17 10.38	486.73 - 1,317.31 767.46	497.11 - 1,348.48

6 Other intangible assets		
	Computer software's	Tota
Gross carrying amount		
Balance as at 01 April 2021	14.33	14.3
Additions	-	
Disposals / adjustments	-	
Balance as at 31 March 2022	14.33	14.3
Additions	1.24	1.3
Disposals / adjustments	-	
Balance as at 31 March 2023	15,57	15.
Accumulated amortisation		
Balance as at 01 April 2021	4.78	4.
Charge for the year	4.77	4.
Disposal/written off	-	
Balance as at 31 March 2022	9.55	9.
Charge for the year	4.77	4.
Disposal/written off	-	
Balance as at 31 March 2023	14.32	14.
Net block		
Balance as at 31 March 2022	4.78	4.
Balance as at 31 March 2023	1.25	1.



			As			at
		_	31 Marc			ch 2022
		Face value per share (₹)	Holding (in Nos)	Amount	Holding (in Nos)	Amount
7	Investments					
	Investment carried at cost (unquoted)					
Α	Investment in Subsidiary Companies / Associat	e Company				
-	Icon Hospitality Private Limited	100	9,70,537	2,794.97	9,70,537	2,794.97
	Royal Orchid Jaipur Private Limited	10	12,37,500	123.75	12,37,500	123.75
	AB Holdings Private Limited	10	2,50,000	25.00	2,50,000	25.00
	Maruti Comforts & Inn Private Limited	100	4,07,636	1,144.39	4,07,636	1,144.39
	Royal Orchid Maharashtra Private Limited	100	5,000	5.00	5,000	5.00
	Cosmos Premises Private Limited	10	3,74,959	6,824.83	3,74,959	6,824.83
	Rajkamal Buildcon Private Limited	10	5,000	528.20	5,000	528.20
	Ksheer Sagar Buildcon Private Limited	10	5,000	528.20	5,000	528.20
	J H Builders Private Limited	10	5,000	528.20	5,000	528.20
	Ksheer Sagar Developers Private Limited	10	3,00,00,000	3,527.70	3,00,00,000	3,527.70
				16,030.24		16,030.24
	Less: Provison for impairment of investments			(1,097.20)		(1,097.20)
	Less. From som for impairment of investments			, ,		, i
				14,933.04		14,933.04
В	Compulsorily Convertible Debentures of Subsident	diary Compan	ies (entirely eq	uity in nature)	
	Icon Hospitality Private Limited	100	3,01,490	301.49	3,01,490	301.49
	Maruti Comforts & Inn Private Limited	100	1,06,650	106.65	1,06,650	106.65
				408.14		408.14
С	Deemed investment on account of grant of ES	OP to employ	ees of Subsidia	ry Companies	/ Associate Comp	oany
	Royal Orchid Associated Hotels Private Limited			66.35		66.35
	Icon Hospitality Private Limited			12.47		12.47
	Maruti Comforts & Inn Private Limited			10.88		10.88
	Royal Orchid Jaipur Private Limited			2.06		2.06
	Ksheer Sagar Developers Private Limited			11.52		11.52
	Cosmos Premises Private Limited			12.35		12.35
				115.63		115.63
D	Deemed investment on account of commission Associate Company	on corporate	e guarantee pro	vided on beha	alf of Subsidiary	Companies /
	Icon Hospitality Private Limited			149.40		123.28
	Ksheer Sagar Developers Private Limited			151.48		151.48
				300.88		274.76
E	Government securities National savings certificate			2.25		2.25
	national savings ceremicate			2,25		2.25
				15,759.94		15,733.82
	Notes:			·		·
1	Aggregate value of unquoted investments			16,857.14		16,831.02
2	Aggregate amount of impairment in value of inv			1,097.20		1,097.20
3	During the current year, Icon Hospitality Private institution. The Company has provided a guaran with respect to the same.					
4	Also, Refer Note 53					



Summary of significant accounting policies and other explanatory information (Cont'd) (All amounts are in Indian Rupees (7) Lakhs, unless otherwise stated)

		As at 31 March 2023	As at 31 March 2022
8	Non-current loans		
	(Unsecured, considered good)		
	Loans to subsidiaries (Refer Note 45)	758.47	757.30
	Loans to associate (Refer Note 45)	696.84	696.84
		1,455.31	1,454.14

(Unsecured, considered good)		
(Onsecurea, Considerea good)		
Security deposits		
for hotel properties (Refer Note 45)	485.91	488
for others	813.04	873
Dues from other parties	29.99	2
Balances with banks in deposit accounts (with maturity more than 12 months)	10.89	1
Balances with banks under lien	<u>. </u>	
for hotel properties	825.14	300
for others	5.76	5
Interest accrued (Refer Note 45)	364.17	361
Others	363.81	200
	2,898.71	2,232
Unsecured, considered doubtful		
Security deposit for others	51.79	51
	51.79	51
Less: Allowance for doubtful deposits	(51.79)	(51
	-	
	2,898.71	2,232

10	Deferred tax asset, net		
	Deferred tax assets	553.25	624.19
	Deferred tax liabilities	(13.86)	(28.89)
	Net deferred tax assets	539.39	595.30

Significant components of deferred tax asset / (liability) for the year ended 31 March 2023 are as follows:

	Opening balance	Recognised in SPL	Recognised in OCI	Closing balance
(i) Difference between written down value of fixed assets as per books of accounts and Income Tax Act, 1961.	(28.89)	15.03	-	(13.86)
(ii) Provision for doubtful receivables and advances	43.84	9.99	-	53.83
(iii) Re-measurement of defined benefit liability	97.16	5.50	(1.90)	100.76
(iv) Disallowance under Section 40(a)(ia)	143.18	(99.08)	-	44.10
(v) Valuation of loan under effective interest rate	-	-	-	-
(vi) Measurement of security deposits at fair value	83.78	(6.87)	-	76.91
(vii) Lease liabilities net of lease assets	225.87	51.78	-	277.65
(viii) Carry forward of losses	30.36	(30.36)	-	-
Total	595.30	(54.01)	(1.90)	539.39

Significant components of deferred tax asset / (liability) for the year ended 31 March 2022 are as follows:

	Opening balance	Recognised in SPL	Recognised in OCI	Closing balance
(i) Difference between written down value of fixed assets	(46.72)	17.83	-	(28.89)
as per books of accounts and Income Tax Act, 1961.				
(ii) Provision for doubtful receivables and advances	55.03	(11.19)	-	43.84
(iii) Re-measurement of defined benefit liability	82.08	10.31	4.77	97.16
(iv) Disallowance under Section 40(a)(ia)	102.08	41.10	-	143.18
(v) Valuation of loan under effective interest rate	(16.27)	16.27	-	-
(vi) Measurement of security deposits at fair value	83.06	0.72	-	83.78
(vii) Lease liabilities net of lease assets	205.55	20.32	-	225.87
(viii) Carry forward of losses	309.75	(279.39)	-	30.36
Total	774.56	(184.03)	4.77	595.30



						As at 31 March 2	.023	31 N	As at Narch 2022
11	Current Tax Assets								
	Advance tax, net of provision					53	6.75		536.7
						53	6.75		536.7
12	Other non-current assets								
12							0.07		F (
	Balances with government aut Dues from related parties (Ref						0.97		5.6 117.2
	Prepaid expenses	C1 110CC 13)					9.26		7.1
						1,11	0.31		130.1
45						,			
13	Inventories	able velue)							
	(At lower of cost or net realise	ible value)					105.00	1	00.0
	Food and beverages Stores and spares					1	105.89 38.05		99.9 35.7
	Stores and spares							1	
						1	43.94		135.6
14	Current loans								
	(Unsecured, considered good)								
	Loans to subsidiaries (Refer Note 45)						7.33		1,126.3
	Loans to others						8.40		232.0
						1,30	5.73		1,358.3
	The Company has granted loans or advances in the nature of loans to its subsidiaries and associate which are repayable on demand or without specifying any terms or period of repayment. The details of the same have been provided below:								
	Particulars					Subsidia			Associat
	Aggregrate amount of loan or	Aggregrate amount of loan or advance in the nature of loan outstanding							
	- Agreement does not specify			•		2,00	5.80		696.8
	Percentage to the total Loans - Agreement does not specify a					1 72	.65%		24.70
				YIII C IIL		1 4	.03/6		۷4./δ
		,	г регіод от гера	yment			.03%		
		,	r period of repu	yment		As at 31 March 2		31 M	As at
15			period of repu	yment		As at		31 M	As at
15	Trade receivables		period of repu	yment		As at		31 M	As at
15	Trade receivables Unsecured		r period of repu	yment		As at 31 March 2	023	31 M	As at March 2022
15	Trade receivables Unsecured - Considered good		period of repu	yment		As at 31 March 2	86.35	31 M	As at March 2022
15	Trade receivables Unsecured		period of repu	yment		As at 31 March 2	86.35	31 N	As at March 2022 1,183.8 105.7
15	Trade receivables Unsecured - Considered good - Credit impaired		period of repu	yment		2,18 2,30	86.35 18.37	31 N	As at March 2022 1,183.8 105.7 1,289.6
15	Trade receivables Unsecured - Considered good		period of repu	yment		2,18 2,30 (11	86.35 18.37 14.72 8.37)	31 <i>N</i>	1,183.8 105.7 1,289.6
15	Trade receivables Unsecured - Considered good - Credit impaired Less: Allowance for credit imp	aired	period of repu	yment		2,18 2,30 (11	86.35 18.37	31 M	1,183.8 105.7 1,289.6
15	Trade receivables Unsecured - Considered good - Credit impaired	aired			ng periods f	2,18 2,30 (11	86.35 18.37 14.72 8.37)		24.78 As at Aarch 2022 1,183.8 105.7 1,289.6 (105.76 1,183.8
15	Trade receivables Unsecured - Considered good - Credit impaired Less: Allowance for credit imp	aired		g for followi	1-2	2,18 2,18 2,18	86.35 18.37 14.72 8.37)	ons	1,183.8 105.7 1,289.6
15	Trade receivables Unsecured - Considered good - Credit impaired Less: Allowance for credit imp	aired	Outstandir	g for followi		2,18 2,30 (11 2,18 com date of tra	86.35 18.37 14.72 8.37) 16.35 18.35 18.35 18.37	ons	1,183.8 105.7 1,289.6 (105.76
15	Trade receivables Unsecured - Considered good - Credit impaired Less: Allowance for credit imp	aired	Outstandir	g for followi	1-2	2,18 2,30 (11 2,18 com date of tra	86.35 18.37 14.72 8.37) 16.35 18.35 18.35 18.37	ons	1,183.8 105.7 1,289.6 (105.76
15	Trade receivables Unsecured - Considered good - Credit impaired Less: Allowance for credit imp Trade receivables ageing sche As at 31 March 2023 Undisputed Trade receivables - considered good	aired edule Unbilled	Outstandir <6 months	g for followi 6 months 1 year	1-2 years	2,18 2,30 (11 2,18 rom date of tra 2-3 years	86.35 18.37 194.72 18.37 196.35	ons Pars	1,183.8 105.7 1,289.6 (105.76 1,183.8 Total
115	Trade receivables Unsecured - Considered good - Credit impaired Less: Allowance for credit imp Trade receivables ageing schelles As at 31 March 2023 Undisputed Trade receivables	aired edule Unbilled	Outstandir <6 months	g for followi	1-2	2,18 2,30 (11 2,18 com date of tra	86.35 18.37 194.72 18.37 196.35	ons	1,183.8 105.7 1,289.6 (105.76 1,183.8 Total
15	Trade receivables Unsecured - Considered good - Credit impaired Less: Allowance for credit imp Trade receivables ageing school As at 31 March 2023 Undisputed Trade receivables - considered good Undisputed Trade receivables	aired edule Unbilled	Outstandir <6 months	g for followi 6 months 1 year	1-2 years	2,18 2,30 (11 2,18 rom date of tra 2-3 years	86.35 18.37 14.72 18.37 16.35 18.37	ons Pars	1,183.8 105.7 1,289.6 (105.76 1,183.8 Total
15	Trade receivables Unsecured - Considered good - Credit impaired Less: Allowance for credit imp Trade receivables ageing sch As at 31 March 2023 Undisputed Trade receivables - considered good Undisputed Trade receivables - credit impaired	aired edule Unbilled 32.67	Outstandin <6 months	g for followi 6 months - 1 year - 38.59	1-2 years	2,18 2,30 (11 2,18 2,30 (11 2,18 2-3 years	86.35 18.37 14.72 18.37 16.35 18.37	pons ears	1,183.8 105.7 1,289.6 (105.76 1,183.8 Total
115	Trade receivables Unsecured - Considered good - Credit impaired Less: Allowance for credit imp Trade receivables ageing sche As at 31 March 2023 Undisputed Trade receivables - considered good Undisputed Trade receivables - credit impaired As at 31 March 2022 Undisputed Trade receivables	aired edule Unbilled 32.67	Outstandin <6 months	g for followi 6 months - 1 year - 38.59	1-2 years	2,18 2,30 (11 2,18 2,30 (11 2,18 2-3 years	86.35 18.37 14.72 18.37 16.35 18.37	pons ears	1,183.8 105.7 1,289.6 (105.76 1,183.8
15	Trade receivables Unsecured - Considered good - Credit impaired Less: Allowance for credit imp Trade receivables ageing scho As at 31 March 2023 Undisputed Trade receivables - considered good Undisputed Trade receivables - credit impaired As at 31 March 2022 Undisputed Trade receivables - considered good Undisputed Trade receivables - considered good Undisputed Trade receivables	aired edule Unbilled 32.67	Outstandir <6 months 2,153.68	g for followi 6 months - 1 year - 38.59	1-2 years	2,18 2,30 (11 2,18 2,30 (11 2,18 2-3 years	86.35 18.37 14.72 18.37 16.35 18.37	2.53	1,183.8 105.7 1,289.6 (105.76 1,183.8 Total 2,186.3 118.3
115	Trade receivables Unsecured - Considered good - Credit impaired Less: Allowance for credit imp Trade receivables ageing schol As at 31 March 2023 Undisputed Trade receivables - considered good Undisputed Trade receivables - credit impaired As at 31 March 2022 Undisputed Trade receivables - considered good	aired edule Unbilled 32.67 195.02	Outstandin <6 months 2,153.68 2,153.68	g for followi 6 months - 1 year - 38.59	1-2 years - 23.96 23.96	2,18 2,30 (11 2,18 com date of tra 2-3 years 23.28	36.35 18.37 14.72 18.37) 16.35 18.37 32	2.53	1,183.8 105.7 1,289.6 (105.7 1,183.8 Total 2,186.3 118.3
115	Trade receivables Unsecured - Considered good - Credit impaired Less: Allowance for credit imp Trade receivables ageing scho As at 31 March 2023 Undisputed Trade receivables - considered good Undisputed Trade receivables - credit impaired As at 31 March 2022 Undisputed Trade receivables - considered good Undisputed Trade receivables - considered good Undisputed Trade receivables	aired edule Unbilled 32.67 195.02	Outstandir <6 months 2,153.68 2,153.68	g for followi 6 months - 1 year - 38.59 38.59	1-2 years 23.96 23.96	2,18 2,30 (11 2,18 2,30 (11 2,18 2-3 years 23.28 23.28	36.35 18.37 14.72 18.37) 16.35 18.37 32	- - - - - - - - - -	1,183.8 105.7 1,289.6 (105.7) 1,183.8 Total 2,186.3 2,304.7



Summary of significant accounting policies and other explanatory information (Cont'd)

(All amounts are in Indian Rupees (₹) Lakhs, unless otherwise stated)

		As at	As at
		31 March 2023	31 March 2022
16	Cash and cash equivalents		
	Balances with banks		
	- in current accounts	1,450.17	812.28
	Cash in hand	41.02	31.27
		1,491.19	843.55

17	Bank balances other than cash and cash equivalents		
	•		
	Balances with banks		
	- in deposit accounts (with maturity more than 3 months but less than 12 months)	1,617.45	2,251.30
	- Unpaid dividend account	3.72	3.72
		1,621.17	2,255.02

18	Other financial assets		
	Interest accrued on deposits	101.62	80.39
	Interest accrued on receivables (Refer Note 45)	195.87	130.12
	Others	6.42	0.06
		303.91	210.57

19	Other current assets		
	(Unsecured, considered good)		
	Advances to suppliers	135.98	137.95
	Preliminary expenses	-	114.42
	Advances to employees	27.19	22.26
	Prepaid expenses	72.17	86.04
		235.34	360.67
	Less: Allowance for doubtful Advances	(42,44)	
	Less. Allowance for doubtful Advances	(43.41)	-
		191.93	360.67

20	Assets held-for-sale				
	Investment carried at cost (unquoted)				
	Equity shares of subsidiary companies				
	Multi Hotels Limited (30 (31 March 2022: 30) equity shares of Tanzanian Shillings 1,000 each)	740.60	740.60		
		740.60	740.60		
	Less: Provison for impairment in value of investments (Refer note below)	(397.83)	(397.83)		
		342.77	342.77		

(i) The Company had classified investment made in a subsidiary as assets held-for-sale in accordance with the management's plan to dispose the assets of the subsidiary. Basis the said disposal plan, the Company had reassessed the recoverable amount of its investment in Multi Hotels Limited, wholly owned subsidiary and had recognised an impairment loss of ₹ 331.66 in the previous year in the Statement of Profit and Loss which had been classified under "Exceptional items" (Refer Note 42). The Company is of the view that it will be able to sell its interest in Multi Hotels Limited in the upcoming financial year.



1		A	s at	Δ	is at			
			rch 2023		rch 2022			
		Number	Amounts	Number	Amounts			
21	Share capital							
	Authorised share capital							
	Equity shares of ₹ 10 each	5,00,00,000	5,000.	00 5,00,00,000	5,000.00			
	Equity shares of V to each	3,00,00,000	3,000.	3,00,00,000	3,000.00			
		5,00,00,000	5,000.0	5,00,00,000	5,000.00			
	Issued, subscribed and fully paid up							
	Equity shares of ₹ 10 each	2,74,25,215	2,742.	52 2,74,25,215	2,742.52			
		2,74,25,215	,	. , , ,	2,742.52			
		2,74,23,213	2,742	72 2,74,23,213	2,742.32			
(a)	Reconciliation of equity share capital							
	Balance at the beginning of the year	2,74,25,215	2,742.	2,74,25,215	2,742.52			
	Less: Additions/deletions during the year	-			-			
	Balance at the end of the year	2,74,25,215	2,742.	2,74,25,215	2,742.52			
		1 4	s at	Δ	s at			
			rch 2023		rch 2022			
		Number	%	Number	%			
(b)	Shareholders holding more than 5% of the shares	of the Company						
(5)	-	or the company						
	Equity shares of ₹ 10 each							
	Mr. Chander K. Baljee	1,07,56,595			43.18%			
	Baljees Hotels and Real Estates Private Limited	57,14,689	20.8	57,14,689	20.84%			
	T	1 4 4 71 204	1 60.04	9/ 1 75 57 720	64.039/			
		1,64,71,284	60.06	5% 1,75,57,720	64.02%			
(c)	Terms and rights attached to equity shares							
(d)	distribution will be in proportion to the number of equi Aggregate number of bonus shares issued and shares immediately preceding the reporting date	ity shares held by sissued for considerations in the state of the stat	deration other to back of shares of	nan cash during the pluring five years immed				
(e)					ulately preceding 31			
) Shares reserved for issue under options granted under the Company's Employee Stock Option Scheme, 2014				
				· · · · · · · · · · · · · · · · · · ·	ne, 2014			
				As at	ne, 2014			
				· · · · · · · · · · · · · · · · · · ·	ne, 2014			
I	Ordinary Shares of ₹ 10 each			As at	As at 31 March 2022			
(f)	Ordinary Shares of ₹ 10 each The Board of Directors, in its meeting held on 30 May 2 subject to the approval of shareholders at the upcomin ₹ 548.50.			As at 31 March 2023 - :0% (₹ 2 per equity sha	As at 31 March 2022 10,49,698 re). The proposal is			
(f)	The Board of Directors, in its meeting held on 30 May 2 subject to the approval of shareholders at the upcomin			As at 31 March 2023 - :0% (₹ 2 per equity sha	As at 31 March 2022 10,49,698 re). The proposal is			
	The Board of Directors, in its meeting held on 30 May 2 subject to the approval of shareholders at the upcomin ₹ 548.50. Disclosure of shareholding of promoters			As at 31 March 2023 - :0% (₹ 2 per equity sha	As at 31 March 2022 10,49,698 re). The proposal is			
	The Board of Directors, in its meeting held on 30 May 2 subject to the approval of shareholders at the upcomin ₹ 548.50. Disclosure of shareholding of promoters Equity shares of ₹10 each with voting rights Promoter Name	g Annual General		As at 31 March 2023 - :0% (₹ 2 per equity sha	As at 31 March 2022 10,49,698 re). The proposal is			
	The Board of Directors, in its meeting held on 30 May 2 subject to the approval of shareholders at the upcomin ₹ 548.50. Disclosure of shareholding of promoters Equity shares of ₹10 each with voting rights Promoter Name As at 31 March 2023	g Annual General	Meeting and if a	As at 31 March 2023	As at 31 March 2022 10,49,698 re). The proposal is n a cash outflow of % Change during the year			
	The Board of Directors, in its meeting held on 30 May 2 subject to the approval of shareholders at the upcomin ₹ 548.50. Disclosure of shareholding of promoters Equity shares of ₹10 each with voting rights Promoter Name As at 31 March 2023 Mr. Chander K. Baljee	g Annual General	No of shares	As at 31 March 2023	As at 31 March 2022 10,49,698 re). The proposal is n a cash outflow of % Change			
	The Board of Directors, in its meeting held on 30 May 2 subject to the approval of shareholders at the upcomin ₹ 548.50. Disclosure of shareholding of promoters Equity shares of ₹10 each with voting rights Promoter Name As at 31 March 2023 Mr. Chander K. Baljee Baljees Hotels And Real Estate P Ltd	g Annual General	Meeting and if a	As at 31 March 2023	As at 31 March 2022 10,49,698 re). The proposal is n a cash outflow of % Change during the year (9.17%)			
	The Board of Directors, in its meeting held on 30 May 2 subject to the approval of shareholders at the upcomin ₹ 548.50. Disclosure of shareholding of promoters Equity shares of ₹10 each with voting rights Promoter Name As at 31 March 2023 Mr. Chander K. Baljee Baljees Hotels And Real Estate P Ltd Mr. Keshav Baljee Hotel Stay Longer Pvt Ltd	g Annual General	No of shares	As at 31 March 2023	As at 31 March 2022 10,49,698 re). The proposal is n a cash outflow of % Change during the year			
	The Board of Directors, in its meeting held on 30 May 2 subject to the approval of shareholders at the upcomin ₹ 548.50. Disclosure of shareholding of promoters Equity shares of ₹10 each with voting rights Promoter Name As at 31 March 2023 Mr. Chander K. Baljee Baljees Hotels And Real Estate P Ltd Mr. Keshav Baljee Hotel Stay Longer Pvt Ltd Harsha Farms Private Limited	g Annual General	No of shares 1,07,56,595 57,14,689 - 2,29,337 3,97,200	As at 31 March 2023	As at 31 March 2022 10,49,698 re). The proposal is n a cash outflow of % Change during the year (9.17%)			
	The Board of Directors, in its meeting held on 30 May 2 subject to the approval of shareholders at the upcomin ₹ 548.50. Disclosure of shareholding of promoters Equity shares of ₹10 each with voting rights Promoter Name As at 31 March 2023 Mr. Chander K. Baljee Baljees Hotels And Real Estate P Ltd Mr. Keshav Baljee Hotel Stay Longer Pvt Ltd Harsha Farms Private Limited Ms. Sunita Baljee	g Annual General	No of shares 1,07,56,595 57,14,689 - 2,29,337 3,97,200 3,26,260	As at 31 March 2023	## As at ## 31 March 2022 ## 10,49,698 ## 10,49,698 ## 10,49,698 ## 10,49,698 ## 10,49,698 ## 10,49,698 ## 100,00% ## 100,000% ## 100,000% ## 100,000% ## 100,000% ## 100,000% ## 100,000%			
	The Board of Directors, in its meeting held on 30 May 2 subject to the approval of shareholders at the upcomin ₹ 548.50. Disclosure of shareholding of promoters Equity shares of ₹10 each with voting rights Promoter Name As at 31 March 2023 Mr. Chander K. Baljee Baljees Hotels And Real Estate P Ltd Mr. Keshav Baljee Hotel Stay Longer Pvt Ltd Harsha Farms Private Limited Ms. Sunita Baljee Mr. Sunil Sikka	g Annual General	No of shares 1,07,56,595 57,14,689 - 2,29,337 3,97,200	As at 31 March 2023	As at 31 March 2022 10,49,698 re). The proposal is n a cash outflow of % Change during the year (9.17%) (100.00%)			
	The Board of Directors, in its meeting held on 30 May 2 subject to the approval of shareholders at the upcomin ₹ 548.50. Disclosure of shareholding of promoters Equity shares of ₹10 each with voting rights Promoter Name As at 31 March 2023 Mr. Chander K. Baljee Baljees Hotels And Real Estate P Ltd Mr. Keshav Baljee Hotel Stay Longer Pvt Ltd Harsha Farms Private Limited Ms. Sunita Baljee Mr. Sunit Sikka As at 31 March 2022	g Annual General	No of shares 1,07,56,595 57,14,689 - 2,29,337 3,97,200 3,26,260 19,000	As at 31 March 2023	As at 31 March 2022 10,49,698 re). The proposal is n a cash outflow of % Change during the year (9.17%) (100.00%) 100.00% 168.55%			
	The Board of Directors, in its meeting held on 30 May 2 subject to the approval of shareholders at the upcomin ₹ 548.50. Disclosure of shareholding of promoters Equity shares of ₹10 each with voting rights Promoter Name As at 31 March 2023 Mr. Chander K. Baljee Baljees Hotels And Real Estate P Ltd Mr. Keshav Baljee Hotel Stay Longer Pvt Ltd Harsha Farms Private Limited Ms. Sunita Baljee Mr. Sunit Sikka As at 31 March 2022 Mr. Chander K. Baljee	g Annual General	No of shares 1,07,56,595 57,14,689 - 2,29,337 3,97,200 3,26,260 19,000 1,18,43,031	As at 31 March 2023	## As at ## 31 March 2022 ## 10,49,698 ## 10,49,698 ## 10,49,698 ## 10,49,698 ## 10,49,698 ## 10,49,698 ## 100,00% ## 100,000% ## 100,000% ## 100,000% ## 100,000% ## 100,000% ## 100,000%			
	The Board of Directors, in its meeting held on 30 May 2 subject to the approval of shareholders at the upcomin ₹ 548.50. Disclosure of shareholding of promoters Equity shares of ₹10 each with voting rights Promoter Name As at 31 March 2023 Mr. Chander K. Baljee Baljees Hotels And Real Estate P Ltd Mr. Keshav Baljee Hotel Stay Longer Pvt Ltd Harsha Farms Private Limited Ms. Sunita Baljee Mr. Sunit Baljee Mr. Sunit Sikka As at 31 March 2022 Mr. Chander K. Baljee Baljees Hotels And Real Estate P Ltd	g Annual General	No of shares 1,07,56,595 57,14,689 - 2,29,337 3,97,200 3,26,260 19,000 1,18,43,031 57,14,689	As at 31 March 2023	## As at ## 31 March 2022 ## 10,49,698 ## 10,49,698 ## 10,49,698 ## 10,49,698 ## 100.00% ## 168.55% ## 168.55% ## 168.55%			
	The Board of Directors, in its meeting held on 30 May 2 subject to the approval of shareholders at the upcomin ₹ 548.50. Disclosure of shareholding of promoters Equity shares of ₹10 each with voting rights Promoter Name As at 31 March 2023 Mr. Chander K. Baljee Baljees Hotels And Real Estate P Ltd Mr. Keshav Baljee Hotel Stay Longer Pvt Ltd Harsha Farms Private Limited Ms. Sunita Baljee Mr. Sunit Sikka As at 31 March 2022 Mr. Chander K. Baljee	g Annual General	No of shares 1,07,56,595 57,14,689 - 2,29,337 3,97,200 3,26,260 19,000 1,18,43,031	As at 31 March 2023	As at 31 March 2022 10,49,698 re). The proposal is n a cash outflow of % Change during the year (9.17%) (100.00%) 100.00% 168.55%			
	The Board of Directors, in its meeting held on 30 May 2 subject to the approval of shareholders at the upcomin ₹ 548.50. Disclosure of shareholding of promoters Equity shares of ₹10 each with voting rights Promoter Name As at 31 March 2023 Mr. Chander K. Baljee Baljees Hotels And Real Estate P Ltd Mr. Keshav Baljee Hotel Stay Longer Pvt Ltd Harsha Farms Private Limited Ms. Sunita Baljee Mr. Sunit Sikka As at 31 March 2022 Mr. Chander K. Baljee Baljees Hotels And Real Estate P Ltd Mr. Keshav Baljee	g Annual General	No of shares 1,07,56,595 57,14,689 2,29,337 3,97,200 3,26,260 19,000 1,18,43,031 57,14,689 4,40,916	As at 31 March 2023	## As at ## 31 March 2022 ## 10,49,698 ## 10,49,698 ## 10,49,698 ## 10,49,698 ## 10,49,698 ## 100.00% ## 168.55% ## 168.55%			



		As at	As at
		31 March 2023	31 March 2022
22	Other equity		
(i)	Securities premium account	11,511.77	11,511.77
(ii)	Share based payment reserve		11,311.77
(iii)	Retained earnings	6,177.80	3,355.27
(iv)	General reserve	1,113.54	1,113.54
(,	0011010110	.,	.,
		18,803.11	15,980.58
	Notes:		
(i)	Securities premium account		
(.,	This reserve represents the premium on issue of shares and can be utilised in a Companies Act, 2013.	ccordance with the prov	risions of the
(ii)	Share based payment reserve		
. ,	The share based payment reserve is used to record the value of equity settled share. The amounts recorded in share based payment reserves are transferred to share cap upon exercise of stock options by employees. In case of forfeiture of shares by employees.	oital and share premium (excess of fair value
(:::)	Detained combine		
(iii)	Retained earnings All the profits or losses made by the Company are transferred to retained earnings from	om Standalone Statemen	of Profit and Loss.
(iv)	General reserve		
	The General reserve is used from time to time to transfer profits from retained earning reserve is created by a transfer from one component of equity to another and is not a included in the General reserve will not be reclassified subsequently to Statement of	an item of other comprehe	
		•	•

		As at	As at
		31 March 2023	31 March 2022
3	Borrowings		
	Non-current		
	Secured (Refer Note (a) below)		
	Term loan from bank	3,555.75	4,053.5
		3,555.75	4,053.5
	Less: Current maturities of long-term borrowings (Refer Note 28)	510.69	534.29
		3,045.06	3,519.25
	Unsecured (Refer Note (b) below)		
	From related parties (Refer Note 45)	1,961.33	1,998.33
		1,961.33	1,998.33
		5,006.39	5,517.58
	Notes:		



Summary of significant accounting policies and other explanatory information (Cont'd) (All amounts are in Indian Rupees (₹) Lakhs, unless otherwise stated)

23. Borrowings

		As at	As at
		31 March 2023	31 March 2022
(a)	Secured borrowings		
	Term loan from bank		
	LIDEC D. L. (T		
	HDFC Bank (Term Loan - 1)	2 (00 40	2 (00 40
	Loan limit	3,608.19	3,608.19
	Loan availed	3,608.19	3,608.19
	Amount outstanding	3,057.48	3,341.54
	Repayable in 108 monthly instalments commencing from 07 May 2021		
	Interest rate: 7.50% - 9.25% (MCLR + Risk premium + Spread)		
	HDFC Bank (Term Loan - 2)		
	Loan limit	712.00	712.00
	Loan availed	712.00	712.00
	Amount outstanding	498.27	712.00
	Repayable in 36 monthly instalments commencing from 07 April 2022		
	Interest rate: 7.50% - 9.25% (MCLR + Risk premium + Spread)		
	Security Details for Term Loans - 1 to 2		
(i)	The loan is secured by exclusive mortgage of Commercial Property- Hotel Ro	oyal Orchid, Bengaluru. Th	e Company also has
	a fixed deposit with HDFC bank towards Debt Service Reserve Account (DSRA)	equivalent to six months pr	incipal and interest
	in favour of the bank. Additionally, the loan is secured by an irrevocable	and unconditional persona	al guarantee of Mr.
	Chander K Baljee, Managing Director (Term Loan 1 and 2).		
(ii)	There are no borrowings from banks or financial institutions on the basis of s	ecurity of current assets of	f the Company.
(b)	Unsecured borrowings		
(~)			
	During the year, the Company has repaid ₹ 37.00 to related parties. Unsecur	ed loan bearing an interest	t rate of 10.55% per
	annum for ₹ 861.00 and 18% per annum for ₹ 1100.33. These unsecured loans		
	and the part and the part annual to the transfer the defined to the transfer t		

		As at	As at	
		31 March 2023	31 March 2022	
24	Non-current lease liabilities			
	Lease liabilities (Refer Note 56)	6,289.68	4,858.66	
		6,289.68	4,858.66	

25	Other financial liabilities		
	Interest accrued but not due on borrowings (Refer Note 45)	303.35	214.98
	Security deposits received (Refer Note 45)	30.00	30.00
		333.35	244.98

26	Long-term provisions		
	Employee benefit obligation		
	Employee send to ostigueion		
	Gratuity (Refer Note 46)	112.76	111.11
	Compensated absences (Refer Note 46)	15.49	13.27
		128.25	124.38

27	Other non-current liabilities		
	Uncharged guarantee commission	24.32	19.89
		24.32	19.89



Trade payables

Summary of significant accounting policies and other explanatory information (Cont'd)

(All amounts are in Indian Rupees (₹) Lakhs, unless otherwise stated)

28	Current borrowings		
	Secured		
	Current maturities of long-term borrowings (Refer Note 23)	510.69	534.29
		510.69	534.29

29	Current lease liabilities		
	Lease liabilities (Refer Note 56)	661.33	674.74
		661.33	674.74

(a) total outstanding dues o	(a) total outstanding dues of micro enterprises and small enterprises (MSME)				-	10.00	
(b) total outstanding dues o	(b) total outstanding dues of creditors other than micro enterprises and small enterprises				2,915.70	3,212.29	
					2,915.70	3,222.29	
						3,222.29	
Trade payables ageing sche	Trade payables ageing schedule						
Trade payables ageing sent		Outstanding fo	or following pe	eriods from da	te of transact	ion	
	Unbilled	<1 year	1-2 years	2-3 years	>3 years	Total	
As at 31 March 2023							
		1	1	T	1	Т	
Dues of micro enterprises a	nd -	-	-	-	-	-	
small enterprises							
Other than micro enterprise	es 1,073.13	1,803.33	25.17	14.06	-	2,915.70	
and small enterprises							
	1,073.13	1,803,33	25.17	14.06		2,915,70	
	1,073.13	1,603.33	23.17	14.00	-	2,915.70	
As at 31 March 2022							
Dues of micro enterprises a	nd -	10.00	-	-	-	10.00	
small enterprises							
Other than micro enterprise	es 2,249.01	835.87	59.75	67.66	_	3,212.29	
and small enterprises	.5 2,217.01	033.07	37.73	07.00		3,212.27	
and small effect prises				<u> </u>		<u> </u>	
	2,249.01	845.87	59.75	67.66	-	3,222.29	

The Ministry of Micro, Small and Medium Enterprises has issued an office memorandum dated 26 August 2008 which recommends that the Micro and Small Enterprises should mention in their correspondence with its customers the Entrepreneurs Memorandum Number as allocated after filing of the Memorandum in accordance with the 'Micro, Small and Medium Enterprises Development Act, 2006' ('the Act'). Accordingly, the disclosure in respect of the amounts payable to such enterprises as at 31 March 2023 has been made in the standalone financial statements based on information received and available with the Company. Further in view of the Management, the impact of interest, if any, that may be payable in accordance with the provisions of the Act is not expected to be material. The Company has not received any claim for interest from any supplier as at the Balance Sheet date.

	As at	As at
	31 March 2023	31 March 2022
Principal amount remaining unpaid to any supplier as at the end of the accounting year	-	10.00
Interest due thereon remaining unpaid to any supplier as at the end of the accounting year	-	-
The amount of interest paid along with the amounts of the payment made to the supplier beyond the appointed day	-	-
The amount of interest due and payable for the year	-	-
The amount of interest accrued and remaining unpaid at the end of the accounting year	-	-

		As at	As at 31 March 2022	
		31 March 2023		
31	Other financial liabilities			
	Interest accrued and not due on borrowings	23.78	23.54	
	Unclaimed dividends	3.72	3.72	
	Payables on purchase of property, plant and equipment (including retention money payable)	6.38	5.18	
	Dues to related parties (Refer Note 45)	165.65	93.93	
	Dues to employees	381.45	308.93	
	Others	32.17	32.61	
		613.15	467.91	



		As at	As at	
		31 March 2023	31 March 2022	
32	Short-term provisions			
	Employee benefit obligation			
	Gratuity (Refer Note 46)	112.78	102.49	
	Compensated absences (Refer Note 46)	23.56	18.92	
		136.34	121.41	

33	Current tax liabilities, net		
	Provision for taxes (net of advance taxes)	64.40	•
		64.40	-

34	Other current liabilities		
	Statutory dues	332.64	99.08
	Revenue received in advance	157.84	190.89
	Uncharged guarantee commission	12.81	16.01
		503.29	305.98

		Yea	r ended	Year ended
		31 Ma	rch 2023	31 March 2022
35	Revenue from operations			
	From sale of services at hotels (Refer Note 57)			
	- Room nights		9,392.07	3,722.81
	- Food, beverages and banquets		6,148.44	3,383.04
	- Other services		443.22	215.49
	From hotel management and consultancy services (Refer Note 45)		1,010.89	652.56
	<u> </u>	•		
			16,994.62	7,973.90

36	Other income		
	Interest income		
	- from bank deposits	159.25	134.74
	- on management fee (Refer Note 45)	60.87	41.13
	- on other deposits	51.14	-
	Interest on Compulsorily Convertible Debentures		
	- from subsidiaries (Refer Note 45)	19.20	46.41
	Interest income earned on Financial Assets that are not designated at fair value through Profit or Loss	31.57	31.98
	Commission on corporate guarantees provided to subsidiaries (Refer Note 45)	20.51	22.20
	Liabilities / Provision no longer required, written back	-	519.59
	Sale of SEIS Licence	96.43	-
	Net gain on foreign currency transactions and translations	96.08	33.74
	Miscellaneous	131.97	21.48
		667.02	851,27

37 Food and	beverages consumed		
Opening st	tock	99.90	86.70
Add : Purc	hases during the year	1,783.17	1,123.51
		1,883.07	1,210.21
Less : Clos	ing stock	105.89	99.90
		1,777.18	1,110.31

38	Employee benefits expense		
	Salaries and bonus	2,486.53	1,436.19
	Contribution to provident fund	103.30	56.31
	Gratuity (Refer Note 46)	35.59	32.68
	Staff welfare expenses	230.16	97.78
		2,855.58	1,622.96



		Year ended	Year ended
		31 March 2023	31 March 2022
39	Finance costs		
	Interest expenses		
	- on term loan	320.73	379.15
	- on lease liabilities	563.12	358.24
	- on unsecured loans	291.41	148.00
	- on vehicle loans	-	0.37
	- on delay in payment of rental expense	30.54	-
		1 205 80	885 76
		1,205.80	885.76

40	Depreciation and amortization expense		
	Depreciation on property, plant and equipment (Refer Note 3)	350.10	352.99
	Depreciation on right-of-use assets (Refer Note 5)	777.84	497.11
	Amortization of intangible assets (Refer Note 6)	4.77	4.77
		1,132.71	854.87

41 Other expenses		
Guest transportation	81.95	18.18
Linen and room supplies	270.92	112.88
Catering and other kitchen supplies	147.94	75.31
Cable net charges	28.25	24.43
Uniform washing and laundry	208.16	86.89
Music and entertainment	59.60	24.01
Banquet expenses	521.86	233.20
Power, fuel and water	1,353.19	900.96
Garden, landscaping and decoration	53.40	16.47
Security charges	90.47	61.45
Communication	73.27	58.28
Printing and stationery	70.44	34.02
Subscription charges	33.02	24.69
Rent	1,244.78	670.40
Repairs and maintenance	,	
- Buildings	86.33	28.97
- Plant and equipment	258.77	124.52
- Others	248.93	124.61
Insurance	37.42	32.32
Commission and brokerage	632.23	296.80
Rates and taxes	362.97	217.11
Legal and professional (Refer Note 49)	245.73	135.61
Travelling and conveyance	152.72	60.03
Advertisement and business promotion	223.88	116.53
Allowance for doubtful debts	56.28	(4.48)
Directors' sitting fees and commission (Refer Note 45)	23.21	20.24
Books & Periodicals	9.15	
Bank charges	3.46	74.59
Loss on fixed assets sold / written off	0.07	3.94
Doubtful advances / other receivables written off	83.65	37.42
Expenditure on Corporate Social Responsibility (CSR)	-	0.56
Advances written off	9.63	18.19
Miscellaneous	171.83	110.09
	6.843.52	3.738.22
I .	0,043.32	3,730.2

42	Exceptional items		
	Provision for impairment of investment in subsidiaries that incurred losses (refer note (i) below) (refer note 7 and 20)	-	331.66
	Provision for Expenses Contingent liability for Subsidiary (Refer note (ii) below)	-	170.00
		-	501.66
	Notes:		
(i)	During the previous year, the Company recognised an impairment provision of ₹ 33	1.66 on assets held-f	or-sale.
(ii)	During the year ended 31 March 2022, the Company had made provision amount obligations identified by the Company which it would be required to settle in accor entered into by the Company on 01 November 2021 for the sale of interest in a sul	dance with the Share	



	Year ended	Year ended	
	31 March 2023	31 March 2022	
Income tax expenses			
A. Amount recognised in Statement of Profit and Loss			
Current tax			
Current tax	975.24		
Deferred tax	54.01	184.0	
Total current tax	1,029.25	184.0	
B. Amount recognised in Other Comprehensive Income			
Deferred tax	1.90	(4.77	
	1.90	(4.77	
Total tax expenses recognised in Statement of Profit and Loss (A+B)	1,031.15	179.2	
C. Reconciliation of effective tax rate			
The income tax expense for the year can be reconciled to the accounting prof	it as follows:		
Profit before tax	3,846.85	111.3	
Income tax expense calculated at 25.17% (31 March 2022: 27.82%)	968.18	30.9	
Effect of:			
Non-deductible temporary differences	-	41.2	
Deferred tax assets not recognised on impairment losses	-	92.2	
Change in tax rate	56.75		
Others	6.22	14.7	
	1,031.15	179.2	
Income tax recognised in the Statement of Profit and Loss	1,031,15	179,2	

44	Earnings / (loss) per share		
	Basic and Diluted		
	Weighted average number of shares outstanding	2,74,25,215	2,74,25,215
	Net profit / (Loss) after tax attributable to equity shareholders in ₹	2,817.60	(72.64)
	Basic and Diluted earnings / (loss) per share in ₹	10.27	(0.26)
	Nominal value per equity share in ₹	10	10



	Name of party	Nature of relationship					
i.	Parties where control exists						
	Icon Hospitality Private Limited	Subsidiary					
	Cosmos Premises Private Limited	Subsidiary					
	Maruti Comforts & Inn Private Limited	Subsidiary					
	Royal Orchid Hyderabad Private Limited	Subsidiary					
	Royal Orchid Jaipur Private Limited	Subsidiary					
	AB Holdings Private Limited	Subsidiary					
	Royal Orchid Associated Hotels Private Limited	Subsidiary (subsidiary of AB Holdings Private Limited)					
	Royal Orchid South Private Limited	Subsidiary					
	Royal Orchid Shimla Private Limited	Subsidiary					
	Royal Orchid Goa Private Limited	Subsidiary					
	Royal Orchid Mumbai Private Limited	Subsidiary					
	Royal Orchid Maharashtra Private Limited	Subsidiary					
	Multi Hotels Limited	Subsidiary					
	Ksheer Sagar Developers Private Limited	Associate from 02 March 2022 (Subsidiary until 02 March 202					
	J.H. Builders Private Limited	Subsidiary					
	Raj Kamal Buildcon Private Limited	Subsidiary					
	Ksheer Sagar Buildcon Private Limited	Subsidiary					
ii.	. Key Management Personnel (KMP)						
	Mr. Chander K. Baljee	Managing Director					
	Mr. Sunil Sikka	Non Executive Director					
	Mr. Amit Jaiswal	Chief Financial Officer					
	Dr. Ranabir Sanayal	Company Secretary					
	Mr. Naveen Jain	Independent Director (resigned w.e.f. 24.10.2022)					
	Mr. Keshav Baljee	Director					
	Mrs. Lilian Jesse Paul	Independent Director (resigned w.e.f. 01.11.2022)					
	Mr. Vivek Mansingh	Independent Director (resigned w.e.f. 11.08.2021)					
	Mr. Bhaskar Pramanik	Independent Director (resigned w.e.f. 11.08.2021)					
	Mr. Ashutosh Chandra	Independent Director (appointed w.e.f. 21.10.2022)					
	Mrs.Leena S Pirgal	Independent Director (appointed w.e.f. 13.02.2023)					
		, , , , , , , , , , , , , , , , , , ,					
iii.	Relatives of key management personnel						
	Mrs. Sunita Baljee	Spouse of Managing Director					
	Mr. Sunil Sikka	Brother-in-law of Managing Director					
iv.	Entities owned or significantly influenced by K	MP or their relatives					
	Baljees Hotels and Real Estate Private Limited						
	Hotel Staylonger Private Limited						



Summary of significant accounting policies and other explanatory information (Cont'd) (All amounts are in Indian Rupees (₹) Lakhs, unless otherwise stated)

45. Related party transactions (cont'd)

		Subsidiary		Personnel/ KA	Key Management Entitie Personnel/ Relatives of significantl KMP KMP or t		
	Nature of transaction	Year ended 31 March 2023	Year ended 31 March 2022	Year ended 31 March 2023	Year ended 31 March 2022	Year ended 31 March 2023	Year ende 31 Marci 2022
	Management and technical fee i						
	Ksheer Sagar Developers Private Limited	135.22	73.36	-	-	-	
	Consultancy charges						
	Royal Orchid Associated Hotels Private Limited	871.43	452.94	1	•	1	
	Cosmos Premises Private Limited	-	125.02	-	-	-	
1	Interest income						
	Icon Hospitality Private Limited	-	27.21	-	-	-	
	Maruti Comforts & Inn Private Limited	19.20	19.20	-	-	-	
	Ksheer Sagar Developers Private Limited	60.87	41.13	-	-	-	
T	Commission on corporate guara	ntees					
	Ksheer Sagar Developers Private Limited	4.21	8.85	-	-	-	
	Icon Hospitality Private Limited	16.30	13.35	-	-	-	
T	Interest expense						
T	Baljees Hotels and Real Estate	-	-	-	-	265.05	122.
	Private Limited Mr. Chander K. Baljee	-	-	11.80	15.05	-	
	Hotel Staylonger Private Limited	-	_	_		14.56	10.
	Remuneration (refer note below			277 77	200.22	Ι	
	Mr. Chander K. Baljee	-	-	277.77	208.33	-	
	Mr. Amit Jaiswal	-	-	61.20	41.40	-	
	Dr. Ranabir Sanayal	-	-	23.63	16.11	-	
T	Directors' commission and sittin	g fees					
	Mr. Keshav Baljee	-	-	2.75	2.20	-	
	Mr. Sunil Sikka	-	-	2.20	2.20	-	
	Mr. Naveen Jain	-	-	4.40	6.16	-	
	Mrs. Lilian Jesse Paul	-	-	2.64	5.94	-	
Ť	Mr. Bhaskar Pramanik	-	-	7.26	2.64	-	
Ť	Mr. Vivek Mansingh	-	-	-	1.10	-	
Ť	Mr Ashutosh Chandra	-	-	3.41	-	-	
	Mrs.Leena S Pirgal	-	-	0.55	-	-	
1	Rental expense						
	Baljees Hotels and Real Estate Private Limited	-	-	-	-	240.00	144.
	Hotel Staylonger Private	-	-	-	-	60.00	36.



Summary of significant accounting policies and other explanatory information (Cont'd) (All amounts are in Indian Rupees (₹) Lakhs, unless otherwise stated)

45. Related party transactions (cont'd)

				Subsidiary / Associate Key Management Personnel/ Relatives of KMP As at As at As at As at		Entities owned or significantly influence by KMP or their relatives As at As at	
		31 March 2023	31 March 2022	31 March 2023	31 March 2022	31 March 2023	31 Marc 2022
	Loans						
	AB Holdings Private Limited	234.36	234.00	-	-	-	
	Multi Hotels Limited	1,247.33	1,126.32	-	-	-	
	Royal Orchid Maharashtra Private Limited	254.74	254.37	-	-	-	
	Royal Orchid Associated Hotels Private Limited	224.08	224.08	-	-	-	
	Ksheer Sagar Developers Private Limited	696.84	696.84	-	-	-	
	J.H. Builders Private Limited	15.34	15.34	-	-	-	
	Raj Kamal Buildcon Private Limited Ksheer Sagar Buildcon Private Limited	14.70 14.68	14.70 14.68	-	-	-	
		14.00	14.00		I -	-	
	Trade Receivable / Unbilled revenue Ksheer Sagar Developers Private	430.77	285.19	-	-	-	
	Limited Royal Orchid Associated Hotels Private Limited	629.89	444.54	-	-	-	
	Cosmos Premises Private Limited	7.68	160.48	-	-	-	
	Borrowings	'					
	Baljees Hotels and Real Estate Private Limited	-	-	-	-	1,735.33	1,735
	Mr. Chander K. Baljee	-	-	88.00	125.00	-	
	Hotel Staylonger Private Limited	-	-	-	-	138.00	138
	Dues from related parties						
	Maruti Comforts & Inn Private Limited	-	1.77	-	-	-	
	Ksheer Sagar Developers Private Limited	17.14	17.48	-	-	-	
	Royal Orchid Mumbai Private Limited	0.81	0.45	-	-	-	
	Royal Orchid Hyderabad Private Limited	0.82	0.45	-	-	-	
	Royal Orchid South Private Limited	12.32	11.07	-	-	-	
	Royal Orchid Associated Hotels Private Limited	918.99	72.24	-	-	-	
	Royal Orchid Jaipur Private Limited	-	13.83	-	-	-	
	Dues to related parties						
	Icon Hospitality Private Limited	36.66	31.34	-	-	-	
	Royal Orchid Goa Private Limited	4.03	4.39	-	-	-	
	Royal Orchid Shimla Private Limited	4.03	4.38	-	-	-	
	Cosmos Premises Private Limited	113.82	53.61	-	-	-	
	Royal Orchid Jaipur Private Limited	6.99	-	-	-	-	
_	Maruti Comforts & Inn Private Limited	0.12	-	-	-	-	
	Interest accrued		_				_
	Icon Hospitality Private Limited	309.55	309.55	-	- 1	_	
	Maruti Comforts & Inn Private Limited	4.26	1.47	-	-	-	
	Ksheer Sagar Developers Private	50.35	50.35	-	-	-	
	Limited						
_	Interest receivable on outstanding mar			T	1		
_		195.87	130.12	-	-	-	
	Ksheer Sagar Developers Private Limited						
				2.92			



Summary of significant accounting policies and other explanatory information (Cont'd) (All amounts are in Indian Rupees (₹) Lakhs, unless otherwise stated)

45. Related party transactions (cont'd)

		Subsidiary / Associate As at		Relatives of MP	by KMP or their relatives	
	31 March 2023	31 March 2022	As at 31 March 2023	31 March 2022	31 March 2023	As at 31 March 2022
Trade payable						
Baljees Hotels and Real Estates Private Limited	-	-	-	-	90.26	76.6
Hotel Staylonger Private Limited	-	-	-	-	12.97	22.3
Mr. Chander K. Baljee	-	-	10.59	28.76	-	
Interest payable (net of tax deducte	d at source)					
Baljees Hotels and Real Estates Private Limited	-	-	-	-	254.00	166.6
Mr. Chander K. Baljee	-	-	19.56	31.65	-	
Hotel Staylonger Private Limited	-	-	-	-	29.79	16.6
Security deposit given						
Hotel Staylonger Private Limited	- 1	-	-	-	100.00	100.0
Mr. Chander K. Baljee	-	-	600.00	600.00	-	
Security deposit received						
Presidency College of Hotel Management	-	-	-	-	30.00	30.0
Personal guarantee taken outstandir	ng					
Mr. Chander K. Baljee	- 1	-	4,400.00	4,400.00	-	
Corporate guarantee issued outstand	ling					
Ksheer Sagar Developers Private Limited	4,500.00	4,500.00	-	-	-	
I LIIIILEU	1					



46	Employee benefit plans		
()			
(a)	Defined contribution plans The Company makes Provident Fund and Employee State Insurance Scher for qualifying employees. Under the Schemes, the Company is required to fund the benefits. The Company recognised ₹ 103.30 lakhs (31 March 26.41 (31 March 2022: ₹ 13.80) for Employee State Insurance Scheme contributions payable to these plans by the Company are at rates specified.	o contribute a specified pero 2022: ₹ 56.31) for Providen ontributions in the Statemo	centage of the payroll costs t Fund contributions, and ₹ ent of Profit and Loss. The
(b)	Defined benefit plans		
, ,	The Company offers gratuity benefit scheme to its employees in Indi the act, employee who has completed five years of service is entitled depends on the member's length of service and salary at retirement and is an unfunded scheme. The following table sets out the status of t Standard (Ind AS) - 19 - Employee benefits:	d to gratuity benefit. The age. This is a defined ber	level of benefits provided nefit plan as per Ind AS 19
		Year ended 31 March 2023	Year ended 31 March 2022
(i)	The amounts recognised in the Balance Sheet are as follows:	31 Mai Cii 2023	31 Mai Cii 2022
	Present value of the obligation as at the end of the year		
	Current Liability	112.78	102.49
	Non-current liability	112.76	111.11
	Fair value of plan assets as at the end of the year	-	-
	Net liability recognized in the Balance Sheet	225.54	213.60
(ii)	Changes in the present value of defined benefit obligation	•	
	Defined benefit obligation as at beginning of the year	213.60	193.72
	Service cost	25.45	24.26
	Interest cost	10.14	8.42
	Actuarial losses / (gains) arising from - change in financial assumptions	(11.70)	(15.26)
	- experience variance (i.e. Actual experiences assumptions)	4.86	32.43
	Benefits paid	(16.81)	(29.96)
	Defined benefit obligation as at the end of the year	225.54	213.60
(iii)	Components of net gratuity costs are		
	Service cost	25.45	24.26
	Net interest cost on the net defined benefit liability	10.14	8.42
	Components of defined benefit costs recognised in Statement of Profit and Loss	35.59	32.68
(iv)	Other comprehensive income		
	Change in financial assumptions	(11.70)	(15.26)
	Experience variance (i.e. actual experience vs assumptions)	4.86	32.43
	Components of defined benefit costs recognized in other	(6.84)	17.16
(v)	comprehensive income Assumptions used for actuarial valuation of gratuity		
•	, ,		
	Discount rate	7.15%	4.75%
	Salary escalation rate	5% for first year, and 8.5% thereafter	0% for first year, 5% for next year and 8.5%
	Attrition rate	42.00% for managers	thereafter 42.00% for managers and
		and 45.00% for staffs and executives	45.00% for staffs and executives
	Mortality rates (IAL: Indian Assured Lives Mortality)	100% of IALM (2012-14)	100% of IALM (2012-14)
	The Company access these accumulations with the president diagrams	m plans of growth and pre	evalent industry
	The Company assesses these assumptions with the projected long-ter standards.		
(vi)	standards. Experience adjustments:		
(vi)	standards. Experience adjustments:		Δs at
(vi)	standards.	As at 31 March 2023	As at 31 March 2022
(vi)	standards. Experience adjustments:	As at	31 March 2022
(vi)	standards. Experience adjustments: Particulars Defined Benefit Obligation Fair value of plan assets	As at 31 March 2023 225.54	31 March 2022 213.60
(vi)	standards. Experience adjustments: Particulars Defined Benefit Obligation	As at 31 March 2023	31 March 2022



Summary of significant accounting policies and other explanatory information (Cont'd) (All amounts are in Indian Rupees (F) Lakhs, unless otherwise stated)

46. Employee benefit plans (cont'd)

	Sensitivity analysis							
	Description of Risk Exposures							
	Valuations are performed on certain basic se Company is exposed to various risks in provide				time. Thus, the			
	a. Interest Rate Risk;							
	The plan exposes the Company to the risk of fall in interest rates. A fall in interest rates will result in an increase in the ultimate cost of providing the above benefit and will thus result in an increase in the value of liability (as shown in financial statements).							
	b. Liquidity Risk:							
	This is the risk that the Company is not able availability of enough cash/cash equivalent							
	c. Salary Escalation Risk:							
	The present value of the above benefit plan participants in future. Deviation in the rate in salary used to determine the present value.	of increase in salary	in future for	olan participants from	n the rate of increase			
	d. Demographic Risk:							
	The Company has used certain mortality and to the risk of actual experience turning out to				Company is exposed			
	e. Regulatory Risk:							
	Gratuity benefit is paid in accordance with t	Gratuity benefit is paid in accordance with the requirements of the Payment of Gratuity Act, 1972 (as amended from time to time). There is a risk of change in regulations requiring higher gratuity payouts (for example, increase in the						
	f. Asset Liability Mismatching or Market Ris	sk:						
	The duration of the liability is longer compared to duration of assets exposing the company to market risks for volatilities/fall in interest rate.							
	g. Investment Risk;							
	The probability or likelihood of occurrence of	of losses relative to	the expected r	eturn on any particul	ar investment.			
		ermination of the d	efined benefit	obligation are discou	nt rate, expected			
	salary increase and mortality. The sensitivity changes of the assumptions occurring at the The results of sensitivity analysis on the defi	y analysis below have end of the reportin	e been detern g period, while	nined based on reason e holding all other ass				
	salary increase and mortality. The sensitivity changes of the assumptions occurring at the	y analysis below havend of the reporting the denefit obligat Year ended 31	ve been detern g period, while ion is given be March 2023	nined based on reason e holding all other ass low: Year ended	nably possible numptions constant.			
	salary increase and mortality. The sensitivity changes of the assumptions occurring at the The results of sensitivity analysis on the defi	y analysis below havend of the reporting the denefit obligated. Year ended 31 Increase	ye been detern g period, while ion is given be March 2023 Decrease	nined based on reason holding all other ass low: Year ended Increase	ably possible sumptions constant. 31 March 2022 Decrease			
	salary increase and mortality. The sensitivity changes of the assumptions occurring at the The results of sensitivity analysis on the defi	y analysis below havend of the reporting the denefit obligat Year ended 31	ve been detern g period, while ion is given be March 2023	Year ended Increase (209.13)	31 March 2022 Decrease 218.2			
	salary increase and mortality. The sensitivity changes of the assumptions occurring at the The results of sensitivity analysis on the defi Particulars Discount Rate (- / + 1%) Salary Growth Rate (- / + 1%) Attrition Rate (- / + 50% of attrition rates)	y analysis below have end of the reporting ined benefit obligat Year ended 31 Increase (221.01) 229.66 (219.99)	ye been determ g period, while ion is given bei March 2023 Decrease 230.26 (221.45	Year ended Increase (209.13) 217.84	31 March 2022 Decrease 1 (209.46) 233.5			
	salary increase and mortality. The sensitivity changes of the assumptions occurring at the The results of sensitivity analysis on the defi Particulars Discount Rate (- / + 1%) Salary Growth Rate (- / + 1%)	y analysis below have end of the reporting ined benefit obligat Year ended 31 Increase (221.01) 229.66	we been determ g period, while ion is given be March 2023 Decrease 230.26 (221.45	Year ended Increase (209.13) 217.84	31 March 2022 Decrease (209.40 233.5			
(viii)	salary increase and mortality. The sensitivity changes of the assumptions occurring at the The results of sensitivity analysis on the definition of the sensitivity analysis on the definition of the sensitivity analysis on the definition of the sensitivity analysis presented above may not it is unlikely that the change in assumptions correlated. There are no changes from the page sensitivity analysis. There is no change in the method of valuation	y analysis below have end of the reporting ined benefit obligat Year ended 31 Increase (221.01) 229.66 (219.99) (225.55) The be representative would occur in isolar evious period in the prior period.	we been determ g period, while ion is given bei March 2023 Decrease 230.26 (221.45 238.09 225.55 of the actual cation of one and the methods and the second control of the actual cation of one and the methods and the second control of the actual cation of one and the methods and the second control of the actual cation of one and the second control of the actual cation of one and the second control of the actual cation of one and the second control of the actual cation of the actual ca	Year ended Increase (209.13) 217.84 (213.60) hange in the defined other as some of the	31 March 2022 Decrease (209.40) 233.5 Denefit obligation as assumptions may be			
(viii)	salary increase and mortality. The sensitivity changes of the assumptions occurring at the The results of sensitivity analysis on the defi Particulars Discount Rate (- / + 1%) Salary Growth Rate (- / + 1%) Attrition Rate (- / + 50% of attrition rates) Mortality rate (- / + 10%) Sensitivity analysis presented above may not it is unlikely that the change in assumptions correlated. There are no changes from the p sensitivity analysis.	y analysis below have end of the reporting ined benefit obligat Year ended 31 Increase (221.01) 229.66 (219.99) (225.55) The be representative would occur in isolar evious period in the prior period.	we been determ g period, while ion is given bei March 2023 Decrease 230.26 (221.45 238.09 225.55 of the actual cation of one and the methods and the second control of the actual cation of one and the methods and the second control of the actual cation of one and the methods and the second control of the actual cation of one and the second control of the actual cation of one and the second control of the actual cation of one and the second control of the actual cation of the actual ca	Year ended Increase (209.13) 217.84 (213.60) hange in the defined other as some of the	31 March 2022 Decrease (209.40) 233.5 Denefit obligation as assumptions may be			
(viii)	salary increase and mortality. The sensitivity changes of the assumptions occurring at the The results of sensitivity analysis on the definition of the sensitivity analysis on the definition of the sensitivity analysis on the definition of the sensitivity analysis presented above may not it is unlikely that the change in assumptions correlated. There are no changes from the page sensitivity analysis. There is no change in the method of valuation	y analysis below have end of the reporting ined benefit obligat Year ended 31 Increase (221.01) 229.66 (219.99) (225.55) The be representative would occur in isolar evious period in the prior period.	we been determ g period, while ion is given bei March 2023 Decrease 230.26 (221.45 238.09 225.55 of the actual cation of one and the methods and the second control of the actual cation of one and the methods and the second control of the actual cation of one and the methods and the second control of the actual cation of one and the second control of the actual cation of one and the second control of the actual cation of one and the second control of the actual cation of the actual ca	Year ended Increase (209.13) 217.84 (213.60) hange in the defined other as some of the	31 March 2022 Decrease (209.40 233.5 Denefit obligation as assumptions may be			
(viii)	salary increase and mortality. The sensitivity changes of the assumptions occurring at the The results of sensitivity analysis on the definition of the sensitivity analysis on the definition of the sensitivity analysis on the definition of the sensitivity analysis presented above may not it is unlikely that the change in assumptions correlated. There are no changes from the parameters in the sensitivity analysis. There is no change in the method of valuation maturity analysis of Defined Benefit Obligation.	y analysis below havend of the reporting ined benefit obligated. Year ended 31 Increase (221.01) 229.66 (219.99) (225.55) The representative would occur in isolar period in the prior p	we been determ g period, while ion is given bei March 2023 Decrease 230.26 (221.45 238.09 225.55 of the actual cation of one and the methods and the second control of the actual cation of one and the methods and the second control of the actual cation of one and the methods and the second control of the actual cation of one and the second control of the actual cation of one and the second control of the actual cation of one and the second control of the actual cation of the actual ca	Year ended Increase (209.13) (213.60) (213.60) hange in the defined other as some of the lassumptions used in	ably possible sumptions constant. 31 March 2022 Decrease 18 (209.40 233.5 213.6 benefit obligation as assumptions may be preparing the As at 31 March 2022			
(viii)	salary increase and mortality. The sensitivity changes of the assumptions occurring at the The results of sensitivity analysis on the defi Particulars Discount Rate (- / + 1%) Salary Growth Rate (- / + 1%) Attrition Rate (- / + 50% of attrition rates) Mortality rate (- / + 10%) Sensitivity analysis presented above may not it is unlikely that the change in assumptions correlated. There are no changes from the p sensitivity analysis. There is no change in the method of valuation. Maturity analysis of Defined Benefit Obligative Particulars	y analysis below havend of the reporting and of the reporting and	March 2023 Decrease 230.26 (221.45 238.09 225.53 of the actual cation of one and methods and od.	Year ended Increase (209.13) 217.84 (213.60) hange in the defined other as some of the lassumptions used in As at 31 March 2023	ably possible sumptions constant. 31 March 2022 Decrease 18 (209.40 233.5 213.6 benefit obligation as assumptions may be preparing the As at 31 March 2022			
(viii)	salary increase and mortality. The sensitivity changes of the assumptions occurring at the The results of sensitivity analysis on the defi Particulars Discount Rate (- / + 1%) Salary Growth Rate (- / + 1%) Attrition Rate (- / + 50% of attrition rates) Mortality rate (- / + 10%) Sensitivity analysis presented above may not it is unlikely that the change in assumptions correlated. There are no changes from the p sensitivity analysis. There is no change in the method of valuation. Maturity analysis of Defined Benefit Obligation. Particulars Weighted average duration (based on discound type) Expected cash flows over the next (valued 1 year	y analysis below havend of the reporting and of the reporting and	March 2023 Decrease 230.26 (221.45 238.09 225.53 of the actual cation of one and methods and od.	Year ended Increase (209.13) 217.84 (204.27) (213.60) hange in the defined other as some of the I assumptions used in As at 31 March 2023 (2 years)	ably possible numptions constant. 31 March 2022 Decrease 1 (209.40 233.5 213.6 benefit obligation as assumptions may be preparing the As at 31 March 2022 2 year			
(viii)	salary increase and mortality. The sensitivity changes of the assumptions occurring at the The results of sensitivity analysis on the defi Particulars Discount Rate (- / + 1%) Salary Growth Rate (- / + 1%) Attrition Rate (- / + 50% of attrition rates) Mortality rate (- / + 10%) Sensitivity analysis presented above may not it is unlikely that the change in assumptions correlated. There are no changes from the p sensitivity analysis. There is no change in the method of valuation. Maturity analysis of Defined Benefit Obligative Particulars Weighted average duration (based on discound type) Expected cash flows over the next (valued 1 year 2 to 5 years	y analysis below havend of the reporting and of the reporting and	March 2023 Decrease 230.26 (221.45 238.09 225.53 of the actual cation of one and methods and od.	Year ended Increase (209.13) 217.84 (204.27) (213.60) hange in the defined other as some of the lassumptions used in As at 31 March 2023 (2 years 112.78 130.59	As at As at 31 March 2022 As at 31 March 2022 As at 31 March 2022 2 year			
(viii)	salary increase and mortality. The sensitivity changes of the assumptions occurring at the The results of sensitivity analysis on the defi Particulars Discount Rate (- / + 1%) Salary Growth Rate (- / + 1%) Attrition Rate (- / + 50% of attrition rates) Mortality rate (- / + 10%) Sensitivity analysis presented above may not it is unlikely that the change in assumptions correlated. There are no changes from the p sensitivity analysis. There is no change in the method of valuation. Maturity analysis of Defined Benefit Obligation. Particulars Weighted average duration (based on discound type) Expected cash flows over the next (valued 1 year	y analysis below havend of the reporting and of the reporting and	March 2023 Decrease 230.26 (221.45 238.09 225.53 of the actual cation of one and methods and od.	Year ended Increase (209.13) 217.84 (204.27) (213.60) hange in the defined other as some of the I assumptions used in As at 31 March 2023 (2 years)	ably possible numptions constant. 31 March 2022 Decrease 1 218.2 2 (209.40 233.5 213.6 benefit obligation as assumptions may be preparing the As at 31 March 2022 2 year			



provision.

47	Segment information					
	The Company's business comprises the operation of a hotel Further, the Company derives its entire revenue from servi business and geographic segment- wise information is not a	ices rendered in India. Consequently, the				
	Entity-wide disclosure as required by Ind AS 108 "Operating	g Segment" are as follows:				
(i)	Revenues from external customers attributed to the Compactountries from which the Company derives revenues	any's country of domicile and attributed t	o all foreign			
		Year ended	Year ended			
		31 March 2023	31 March 2022			
	India	16,994.62	7,973.90			
	Outside India	-	-			
		16,994.62	7,973.90			
(ii)	Non-current assets (other than financial instruments, tax a country of domicile and in all foreign countries in which th		he Company's			
		As at	As at			
		31 March 2023	31 March 2022			
	India	9,955.43	7,572.39			
	Outside India	-	-			
		9,955.43	7,572.39			
(iii)	Details in respect of percentage of revenues generated from top customer and revenues from transactions with customers amounts to 10 percent or more of Company's revenues from product sale					
	No single customer contributes 10 percent or more of the 0 and 31 March 2022.	Company's total revenue for the year end	ed 31 March 2023			

48	Capital management				
	For the purpose of the Company's capital management, capital includes issued of other equity reserves attributable to the equity holders. The primary objective of to maximise the shareholder value.				
	In order to achieve this overall objective, the company's capital management, amongst other things, aims to ensure that it meets financial covenants attached to the interest-bearing loans and borrowings that define capital structure requirements. Breaches in meeting the financial covenants would permit the bank to immediately call loans and borrowings. There have been no breaches in the financial covenants of any interest-bearing loans and borrowing in the current period.				
	The Company manages its capital structure and makes adjustments in light of a requirements of the financial covenants. To maintain or adjust the capital structure payment to shareholders, return capital to shareholders or issue new shares. The capital, which is net debt divided by total capital plus net debt. The Company in loans and borrowings less cash.	re, the Company may Company monitors cap	adjust the dividend pital using a gearing		
		As at	As at		
		31 March 2023	31 March 2022		
	Borrowings (Refer Note 23 and Note 28)	5,517.08	6,051.87		
	Less: Cash and cash equivalents (Refer Note 16)	(1,491.19)	(843.55)		
	Less: Bank balances other than cash and cash equivalents (Refer Note 17)	(1,621.17)	(2,255.02)		
	Net debt	2,404.72	2,953.30		
	Equity (Refer Note 21)	2,742.52	2,742.52		
	Other Equity (Refer Note 22)	18,803.11	15,980.58		
	Total capital	21,545.63	18,723.10		
	Capital and net debt	23,950.35	21,676.40		
	Gearing ratio	10.04%	13.62%		



		Year ended 31 March 2023	Year ended 31 March 2022
49	Remuneration to auditors (excluding applicable taxes and	d out of pocket expenses)	
	Audit fees	32.75	18.75
	Ī	32.75	18.75
50	Fair value measurements	32.73	10.73
	(i) Financial instruments by category		
	The following table presents the fair value of assets and lial	bilities measured at fair value on a recur	ring basis:
		As at	As at
		31 March 2023	31 March 2022
	A. Financial assets		
	a) Measured at amortised cost		
	Non-current assets		
	(i) Investments	15,759.94	15,733.82
	(ii) Loans	1,455.31	1,454.14
	(iii) Other financial assets	2,898.71	2,232.35
	Current assets		
	(i) Loans	1,305.73	1,358.32
	(ii) Trade receivables	2,186.35	1,183.89
	(iii) Cash and cash equivalents	1,491.19	843.55
	(iv) Bank balances other than cash and cash equivalents (v) Other financial assets	1,621.17 303.91	2,255.02 210.57
	(v) Other manetal assets	27,022.31	25,271.66
		27,022,01	23,271.00
	b) Measured at fair value through OCI	-	-
	c) Measured at fair value through profit or loss	-	-
	Total financial assets	27,022.31	25,271.66
	B. Financial liabilities		
	a) Measured at amortised cost		
	Non-current liabilities		
	(i) Borrowings (ii) Lease liabilities	5,006.39 6,289.68	5,517.58 4,858.66
	(iii) Other financial liabilities	333.35	244.98
		,	1
	Current liabilities		
	(i) Borrowings	510.69	534.29
	(ii) Lease liabilities	661.33	674.74
	(iii) Trade payables (iv) Other financial liabilities	2,915.70	3,222.29 467.91
	(IV) Other financial Habilities	613.15	П
		16,330.29	15,520.45
	b) Measured at fair value through OCI	-	-
	c) Measured at fair value through profit or loss	-	-
	Total financial liabilities	16,330.29	15,520.45
	Notes:	•	
	(i) The fair value of trade receivables, trade payables and o		es are considered to
	be equal to the carrying amounts of these items due to thei (ii) The fair value of the financial assets and liabilities are i		rument could be
	exchanged in a current transaction between willing parties,	, other than in a forced or liquidation sale	<u>.</u>
	(iii) The management assessed that for amortised cost instrument.	ruments, the fair value approximates larg	ely to the carrying



Summary of significant accounting policies and other explanatory information (Cont'd)

(All amounts are in Indian Rupees (₹) Lakhs, unless otherwise stated)

51 Financial risk management

The Company's activities expose it to a variety of financial risks: market risk, credit risk and liquidity risk. The Company's focus is to foresee the unpredictability of financial markets and seek to minimize potential adverse effects on it's financial performance. The Company's exposure to credit risk is influenced mainly by the individual characteristic of each customer.

The Company's risk management activity focuses on actively securing the Company's short to medium-term cash flows by minimising the exposure to volatile financial markets. Long-term financial investments are managed to generate lasting returns.

The Company does not actively engage in the trading of financial assets for speculative purposes nor does it write options. The most significant financial risks to which the Company is exposed are described below.

(A) Credit risk analysis

Credit risk is the risk that a counterparty fails to discharge an obligation to the Company, resulting in a financial loss. The Company is exposed to this risk for various financial instruments. The Company's maximum exposure to credit risk is limited to the carrying amount of financial assets, as summarised below:

	As at	As at
	31 March 2023	31 March 2022
Non-current assets	·	
(i) Loans	1,455.31	1,454.14
(ii) Other non-current financial assets	2,898.71	2,232.35
Current assets		
(i) Loans	1,305.73	1,358.32
(ii) Trade receivables	2,186.35	1,183.89
(iii) Cash and cash equivalents	1,491.19	843.5
(iv) Bank balances other than cash and cash equivalents	1,621.17	2,255.0
(v) Other financial assets	303.91	210.5
	·	
Total financial assets	11,262,37	9,537.8

A1: Trade and other receivables

Trade receivables are typically unsecured and are derived from revenue earned from customers primarily located in India. Credit risk has always been managed by the Company through credit approvals, establishing credit limits and continuously monitoring the creditworthiness of customers to which the Company grants credit terms in the normal course of business. On account of adoption of Ind AS 109, Financial Instruments, the Company uses expected credit loss model to assess the impairment loss or gain. The provision for expected credit loss takes into account available external and internal credit risk factors and Company's historical experience for customers.

An impairment analysis is performed at each reporting date using a provision matrix to measure expected credit losses. The provision rates are based on days past due for customers. The calculation reflects the probability-weighted outcome, the time value of money and reasonable and supportable information that is available at the reporting date about past events, current conditions and forecasts of future economic conditions. Generally, trade receivables are written off if past due for more than 180 days and are not subject to enforcement activity. The Company has evaluated all debts less than 180 days and impairment loss on these debts were not material.

The allowance/reversal for life time expected credit loss on customer balances for the year ended 31 March 2023 and 31 March 2022 is given below:

	As at	As at
	31 March 2023	31 March 2022
Balance at the beginning of the year	105.76	146.02
Impairment loss recognised	56.28	(4.48)
Impairment loss reversed / written off	(43.67)	(35.78)
	·	
Balance at the end of the year	118.37	105.76

A2: Cash and cash equivalents

The credit risk for cash and cash equivalents, and derivative financial instruments is considered negligible, since the counterparties are reputable banks with high quality external credit ratings.

Financial assets that are neither past due nor impaired

Cash and cash equivalents, advances recoverable, loans and advances to employees, security deposit and other financial assets are neither past due nor impaired.

Financial assets that are past due but not impaired

There is no other class of financial assets that is past due but not impaired.



Summary of significant accounting policies and other explanatory information (Cont'd)

(All amounts are in Indian Rupees (₹) Lakhs, unless otherwise stated)

51. Financial risk management (cont'd)

(B) Liquidity risk

Liquidity risk is that the Company might be unable to meet its obligations. The Company manages its liquidity needs by monitoring scheduled debt servicing payments for long-term financial liabilities as well as forecast cash inflows and outflows due in day-to-day business. The data used for analysing these cash flows is consistent with that used in the contractual maturity analysis below. Liquidity needs are monitored in various time bands, usually on a month on month basis. Long-term iquidity needs for a 360-day lookout period are identified monthly. Net cash requirements are compared to available borrowing facilities in order to determine headroom or any shortfalls. This analysis shows that available borrowing facilities are expected to be sufficient over the lookout period.

The Company's objective is to maintain cash and marketable securities to meet its liquidity requirements for 30-day periods at a minimum. This objective was met for the reporting periods. Funding for long-term liquidity needs is additionally secured by an adequate amount of committed credit facilities and the ability to sell long-term financial assets.

The Company's non-derivative financial liabilities that have contractual maturities (including interest payments where applicable) are summarised below:

Maturities of financial liabilities

As at 31 March 2023	Less than 1 year	1 year to 5 years	More than 5 years	Total
Borrowings	818.30	5,881.70	1,537,40	8,237.
Lease liabilities	1,210.32	5,511.73	2,713.92	9,435
Trade payable	2,915.70	-	-	2,915
Other financial liabilities	589.37	357.13	-	946
Total	5,533.69	11,750.56	4,251.32	21,535.
As at 31 March 2022	Less than 1 year	1 year to 5 years	More than 5 years	Total

As at 31 March 2022	Less than 1 year	1 year to 5 years	More than 5 years	Total
Borrowings	818.30	4,725.53	3,701.96	9,245.79
Lease liabilities	1,459.48	5,433.94	2,816.68	9,710.11
Trade payable	3,222.29	-	-	3,222.29
Other financial liabilities	444.37	268.52	-	712.89
Total	5,944.44	10,427.99	6,518.64	22,891.08

(C) Market risk

The Company is exposed to market risk through its use of financial instruments and specifically to currency risk and interest rate risk, which result from both its operating and investing activities.

(i) Foreign currency risk

The predominant currency of the Company's revenues and operating cash flows is Indian Rupees (INR). The Company is exposed to foreign exchange risk on account of advances given to its wholly owned subsidiary in foreign currency. The exchange rate between the rupee and foreign currencies has changed substantially in recent years and may fluctuate substantially in the future. Consequently, the results of the Company's operations are adversely affected as the rupee appreciates / depreciates against these currencies.

Foreign currency denominated financial assets and liabilities which expose the Company to currency risk are disclosed below. There are no forward exchange contracts entered into by the Company as at 31 March 2023 and 31 March 2022. The year end foreign currency exposures that have not been hedged by derivative instrument or otherwise are given below:

	Currency	As at 31 March 2023	As at 31 March 2022
Non-current assets		0 mai dii 2020	0.1111111111111111111111111111111111111
Financial assets			
(i) Loans	USD	15.00	14.70
	INR	1,247.33	1,126.32
Conversion rates	USD	83.16	76.62

Sensitivity:

The following table details the Company's sensitivity to a 1% increase and decrease in the ₹ against the relevant foreign currencies. 1% is the sensitivity rate used when reporting foreign currency risk internally to key management personnel and represents management's assessment of the reasonably possible change in foreign exchange rates. The sensitivity analysis includes only outstanding foreign currency denominated monetary items and adjusts their translation at the year-end for a 1% change in foreign currency rates, with all other variables held constant. A positive number below indicates an increase in profit or equity where ₹ strengthens 1% against the relevant currency. For a 1% weakening of ₹ against the relevant currency, there would be a comparable impact on profit or equity, and the balances below would be negative.

Particulars	Increase	Decrease	Increase	Decrease
	31 March 2023	31 March 2023	31 March 2022	31 March 2022
Sensitivity				
INR/USD	12.47	(12.47)	11.26	(11.26)



Summary of significant accounting policies and other explanatory information (Cont'd) (All amounts are in Indian Rupees (₹) Lakhs, unless otherwise stated)

51. Financial risk management (cont'd) (C) Market risk (cont'd)

The Company's policy is to minimise interest rate cash flow risk expo March 2023, the Company is exposed to changes in market interest rates. The Company's investments in fixed deposits pay fixed interest	ates through bank borrowings at varia	
Interest rate risk exposure		
Below is the overall exposure of the Company to interest rate risk:		
Particulars	As at	As at
	31 March 2023	31 March 2
Variable rate borrowing	3,555.75	4,0
Fixed rate borrowing	1,961.33	1,9
Total borrowings	5,517.08	6,05
Amount disclosed as current borrowings	510.69	5
Amount disclosed under non-current borrowings	5,006.39	5,5
Sensitivity		
Below is the sensitivity of profit or loss in interest rates.		
Particulars	As at	As at
	31 March 2023	31 March 2
Interest sensitivity		
Interest rates - increase by 100 basis points (100 bps)	(35.56)	(4
Interest rates - decrease by 100 basis points (100 bps)	35.56	
(ii.b) Assets		



Sl.No.	Particulars	ROHL Employee Stock Option Scheme, 2014 ('the ESOP Scheme 2014')					
31.NO.		KOHL Employee St	ock option scheme, 20	714 (tile E3	or scheme 2014)		
1	Date of Shareholders' approval	29 September 2014					
2	Total number of Options approved under the Plan	Options equivalent	to 13,61,698 Ordinary S	Shares of ₹ 1	0 each.		
3	Vesting Schedule	The vesting period for conversion of Options is as follows: - 1/3rd vests on completion of 12 months from the date of grant of the Options 1/3rd vests on completion of 24 months from the date of grant of the Options 1/3rd vests on completion of 36 months from the date of grant of the Options.					
4	Pricing Formula	The Pricing Formula, as approved by the Shareholders of the Company, is at price, as determined by the Board of Directors ('the Board'), which is no lower closing price on a recognized stock exchange on which the shares of the Com are listed on the date immediately prior to the date of grant and if such shares listed on more than one stock exchange, then the closing price on the stock exchaving higher trading volume shall be considered as the market price or the 'Ma Price' as defined from time to time under the erstwhile Securities and Exch Board of India (Employee Stock Option Scheme and Employee Stock Purc Scheme) Guidelines, 1999 and the Securities and Exchange Board of India (Based Employee Benefits) Regulations, 2014. The Options have been grante 'market price' as defined from time to time under the aforesaid Guidelin Regulations.					
5	Maximum term of Options granted	One year from the date of vesting.					
1 6	Source of Shares	Primary					
		Fillidiy					
7	Variation in terms of Options		None				
8	Method used for accounting of share-based payment plans	The employee benefit expense pertaining to share-based payments has be calculated using the fair value method of accounting for Options issued under Company's ESOP scheme 2014. The employee benefit expense as per the fair value method for the financial year 2022-23 is Nil (2021-22: Nil).					
9	Weighted average exercise prices and weighted average fair values of Options whose exercise price either equals or exceeds or is less than the market price of the stock.	, ,					
10	Summary of status of Options						
	Particulars	Ac at 21	March 2023	As 2	t 31 March 2022		
	rai ticulai s	No. of	Weighted Average	No. of	Weighted Average		
		Options	Exercise Prices in ₹	Options	Exercise Prices in		
	Outstanding at the beginning of the year	-	-	89,499	85		
	Add: Granted during the year	-	-	-			
	Less: Lapsed during the year	-	-	89,499			
	Less: Exercised during the year	-	-	-			
	Outstanding at the end of the year	-	-	-			
	Options exercisable at the end	-	-	-			
	of the year	_					
11							



Section 186 (4) of the Companies Act, 2013 Amount of loans / advances in nature of loans o	utstanding from sub	sidiaries as at 31	March 2023, on a st	tandalone basis.
	As at		As	at
	31 Marc	h 2023	31 Marc	h 2022
	Maximum amount outstanding	Balance outstanding	Maximum amount outstanding	Balance outstanding
	during the year	as on 31 March 2023	during the year	as on 31 March 2022
Subsidiaries and Associate				
AB Holdings Private Limited	234.36	234.36	281.74	234.00
Multi Hotels Limited	1,247.33	1,247.33	1,126.32	1,126.32
Royal Orchid Maharashtra Private Limited	254.74	254.74	254.37	254.37
Royal Orchid Associated Hotels Private Limited	224.08	224.08	224.08	224.08
Ksheer Sagar Developers Private Limited ¹	696.84	696.84	696.84	696.84
J.H. Builders Private Limited	15.34	15.34	15.34	15.34
Raj Kamal Buildcon Private Limited	14.70	14.70	14.70	14.70
Ksheer Sagar Buildcon Private Limited	14.68	14.68	14.68	14.68
 Note:				

54	Contingent liabilities
	Claims against the Company not acknowledged as debt:
(i)	The Company has been named as a defendant in a suit filed in mid 2008 by Kamat Hotels (India) Limited ('the plaintiff' or "Kamat Hotels") with Bombay High Court restraining the alleged use of the trademark of the Company and a relief of a permanent injunction restraining the Company from using the trademark 'Orchid'. The Company had filed an application seeking an interim injunction while the above proceedings are pending. The Bombay High Court vide its interim order dated 05 April 2011, has allowed the Company to continue to operate its current hotels as on that date but has restrained the Company from opening new hotels under the said brand. However, the Division bench of the Bombay High Court vide its order dated 06 May 2011 has partially stayed operation of the said Order and allowed opening of one of Company's proposed hotels in Vadodara under the 'Royal Orchid' brand. During the year ended 31 March 2014, the Company has obtained two favorable rulings from the Intellectual Property Appellate Board ("IPAB"). Kamat Hotels had preferred to appeal the ruling of IPAB in Madras High Court. The Madras High Court has passed orders cancelling the registration in Class 42 of Trademarks Act and the Company has filed a Special Leave Petition "SLP" with the Honorable Supreme Court in 2015. Reply to SLP was filed by Kamat Hotels in the form of Counter affidavit and the Company has filed a Rejoinder in the form of an affidavit. The matter was partly heard by the Honorable Supreme Court in April and May of 2017 and has advised Kamat Hotels to consider the options for settlement by displaying the disclaimers on the Websites regarding the disassociation between the two brands. On 13 February 2018, the Supreme Court dismissed the SLP filed by the Company and consequently, the Company has filed a Chamber Appeal against the said Order which was listed on August 3, 2018. The Chamber accepted the clarification filed by the Company. Therefore, the management believes that the outcome of SLP affects only the registration of the tr
(ii)	The Company has been named as a defendant in two civil suits on a portion of land taken on lease from the Karnataka State Tourism Development Corporation ("KSTDC") for the operation of the Hotel Royal Orchid Regenta, Bangalore, which is adjacent to the hotel premises. One of the civil suit has been settled in favour of the Company, against which an appeal before the High Court of Karnataka, is pending and in the other matter the Company has an injunction against the other party. Management believes that these cases are not material and will not adversely affect its operations.
(iii)	The Company received tax demand including interest, from the Indian tax authorities for payment of ₹ 277.54 for financial years 2010-11 and 2017-18 (31 March 2022: ₹ 504.99 for financial years 2008-09, 2010-11 and 2017-18) arising on denial of certain expenditures and disallowances made under section 14A for exempt incomes. Currently, the matter for financial year 2010-11 is pending before the Income Tax Appellate Tribunal (ITAT). And for the financial year 2017-18, the hearing is pending before the Commissioner of Income Tax (Appeals) [CIT(A)]. The Company is contesting all the above demands and the management believes that the final outcome of all the disputes would be in favour of the Company and will not have any material adverse effect on the financial position and results of
(iv)	operations. The Company had filed a contempt petition against another party from whom shares of a subsidiary was purchased, for not complying with the consent terms agreed before the Bombay High Court in relation to providing second right of way
	to the immovable property held by the said subsidiary in which the Company had made an investment. During the year, the Company has disposed its interest in this subsidiary and accordingly has written back the provision created by the Company amounting to ₹250. While the contempt petition is still being contested, the Company has obtained a legal opinion basis which the Company is of the view that this amount will not be payable.

55	Guarantee and Support letters
	The Company has given guarantees to financial institutions, banks for loans sanctioned to subsidiary / associate amounting to ₹ 6,797 (31 March 2022: ₹ 6,845).
	The Company has given letter of support to two of its subsidiary / associate (Icon Hospitality Private Limited and Ksheer Sagar Developers Private Limited) during the current year.



56	Leases							
	Where the Company is a lessee							
	The Company's significant leasing arrangements ar business	e in respect of leases for buildings ar	nd land for running th	eir hotel				
	These premises are generally rented on lease term are no subleases.	ranging from 11 months to 30 years	and with escalation o	clause. There				
(i)	Set out below are the carrying amounts of right-	of-use assets recognised and the mo	ovements during the	period:				
		Land	Building	Total				
	As at 01 April 2021	325.78	3,256.59	3,582.3				
	Additions	-	1,931.46	1,931.4				
	Depreciation expense	(10.38)	(486.73)	(497.11				
	As at 31 March 2022	315.40	4,701.32	5,016.7				
	Additions		2,147.31	2,147.3				
	Depreciation expense	(10.38)	(767.46)	(777.84				
	As at 31 March 2023	305.02	6,081.17	6,386.1				
(ii)	Set out below are the carrying amounts of lease period:	liabilities (included in note 24 & 29) and the movement	s during the				
		Land	Building	Total				
	As at 01 April 2021	33.64	4,018.21	4,051.8				
	Additions	-	1,893.96	1,893.9				
	Accretion of interest	3.34	354.90	358.2				
	Payment	(2.93)	(350.09)	(353.02				
	Reclassified to trade payables *	-	(417.63)	(417.63				
	As at 31 March 2022	34.05	5,499.35	5,533.4				
	Additions	-	2,068.50	2,068.5				
	Accretion of interest	3.38	559.74	563.1				
	Payment	(2.93)	(1,071.87)	(1,074.80				
	Reclassified to trade payables *	-	(139.21)	(139.21				
	As at 31 March 2023	34.49	6,916.51	6,951.0				
	* Outstanding rent for one premise is reclassified t is litigated. The effective interest rate for lease liabilities is 8.	• •	,	ase agreement				

	As at	As at
	31 March 2023	31 March 2022
T.		
Lease payments		
Not later than one year	1,210.32	1,459.48
Later than one year and not later than five years	5,511.73	5,433.94
Later than five years	2,713.92	2,816.68
Less: Future finance expense	(2,484.96)	(4,176.71)
	6,951.01	5,533.40
	<u> </u>	,
	Year ended	Year ended
	31 March 2023	31 March 2022
Depreciation on right of use assets	777 84	<i>1</i> 07 11
Depreciation on right of use assets	777.84	497.11 358.24
Interest on lease liabilities	777.84 563.12 944.78	358.24
	563.12	
Interest on lease liabilities Expenses relating to revenue share agreements	563.12 944.78 300.00	358.24 490.40 180.00
Interest on lease liabilities Expenses relating to revenue share agreements	563.12 944.78	358.24 490.40
Interest on lease liabilities Expenses relating to revenue share agreements Expenses relating to short term leases	563.12 944.78 300.00 Year ended	358.24 490.40 180.00 Year ended
Interest on lease liabilities Expenses relating to revenue share agreements	563.12 944.78 300.00 Year ended	358.24 490.40 180.00 Year ended
Interest on lease liabilities Expenses relating to revenue share agreements Expenses relating to short term leases	563.12 944.78 300.00 Year ended	358.24 490.40 180.00 Year ended



Summary of significant accounting policies and other explanatory information (Cont'd) (All amounts are in Indian Rupees (F) Lakhs, unless otherwise stated)

57	Revenue from Contracts with Customers					
	The Company's revenue primarily comprises of Revenue from Hotel operation revenue disaggregated by type of revenue stream and by reportable segment:		presents Company's			
		Year ended	Year ended			
		31 March 2023	31 March 2022			
(i)	Revenue based on product and services					
	Room nights	9,392.07	3,722.81			
	Food and beverages	6,148.44	3,383.04			
	Other services	443.22	215.49			
	Management and consultancy services	1,010.89	652.56			
		16,994.62	7,973.90			
(ii)	Revenue based on geography					
	India	16,994.62	7,973.90			
	Overseas	-	-			
		16,994.62	7,973.90			
(iii)	Revenue based on timing of recognition					
	At a point in time	16,994.62	7,973.90			
	Over time	-	-			
		16,994.62	7,973.90			
	Ind AS 115 also requires disclosure of 'revenue recognised in the reporting period balance at the beginning of the period' and 'revenue recognised in the reposatisfied (or partially satisfied) in previous periods. Same has been disclosed a	orting period from per as below:	formance obligations			
		As at	As at			
		31 March 2023	31 March 2022			
	Assets and liabilities related to contracts with customers					
	Contract assets					
	Trade receivables	2,304.72	1,289.65			
	Unbilled revenue	-	-			
		2,304.72	1,289.65			
	Contract liabilities					
	Revenue received in advance	157.84	190.89			
		157.84	190.89			
	Revenue recognised from Revenue received in advance at the beginning of the year	190.89	157.36			
	T	190.89	157.36			
	Trade receivables are recorded when the right to consideration becomes unco		137,36			
	Contract liabilities primarily relate to the Company's obligation to transfer g Company has invoiced the customer or received advances from the customer f are recognised as revenue as the Company performs under the contract.	oods or services to cur or rendering of service	stomer for which the es. Contract liabilities			

58	Corporate Social Resonsibility (CSR)
	The Company has incurred CSR expenses mainly

The Company has incurred CSR expenses mainly towards promoting education, mid-day meals, women empowerment, setting up old age homes and setting up homes for orphans which are specified in Schedule VII of the Companies Act, 2013.

	Year ended	Year ended
	31 March 2023	31 March 202
Gross amount required to be spent during the year	-	
Amount spent during the year	-	(
In cash		
(i) Construction / acquisition of any asset	-	
(ii) On purposes other than (i) above	-	
Yet to be paid in cash		
(i) Construction / acquisition of any asset	-	
(ii) On purposes other than (i) above	-	



59	Ratio analysi	S					
	Ratio	Numerator	Denominator	31 March 2023	31 March 2022	% Change	Reason for variance
	Current ratio	Current Assets	Current Liabilities	1.34	1.19	12%	NA
	Debt- Equity Ratio	Total Debt	Shareholder's Equity	0.26	0.32	-21%	NA
	Debt Service Coverage Ratio	Earning for Debt Service = Net Profit after taxes + Depreciation and amortization expense + Interest	Debt service = Interest + Principal Repayments	4.74	2.74	73%	Debt service coverage rati increased due to increase in cash operating earnings on account of increase in net profit after tax due to improvement in operations of the Company.
	Return on Equity ratio	Net Profits after taxes	Average Shareholder's Equity	0.14	(0.00)	-3194%	Variance in the given ratio is primarily due to increase in net profit after tax which is on account of improvement in the operations of the Company.
	Inventory Turnover ratio	Food and beverages consumed	Average Inventory	17.27	11.90	45%	Increased operations during the year resulted in higher consumption by guests resulting in higher inventory turnover.
	Trade Receivable Turnover Ratio	Net sales = Total sales - sales return	Average Trade Receivable	10.09	8.52	18%	NA
	Trade Payable Turnover Ratio	Purchases during the year + Operating expenses	Average Trade Payables	2.81	1.59	77%	Increased operations during the year resulted in higher purchases and increase in other expenses being incurred in the current year resulting in the increase in the trade payables turnover ratio.
	Net Capital Turnover Ratio	Net sales = Total sales - sales return	Working capital = Current assets - Current liabilities	9.24	7.81	18%	NA
	Net Profit ratio	Net Profits after taxes	Net sales = Total sales - sales return	0.16	(0.01)	-1759%	Net profit ratio improved due to an increase in net profit after tax from improvement in operations of the Company.
	Return on Capital Employed	Earnings before interest and taxes	Capital Employed = Tangible Net Worth + Total Debt + Deferred Tax Liability	0.19	0.04	364%	Return on capital employed improved with improvement in operating margins during the year.
	Notes						
1	Reasons for v		ovided for ratios that I				
3		Capital, Instruments	d is after including oth entirely equity in nat				derive Average
4	Average Shar ended 31 Mar	eholder's Equity, Averch 2023 have been a	arrived at using the av	erage values a	s at 31 March	2023 and 31	Payables for the year March 2022 and for 31
		ave been arrived at re not applicable to	using the average valu			31 March 20	21.



Summary of significant accounting policies and other explanatory information (Cont'd)

(All amounts are in Indian Rupees (₹) Lakhs, unless otherwise stated)

60	Other Statutory Information
1	The Company has not advanced or loaned or invested funds to any other person(s) or entity(ies), including foreign entities (Intermediaries) with the understanding that the Intermediary shall:
(a)	directly or indirectly lend or invest in other persons or entities identified in any manner whatsoever by or on behalf of the company (Ultimate Beneficiaries) or
(b)	provide any guarantee, security or the like to or on behalf of the Ultimate Beneficiaries
2	The Company has not received any fund from any person(s) or entity(ies), including foreign entities (Funding Party) with the understanding (whether recorded in writing or otherwise) that the Company shall:
(a)	directly or indirectly lend or invest in other persons or entities identified in any manner whatsoever by or on behalf of the Funding Party (Ultimate Beneficiaries) or
(b)	provide any guarantee, security or the like on behalf of the Ultimate Beneficiaries.
3	The Company has reviewed transactions to identify if there are any transactions with struck off Companies. To the extent information is available on struck off Companies, there are no transactions with struck off Companies.
4	The Company does not have any Benami property, where any proceeding has been initiated or pending against the Company for holding any Benami property.
5	The Company does not have any charges or satisfaction which is yet to be registered with ROC beyond the statutory period.
6	The Company has not traded or invested in Crypto currency or Virtual Currency during the financial year.
7	The Company does not have any such transaction which is not recorded in the books of accounts that has been surrendered or disclosed as income during the year in the tax assessments under the Income Tax Act, 1961 (such as, search or survey or any other relevant provisions of the Income Tax Act, 1961).

The Securities and Exchange Board of India (SEBI) on 31 March 2023 issued an Interim Order cum Show Cause Notice to the Company, its Managing Director, a Director and its Chief Financial officer (collectively called 'Noticees') for not considering Ksheer Sagar Developers Private Limited ('KSDPL') as a subsidiary of Royal Orchid Hotels Limited and treating it as an associate and thereby overstating the consolidated net profit of the Royal Orchid Group and misrepresenting the consolidated financial statements for the financial year ended 31 March 2022. The interim order has directed the Company to restate its consolidated financial statements for the year ended 31 March 2022 and prepare its consolidated financial statements for the year ended 31 March 2023 after considering KSDPL as a subsidiary.

The order also contains show cause notices to show cause as to why suitable directions/prohibitions under Sections 11 (1), 11 (4) and 11B (1) of SEBI Act should not be issued against the Noticees. The order also contains show cause notices to show cause as to why inquiry should not be held in terms of Rule 4 of Securities and Exchange Board of India (Procedure for Holding Inquiry and Imposing Penalties) Rules, 1995 and penalty be not imposed on them under Sections 11 (4A) and 11 B (2) read with Section 15HA and/or 15HB of the SEBI Act, 1992 for the above alleged violations of provisions of the SEBI Act, LODR Regulations and PFUTP Regulations.

The Company, its Board and its Audit Committee had carried out a detailed evaluation of the above order cum show cause notice and on the advice from its legal counsel had filed an appeal with the Securities Appellate Tribunal ('SAT') against the order cum show cause notice issued by SEBI. The SAT on 9 May 2023 has stayed the effect and operation of the order cum show cause notice issued by SEBI till 30 June 2023.

In the previous year, the management had assessed that due to change in the composition of the Board of Directors of the aforesaid investee company, the Holding Company lost control of the investee company and had accounted for such 'loss of control' in accordance with the 'control assessment' principles enunciated under Ind AS 110, Consolidated Financial Statements and accordingly the management is of the view that SEBI's contention, as included in the aforesaid interim order is not tenable.

Based on the Managements evaluation of loss of control and that the above mentioned Interim Order cum Show Cause Notice has been stayed by the SAT, no adjustments, as directed by the said order, have been considered in the consolidated financial statements/results of the Company for the year ended 31 March 2023. Accordingly, no adjustments are considered necessary in respect of classification of the said investment and provision for penalties, if any, in these standalone financial statements.

62	Approval of Financial Statements
	The financial statements were approved for issue by the board of directors on 30 May 2023.
	See accompanying notes forming part of these standalone financial statements.
	As per our report of even date.

For Walker Chandiok & Co LLP For and on behalf of the Board of Directors of Royal Orchid Hotels Limited

Chartered Accountants

Firm's Pagistration No.: 001076N/N50001

Firm's Registration No.: 001076N/N500013

Hemant Maheshwari Chander K Baljee Keshav Baljee Amit Jaiswal Dr. Ranabir Sanyal Partner Managing Director Director Chief Financial Officer Company Secretary DIN: 00081844 DIN: 00344855 Membership No.: 096537 MM No. F7814 Bengaluru Bengaluru Bengaluru Bengaluru Bengaluru 30 May 2023 30 May 2023 30 May 2023 30 May 2023 30 May 2023



Independent Auditor's Report

To the Members of Royal Orchid Hotels Limited Report on the Audit of the Consolidated Financial Statements

Opinion

- 1. We have audited the accompanying consolidated financial statements of Royal Orchid Hotels Limited ('the Holding Company') and its subsidiaries (the Holding Company and its subsidiaries together referred to as 'the Group') and its associate, as listed in Annexure 1, which comprise the Consolidated Balance Sheet as at 31 March 2023, the Consolidated Statement of Profit and Loss (including Other Comprehensive Income), the Consolidated Cash Flow Statement, the Consolidated Statement of Changes in Equity for the year then ended and notes to the consolidated financial statements, including a summary of the significant accounting policies and other explanatory information.
- 2. In our opinion and to the best of our information and according to the explanations given to us and based on the consideration of the reports of the other auditors on separate financial statements and on the other financial information of the subsidiaries and associate the aforesaid consolidated financial statements give the information required by the Companies Act, 2013 ('the Act') in the manner so required and give a true and fair view in conformity with the Indian Accounting Standards ('Ind AS') specified under section 133 of the Act, read with the Companies (Indian Accounting Standards) Rules, 2015, and other accounting principles generally accepted in India of the consolidated state of affairs of the Group and its associate as at 31 March 2023, their consolidated profit (including other comprehensive income), consolidated cash flows and the consolidated changes in equity for the year ended on that date.

Basis for Opinion

3. We conducted our audit in accordance with the Standards on Auditing specified under section 143(10) of the Act. Our responsibilities under those standards are further described in the Auditor's Responsibilities for the Audit of the Consolidated Financial Statements section of our report. We are independent of the Group and its associate in accordance with the Code of Ethics issued by the Institute of Chartered Accountants of India ('ICAI') together with the ethical requirements that are relevant to our audit of the consolidated financial statements under the provisions of the Act and the rules thereunder, and we have fulfilled our other ethical responsibilities in accordance with these requirements and the Code of Ethics. We believe that the audit evidence we have obtained together with the audit evidence obtained by the other auditors in terms of their reports referred to in paragraph 16 of the Other Matter section below, is sufficient and appropriate to provide a basis for our opinion.

Emphasis of Matter - Interim order cum show cause notice issued by SEBI

4. We draw attention to Note 64 to the accompanying Consolidated Financial Statements, which describes that an 'interim order cum show cause notice' dated 31 March 2023 was issued by the Securities and Exchange Board of India ('SEBI') to the Holding Company, its Managing Director, Director and Chief Financial Officer regarding alleged incorrect accounting of 'loss of control' with respect to an erstwhile subsidiary of the Holding Company, Ksheer Sagar Developers Private Limited ('KSDPL'), in the previous year ended 31 March 2022. The Holding Company has filed an appeal before the Securities Appellate Tribunal ('SAT') against the interim order which has been stayed by the SAT and the matter is yet to be adjudicated upon. As further described in aforementioned note, the management is of the view that evaluation of 'loss of control' and classification of KSDPL as an associate during the year ended 31 March 2022 is appropriate in accordance with the 'control assessment' principles enunciated under Ind AS 110, Consolidated Annual Financial Statements and accordingly, no adjustments are required to be made in respect of this matter in the accompanying Consolidated Financial Statements. Our opinion is not modified in respect of this matter

Key Audit Matter

5. Key audit matters are those matters that, in our professional judgment and based on the consideration of the reports of the other auditors on separate financial statements of the subsidiaries and associate, were of most significance in our audit of the consolidated financial statements of the current period. These matters were addressed in the context of our audit of the consolidated financial statements as a whole, and in forming our opinion thereon, and we do not provide a separate opinion on these matters.



6. We have determined the matter described below to be the key audit matters to be communicated in our report.

Key audit matter

Impairment assessment of non-current assets including goodwill in subsidiaries and investment in associate

As disclosed in Note 3, 4, 6, 7, 8, 9, 10, 11, 12, 13 and 22, the consolidated financial statements of the Group as at 31 March 2023 include Property, plant and equipment and intangible assets including Capital Work-in-progress of ₹9,113.60 lakhs, goodwill of ₹1,763.97 lakhs, loans of ₹696.84 lakhs, other financial and non-financial non-current assets aggregating to ₹1,135.73 lakhs and Assets held for sale of ₹1,687.11 lakhs (net of impairment of ₹603.05 Lakhs) held by the subsidiaries of the Group and investments of ₹2,661.25 lakhs in associate held by the Holding Company (hereinafter collectively referred to as "assets").

During the year ended 31 March 2023, the management has identified that indicators exist that requires the management to test the carrying value of such assets for possible impairment in accordance with the requirements of Ind AS 36, Impairment of Assets ('Ind AS 36'). This is in addition to the requirement of annual test of impairment that the management performs on goodwill outstanding as at year end by computing value-in-use of the cash generating units ('CGUs') to which such goodwill is allocated.

Management's assessment of the recoverable amount of the aforesaid assets requires estimation and judgement around assumptions used in the Discounted Cash Flow valuation model adopted by the Company for the purpose, primarily around, estimated growth in the operations in the form of occupancy rate and room rates to assess ability to generate cash profits in the future, the discount rates applied in the model and fair value of immovable properties. Changes to such assumptions could lead to material changes in estimated recoverable amounts, resulting in impairment of the assets pertaining to the subsidiary companies reflected in the accompanying consolidated financial statements of the Group.

Considering the significance of the amounts involved, and auditor attention required to test the appropriateness of accounting estimate that involves high estimation uncertainty and significant management judgement, this matter has been determined to be a key audit matter for the current year audit

How our audit addressed the key audit matter

Our audit procedures included, but were not limited to, the following:

- Obtained an understanding of the management process for identification of possible impairment indicators and process performed by the management for impairment testing;
- Evaluated the design and implementation of relevant controls and tested the operating effectiveness of such internal controls which inter-alia include controls around identification of CGUs, the reasonableness of input data considered and assumptions made in determining the recoverable value of assets;
- 3. Obtained the impairment assessment prepared by the Management for the assets and performed the following procedures:
- Held discussions with the Company/Subsidiaries'/Associate's personnel to understand management's rationale of identification of CGUs and to identify additional factors, if any, which, in our professional judgement, should have been considered in determination of recoverable value of the assets.
- Assessed the competence, independence and objectivity of the management's experts involved in determining recoverable value of the assets, as applicable.
- Involved our internal valuation specialists to assess the appropriateness of the methodology applied in determining the recoverable amount and test the key valuation assumptions considered by the Management in such models.
- Tested the mathematical accuracy of the management computations of cash flows and sensitivity analysis.
- Reconciled the cash flows to the business plans approved by the respective Board of Directors of the identified investee companies/CGUs.
- Evaluated key assumptions in management's valuation models used to determine recoverable amount including assumptions of projected adjusted EBITDA, growth rate and assessed the forecasts considering our understanding of the business and industry based on internal and external sources of information..
- Performed independent sensitivity analysis of aforesaid key assumptions to assess the effect of reasonably possible variations on the current estimated recoverable amount for respective CGUs to evaluate sufficiency of headroom between recoverable value and carrying amounts.

Evaluated the appropriateness and adequacy of the disclosures made in the consolidated financial statements in respect of aforesaid matter in accordance with the requirements of the accounting standards.



Information other than the Consolidated Financial Statements and Auditor's Report thereon

7. The Holding Company's Board of Directors are responsible for the other information. The other information comprises the information included in the Annual Report, but does not include the consolidated financial statements and our auditor's report thereon. The Annual Report is expected to be made available to us after the date of this auditor's report.

Our opinion on the consolidated financial statements does not cover the other information and we will not express any form of assurance conclusion thereon.

In connection with our audit of the consolidated financial statements, our responsibility is to read the other information identified above when it becomes available and, in doing so, consider whether the other information is materially inconsistent with the consolidated financial statements or our knowledge obtained in the audit or otherwise appears to be materially misstated.

When we read the Annual Report, if we conclude that there is a material misstatement therein, we are required to communicate the matter to those charged with governance.

Responsibilities of Management and Those Charged with Governance for the Consolidated Financial Statements

- The accompanying consolidated financial statements have been approved by the Holding Company's Board of Directors. The Holding Company's Board of Directors are responsible for the matters stated in section 134(5) of the Act with respect to the preparation and presentation of these consolidated financial statements that give a true and fair view of the consolidated financial position, consolidated financial performance including other comprehensive income, consolidated changes in equity and consolidated cash flows of the Group including its associates and joint ventures in accordance with the Ind AS specified under section 133 of the Act read with the Companies (Indian Accounting Standards) Rules, 2015, and other accounting principles generally accepted in India. The Holding Company's Board of Directors are also responsible for ensuring accuracy of records including financial information considered necessary for the preparation of consolidated Ind AS financial statements. Further, in terms of the provisions of the Act the respective Board of Directors of the companies included in the Group, and its associate company covered under the Act are responsible for maintenance of adequate accounting records in accordance with the provisions of the Act for safeguarding the assets of the Group and for preventing and detecting frauds and other irregularities; selection and application of appropriate accounting policies; making judgments and estimates that are reasonable and prudent; and design, implementation and maintenance of adequate internal financial controls, that were operating effectively for ensuring the accuracy and completeness of the accounting records, relevant to the preparation and presentation of the financial statements that give a true and fair view and are free from material misstatement, whether due to fraud or error. These financial statements have been used for the purpose of preparation of the consolidated financial statements by the Board of Directors of the Holding Company, as aforesaid.
- 9. In preparing the consolidated financial statements, the respective Board of Directors of the companies included in the Group and of its associate are responsible for assessing the ability of the Group and of its associate to continue as a going concern, disclosing, as applicable, matters related to going concern and using the going concern basis of accounting unless the Board of Directors either intend to liquidate the Group or to cease operations, or has no realistic alternative but to do so.
- 10. Those respective Board of Directors are also responsible for overseeing the financial reporting process of the companies included in the Group and of its associate.

Auditor's Responsibilities for the Audit of the Consolidated Financial Statements

- 11. Our objectives are to obtain reasonable assurance about whether the consolidated financial statements as a whole are free from material misstatement, whether due to fraud or error, and to issue an auditor's report that includes our opinion. Reasonable assurance is a high level of assurance but is not a guarantee that an audit conducted in accordance with Standards on Auditing will always detect a material misstatement when it exists. Misstatements can arise from fraud or error and are considered material if, individually or in the aggregate, they could reasonably be expected to influence the economic decisions of users taken on the basis of these consolidated financial statements.
- 12. As part of an audit in accordance with Standards on Auditing specified under section 143(10) of the Act we exercise professional judgment and maintain professional skepticism throughout the audit. We also:
- Identify and assess the risks of material misstatement of the consolidated financial statements, whether due to fraud or error, design and perform audit procedures responsive to those risks, and obtain audit evidence that is sufficient and appropriate to provide a basis for our opinion. The risk of not detecting a material misstatement resulting from fraud is higher than for one resulting from error, as fraud may involve collusion, forgery, intentional omissions, misrepresentations, or the override of internal control;
- Obtain an understanding of internal control relevant to the audit in order to design audit procedures that are appropriate in the circumstances. Under section 143(3)(i) of the Act we are also responsible for expressing our opinion on whether the Holding Company has adequate internal financial controls with reference to financial statements in place and the operating effectiveness of such controls;
- Evaluate the appropriateness of accounting policies used and the reasonableness of accounting estimates and related disclosures made by management;



- Conclude on the appropriateness of Board of Directors' use of the going concern basis of accounting and, based on the audit evidence obtained, whether a material uncertainty exists related to events or conditions that may cast significant doubt on the ability of the Group and its associates and joint ventures to continue as a going concern. If we conclude that a material uncertainty exists, we are required to draw attention in our auditor's report to the related disclosures in the financial statements or, if such disclosures are inadequate, to modify our opinion. Our conclusions are based on the audit evidence obtained up to the date of our auditor's report. However, future events or conditions may cause the Group and its associate to cease to continue as a going concern;
- Evaluate the overall presentation, structure and content of the financial statements, including the disclosures, and whether the financial statements represent the underlying transactions and events in a manner that achieves fair presentation; and
- Obtain sufficient appropriate audit evidence regarding the financial information/ financial statements of the entities
 or business activities within the Group, and its associate, to express an opinion on the consolidated financial
 statements. We are responsible for the direction, supervision and performance of the audit of financial statements of
 such entities included in the financial statements, of which we are the independent auditors. For the other entities
 included in the financial statements, which have been audited by the other auditors, such other auditors remain
 responsible for the direction, supervision and performance of the audits carried out by them. We remain solely
 responsible for our audit opinion.
- 13. We communicate with those charged with governance regarding, among other matters, the planned scope and timing of the audit and significant audit findings, including any significant deficiencies in internal control that we identify during our audit.
- 14. We also provide those charged with governance with a statement that we have complied with relevant ethical requirements regarding independence, and to communicate with them all relationships and other matters that may reasonably be thought to bear on our independence, and where applicable, related safeguards.
- 15. From the matters communicated with those charged with governance, we determine those matters that were of most significance in the audit of the financial statements of the current period and are therefore the key audit matters. We describe these matters in our auditor's report unless law or regulation precludes public disclosure about the matter or when, in extremely rare circumstances, we determine that a matter should not be communicated in our report because the adverse consequences of doing so would reasonably be expected to outweigh the public interest benefits of such communication.

Other Matter

16. We did not audit the financial statements of thirteen subsidiaries, whose financial statements reflect total assets of ₹ 10,112.76 lakhs and net assets of ₹ 5,029.00 lakhs as at 31 March 2023, total revenues of ₹2,904.77 lakhs and net cash inflows amounting to ₹1,513.14 lakhs for the year ended on that date, as considered in the consolidated financial statements. The consolidated financial statements also include the Group's share of net profit (including other comprehensive income) of ₹ 228.50 lakhs for the year ended 31 March 2023, as considered in the consolidated financial statements, in respect of one associate, whose financial statements have not been audited by us. These financial statements have been audited by other auditors whose reports have been furnished to us by the management and our opinion on the consolidated financial statements, in so far as it relates to the amounts and disclosures included in respect of these subsidiaries and associate, and our report in terms of sub-section (3) of section 143 of the Act in so far as it relates to the aforesaid subsidiaries and associates, are based solely on the reports of the other auditors.

Further, of these subsidiaries and associate, one subsidiary is located outside India whose financial statements and other financial information have been prepared in accordance with accounting principles generally accepted in its respective country and which have been audited by other auditors under generally accepted auditing standards applicable in its respective country. The Holding Company's management has converted the financial statements of such subsidiary, located outside India from accounting principles generally accepted in their respective country to accounting principles generally accepted in India. We have audited these conversion adjustments made by the Holding Company's management. Our opinion on the consolidated financial statements, in so far as it relates to the amounts and disclosures included in respect of such subsidiary, located outside India, is based on the report of other auditors and the conversion adjustments prepared by the management of the Holding Company and audited by us.

Our opinion above on the consolidated financial statements, and our report on other legal and regulatory requirements

below, are not modified in respect of the above matters with respect to our reliance on the work done by and the reports of the other auditors.

Report on Other Legal and Regulatory Requirements

17. As required by section 197(16) of the Act based on our audit and on the consideration of the reports of the other auditors, referred to in paragraph 16, on separate financial statements of the subsidiaries and associate, we report that the Holding Company and one subsidiary company incorporated in India whose financial statements have been audited under the Act have paid remuneration to their respective directors during the year in accordance with the provisions of and limits laid down under section 197 read with Schedule V to the Act. Further, we report that fourteen subsidiary companies and one associate company incorporated in India whose financial statements have been audited under the Act have not paid or provided for any managerial remuneration during the year. Accordingly, reporting under section 197(16) of the Act is not applicable in respect of such subsidiary and associate companies.



- 18. As required by clause (xxi) of paragraph 3 of Companies (Auditor's Report) Order, 2020 ('the Order') issued by the Central Government of India in terms of section 143(11) of the Act, based on the consideration of the Order reports issued till date by us and by the respective other auditors as mentioned in paragraph 16 above, of companies included in the consolidated financial statements for the year ended 31 March 2023 and covered under the Act, refer Annexure III for details of qualifications and/or adverse remarks given by the respective auditors in the Order reports of such companies.
- 19. As required by section 143(3) of the Act, based on our audit and on the consideration of the reports of the other auditors on separate financial statements and other financial information of the subsidiaries and associate incorporated in India whose financial statements have been audited under the Act, we report, to the extent applicable, that:
- a) We have sought and obtained all the information and explanations which to the best of our knowledge and belief were necessary for the purpose of our audit of the aforesaid consolidated financial statements;
- b) In our opinion, proper books of account as required by law relating to preparation of the aforesaid consolidated financial statements have been kept so far as it appears from our examination of those books and the reports of the other auditors,;
- c) The consolidated financial statements dealt with by this report are in agreement with the relevant books of account maintained for the purpose of preparation of the consolidated financial statements;
- d) In our opinion, the aforesaid consolidated financial statements comply with Ind AS specified under section 133 of the Act read with the Companies (Indian Accounting Standards) Rules, 2015;
- e) On the basis of the written representations received from the directors of the Holding Company, its subsidiary companies and associate company and taken on record by the Board of Directors of the Holding Company, its subsidiary companies and associate company, respectively, and the reports of the statutory auditors of its subsidiary companies and associate company, covered under the Act, none of the directors of the Group companies and its associate company, are disqualified as on 31 March 2023 from being appointed as a director in terms of section 164(2) of the Act.
- f) With respect to the adequacy of the internal financial controls with reference to financial statements of the Holding Company, and its subsidiary companies, associate companies and joint venture companies covered under the Act, and the operating effectiveness of such controls, refer to our separate report in 'Annexure II' wherein we have expressed an unmodified opinion; and
- g) With respect to the other matters to be included in the Auditor's Report in accordance with Rule 11 of the Companies (Audit and Auditors) Rules, 2014 (as amended), in our opinion and to the best of our information and according to the explanations given to us and based on the consideration of the report of the other auditors on separate financial statements and other financial information of the subsidiaries and associate incorporated in India whose financial statements have been audited under the Act:
- i. The consolidated financial statements disclose the impact of pending litigations on the consolidated financial position of the Group, its associates and joint ventures as detailed in Note 55 to the consolidated financial statements;
- ii. The Holding Company, its subsidiary companies and associate company did not have any long-term contracts including derivative contracts for which there were any material foreseeable losses as at 31 March 2023;
- iii. There were no amounts which were required to be transferred to the Investor Education and Protection Fund by the Holding Company, its subsidiary companies and associate company covered under the Act, during the year ended 31 March 2023:
 - iv. a. The respective managements of the Holding Company, its subsidiary companies and associate company incorporated in India whose financial statements have been audited under the Act have represented to us and the other auditors of such subsidiaries and associate respectively that, to the best of their knowledge and belief, as disclosed in note 63 to the consolidated financial statements, no funds have been advanced or loaned or invested (either from borrowed funds or securities premium or any other sources or kind of funds) by the Holding Company or its subsidiary companies, its associate companies to or in any person(s) or entity(ies), including foreign entities ('the intermediaries'), with the understanding, whether recorded in writing or otherwise, that the intermediary shall, whether, directly or indirectly lend or invest in other persons or entities identified in any manner whatsoever by or on behalf of the Holding Company, or any such subsidiary companies, its associate companies or its joint venture companies ('the Ultimate Beneficiaries') or provide any guarantee, security or the like on behalf the Ultimate Beneficiaries;
 - b. The respective managements of the Holding Company, its subsidiary companies and associate company incorporated in India whose financial statements have been audited under the Act have represented to us and the other auditors of such subsidiaries and associate respectively that, to the best of their knowledge and belief, as disclosed in the note 63 to the accompanying consolidated financial statements, no funds have been received by the Holding Company or its subsidiary companies, or its associate companies or its joint venture companies from any person(s) or entity(ies), including foreign entities ('the Funding Parties'), with the understanding, whether recorded in writing or otherwise, that the Holding Company, or any such subsidiary companies, its associate company shall, whether directly or indirectly, lend or invest in other persons or entities identified in any manner whatsoever by or on behalf of the Funding Party ('Ultimate Beneficiaries') or provide any guarantee, security or the like on behalf of the Ultimate Beneficiaries; and



- c. Based on such audit procedures performed by us and that performed by the auditors of the subsidiaries and associate, as considered reasonable and appropriate in the circumstances, nothing has come to our or other auditors' notice that has caused us or the other auditors to believe that the management representations under sub-clauses (a) and (b) above contain any material misstatement.
- v. As stated in note x to the accompanying consolidated financial statements, the Board of Directors of the Holding Company have proposed final dividend for the year ended 31 March 2023 which is subject to the approval of the members at the ensuing Annual General Meeting. The dividend declared is in accordance with Section 123 of the Act to the extent it applies to declaration of dividend.
- vi. Proviso to Rule 3(1) of the Companies (Accounts) Rules, 2014 requires all companies which use accounting software for maintaining their books of account, to use such an accounting software which has a feature of audit trail, with effect from the financial year beginning on 1 April 2023 and accordingly, reporting under Rule 11(g) of Companies (Audit and Auditors) Rules, 2014 (as amended) is not applicable for the current financial year.

For Walker Chandiok & Co LLP Chartered Accountants Firm's Registration No.: 001076N/N500013

Hemant Maheshwari Partner Membership No.: 096537

UDIN: 23096537BGVERR2997

Bengaluru 30 May 2023



Annexure I to the Independent Auditor's Report of even date to the members of Royal Orchid Hotels Limited on the consolidated financial statements for the year ended 31 March 2023

List of entities included in the Statement

Subsidiary Companies

- 1) Icon Hospitality Private Limited
- 2) Cosmos Premises Private Limited
- 3) Maruti Comforts & Inn Private Limited
- 4) Raj Kamal Buildcon Private Limited
- 5) JH Builders Private Limited
- 6) Ksheer Sagar Buildcon Private Limited
- 7) Royal Orchid Associated Hotels Private Limited, Subsidiary of AB Holdings Private Limited
- 8) Royal Orchid Maharashtra Private Limited
- 9) Royal Orchid Hyderabad Private Limited
- 10) Royal Orchid Jaipur Private Limited
- 11) AB Holdings Private Limited
- 12) Royal Orchid Goa Private Limited
- 13) Royal Orchid Shimla Private Limited
- 14) Royal Orchid Mumbai Private Limited
- 15) Royal Orchid South Private Limited
- 16) Multi Hotels Limited

Associate

1) Ksheer Sagar Developers Private Limited



Annexure II to the Independent Auditor's Report of even date to the members of Royal Orchid Hotels Limited on the consolidated financial statements for the year ended 31 March 2023

Independent Auditor's Report on the internal financial controls with reference to financial statements under Clause (i) of Sub-section 3 of Section 143 of the Companies Act, 2013 ('the Act')

 In conjunction with our audit of the consolidated financial statements of Royal Orchid Hotels Limited ('the Holding Company') and its subsidiaries (the Holding Company and its subsidiaries together referred to as 'the Group'), and its associate as at and for the year ended 31 March 2023, we have audited the internal financial controls with reference to financial statements of the Holding Company, its subsidiary companies, its associate company, which are companies covered under the Act, as at that date.

Responsibilities of Management and Those Charged with Governance for Internal Financial Controls

2. The respective Board of Directors of the Holding Company, its subsidiary companies, its associate company, which are companies covered under the Act, are responsible for establishing and maintaining internal financial controls based on the internal financial controls with reference to financial statements criteria established by the Company considering the essential components of internal control stated in the Guidance Note on Audit of Internal Financial Controls over Financial Reporting issued by the Institute of Chartered Accountants of India. These responsibilities include the design, implementation and maintenance of adequate internal financial controls that were operating effectively for ensuring the orderly and efficient conduct of the Company's business, including adherence to the Company's policies, the safeguarding of its assets, the prevention and detection of frauds and errors, the accuracy and completeness of the accounting records, and the timely preparation of reliable financial information, as required under the Act.

Auditor's Responsibility for the Audit of the Internal Financial Controls with Reference to Financial Statements

- 3. Our responsibility is to express an opinion on the internal financial controls with reference to financial statements of the Holding Company, its subsidiary companies and its associate company, as aforesaid, based on our audit. We conducted our audit in accordance with the Standards on Auditing issued by the Institute of Chartered Accountants of India ('ICAI') prescribed under Section 143(10) of the Act, to the extent applicable to an audit of internal financial controls with reference to financial statements, and the Guidance Note on Audit of Internal Financial Controls Over Financial Reporting ('the Guidance Note') issued by the ICAI. Those Standards and the Guidance Note require that we comply with ethical requirements and plan and perform the audit to obtain reasonable assurance about whether adequate internal financial controls with reference to financial statements were established and maintained and if such controls operated effectively in all material respects.
- 4. Our audit involves performing procedures to obtain audit evidence about the adequacy of the internal financial controls with reference to financial statements and their operating effectiveness. Our audit of internal financial controls with reference to financial statements includes obtaining an understanding of such internal financial controls, assessing the risk that a material weakness exists, and testing and evaluating the design and operating effectiveness of internal control based on the assessed risk. The procedures selected depend on the auditor's judgement, including the assessment of the risks of material misstatement of the financial statements, whether due to fraud or error.
- 5. We believe that the audit evidence we have obtained and the audit evidence obtained by the other auditors in terms of their reports referred to in the Other Matter paragraph below, is sufficient and appropriate to provide a basis for our audit opinion on the internal financial controls with reference to financial statements of the Holding Company, its subsidiary companies and its associate company as aforesaid.

Meaning of Internal Financial Controls with Reference to Financial Statements

6. A company's internal financial controls with reference to financial statements is a process designed to provide reasonable assurance regarding the reliability of financial reporting and the preparation of financial statements for external purposes in accordance with generally accepted accounting principles. A company's internal financial controls with reference to financial statements include those policies and procedures that (1) pertain to the maintenance of records that, in reasonable detail, accurately and fairly reflect the transactions and dispositions of the assets of the company; (2) provide reasonable assurance that transactions are recorded as necessary to permit preparation of financial statements in accordance with generally accepted accounting principles, and that receipts and expenditures of the company are being made only in accordance with authorisations of management and directors of the company; and (3) provide reasonable assurance regarding prevention or timely detection of unauthorised acquisition, use, or disposition of the company's assets that could have a material effect on the financial statements.

Inherent Limitations of Internal Financial Controls with Reference to Financial Statements

7. Because of the inherent limitations of internal financial controls with reference to financial statements, including the possibility of collusion or improper management override of controls, material misstatements due to error or fraud may occur and not be detected. Also, projections of any evaluation of the internal financial controls with reference to financial statements to future periods are subject to the risk that the internal financial controls with reference to financial statements may become inadequate because of changes in conditions, or that the degree of compliance with the policies or procedures may deteriorate.



Annexure II to the Independent Auditor's Report of even date to the members of Royal Orchid Hotels Limited on the consolidated financial statements for the year ended 31 March 2023

Opinion

8. In our opinion and based on the consideration of the reports of the other auditors on internal financial controls with reference to financial statements of the subsidiary companies and associate company, the Holding Company, its subsidiary companies and its associate company, which are companies covered under the Act, have in all material respects, adequate internal financial controls with reference to financial statements and such controls were operating effectively as at 31 March 2023, based on the internal financial controls with reference to financial statements criteria established by the Company considering the essential components of internal control stated in the Guidance Note on Audit of Internal Financial Controls over Financial Reporting issued by the Institute of Chartered Accountants of India

Other Matter

9. We did not audit the internal financial controls with reference to financial statements insofar as it relates to twelve subsidiary companies, which are companies covered under the Act, whose financial statements reflect total assets of ₹ 7,741.58 lakhs and net assets of ₹ 4,008.44 as at 31 March 2023, total revenues of ₹ 2,904.77 lakhs and net cash inflows amounting to ₹ 1,518.42 lakhs for the year ended on that date, as considered in the consolidated financial statements. The consolidated financial statements also include the Group's share of net profit (including other comprehensive income) of ₹ 228.50 lakhs for the year ended 31 March 2023, in respect of one associate company, which are companies covered under the Act, whose internal financial controls with reference to financial statements have not been audited by us. The internal financial controls with reference to financial statements in so far as it relates to such subsidiary companies and associate company have been audited by other auditors whose reports have been furnished to us by the management and our report on the adequacy and operating effectiveness of the internal financial controls with reference to financial statements for the Holding Company, its subsidiary companies and its associate company, as aforesaid, under Section 143(3)(i) of the Act in so far as it relates to such subsidiary companies and associate company is based solely on the reports of the auditors of such companies. Our opinion is not modified in respect of this matter with respect to our reliance on the work done by and on the reports of the other auditors.

For Walker Chandiok & Co LLP Chartered Accountants

Firm's Registration No.: 001076N/N500013

Hemant Maheshwari

Partner

Membership No.: 096537 UDIN: 23096537BGVERR2997

Bengaluru 30 May 2023



Annexure III referred to in Paragraph 18 of the Independent Auditor's Report of even date to the members of Royal Orchid Hotels Limited on the consolidated financial statements for the year ended 31 March 2023

As required by clause (xxi) of paragraph 3 of Companies (Auditor's Report) Order, 2020 ('the Order') issued by the Central Government of India in terms of section 143(11) of the Act, based on the consideration of the Order reports issued till date by us and by the respective other auditors, of companies included in the consolidated financial statements for the year ended 31 March 2023 and covered under the Act, we report that:

A) Following are the qualifications/adverse remarks reported by us and the other auditors in the Order reports of the companies included in the consolidated financial statements for the year ended 31 March 2023 for which such Order reports have been issued till date and made available to us:

S No	Name	CIN	Holding Company / subsidiary / Associate	Clause number of the CARO report which is qualified or adverse
	Royal Orchid Hotels Limited	L55101KA1986PLC007392	Holding Company	Clause (iii) (c) and (d)
2	Royal Orchid Hotels Limited	L55101KA1986PLC007392	Holding Company	Clause (vii) (a) and (b)
3	Icon Hospitality Private Limited	U55101KA2003PTC03516	Subsidiary Company	Clause vii (b)
4	Icon Hospitality Private Limited	U55101KA2003PTC03516	Subsidiary Company	Clause ix (a)
5	Icon Hospitality Private Limited	U55101KA2003PTC03516	Subsidiary Company	Clause ix (a)
6	Icon Hospitality Private Limited	U55101KA2003PTC03516	Subsidiary Company	Clause (xvii)
7	Royal Orchid Associated Hotels Private Limited	U55101KA2006PTC040290	Subsidiary Company	Clause i (c)
8	Royal Orchid Associated Hotels Private Limited	U55101KA2006PTC040290	Subsidiary Company	Clause xiv (b)
9	Ksheer Sagar Developers Private Limited	U45201RJ1995PTC010120	Associate Company	Clause i (c)
10	Ksheer Sagar Developers Private Limited	U45201RJ1995PTC010120	Associate Company	Clause (xiv) (b)
11	Ksheer Sagar Developers Private Limited	U45201RJ1995PTC010120	Associate Company	Clause (xvii)
12	Ksheer Sagar Developers Private Limited	U45201RJ1995PTC010120	Associate Company	Clause (xix)
13	Royal Orchid Jaipur Private Limited	U05510KA2005PTC036813	Subsidiary Company	Clause (xiv) (b)
14	Ksheer Sagar Buildcon Private Limited	U45201RJ1995PTC010707	Subsidiary Company	Clause (xvii)
15	Raj Kamal Buildcon Private Limited	U45201RJ1995PTC010121	Subsidiary Company	Clause (xvii)
16	Royal Orchid Goa Private Limited	U55101KA2008PTC046679	Subsidiary Company	Clause (xvii)
17	Royal Orchid Hyderabad Private Limited	U55101KA2005PTC037198	Subsidiary Company	Clause (xvii)
18	Royal Orchid Maharashtra Private Limited	U55101KA2008PTC046681	Subsidiary Company	Clause (xvii)
19	J.H. Builders Private Limited	U45201RJ1995PTC010122	Subsidiary Company	Clause (xvii)
20	Royal Orchid Shimla Private Limited	U55100KA2008PTC046598	Subsidiary Company	Clause (xvii)
21	Royal Orchid South Private Limited	U55101KA2006PTC038712	Subsidiary Company	Clause (xvii)
22	Royal Orchid Mumbai Private Limited	U55101KA2009PTC049631	Subsidiary Company	Clause (xvii)



Consolidated Balance Sheet as at 31 March 2023

(All amounts are in Indian Rupees (F) Lakhs, unless otherwise stated

	Notes	As at	As at
ASSETS		31 March 2023	31 March 2022
Non-current assets			
(a) Property, plant and equipment	3	11,491.44	11,448.34
(b) Capital Work in progress	4	75.27	38.65
(c) Right-of-use assets	5	7,320.13	6,049.12
(d) Goodwill	6	1,763.97	1,763.97
(e) Other intangible assets	7	5.83	11.93
(f) Financial assets			
(i) Investments	8	2,661.25	2,432.75
(ii) Loans	9	697.40	696.84
(iii) Other financial assets	10	3,103.42	2,187.51
(g) Deferred tax assets (net)	11	715.73	850.82
(h) Non-current tax assets (net)	12	1,021.45	1,042.26
(i) Other non-current assets	13	216.93 29,072.82	60.37
Current seeds		29,072.82	26,582.56
Current assets (a) Inventories	14	225.43	192.35
(b) Financial assets	14	223.43	192.33
(i) Loans	15	58.40	232.00
(ii) Trade receivables	16	3,203.91	2,082.95
(iii) Cash and cash equivalents	17	4,034.66	1,887.34
(iv) Bank balances other than cash and cash equivalents	18	3,112.85	2,816.75
(v) Other financial assets	19	635.93	488.60
(c) Current tax assets (net)	20	5.34	5.96
(d) Other current assets	21	351.46	508.33
		11,627.98	8,214.28
Assets held-for-sale	22	1,687.10	1,482.34
TOTAL ASSETS		42,387.90	36,279.18
EQUITY AND LIABILITIES			
Equity			
(a) Equity share capital	23	2,742.52	2,742.52
(b) Other equity	24	14,554.13	9,776.94
		17,296.65	12,519.46
Equity attributable to owners of the Company			
Non-controlling interests		2,404.81	2,183.17
Liabilities		19,701.46	14,702.63
			_
Non-current liabilities			
(a) Financial liabilities			704424
(i) Borrowings	25	6,546.51	7,211.31
(ii) Lease liabilities (iii) Other financial liabilities	26 27	7,520.65 333.35	6,098.25 244.98
(b) Provisions	28	252.47	244.96
(c) Deferred tax liabilities (net)	29	39.40	45.76
(c) belefied tax flabilities (flet)		14,692.38	13.844.57
Current liabilities		14,072.50	13,044,37
(a) Financial liabilities			
(i) Borrowings	30	979.25	818.36
(ii) Lease liabilities	31	720.75	723.24
(iii) Trade payables	32		312 1
(a) Total Outstanding dues of micro & Small enterprises		21.92	52.90
(b) Total Outstanding dues of creditors other than micro & Small enterprises		3,686.21	3,767.94
(iv) Other financial liabilities	33	944.43	801.19
(b) Provisions	34	229.79	187.55
(c) Current tax liabilities (net)	35	66.72	14.40
(d) Other current liabilities	36	1,344.99	1,366.40
		7,994.06	7,731.98

This is the Consolidated Balance Sheet referred to in our report of even date.

For Walker Chandiok & Co LLP

Chartered Accountants Firm Registration no.: 001076N/N500013

For and on behalf of the Board of Directors of Royal Orchid Hotels Limited

Hemant Maheswari

Partner Membership No.: 096537

Bengaluru 30 May 2023

Chander K Baljee Managing Director DIN: 00081844 Bengaluru

30 May 2023

Keshav Baljee Director DIN: 00344855 Bengaluru 30 May 2023

Amit Jaiswal Chief Financial Officer Dr. Ranabir Sanyal Company Secretary MM No. F7814

Bengaluru 30 May 2023 Bengaluru 30 May 2023



Consolidated Statement of Profit and Loss for the year ended 31 March 2023

(All amounts are in Indian Rupees (₹) Lakhs, unless otherwise stated

	Notes	Year ended 31 March 2023	Year ended 31 March 2022
INCOME		<u> </u>	
Revenue from operations	37	26,354.88	13,852.39
Other income	38	1,613.88	1,740.74
Total income		27,968.76	15,593.13
EXPENSES			
Food and beverages consumed	39	2,671.73	1,727.99
Employee benefits expense	40	5,597.41	3,468.31
Finance costs	41	1,605.02	1,609.71
Depreciation and amortization expense	42	1,837.18 9,897.08	1,944.33 6,360.94
Other expenses	43		
Total expenses		21,608.42	15,111.28
Profit before exceptional items and tax		6,360.34	481.85
Exceptional items	44	-	2,505.34
Profit before tax		6,360.34	2,987.19
Tax expense	45		
Current tax		1,536.09	81.90
Deferred tax charge		130.44	226.83
		1,666.53	308.73
Share of profit of associate		228.50	-
Profit for the year		4,922.31	2,678.46
Other comprehensive income / (loss)			
Items that will be reclassified subsequently to profit or loss			
(a) Exchange difference on translation of foreign operations		77.15	33.48
Items that will not be reclassified to profit or loss:			
(a) Remeasurement losses in defined benefit plans		(2.35)	(27.74)
(b) Income tax	45	1.72	3.51
Other Comprehensive Income (net of tax)		76.52	9.25
Total Comprehensive Income for the year		4,998.83	2,687.71
Profit / (loss) for the year attributable to:			
Owners of the parent		4,702.50	2,936.47
Non-controlling interests		219.81	(258.01)
Other comprehensive (loss) / income for the year attributable to:			
Owners of the parent		74.69	15.42
Non-controlling interests		1.83	(6.17)
Total comprehensive income / (loss) for the year attributable to:	1	4 777 40	2.054.00
Owners of the parent Non-controlling interests		4,777.19 221.64	2,951.89 (264.18)
	1	221.04	(204.10)
Earnings per equity share of ₹ 10 each Basic and Diluted	46	17.15	10.71
Summary of significant accounting policies	2		10.71
, ,			
See accompanying notes forming part of these consolidated financial state	ements.		

This is the Consolidated Statement of Profit and Loss referred to in our report of even date.

For Walker Chandiok & Co LLP For and on behalf of the Board of Directors of Royal Orchid Hotels Limited

Chartered Accountants
Firm Registration no.: 001076N/N500013

Hemant MaheswariChander K BaljeeKeshav BaljeeAmit JaiswalDr. Ranabir SanyalPartnerManaging DirectorDirectorChief Financial OfficerCompany SecretaryMembership No.: 096537DIN: 00081844DIN: 00344855MM No. F7814

 Bengaluru
 Bengaluru
 Bengaluru
 Bengaluru
 Bengaluru
 Bengaluru

 30 May 2023
 30 May 2023



33.48

(5,286.20)

Royal Orchid Hotels Limited

Consolidated Statement of Changes in Equity for the year ended 31 March 2023

(All amounts are in Indian Rupees (₹) Lakhs, unless otherwise stated

A. Equity share capital											
Equity shares of ₹ 10 each, ful	ly paid-up									Number	Amount
As at 01 April 2021	•									2,74,25,215	2,742.52
Add: Issued and subscribed during	ng the year									-	-
As at 31 March 2022										2,74,25,215	2,742.52
Add: Issued and subscribed during	ng the year									-	-
As at 31 March 2023										2,74,25,215	2,742.52
B. Other equity	Securities Premium	Share Based Payment Reserve	Reserves ar Retained Earnings	nd Surplus Capital Reserve	General Reserve	Capital Redemption Reserve	Foreign Currency Translation Reserve	Total Other equity	Equity attributable to owners of the Company	Non controlling interest	Total Equity
Balance as at 01 April 2021	11,511.77	31.23	(2,333.67)	848.48	1,072.75	1.49	165.20	11,297.25	14,039.77	3,261.33	17,301.10
Profit for the year	-	-	2,936.47	-	-	-	-	2,936.47	2,936.47	(258.01)	2,678.46
Other comprehensive income/(loss), net of tax	-	-	(18.05)	-	-	-	-	(18.05)	(18.05)	(6.17)	(24.22)

Subsidiary											
Employee Stock Options forfeited / lapsed	-	(31.23)	-	-	31.23	1	-	-	-	-	-
Balance as at 31 March 2022	11,511.77	-	(3,887.46)	848.48	1,103.98	1.49	198.68	9,776.94	12,519.46	2,183.17	14,702.63
Profit for the year	-	-	4,702.50	-	-	-	-	4,702.50	4,702.50	219.81	4,922.31
Other comprehensive income/(loss), net of tax	-	-	(2.46)	-	-	-	-	(2.46)	(2.46)	1.83	(0.63)
Foreign currency translation	-	-	-	-	-	-	77.15	77.15	77.15	-	77.15
Balance as at 31 March 2023	11,511.77	-	812.58	848.48	1,103.98	1.49	275.83	14,554.13	17,296.65	2,404.81	19,701.46

33.48

33.48

(4,472.21)

33.48

(813.99)

(4,472.21)

This is the Consolidated Statement of Changes in Equity referred to in our report of even date.

See accompanying notes forming part of these consolidated financial statements.

For Walker Chandiok & Co LLP

Foreign currency translation

interest and investment in

Movements in non-controlling

For and on behalf of the Board of Directors of Royal Orchid Hotels Limited

Chartered Accountants

Firm Registration no.: 001076N/N500013

Hemant Maheswari
Partner

Chander K Baljee
Managing Director

Keshav Baljee
Director

Keshav Baljee
Amit Jaiswal
Chief Financial Officer
Company Secretary

Partner Managing Director Director Chief Financial Officer Company Secretary Membership No.: 096537 DIN: 00081844 DIN: 00344855 Chief Financial Officer MM No. F7814

(4,472.21)

 Bengaluru
 Bengaluru
 Bengaluru
 Bengaluru
 Bengaluru
 Bengaluru

 30 May 2023
 30 May 2023

Consolidated Cash Flow Statement for the year ended 31 March 2023 (All amounts are in Indian Rupees (₹) Lakhs, unless otherwise stated

	Year ended	Year ended
	31 March 2023	31 March 2022
A. Cash flow from operating activities		
Profit before tax	6,360.34	2,987.19
Adjustments for:	0,300.34	2,707.17
Depreciation and amortisation expense	1,837.18	1,944.33
Loss on sale of property, plant and equipment / written off	0.07	3.94
Provision for doubtful receivables and advances / receivables and advances written off	70.44	2.87
Provision for doubtful receivables	30.90	(3.61)
Interest expense	910.19	1,115.86
Interest expense on lease liabilities	694.83	493.84
Interest income	(395.48)	(192.24)
Liability no longer required, written back	(1.85)	(543.04)
Interest income on present value accounting of security deposits	(31.57)	(31.98)
Gain from foreign currency transactions and translations, net	(96.08)	(33.74)
Income on account of rent concessions	(13.13)	(45.00)
Profit on sale of Subsidiary and remeasurement gain on loss of control of in a subsidiary	-	(2,675.34)
Guarantee commission income	(4.21)	-
	0.244.62	2 022 00
Operating profit before working capital changes	9,361.63	3,023.08
Changes in working capital:	1 (22.00)	
Increase in inventories	(33.08)	(42.74)
Increase in trade receivables and unbilled revenue	(1,151.87)	(923.63)
Increase in other current and non-current assets	(1,087.70) 48.10	(1,243.70)
Increase in provisions	(105.82)	43.77
(Decrease) / Increase in trade payables and other financial liabilities		811.97
(Decrease) / Increase in other current and non-current liabilities	(17.06)	457.85
Cash generated from operations	7,014.20	2,126.60
Direct taxes paid / (refund) (net)	1,462.33	(55.67)
Net cash generated from operating activities (A)	5,551.87	2,182.27
B. Cash flows from investing activities		
b. Cash nows from investing activities		
Purchase of property, plant and equipment (including changes in capital work-in-progress,	(1,076.57)	(139.69)
net of project creditors and retention money payable)	, , , ,	Ì ,
Proceeds from sale of property, plant and equipment	1.33	
Investment in subsidiary	-	(191.59)
Loans received from associate / others	173.60	
Interest received	310.83	187.89
Derecognition of cash and cash equivalents on sale and loss of control in subsidiary	-	(367.41)
Change in other bank balances	(296.10)	221.18
Net cash used in investing activities (B)	(886,91)	(289,62)
וופר כמיוו מיפה ווו ווואפינוווג מכנואונופי (ש)	(000.71)	(207.02)



Consolidated Cash Flow Statement for the year ended 31 March 2023

(All amounts are in Indian Rupees (₹) Lakhs, unless otherwise stated

					Year ended	Year ended
					31 March 2023	31 March 2022
C. Cash flows from financing activ	rities					
Interest paid					(822.63)	(606.71
Proceeds from borrowings from rel	ated parties				(022:00)	1,416.3
Repayment of borrowings to relate					(37.00)	(23.00
Proceeds from borrowings from bar					2,210.81	(
Repayment of borrowings to banks					(2,677.73)	(1,598.27
Payment of lease liabilities (princip	oal)				(511.69)	(310.79
Payment of lease liabilities (intere	st)				(679.40)	(211.39
Net cash used in financing activiti	ies (C)				(2,517.64)	(1,333.83
					, i	` `
Net increase in cash and cash equ	ivalents (A+B+	C)			2,147.32	558.8
Cash and cash equivalents at the	heginning of th	e vear			1,887.34	1,328,5
Cash and cash equivalents at the					4,034.66	1,887.3
			N	lon-cash cha	nges	
	As at	Cash flows	Addition	Interest	Other non-	As at
	01 April		to lease	expense	cash changes	31 March 202
	2022		liabilities			
Borrowings (Refer Note 25 and	8,029,67	(503.91)	_	_ 1		7,525.7
Note 30)	6,029.67	(503.91)	-	-	-	7,525.7
	1 001 10					
Lease Liabilities (Refer Note 57)	6,821.49	(1,191.09)	2,068.50	694.83	(152.33)	8,241.40
Lease Liabilities (Refer Note 57)	6,821.49	(1,191.09)	,		, ,	8,241.4
Lease Liabilities (Refer Note 57)			, N	lon-cash cha	nges	,
Lease Liabilities (Refer Note 57)	6,821.49 As at 01 April	(1,191.09) Cash flows	,		, ,	8,241.4 As at 31 March 202
Lease Liabilities (Refer Note 57)	As at		Addition	lon-cash cha	nges Other non-	As at
	As at 01 April 2021	Cash flows	Addition to lease	lon-cash cha	nges Other non- cash changes	As at 31 March 2022
Lease Liabilities (Refer Note 57) Borrowings (Refer Note 25 and Note 30)	As at 01 April		Addition to lease	lon-cash cha	nges Other non-	As at
Borrowings (Refer Note 25 and	As at 01 April 2021	Cash flows	Addition to lease	lon-cash cha	nges Other non- cash changes	As at 31 March 202
Borrowings (Refer Note 25 and Note 30)	As at 01 April 2021 10,938.77 5,373.49	(204.94) (522.18)	Addition to lease liabilities	Interest expense	Other non- cash changes	As at 31 March 202 8,029.6

This is Consolidated Cash Flow Statement referred to in our report of even date.

For Walker Chandiok & Co LLP For and on behalf of the Board of Directors of Royal Orchid Hotels Limited

Chartered Accountants

Firm Registration no.: 001076N/N500013

Hemant MaheswariChander K BaljeeKeshav BaljeeAmit JaiswalDr. Ranabir SanyalPartnerManaging DirectorDirectorChief Financial OfficerCompany SecretaryMembership No.: 096537DIN: 00081844DIN: 00344855MM No. F7814

BengaluruBengaluruBengaluruBengaluruBengaluruBengaluru30 May 202330 May 202330 May 202330 May 202330 May 2023



Summary of significant accounting policies and other explanatory Information (All amounts are in Indian Rupees (\mathbb{T}) Lakhs, unless otherwise stated

1. Corporate Information

Royal Orchid Hotels Limited ('the Holding Company/ the Company') is a public company and is domiciled in India. The Holding Company was incorporated in 1986. The shares of the Holding Company are listed on BSE Limited and The National Stock Exchange in India Limited. The Holding Company, its Subsidiaries and its associate (collectively referred to as the 'Group') are engaged in the business of operating and managing hotels/ resorts and providing related services, through its portfolio of hotel properties across the country. The registered office of the Holding Company is located at No.1, Golf Avenue, Adjoining KGA Golf Course, Airport Road, Bengaluru - 560 008.

2. Summary of significant accounting policies and other explanatory information 2A Basis of Preparation

a. Statement of compliance

The Consolidated Financial Statements of the Group have been prepared in accordance with the Indian Accounting Standards (Ind-AS) as notified under section 133 of the Companies Act 2013 read with the Companies (Indian Accounting Standards) Rules 2015 by Ministry of Corporate Affairs ('MCA') and the guidelines issued by the Securities and Exchange Board of India. The Group has uniformly applied the accounting policies during the periods presented.

b. Basis of preparation and presentation

The consolidated financial statements have been prepared on the historical cost basis except for certain financial instruments that are measured at fair values at the end of each reporting period, as explained in the accounting policies below.

Historical cost is generally based on the fair value of the consideration given in exchange for services.

Fair value is the price that would be received to sell an asset or paid to transfer a liability in an orderly transaction between market participants at the measurement date, regardless of whether that price is directly observable or estimated using another valuation technique. In estimating the fair value of an asset or a liability, the Group takes into account the characteristics of the asset or liability if market participants would take those characteristics into account when pricing the asset or liability at the measurement date. Fair value for measurement and/or disclosure purposes in these consolidated financial statements is determined on such a basis, except for leasing transactions that are within the scope of Ind AS 116, and measurements that have some similarities to fair value but are not fair valued, such as value in use quantification as per Ind AS 36.

In addition, for financial reporting purposes, fair value measurements are categorised into Level 1, 2, or 3 based on the degree to which the inputs to the fair value measurements are observable and the significance of the inputs to the fair value measurement in its entirety, which are described as follows:

Level 1 inputs are quoted prices (unadjusted) in active markets for identical assets or liabilities that the entity can access at the measurement date;

Level 2 inputs are inputs, other than quoted prices included within Level 1, that are observable for the asset or liability, either directly or indirectly; and

Level 3 inputs are unobservable inputs for the asset or liability.

c. Principles of Consolidation

The consolidated financial statements incorporate the financial statements of the Holding Company and its subsidiaries. Control is achieved when the Group has power of the investee, it is exposed or has rights, to variable returns from its involvement with the investee; and has the ability to use its power to affect its returns. The Group reassess whether or not it controls an investee if facts and circumstances indicate that there are changes to one or more of the three elements of control listed above. The Group considers all relevant facts and circumstances in assessing whether or not the Group's voting rights in an investee are sufficient to give it power. Consolidation of a subsidiary begins when the Group obtains control over the subsidiary and ceases when the Group loses control of the subsidiary. Specifically, income and expenses of a subsidiary acquired or disposed of during the year are included in the consolidated statement of profit and loss from the date the Group gains control until the date the Group ceases to control the subsidiary. Profit or loss and each component of Other Comprehensive Income are at attributed to the owners of the Group and to the non controlling interests even if this results in the non-controlling interests having a deficit balance. When necessary, adjustments are made to the financial statements of subsidiaries to bring their accounting policies into line with the Group's accounting policies. All intragroup assets and liabilities, equity, income, expenses and cash flows relating to transactions between members of the Group are eliminated in full on consolidation.



Summary of significant accounting policies and other explanatory Information (Cont'd) (All amounts are in Indian Rupees (₹) Lakhs, unless otherwise stated

2A Basis of Preparation (cont'd) c) Principles of Consolidation (cont'd)

Subsidiaries

Subsidiaries are entities (including structured entities) over which the Group has control. The Group controls an entity when the Group is exposed to, or has rights to, variable returns from its involvement with the entity and has the ability to affect those returns through its power to direct the relevant activities of that entity. Subsidiaries are fully consolidated from the date on which control is transferred to the Group.

The Group combines the financial statements of the parent and its subsidiaries line by line adding together like items of assets, liabilities, equity, income and expenses. Intra-Group transactions, balances and unrealised gains on transactions between entities within the Group are eliminated. Unrealised losses are also eliminated unless the transaction provides evidence of an impairment of the transferred asset. Accounting policies of subsidiaries have been changed where necessary to ensure consistency with the policies adopted by the Group. Non-controlling interests in the results and equity of subsidiaries are shown separately in the Consolidated Statement of Profit and Loss, Consolidated Statement of Changes in Equity and the Consolidated Balance Sheet respectively.

Associates and equity method accounting

Associates are entities over which the Group has significant influence but not control or joint control. Investments in associates are accounted for using the equity method of accounting, after initially being recognised at cost.

Under the equity method of accounting, the investments are initially recognised at cost and adjusted thereafter to recognise the Group's share of the post-acquisition profits or losses of the investee in the Consolidated Statement of Profit and Loss, and the Group's share of Other Comprehensive Income of the investee in Other Comprehensive Income. Dividends received or receivable from associates and joint ventures are recognised as a reduction in the carrying amount of the investment. When the Group's share of losses in an equity-accounted investment equals or exceeds its interest in the entity, including any other unsecured long-term receivables, the Group does not recognise further losses, unless it has incurred obligations or made payments on behalf of the other entity. Unrealised gains on transactions between the Group and its Associates and its Joint Ventures are eliminated to the extent of the Group's interest in these entities. Unrealised losses are also eliminated unless the transaction provides evidence of an impairment of the asset transferred. Accounting policies of equity accounted investees have been changed where necessary to ensure consistency with the policies adopted by the Group. The carrying amounts of equity accounted investments are tested for impairment.

The financial statements of subsidiaries and associate consolidated are drawn upto the same reporting date as that of the Holding Company.

Changes in ownership interests

The Group treats transactions with non-controlling interests that do not result in a loss of control as transactions with equity owners of the Group. A change in ownership interest results in an adjustment between the carrying amounts of the controlling and noncontrolling interests to reflect their relative interests in the subsidiary. Any difference between the amount of the adjustment to non-controlling interests and any consideration paid or received is recognised within equity.

When the Group ceases to consolidate an equity account for an investment because of a loss of control, joint control or significant influence, any retained interest in the entity is re-measured to its fair value with the change in carrying amount recognised in profit or loss. This fair value becomes the initial carrying amount for the purposes of subsequently accounting for the retained interest as an associate, joint venture or financial asset. In addition, any amounts previously recognised in Other Comprehensive Income in respect of that entity are accounted for as if the Group had directly disposed of the related assets or liabilities. This may mean that amounts previously recognised in Other Comprehensive Income are reclassified to the Statement of Profit and Loss. If the ownership interest in a joint venture or an associate is reduced but joint control or significant influence is retained, only a proportionate share of the amounts previously recognised in Other Comprehensive Income are reclassified to the Statement of Profit and Loss where appropriate.



Summary of significant accounting policies and other explanatory Information (Cont'd) (All amounts are in Indian Rupees (₹) Lakhs, unless otherwise stated

2A Basis of Preparation (cont'd) c) Principles of Consolidation (cont'd)

The subsidiaries/associate which are included in the consolidation and the Holding Company's holdings therein are as under:-

	Country of incorporation	Percentage of ownership interest as at 31 March 2023	Percentage of ownership interest as at 31 March 2022
Domestic	1		
Icon Hospitality Private Limited	India	51.07%	51.07%
Maruti Comforts & Inn Private Limited	India	65.22%	65.22%
Royal Orchid Hyderabad Private Limited	India	100.00%	100.00%
AB Holdings Private Limited	India	100.00%	100.00%
Royal Orchid Jaipur Private Limited	India	100.00%	100.00%
Royal Orchid South Private Limited	India	100.00%	100.00%
Royal Orchid Associated Hotels Private Limited *	India	100.00%	100.00%
Royal Orchid Shimla Private Limited	India	100.00%	100.00%
Royal Orchid Goa Private Limited	India	100.00%	100.00%
Royal Orchid Maharashtra Private Limited	India	100.00%	100.00%
River Shore Developers Private Limited ¹	India	0.00%	0.00%
Royal Orchid Mumbai Private Limited	India	100.00%	100.00%
Cosmos Premises Private Limited	India	100.00%	100.00%
Ksheer Sagar Buildcon Private Limited ²	India	50.00%	50.00%
Ksheer Sagar Developers Private Limited ³	India	50.00%	50.00%
Raj Kamal Buildcon Private Limited ²	India	50.00%	50.00%
J.H. Builders Private Limited ²	India	50.00%	50.00%
Overseas			
Multi Hotels Limited	Tanzania	100.00%	100.00%
*Subsidiary of AB Holdings Private Limited.	·	·	·

- ubsidiary of AB Holdings Private Limited.
 - 1. Formerly Amartara Hospitality Private Limited and disposed off during the previous year.
 - 2. Considered as subsidiary pursuant to control assessment made under Ind AS 110.
 - 3. Subsidiary until 02 March 2022 and associate w.e.f. 02 March 2022. Refer note 58.

d. Goodwill

Goodwill comprises the portion of the purchase price for an acquisition that exceeds the Group's share in the identifiable assets, with deductions for liabilities, calculated on the date of acquisition.

Goodwill arising from the acquisition of associate is included in the carrying value of the investment in associates. Goodwill is deemed to have an indefinite useful life and is reported at acquisition value with deduction for accumulated impairments. An impairment test of goodwill is conducted once every year or more often if there is an indication of a decrease in value. The impairment loss on goodwill is reported in the Consolidated Statement of Profit and Loss.

e. Use of estimates and judgements

The preparation of the consolidated financial statements in conformity with the recognition and measurement principals of Ind AS requires the Management to make estimates and assumptions considered in the reported amounts of assets and liabilities and disclosure relating to contingent liabilities as at the date of consolidated financial statements and the reported amounts of income and expenditure during the reported year. The Management believes that the estimates used in preparation of the consolidated financial statements are prudent and reasonable. Future results could differ due to these estimates and the differences between the actual results and the estimates are recognised in the periods in which the results are known / materialise.

In particular, information about significant areas of estimation, uncertainty and critical judgments in applying accounting policies that have the most significant effect on the amounts recognized in the financial statements pertain to:

Useful lives of property, plant and equipment

The Group reviews the useful life of property, plant and equipment at the end of each reporting period. This reassessment may result in change in depreciation expense in future periods.

Impairment of investments

The Group reviews its carrying value of investments carried at cost or amortised cost annually, or more frequently when there is indication for impairment. If the recoverable amount is less than its carrying amount, the impairment loss is accounted for.



Summary of significant accounting policies and other explanatory Information (Cont'd) (All amounts are in Indian Rupees (₹) Lakhs, unless otherwise stated

2A Basis of Preparation (cont'd)

e) Use of estimates and judgements (cont'd)

Contingent liability

At each balance sheet date basis the management estimate, changes in facts and legal aspects, the Group assesses the requirement of provisions against the outstanding guarantees and litigations. However, the actual future outcome may be different from this estimate.

Income taxes

Deferred tax assets are recognized to the extent that it is regarded as probable that deductible temporary differences can be realized. The Group estimates deferred tax assets and liabilities based on current tax laws and rates and in certain cases, business plans, including management's expectations regarding the manner and timing of recovery of the related assets. Changes in these estimates may affect the amount of deferred tax liabilities or the valuation of deferred tax assets and thereby the tax charge in the Statement of Profit or Loss.

Provision for tax liabilities require judgements on the interpretation of tax legislation, developments in case law and the potential outcomes of tax audits and appeals which may be subject to significant uncertainty. Therefore the actual results may vary from expectations resulting in adjustments to provisions, the valuation of deferred tax assets, cash tax settlements and therefore the tax charge in the Consolidated Statement of Profit or Loss.

Defined benefit plans

The cost of the defined benefit plans and the present value of the defined benefit obligation are based on actuarial valuation using the projected unit credit method. An actuarial valuation involves making various assumptions that may differ from actual developments in the future. These include the determination of the discount rate, future salary increases and mortality rates. Due to the complexities involved in the valuation and its long term nature, a defined benefit obligation is highly sensitive to changes in these assumptions. All assumptions are reviewed at each balance sheet date.

Litigation

From time to time, the Group is subject to legal proceedings the ultimate outcome of each being always subject to many uncertainties inherent in litigation. A provision for litigation is made when it is considered probable that a payment will be made and the amount of the loss can be reasonably estimated. Significant judgement is made when evaluating, among other factors, the probability of unfavourable outcome and the ability to make a reasonable estimate of the amount of potential loss. Litigation provisions are reviewed at each accounting period and revisions made for the changes in facts and circumstances.

Fair value measurements

Management applies valuation techniques to determine the fair value of financial instruments (where active market quotes are not available) and non-financial assets. This involves developing estimates and assumptions consistent with how market participants would price the instrument. Management bases its assumptions on observable data as far as possible but this is not always available. In that case management uses the best information available. Estimated fair values may vary from the actual prices that would be achieved in an arm's length transaction at the reporting date.

Recoverability of advances / receivables

At each balance sheet date, based on historical default rates observed over expected life, the management assesses the expected credit loss on outstanding receivables and advances.

f. Current versus non-current classification

The Group presents assets and liabilities in the balance sheet based on current/ non-current classification. An asset is treated as current when it is:

- Expected to be realized or intended to be sold or consumed in normal operating cycle;
- Held primarily for the purpose of trading;
- Expected to be realized within twelve months after the reporting period, or
- Cash or cash equivalent unless restricted from being exchanged or used to settle a liability for at least twelve months after the reporting period

All other assets are classified as non-current.



Summary of significant accounting policies and other explanatory Information (Cont'd) (All amounts are in Indian Rupees (₹) Lakhs, unless otherwise stated

2A Basis of Preparation (cont'd)

f) Current versus non-current classification (cont'd)

A liability is current when:

- It is expected to be settled in normal operating cycle;
- It is held primarily for the purpose of trading;
- It is due to be settled within twelve months after the reporting period, or
- There is no unconditional right to defer the settlement of the liability for at least twelve months after the reporting period.

All other liabilities are classified as non-current

The operating cycle is the time between the acquisition of assets for processing and their realization in cash and cash equivalents. The Group has evaluated and considered its operating cycle as 12 months.

Deferred tax assets/liabilities are classified as non-current assets/liabilities.

2B Summary of significant accounting policies

g. Revenue recognition

Revenue is recognised at an amount that reflects the consideration to which the Company expects to be entitled in exchange for transferring the promised goods or services to a customer i.e. on transfer of control of the goods or service to the customer. Revenue from sales of goods or rendering of services is net of Indirect taxes, returns and variable consideration on account of discounts and schemes offered by the Company as part of the contract.

The specific recognition criteria described below must also be met before revenue is recognized.

Income from operations

Revenues comprise income from the sale of room nights, food and beverages, banquet services and allied services during a guest's stay at the hotel. Room revenue is recognized based on occupation and revenue from sale of food, beverages, banquet services and allied services, as the respective services are rendered with reasonable certainty of ultimate collection. Other revenues are recognized as and when the services are performed or the right to receive claim is established, with reasonable certainty for ultimate collection. Rebates and discounts granted to customers are reduced from revenue.

Income from management and technical services are recognised as the services are rendered based on the terms of the contract.

Unbilled revenues' represent revenues recognised on services rendered, for which amounts are to be billed in subsequent periods.

Interest income

Interest income from a financial asset is recognized when it is probable that the economic benefits will flow to the Group and the amount of income can be measured reliably. Interest income is accrued on a time basis, by reference to the principal outstanding and at the effective interest rate applicable, which is the rate that exactly discounts estimated future cash receipts through the expected life of the financial asset to that asset's net carrying amount on initial recognition.

Dividend

Dividend income is recognized when the Group's right to receive the amount is established.

Contract balances

Contract assets

A contract asset is the right to consideration in exchange for goods or services transferred to the customer. If the Group performs by transferring goods or services to a customer before the customer pays consideration or before payment is due, a contract asset is recognised for the earned consideration that is conditional.

Contract liabilities

A contract liability is the obligation to transfer services to a customer for which the Group has received consideration from the customer. If a customer pays consideration before the Group transfers goods or services to the customer, a contract liability is recognised when the payment is made. Contract liabilities are recognised as revenue when the Company performs under the contract.



Summary of significant accounting policies and other explanatory Information (Cont'd) (All amounts are in Indian Rupees (₹) Lakhs, unless otherwise stated

2B Summary of significant accounting policies (Cont'd)

h. Employee benefits

Employee benefits include provident fund, employee state insurance scheme, labour welfare fund, gratuity and compensated absences. Expenses and liabilities in respect of employee benefits are recorded in accordance with Ind AS 19, Employee Benefits.

Defined contribution plan

Retirement benefit in the form of provident fund and employee state insurance scheme is a defined contribution scheme. The Group is generally liable for annual contributions and any shortfall in the fund assets based on the minimum rates of return prescribed by the Central Government and recognises such contributions and shortfall, if any, as an expense in the year in which the corresponding services are rendered by the Employee.

Retirement benefit in the form of provident fund and employee state insurance scheme is a defined contribution scheme. The Group is generally liable for specified contributions to a separate entity and has no obligation to pay any further amounts. The Group's contribution is recognized as an expense in the Statement of Profit and Loss during the period in which the employee renders the related service.

Defined benefit plan

Gratuity

The liability recognised in the balance sheet in respect of defined benefit gratuity plans is the present value of the defined benefit obligation at the end of the reporting period. The cost of providing benefits under the defined benefit plan is determined using the projected unit credit method.

Compensated absences

The Group provides benefit of compensated absences under which unveiled leave are allowed to be accumulated to be availed in future. The compensated absences comprises of vesting as well as non vesting benefit. The cost of short term compensated absences are provided for based on estimates. Long term compensated absence costs are provided for based on actuarial valuation using the project unit credit method.

Compensated absences which are not expected to occur within twelve months after the end of the period in which the employee renders the related services are recognised as an actuarially determined liability at the present value of the defined benefit obligation at the Balance Sheet date.

Service cost on the Group's defined benefit plan is included in employee benefits expense. Employee contributions, all of which are independent of the number of years of service, are treated as a reduction of service cost.

Gains and losses through re-measurements of the defined benefit plans are recognized in other comprehensive income, which are not reclassified to profit or loss in a subsequent period. Further, as required under Ind AS compliant Schedule III, the Group transfers those amounts recognized in other comprehensive income to retained earnings in the statement of changes in equity and in the balance sheet.

Short-term employee benefits

The costs of all short-term employee benefits (that are expected to be settled wholly within 12 months after the end of the period in which the employees render the related service) are recognised during the period in which the employee renders the related services. The accruals for employee entitlements of benefits such as salaries, bonuses and annual leave represent the amount which the Group has a present obligation to pay as a result of the employees' services and the obligation can be measured reliably. The accruals have been calculated at undiscounted amounts based on current salary levels at the Balance Sheet date."

i. Property, plant and equipment

Property, plant and equipment are stated at cost, less accumulated depreciation (other than freehold land) and impairment losses, if any.

All property, plant and equipment are initially recorded at cost. Cost includes the acquisition cost or the cost of construction, including duties and non-refundable taxes, expenses directly related to bringing the asset to the location and condition necessary for making them operational for their intended use and, in the case of qualifying assets, the attributable borrowing costs. Initial estimate of costs of dismantling and removing the item and restoring the site on which it is located is also included if there is an obligation to restore it.

Subsequent expenditure relating to property, plant and equipment is capitalised only when it is probable that future economic benefits associated with these will flow to the Group and the cost of the item can be measured reliably.



Summary of significant accounting policies and other explanatory Information (Cont'd) (All amounts are in Indian Rupees (₹) Lakhs, unless otherwise stated

2B Summary of significant accounting policies (Cont'd)

i) Property, plant and equipment (Cont'd)

An asset's carrying amount is written down immediately to its recoverable amount if the asset's carrying amount is greater than its estimated recoverable amount.

Depreciation is charged to Statement of Profit and Loss so as to expense the cost of assets (other than freehold land and properties under construction) less their residual values over their useful lives, using the straight line method, as per the useful life prescribed in Schedule II to the Companies Act, 2013.

Leasehold building (including improvements) is amortised on a straight-line basis over the period of the lease.

Asset Category	Useful lives (in years)
Buildings	30
Plant and equipment	15
Furniture and fixtures	8
Vehicles	8
Office equipment	5
Computer equipment	3

The Group has evaluated the applicability of component accounting as prescribed under Ind AS 16 and Schedule II of the Companies Act, 2013, the management has not identified any significant component having different useful lives.

Depreciation methods, useful lives and residual values are reviewed periodically and updated as required, including at each financial year end.

Capital work in progress represents projects under which the property, plant and equipment are not yet ready for their intended use and are carried at cost determined as aforesaid.

j. Intangible Assets

Intangible assets include cost of acquired software. Intangible assets are initially measured at acquisition cost including directly attributable costs of preparing the asset for its intended use.

Gains or losses arising from derecognition of an intangible asset are measured as the difference between the net disposal proceeds and the carrying amount of the asset and are recognised in the Statement of Profit and Loss when the asset is derecognised.

The residual values, useful lives and methods of amortization of intangible assets are reviewed at each financial year end and adjusted prospectively, if appropriate.

The Group amortises intangible over their estimated useful lives using the straight-line method. Intangible assets are amortised over a period of three years.

k. Impairment of assets

Goodwill which has an indefinite useful life is not subject to amortisation and is tested annually for impairment. Assets that are subject to amortisation are reviewed for impairment whenever events or changes in circumstances indicate that the carrying amount may not be recoverable. An impairment loss is recognised for the amount by which the asset's carrying amount exceeds its recoverable amount.

Assets that are subject to amortisation are reviewed for impairment whenever events or changes in circumstances indicate that the carrying amount may not be recoverable. An impairment loss is recognised for the amount by which the asset's carrying amount exceeds its recoverable amount.

Recoverable amount is the higher of fair value less costs of disposal and value in use. In assessing value in use, the estimated future cash flows are discounted to their present value using a pre-tax discount rate that reflects current market assessments of the time value of money and the risks specific to the asset for which the estimates of future cash flows have not been adjusted.

If the recoverable amount of an asset (or cash-generating unit) is estimated to be less than its carrying amount, the carrying amount of the asset (or cash-generating unit) is reduced to its recoverable amount. An impairment loss is recognized immediately in the Statement of Profit and Loss.

When an impairment loss subsequently reverses, the carrying amount of the asset (or a cash-generating unit) is increased to the revised estimate of its recoverable amount, but so that the increased carrying amount does not exceed the carrying amount that would have been determined had no impairment loss been recognized for the asset (or cash-generating unit) in prior years. A reversal of an impairment loss is recognized immediately in Statement of Profit and Loss.



Summary of significant accounting policies and other explanatory Information (Cont'd) (All amounts are in Indian Rupees (₹) Lakhs, unless otherwise stated

2B Summary of significant accounting policies (Cont'd)

I. Assets classified as held for sale

The Group classifies non-current assets and disposal groups as held for sale if their carrying amounts will be recovered principally through a sale rather than through continuing use. Non-current assets and disposal groups classified as held for sale are measured at the lower of their carrying amount and fair value less costs to sell. Costs to sell are the incremental costs directly attributable to the disposal of an asset (disposal group), excluding finance costs and income tax expense.

m. Foreign currency translations

The functional currency of the Group is Indian rupee (T) .

Initial Recognition

On initial recognition, all foreign currency transactions are recorded by applying to the foreign currency amount the exchange rate between the reporting currency and the foreign currency at the date of the transaction.

Subsequent Recognition

As at the reporting date, non-monetary items which are carried at historical cost and denominated in a foreign currency are reported using the exchange rate at the date of the transaction. All non-monetary items which are carried at fair value denominated in a foreign currency are retranslated at the rates prevailing at the date when the fair value was determined.

Income and expenses in foreign currencies are recorded at exchange rates prevailing on the date of the transaction.

Foreign currency denominated monetary assets and liabilities are translated at the exchange rate prevailing on the balance sheet date and exchange gains and losses arising on settlement and restatement are recognised in the Statement of Profit and Loss.

Translation of financial statements of foreign operations

Assets and liabilities of foreign entities are translated into Indian Rupees on the basis of the closing exchange rates as at the end of the period. Income and expenditure and cash flow are generally translated using average exchange rates for the period unless those rates do not approximate the actual exchange rates at the dates of specific transactions, in which case the exchange rates as at the dates of transaction are used. All resulting exchange differences are recognised in Other Comprehensive Income. On consolidation, exchange differences arising from the translation of any net investment in foreign entities are recognised in Other Comprehensive Income. When a foreign operation is sold, the associated exchange differences are reclassified to the Statement of Profit and Loss, as a part of gain or loss on sale."

n. Leases

The Group recognises a right-of-use asset and a lease liability at the lease commencement date. The right-of-use asset is initially measured at cost, which comprises the initial amount of the lease liability adjusted for any lease payments made at or before the commencement date, plus any initial direct costs incurred and an estimate of costs to dismantle and remove the underlying asset or to restore the underlying asset or the site on which it is located, less any lease incentives received.

The right-of-use asset is subsequently depreciated using the straight-line method from the commencement date to the end of the lease term. The useful life of the right-of-use asset is between 10 and 30 years.

The lease liability is initially measured at the present value of the lease payments that are not paid at the commencement date, discounted using the Group's incremental borrowing rate. It is remeasured when there is a change in future lease payments arising from a change in an index or rate, if there is a change in the Group's estimate of the amount expected to be payable under a residual value guarantee, or if the Group changes its assessment of whether it will exercise a purchase, extension or termination option. When the lease liability is remeasured in this way, a corresponding adjustment is made to the carrying amount of the right-of-use asset, or is recorded in profit or loss if the carrying amount of the right-of-use asset has been reduced to zero.

The Group has elected not to recognise right-of-use assets and lease liabilities for short-term leases that have a lease term of 12 months or less and leases of low-value assets. The Group recognises the lease payments associated with these leases as an expense over the lease term.



Summary of significant accounting policies and other explanatory Information (Cont'd) (All amounts are in Indian Rupees (₹) Lakhs, unless otherwise stated

2B Summary of significant accounting policies (Cont'd)

o. Government grants

The Group may receive government grants that require compliance with certain conditions related to the Group's operating activities or are provided to the Group by way of financial assistance on the basis of certain qualifying criteria.

Government grants are recognised when there is reasonable assurance that the grant will be received, and the Group will comply with the conditions attached to the grant. Accordingly, government grants:

- a. related to or used for assets are included in the Balance Sheet as deferred income and recognised as income over the period in which the associated obligations are fulfilled.
- b. related to incurring specific expenditures are taken to the Statement of Profit and Loss on the same basis and in the same periods as the expenditures incurred.
- c. by way of financial assistance on the basis of certain qualifying criteria are recognised as they become receivable.

p. Income Taxes

Income tax expense comprises current tax expense and the net change in the deferred tax asset or liability during the year. Current and deferred tax are recognised in Statement of Profit and Loss, except when they relate to items that are recognised in other comprehensive income or directly in equity, in which case, the current and deferred tax are also recognised in other comprehensive income or directly in equity, respectively.

i. Current tax:

Current tax expenses are accounted in the same period to which the revenue and expenses relate. Provision for current income tax is made for the tax liability payable on taxable income after considering tax allowances, deductions and exemptions determined in accordance with the applicable tax rates and the prevailing tax laws.

Current tax assets and current tax liabilities are offset when there is a legally enforceable right to set off the recognised amounts and there is an intention to settle the asset and the liability on a net basis.

While determining the tax provisions, the Group assesses whether each uncertain tax position is to be considered separately or together with one or more uncertain tax positions depending upon the nature and circumstances of each uncertain tax position.

ii. Deferred tax:

Deferred income tax is recognised using the balance sheet approach. Deferred income tax assets and liabilities are recognised for deductible and taxable temporary differences arising between the tax base of assets and liabilities and their carrying amount in consolidated financial statements, except when the deferred income tax arises from the initial recognition of goodwill, an asset or liability in a transaction that is not a business combination and affects neither accounting nor taxable profits or loss at the time of the transaction.

Deferred income tax assets are recognised to the extent that it is probable that taxable profit will be available against which the deductible temporary differences and the carry forward of unused tax credits and unused tax losses can be utilised.

Deferred tax liabilities are generally recognized for all taxable temporary differences except in respect of taxable temporary differences associated with investments in subsidiaries, associates and interests in joint ventures where the timing of the reversal of the temporary difference can be controlled and it is probable that the temporary difference will not reverse in the foreseeable future.

The carrying amount of deferred tax assets is reviewed at each Balance Sheet date and reduced to the extent that it is no longer probable that sufficient taxable profits will be available to allow all or part of the deferred income tax asset to be utilised.

Deferred tax liabilities and assets are measured at tax rates that are expected to apply in the period in which the liability is settled or the asset realised, based on tax rates (and tax laws) that have been enacted or substantially enacted by the end of the reporting period.

Deferred tax assets and liabilities are offset when there is a legally enforceable right to set off current tax assets against current tax liabilities and when they relate to income taxes levied by the same taxation authority and the Group intends to settle its current tax assets and liabilities on a net basis.

Deferred tax relating to items recognised outside profit or loss is recognised outside profit or loss (either in other comprehensive income or in equity). Deferred tax items are recognised in correlation to the underlying transaction either in OCI or directly in equity.

Minimum Alternative Tax ("MAT") credit forming part of Deferred tax assets is recognized as an asset only when and to the extent there is reasonable certainty that the Group will pay normal income tax during the specified period. Such asset is reviewed at each Balance Sheet date and the carrying amount of the MAT credit asset is written down to the extent there is no longer a reasonable certainty to the effect that the Company will pay normal income tax during the specified period.



Summary of significant accounting policies and other explanatory Information (Cont'd) (All amounts are in Indian Rupees (₹) Lakhs, unless otherwise stated

2B Summary of significant accounting policies (Cont'd)

q. Inventories

Inventory comprises food, beverages, stores and spare parts and are valued at the lower of cost and net realisable value. Cost includes cost of purchase and other costs incurred in bringing the goods to their present location and condition and is determined on a weighted average basis. Net realisable value is the estimated selling price in the ordinary course of business, less estimated costs of completion to make the sale.

r. Borrowing costs

Borrowing costs directly attributable to the acquisition, construction or production of an asset that necessarily takes a substantial period of time to get ready for its intended use or sale are capitalised as part of the cost of the asset. All other borrowing costs are expensed in the period in which they occur. Borrowing costs consist of interest and other costs that an entity incurs in connection with the borrowing of funds.

s. Provisions and contingencies

Provisions

A provision is recognised if, as a result of a past event, the Group has a present legal or constructive obligation that is reasonably estimable, and it is probable that an outflow of economic benefits will be required to settle the obligation. If the effect of the time value of money is material, provisions are determined by discounting the expected future cash flows at a pre-tax rate that reflects current market assessments of the time value of money and the risks specific to the liability. The increase in the provision due to the passage of time is recognised as interest expense.

Contingent liabilities

A contingent liability is a possible obligation that arises from past events whose existence will be confirmed by the occurrence or non-occurrence of one or more uncertain future events not wholly within the control of the Group or a present obligation that is not recognised because it is not probable that an outflow of resources will be required to settle the obligation or it cannot be measured with sufficient reliability. The Group does not recognise a contingent liability but discloses its existence in the financial statements.

Contingent assets

Contingent assets are neither recognised nor disclosed. However, when realisation of income is virtually certain, related asset is recognised.

t. Statement of Cash Flows

Cash flows are reported using the indirect method, whereby profit/ (loss) before tax is adjusted for the effects of transactions of non cash nature and any deferrals or accruals of past or future cash receipts or payments. Cash flow for the year are classified by operating, investing and financing activities.

u. Earnings / (Loss) Per Share

Basic earnings per share is computed by dividing the profit or loss after tax by the weighted average number of equity shares outstanding during the year including potential equity shares on compulsory convertible debentures. Diluted earnings per share is computed by dividing the profit / (loss) after tax as adjusted for dividend, interest and other charges to expense or income (net of any attributable taxes) relating to the dilutive potential equity shares, by the weighted average number of equity shares considered for deriving basic earnings per share.

v. Share based payments

The Holding Company has equity-settled share-based remuneration plans for the employees of the Group. None of the plans are cash-settled. Where employees are rewarded using share-based payments, the fair value of employees' services is determined indirectly by reference to the fair value of the equity instruments granted. This fair value is appraised at the grant date and excludes the impact of non-market vesting conditions (for example profitability and sales growth targets and performance conditions).

All share-based remuneration is ultimately recognised as an expense in profit or loss with a corresponding credit to equity. If vesting periods or other vesting conditions apply, the expense is allocated over the vesting period, based on the best available estimate of the number of share options expected to vest. Upon exercise of share options, the proceeds received, net of any directly attributable transaction costs, are allocated to share capital up to the nominal (or par) value of the shares issued with any excess being recorded as share premium.

w. Segment reporting

Operating segments are reported in a manner consistent with the internal reporting provided to the chief operating decision maker. The Group is engaged in the business of operating and managing hotels/resorts and providing related services, which constitutes its single reportable segment. Further, the Group derives its entire revenue from services rendered in India. Geographical segments of the Group are Tanzania and India.



Summary of significant accounting policies and other explanatory Information (Cont'd) (All amounts are in Indian Rupees (₹) Lakhs, unless otherwise stated

2B Summary of significant accounting policies (Cont'd)

x. Financial Instruments

1. Financial assets

Initial recognition and measurement

Financial assets are recognised when, and only when, the Group becomes a party to the contractual provisions of the financial instrument. The Group determines the classification of its financial assets at initial recognition.

When financial assets are recognised initially, they are measured at fair value, plus, in the case of financial assets not at fair value through profit or loss directly attributable transaction costs. Transaction costs of financial assets carried at fair value through profit or loss are expensed in the Statement of Profit and Loss. However, trade receivables that do not contain a significant financing component are measured at transaction price.

Classification

- Cash and Cash Equivalents Cash comprises cash on hand and demand deposits with banks. Cash equivalents are short-term balances (with an original maturity of three months or less from the date of acquisition), highly liquid investments that are readily convertible into known amounts of cash and which are subject to insignificant risk of changes in value.
- Debt Instruments The Group classifies its debt instruments as subsequently measured at amortised cost, fair value through Other Comprehensive Income or fair value through profit or loss based on its business model for managing the financial assets and the contractual cash flow characteristics of the financial asset.
 - a. Financial assets at amortised cost
 - Financial assets are subsequently measured at amortised cost if these financial assets are held for collection of contractual cash flows where those cash flows represent solely payments of principal and interest. Interest income from these financial assets is included as a part of the Group's income in the Statement of Profit and Loss using the effective interest rate method.
 - b. Financial assets at fair value through Other Comprehensive Income (FVOCI)
 Financial assets are subsequently measured at fair value through Other Comprehensive Income if
 these financial assets are held for collection of contractual cash flows and for selling the financial
 assets, where the assets' cash flows represent solely payments of principal and interest.
 Movements in the carrying value are taken through Other Comprehensive Income, except for the
 recognition of impairment gains or losses, interest revenue and foreign exchange gains or losses
 which are recognised in the Statement of Profit and Loss. When the financial asset is
 derecognised, the cumulative gain or loss previously recognised in Other Comprehensive Income
 is reclassified from Other Comprehensive Income to the Statement of Profit and Loss. Interest
 income on such financial assets is included as a part of the Group's income in the Statement of
 Profit and Loss using the effective interest rate method.
 - c. Financial assets at fair value through profit or loss (FVTPL)

Assets that do not meet the criteria for amortised cost or FVOCI are measured at fair value through profit or loss. A gain or loss on such debt instrument that is subsequently measured at FVTPL and is not part of a hedging relationship as well as interest income is recognised in the Statement of Profit and Loss.

Equity Instruments - The Group subsequently measures all equity investments (other than the investment in subsidiaries, joint ventures and associates which are measured at cost) at fair value. Where the Group has elected to present fair value gains and losses on equity investments in Other Comprehensive Income ("FVOCI"), there is no subsequent reclassification of fair value gains and losses to profit or loss. Dividends from such investments are recognised in the Statement of Profit and Loss as other income when the Group's right to receive payment is established.

At the date of transition to Ind AS, the Group has made an irrevocable election to present in Other Comprehensive Income subsequent changes in the fair value of equity investments that are not held for trading.

When the equity investment is derecognised, the cumulative gain or loss previously recognised in Other Comprehensive Income is reclassified from Other Comprehensive Income to the Retained Earnings directly.

De-recognition

A financial asset is derecognised only when the Group has transferred the rights to receive cash flows from the financial asset. Where the Group has transferred an asset, the Group evaluates whether it has transferred substantially all risks and rewards of ownership of the financial asset. In such cases, the financial asset is derecognised.

Where the Group has not transferred substantially all risks and rewards of ownership of the financial asset, the financial asset is not derecognised. Where the Group retains control of the financial asset, the asset is continued to be recognised to the extent of continuing involvement in the financial asset.



Summary of significant accounting policies and other explanatory Information (Cont'd) (All amounts are in Indian Rupees (₹) Lakhs, unless otherwise stated

2B Summary of significant accounting policies (Cont'd)

x. Financial Instruments (Cont'd)

2. Financial liabilities

Initial recognition and measurement

Financial liabilities are recognised when, and only when, the Group becomes a party to the contractual provisions of the financial instrument. The Group determines the classification of its financial liabilities at initial recognition. All financial liabilities are recognised initially at fair value, plus, in the case of financial liabilities not at fair value through profit or loss directly attributable transaction costs.

Subsequent measurement

After initial recognition, financial liabilities that are not carried at fair value through profit or loss are subsequently measured at amortised cost using the effective interest method. Gains and losses are recognised in the Statement of Profit and Loss when the liabilities are derecognised, and through the amortisation process.

De-recognition

A financial liability is de-recognised when the obligation under the liability is discharged or cancelled or expires. When an existing financial liability is replaced by another from the same lender on substantially different terms, or the terms of an existing liability are substantially modified, such an exchange or modification is treated as a de-recognition of the original liability and the recognition of a new liability, and the difference in the respective carrying amounts is recognised in the Statement of Profit and Loss.

Derivatives

Derivatives are initially recognised at fair value on the date a derivative contract is entered into and are subsequently re-measured to their fair value at the end of each reporting period. The accounting for subsequent changes in fair value depends on whether the derivative is designated as a hedging instrument, and if so, the nature of the item being hedged and the type of hedge relationship designated. During the years reported, no hedge relationship was designated.

Equity instruments

An equity instrument is any contract that evidences a residual interest in the assets of an entity after deducting all of its liabilities. Equity instruments issued by the Group are recognised at the proceeds received, net of direct issue costs. Repurchase of the Group's own equity instruments is recognised and deducted directly in equity. No gain or loss is recognised in the Statement of Profit and Loss on the purchase, sale, issue or cancellation of the Group's own equity instruments.

3. Impairment of financial assets

The Group assesses, at each reporting date, whether a financial asset or a group of financial assets is impaired. Ind AS-109 on Financial Instruments, requires expected credit losses to be measured through a loss allowance. For trade receivables only, the Group recognises expected lifetime losses using the simplified approach permitted by Ind AS-109, from initial recognition of the receivables. For other financial assets (not being equity instruments or debt instruments measured subsequently at FVTPL) the expected credit losses are measured at the 12 month expected credit losses or an amount equal to the lifetime expected credit losses if there has been a significant increase in credit risk since initial recognition.

4. Offsetting of financial instruments

Financial assets and financial liabilities are offset and the net amount is reported in the balance sheet if there is a currently enforceable legal right to offset the recognised amounts and there is an intention to settle on a net basis, to realise the assets and settle the liabilities simultaneously.

y. Business Combination

The Group uses the "acquisition method" of accounting to account for its business combinations as per which the identifiable assets or liabilities (and contingent liabilities) assumed are recognised at their fair values (with limited exceptions). Goodwill is measured as the excess of the sum of the consideration transferred, the amount of no controlling interests of the acquire, and the fair value of the acquirer's previously held equity interests in the acquiree over the net of the acquisition date amounts of identifiable assets acquired and the liabilities assumed. If those amounts are less than the fair value of the net identifiable assets of the business acquired, the difference is recognised in Other Comprehensive Income and accumulated in equity as Capital Reserve provided there is clear evidence of the underlying reasons for classifying the business combination as a bargain purchase. In other cases, the bargain purchase gain is recognised directly in equity as Capital Reserve.



Summary of significant accounting policies and other explanatory Information (Cont'd) (All amounts are in Indian Rupees (₹) Lakhs, unless otherwise stated

2B Summary of significant accounting policies (Cont'd)

y. Business Combination (Cont'd)

Transaction costs incurred (other than debt related) in connection with a business combination, such as legal fees, due diligence fees and other professional and consulting fees are expensed as incurred. If the Group obtains control over one or more entities that are not businesses, then the bringing together of those entities are not business combinations. The cost of acquisition is allocated among the individual identifiable assets and liabilities of such entities, based on their relative fair values at the date of acquisition. Such transactions do not give rise to goodwill and no non-controlling interest is recognised. Business combinations of entities under common control are accounted using the "pooling of interests" method and assets and liabilities are reflected at the predecessor carrying values and the only adjustments that are made are to harmonise accounting policies. The figures for the previous periods are restated as if the business combination had occurred at the beginning of the preceding period irrespective of the actual date of the combination

Acquisitions of businesses are accounted for using the acquisition method. The consideration transferred in a business combination is measured at fair value, which is calculated as the sum of the acquisition-date fair values of the assets transferred by the Group, liabilities incurred by the Group to the former owners of the acquiree and the equity interests issued by the Group in exchange for control of the acquiree. Acquisition-related costs are generally recognized in Statement of Profit and Loss as incurred.

At the acquisition date, the identifiable assets acquired and the liabilities assumed are recognized at their fair value at the acquisition date. Goodwill is measured as the excess of the sum of the consideration transferred, the amount of any non-controlling interests in the acquiree, and the fair value of the acquirer's previously held equity interest in the acquiree (if any) over the net of the acquisition-date amounts of the identifiable assets acquired and the liabilities assumed. Non-controlling interests that are present ownership interests and entitle their holders to a proportionate share of the entity's net assets in the event of liquidation may be initially measured either at fair value or at the non-controlling interests' proportionate share of the recognised amounts of the acquiree's identifiable net assets. The choice of measurement basis is made on a transaction-by-transaction basis. Other types of non-controlling interests are measured at fair value or, when applicable, on the basis specified in another Ind AS. Business combinations arising from transfer of interests in entities that are under common control are accounted at historical cost. The difference between any consideration given and the aggregate historical carrying amounts of assets and liabilities of the acquired entity are recorded in shareholders' equity.

z. Rounding of amounts

All amounts disclosed in the consolidated financial statements and notes have been rounded off to the nearest lakhs with two decimals as per the requirement of Schedule II, unless otherwise stated.

aa. Cash and cash equivalents

Cash and cash equivalent in the statement of financial position comprises cash at banks and on hand, demand deposits, short-term deposits with an original maturity of three months or less and highly liquid investments that are readily convertible into known amounts of cash, which are subject to an insignificant risk of changes in value.

ab. New standards or other amendments issued but not yet effective

Ministry of Corporate Affairs ("MCA") notifies new standards or amendments to the existing standards under Companies (Indian Accounting Standards) Rules as issued from time to time. On 31 March 2023, the MCA amended the Companies (Indian Accounting Standards) Amendment Rules, 2023, as below:

Ind AS 1 - Presentation of Financial Statements -

This amendment requires the entities to disclose their material accounting policies rather than their significant accounting policies. The effective date for adoption of this amendment is annual periods beginning on or after 01 April 2023. The Company has evaluated the amendment and the impact of the amendment is insignificant in the financial statements.

Ind AS 8 - Accounting Policies, Changes in Accounting Estimates and Errors -

This amendment has introduced a definition of 'accounting estimates' and included amendments to IndAS 8 to help entities distinguish changes in accounting policies from changes in accounting estimates. The effective date for adoption of this amendment is annual periods beginning on or after 01 April 2023. The Company has evaluated the amendment and there is no impact on its financial statements.

Ind AS 12 - Income Taxes -

This amendment has narrowed the scope of the initial recognition exemption so that it does not apply to transactions that give rise to equal and offsetting temporary differences. The effective date for adoption of this amendment is annual periods beginning on or after 01 April 2023. The Company has evaluated the amendment and there is no impact on its financial statement.



	Land (Freehold)	Buildings (including improvements)	Plant and equipments	Furniture and fixtures	Vehicles	Office equipment	Computer equipment	Total
Gross carrying amount								
Balance as at 01 April 2021	7,258.06	13,729.84	10,458.95	5,120,28	765.21	967.01	634.98	38,934.34
Additions	7,230.00	316.75	94.99	26.35	703,21	56.05	28.89	523.03
Disposals / written off	_	310.73	(22.88)	(2.45)	_	(0.88)	20.07	(26.21
Adjustment on account of loss on Control	(1,069.11)	(5,597.19)	(2,945.26)	(572.69)	(15.21)	(18.99)	(180.10)	(10,398.56
Balance as at 31 March 2022	6,188.95	8,449.40	7,585.80	4,571.49	750.00	1,003.19	483.77	29,032,60
Additions	340.25	80.81	127.22	88.42	177.46	133.73	48.19	996.08
Disposals / written off	-	-	4.13	32.54	-	2.16	0.02	38.85
Balance as at 31 March 2023	6,529.20	8,530,21	7,708.89	4,627,37	927.46	1,134,76	531.95	29,989.83
Charge for the year Adjustment on account of loss on Control	43.20 (153.60)	483.75 (1,898.39)	583.53 (2,103.80)	176.23 (553.33)	17.42 (15.21)	13.43 (17.55)	20.91 (177.62)	1,338.4
Balance as at 01 April 2021	571.23	5,866.40	7,992.43	4,483.14	737.07	934.54	602.77	21,187.5
<u> </u>	(153.60)	(1,898.39)		, ,	(15.21)	, ,	(177.62)	. ,
Reversal on disposal / adjustments	-		(19.34)	(2.06)		(0.88)		(22.27
Balance as at 31 March 2022	460.83	4,451.76	6,452.82	4,103.98	739.28	929.54	446.05	17,584.2
Charge for the year	32.40	247.32	417.25	178.25	21.54	31.85	22.97	951.5
Reversal on disposal / adjustments	- 402.02	- 4 (00.00	(3.19)	(32.08)	7(0.00	(2.16)	(0.02)	(37.45
Balance as at 31 March 2023	493.23	4,699.08	6,866.88	4,250.15	760.82	959.23	469.00	18,498.3
Net block	T I		1	1		1		
Balance as at 31 March 2022	5,728.12	3,997.64	1,132.97	467.50	10.72	73.65	37.72	11,448.3
Balance as at 31 March 2023	6,035.97	3,831,13	842.01	377.22	166.64	175.53	62.94	11,446.3
Datance as at 51 March 2025	0,033.77	3,031.13	042.01	377.22	100.04	175,55	02.74	11,471.4
Note								
Refer note 22 for assets held-for-sale.								
Unless otherwise stated all assets are owned	by the Group and	none of the assets are	e given on lease.					
Certain property, plant and equipment are pl								

					As at	As at
					31 March 2023	31 March 2022
4	Capital work-in-progress					
	Opening balance				38.65	93.58
	Add: Additions during the year				36.62	157.35
	Less: Capitalised during the yea	ır			-	(198.98)
	Less: Projects temporarily suspe	ended written off			-	(13.30)
					75.27	38.65
	Capital work-in-progress agein	•				
					for a period of	
		< 1 year	1-2 years	2-3 years	>3 years	Total
	As at 31 March 2023					
	Projects in progress	36.62	28.21	2.87	7.57	75.27
		36.62	28.21	2.87	7.57	75.27
	As at 31 March 2022					
	Projects in progress	28.21	2.87	7.57	-	38.65
		28.21	2.87	7.57	-	38.65
	Notes:					
(i)	There are no projects that are	overdue its completio	n as on 31 Marc	ch 2023 and 31	March 2022.	
(ii)	There are no projects that have	e been suspended as o	n 31 March 202	23 and 31 Marc	th 2022.	

5	Right-of-use assets								
		Land	Buildings	Total					
	Gross carrying amount	·							
	Balance as at 01 April 2021	1,079.41	4,650.21	5,729.62					
	Additions	-	1,931.47	1,931.47					
	Disposals/written off	-	-	-					
	Balance as at 31 Mar 2022	1,079.41	6,581.68	7,661.09					
	Additions	-	2,147.32	2,147.32					
	Disposals/written off	-	-	-					
	Balance as at 31 March 2023	1,079.41	8,729.00	9,808.41					
	Accumulated depreciation								
	Balance as at 01 April 2021	92.12	924.27	1,016.39					
	Charge for the year	46.33	549.25	595.58					
	Disposals/written off	-	-	-					
	Balance as at 31 Mar 2022	138.45	1,473.52	1,611.97					
	Charge for the year	46.33	829.98	876.31					
	Disposals/written off	-	-	-					
	Balance as at 31 March 2023	184.78	2,303.50	2,488.28					
	Net block								
	Balance as at 31 March 2022	940.96	5,108.16	6,049.12					
	Balance as at 31 March 2023	894.63	6,425.49	7,320.13					

		As at 31 March 2023	As at 31 March 2022
6	Goodwill		
	Cost or deemed cost	1,763.97	1,763.97
		1,763.97	1,763.97
	Note:		
	it might be impaired. For the purpose of impairment testing, goodwill, which arose on acquisition of the assets / entities, is allocated to a cash generating unit "CGU" representing the lowest level with the Group at which goodwill is monitored for internal management reporting purpose.		
	The recoverable value of the CGU is determined on the basis of 'value in use'. The Group determined value in use using the discounted future cash flow approach. This is based on financial budgets approved by management covering a period of 5 years. Cash flow projection beyond 5 years time period are extrapolated using the estimated capitalisation rates.		
	The key assumptions used for the calculations are as follows: -Discount rate:14-16% -Capitalisation rate: 7-8% -Estimated cash flow of 5 years based on formal/ approved internal management budgets with extrapolation for the remaining period.		
	The above discount rate is based on the Weighted Average Cost of Capital (WACC) of the Company. As at 31 March 2023, the estimated recoverable amount of the CGU exceeded its carrying amount.		



7 Other intangible assets		
	Computer Softwares	Total
Gross block	· · · · · · · · · · · · · · · · · · ·	
Balance as at 01 April 2021	67.24	67.24
Additions	5.48	5.48
Disposals / written off	-	-
Balance as at 31 March 2022	72.72	72.72
Additions	3.19	3.19
Disposals / written off	-	-
Balance as at 31 March 2023	75.91	75.91
Accumulated depreciation		
Balance as at 01 April 2021	50.51	50.51
Charge for the year	10.28	10.28
Reversal on disposal / adjustments	-	-
Balance as at 31 March 2022	60.79	60.79
Charge for the year	9.29	9.29
Reversal on disposal / adjustments	-	-
Balance as at 31 March 2023	70.08	70.08
Net block		
Balance as at 31 March 2022	11.93	11.93
Balance as at 31 March 2023	5.83	5.83

		As at	As at
		31 March 2023	31 March 2022
8	Investments		
	Investment in associate (unquoted)		
	Ksheer Sagar Developers Private Limited (3,000,000 shares of ₹ 10 each) (Refer Note 58)	2,659.00	2,430.50
	Government securities (unquoted) carried at cost		
	National savings certificate	2.25	2.25
		2,661.25	2,432.75
	Notes:	-	
	1. Aggregate value of unquoted investments	2,661.25	2,432.75
	2. Aggregate amount of impairment in value of investments	-	-

9	Non-current loans		
	(Unsecured, considered good)		
	Loans to associate (Refer Note 48)	697.40	696.84
		697.40	696.84

10	Other financial assets		
	(Unsecured, considered good)		
	Balances with banks under lien		
	for hotel properties	825.90	300.00
	for others	5.00	5.00
	Balances with banks in deposit accounts (with maturity more than 12 months)	276.52	104.58
	Security deposits		
	for hotel properties (Refer Note 48)	485.90	488.09
	for others	986.11	1,008.31
	Interest accrued (Refer Note 48)	130.20	78.65
	Others	393.80	202.88
		3,103.42	2,187.51
	(Unsecured, considered doubtful)		
	Security deposits for others	12.00	12.00
	Other advances	39.79	39.79
		51.79	51.79
	Less: Allowances for doubtful advances / deposits	(51.79)	(51.79)
		-	-
		3,103.42	2,187.51



				31 M	As at arch 2023	As at 31 March
11	Deferred tax assets (net)					2022
				•		
	Deferred tax assets				1,060.13	1,130.25
	Deferred tax liabilities				(344.40)	(279.43)
	Net deferred tax assets				715.73	850.82
	Significant components of deferred tax asset	/ (liability) fo	r the year ende	d 31 March 20	23 are as follo	ws:
		Opening Balance	Recognised in SPL	Recognised in OCI	MAT credit utilised	Closing Balance
	(i) Difference between written down value of fixed assets as per books of accounts and Income Tax Act,1961	(279.43)	(64.97)	-	-	(344.40)
	(ii) Provision for doubtful receivables and advances	58.22	10.15		-	68.37
	(iii) Re-measurement of defined benefit liability	132.55	12.22	1.39	-	146.16
	(iv) Disallowance under Sec 40(a)(ia)	138.74	(93.87)	-	-	44.87
	(v) Minimum Alternate Tax (MAT) Credit	54.03	(21.64)	-	-	32.39
	(vi) Measurement of security deposits at fair value	83.81	(6.90)	-	-	76.91
	(vii) Lease liabilities net of lease assets	531.83	159.60	-	-	691.43
	(viii) Carry forward of losses	131.07	(131.07)	-	-	-
	Total	850.82	(136.48)	1.39	-	715.73
	Significant components of deferred tax asset	/ (liability) fo	r the year ende	d 31 March 20	22 are as follo	ws:
		Opening Balance	Recognised in SPL	Recognised in OCI	MAT credit utilised	Closing Balance
	(i) Difference between written down value of fixed assets as per books of accounts and Income Tax Act,1961	(306.45)	27.02	-	-	(279.43)
	(ii) Provision for doubtful receivables and advances	77.45	(19.23)	-	-	58.22
	(iii) Re-measurement of defined benefit liability	115.74	12.42	4.39	-	132.55
	(iv) Disallowance under Sec 40(a)(ia)	102.75	35.99	-	-	138.74
	(v) Valuation of loan under effective interest rate	(16.26)	16.26	-	-	-
	(vi) Minimum Alternate Tax (MAT) Credit	54.03	-	-	-	54.03
	(vii) Measurement of security deposits at fair value	83.09	0.72	-	-	83.81
	(viii) Lease assets net of lease liabilities	503.41	28.42	-	-	531.83
	(ix) Carry forward of losses	438.89	(307.82)	-	-	131.07
	Total	1,052.65	(206.22)	4.39	-	850.82

	As at	As at
	31 March 2023	31 March 2022
12 Non-current tax assets (net)		
Advance tax, net of provision	1,021.45	1,042.26
	1,021.45	1,042.26



Summary of significant accounting policies and other explanatory Information (Cont'd) (All amounts are in Indian Rupees (7) Lakhs, unless otherwise stated

		As at	As at
		31 March 2023	31 March 2022
13	Other non-current assets	·	
	Balances with government authorities	50.97	6.63
	Dues from related parties (Refer Note 48)	20.71	12.74
	Prepaid expenses	145.25	41.00
		216.93	60.37
	Capital advances -Unsecured, considered doubtful	-	1.76
	Less: Provision for doubtful advances	-	(1.76)
		-	-
		216.93	60.37

14	Inventories		
	(At lower of cost or net realisable value)		
	Food and beverages	167.86	142.29
	Stores and spares	57.57	50.07
		225.43	192.35

15	Current loans		
	(Unsecured, considered good)		
	Loans to others	58.40	232.00
		58.40	232.00
	The Company has granted loans or advances in the nature of loans, which are repaya any terms or period of repayment, as per details below: Particulars	ble on demand or witho	ut specifying
	any terms or period of repayment, as per details below: Particulars Aggregrate amount of loan or advance in the nature of loan outstanding		ut specifying 696.84
	any terms or period of repayment, as per details below: Particulars	Associate	. , 3

		•			•	Α	s at	As at
						31 Mai	rch 2023	31 March 2022
6	Trade receivables							
	Unsecured							
	- Considered good						3,203.91	2,082.9
	- Credit impaired						263.97	193.4
							3,467.88	2,276.4
	Less: Allowance for credit impair	red					(263.97)	(193.49
							3,203.91	2,082.9
	Trade receivables ageing sched							
			g for followir			transactio		
		Unbilled	< 6 months	6 months - 1 year	1-2 years	2-3 years	>3 years	Total
	As at 31 March 2023	•		-	•		•	
	Undisputed Trade receivables - considered good	171.43	3,014.15	-	-	18.33		- 3,203.9
	Undisputed Trade Receivables - credit impaired	-	43.56	65.85	41.57	53.30	59.6	9 263.9
			3,057.71	65.85	41.57	71.63	59.6	9 3,467.8
	As at 31 March 2022							
	Undisputed Trade receivables - considered good	195.02	1,887.93	-	-	-		- 2,082.9
	Undisputed Trade Receivables - credit impaired	-	-	60.09	46.26	31.41	55.7	3 193.4
			1,887.93	60.09	46.26	31.41	55.7	3 2,276.4

Note:

No trade or other receivable are due from directors or other officers of the Group either severally or jointly with any other person. Nor any trade or other receivable are due from firms or private companies respectively in which any director is a partner, a director or a member. Trade receivable are non interest bearing and are generally on terms of 30-90 days from the date of invoice.



Summary of significant accounting policies and other explanatory Information (Cont'd) (All amounts are in Indian Rupees (₹) Lakhs, unless otherwise stated

		As at	As at
		31 March 2023	31 March 2022
7	Cash and cash equivalents		
	Balances with banks		
	- in current accounts	2,015.23	1,653.3
	- in deposit accounts (with maturity upto 3 months)	1,974.55	200.0
	Cash in hand	44.88	34.0
		4,034.66	1,887.3
8	Bank balances other than cash and cash equivalents		
	Balances with banks		
	- in deposit accounts (with maturity more than 3 months but less than 12 months)	3,109.13	2,813.0
	- Unpaid dividend account	3.72	3.7
		3,112.85	2,816.7
9	Other financial assets		
	Interest accrued on deposits	199.02	114.3
	Security deposits	12.24	11.7
	Interest accrued on receivables (Refer Note 48)	195.87	130.
	Unbilled revenue	-	9.0
	Other receivables	228.91	223
	(Unsecured, considered doubtful)	636.04	488.6
	Other receivables	12.84	12.
	Less: Allowances for other receivables	(12.72)	(12.7
	Less. Attowartees for other receivables	(12.72)	(12.7
		0.40	
		0.12	
		0.12 635.93	488.6
0	Current tax assets (net)		488.0
:0	Current tax assets (net) Advance tax net of provision	635.93	
:0	Current tax assets (net) Advance tax, net of provision	635.93 5.34	5.
:0		635.93	5.
:0		635.93 5.34	5.
	Advance tax, net of provision Other current assets	5.34 5.34	5.º 5.º
	Advance tax, net of provision	635.93 5.34	5. 5. 176.
	Advance tax, net of provision Other current assets Advances to suppliers Prepaid expenses Advances due from employees	5.34 5.34 5.34 185.43 107.46 44.34	5. 5.9 176. 127.
	Advance tax, net of provision Other current assets Advances to suppliers Prepaid expenses Advances due from employees Balances with government authorities	5.34 5.34 185.43 107.46	5. 5, 176. 127. 38. 7.
	Advance tax, net of provision Other current assets Advances to suppliers Prepaid expenses Advances due from employees Balances with government authorities Preliminary expenses	5.34 5.34 5.34 185.43 107.46 44.34 52.55	5. 5, 176. 127. 38. 7.
	Advance tax, net of provision Other current assets Advances to suppliers Prepaid expenses Advances due from employees Balances with government authorities	5.34 5.34 5.34 185.43 107.46 44.34 52.55	5. 5, 176. 127. 38. 7.
	Advance tax, net of provision Other current assets Advances to suppliers Prepaid expenses Advances due from employees Balances with government authorities Preliminary expenses	5.34 5.34 5.34 185.43 107.46 44.34 52.55	5. 176. 127. 38. 7. 114.
	Advance tax, net of provision Other current assets Advances to suppliers Prepaid expenses Advances due from employees Balances with government authorities Preliminary expenses	5.34 5.34 5.34 185.43 107.46 44.34 52.55 - 5.09	5. 5. 176. 127. 38. 7. 114.
	Advance tax, net of provision Other current assets Advances to suppliers Prepaid expenses Advances due from employees Balances with government authorities Preliminary expenses Other receivables	5.34 5.34 5.34 185.43 107.46 44.34 52.55 - 5.09	5. 176. 127. 38. 7. 114. 44.
:1	Advance tax, net of provision Other current assets Advances to suppliers Prepaid expenses Advances due from employees Balances with government authorities Preliminary expenses Other receivables Less: Allowances for Advances	5.34 5.34 5.34 185.43 107.46 44.34 52.55 - 5.09 394.87	5. 176. 127. 38. 7. 114. 44.
	Advance tax, net of provision Other current assets Advances to suppliers Prepaid expenses Advances due from employees Balances with government authorities Preliminary expenses Other receivables Less: Allowances for Advances Assets held-for-sale	5.34 5.34 5.34 185.43 107.46 44.34 52.55 5.09 394.87 (43.41) 351.46	5. 5. 176. 127. 38. 7. 114. 44. 508.
:1	Advance tax, net of provision Other current assets Advances to suppliers Prepaid expenses Advances due from employees Balances with government authorities Preliminary expenses Other receivables Less: Allowances for Advances Assets held-for-sale Property, plant and equipment	5.34 5.34 5.34 185.43 107.46 44.34 52.55 - 5.09 394.87 (43.41) 351.46	5.9 5.9 176 127 38 7 114 44 508
:1	Advance tax, net of provision Other current assets Advances to suppliers Prepaid expenses Advances due from employees Balances with government authorities Preliminary expenses Other receivables Less: Allowances for Advances Assets held-for-sale	5.34 5.34 5.34 185.43 107.46 44.34 52.55 5.09 394.87 (43.41) 351.46	5. 176. 127. 38. 7. 114. 44. 508.: 1,277. 487.
:1	Advance tax, net of provision Other current assets Advances to suppliers Prepaid expenses Advances due from employees Balances with government authorities Preliminary expenses Other receivables Less: Allowances for Advances Assets held-for-sale Property, plant and equipment Capital work-in-progress	5.34 5.34 5.34 185.43 107.46 44.34 52.55 5.09 394.87 (43.41) 351.46	5. 176. 127. 38. 7. 114. 44. 508.: 1,277. 487.
:1	Advance tax, net of provision Other current assets Advances to suppliers Prepaid expenses Advances due from employees Balances with government authorities Preliminary expenses Other receivables Less: Allowances for Advances Assets held-for-sale Property, plant and equipment Capital work-in-progress Other non-current asssets Less: Provision for impairment	5.34 5.34 5.34 185.43 107.46 44.34 52.55 - 5.09 394.87 (43.41) 351.46 1,377.76 558.59 353.80	5. 176. 127. 38. 7. 114. 44. 508.: 1,277. 487. 320.
:1	Advance tax, net of provision Other current assets Advances to suppliers Prepaid expenses Advances due from employees Balances with government authorities Preliminary expenses Other receivables Less: Allowances for Advances Assets held-for-sale Property, plant and equipment Capital work-in-progress Other non-current asssets Less: Provision for impairment Property, plant and equipment	5.34 5.34 5.34 185.43 107.46 44.34 52.55 5.09 394.87 (43.41) 351.46 1,377.76 558.59 353.80	5.9 5.9 176. 127.1 38.1 7.1 114.4 44.1 508.3 508.3 1,277.1 487.1 320.
:1	Advance tax, net of provision Other current assets Advances to suppliers Prepaid expenses Advances due from employees Balances with government authorities Preliminary expenses Other receivables Less: Allowances for Advances Assets held-for-sale Property, plant and equipment Capital work-in-progress Other non-current asssets Less: Provision for impairment	5.34 5.34 5.34 185.43 107.46 44.34 52.55 - 5.09 394.87 (43.41) 351.46 1,377.76 558.59 353.80	5.9 5.9 176. 127. 38. 7. 114. 44. 508.

The Group had classified non-current assets of a subsidiary as assets held-for-sale in accordance with the management's plan to dispose the assets of the subsidiary. Impairment on such assets was recorded basis the sale offers received by the subsidiary. The

During the year ended 31 March 2022, the Group had sold one of its subsidiary in accordance with the management's plan.

Group is of the view that it will be able to sell its non-current assets in a subsidiary in the upcoming financial year.

This sale resulted in a gain of ₹359.63 which had been disclosed as an exceptional item in Note 44.



23		As a	ונ		As at
23		31 March	2023		arch 2022
23	Chara assistal	Number	Amounts	Number	Amounts
	Share capital				
	Authorised share capital				
	Equity shares of ₹ 10 each	5,00,00,000	5,000.00	5,00,00,000	5,000.00
		5,00,00,000	5,000.00	5,00,00,000	5,000.00
	Issued, subscribed and fully paid up	, ,,,,,,,,,,,,,,,,,,,,,,,,,,,,,,,,,,,,,	5,555,55	2,22,22,22	,,,,,,,,,,,,,,,,,,,,,,,,,,,,,,,,,,,,,,,
	* * * * * * * * * * * * * * * * * * * *				
	Equity shares of ₹ 10 each	2,74,25,215	2,742.52	2,74,25,215	2,742.52
		2,74,25,215	2,742.52	2,74,25,215	2,742.52
(a)	Reconciliation of equity share capital				
	Balance at the beginning of the year	2,74,25,215	2,742,52	2,74,25,215	2,742.52
	Less: Additions/deletions during the year	-	-		2,742.32
	Balance at the end of the year	2,74,25,215	2,742.52	2,74,25,215	2,742.52
	buttinee at the end of the year			, , ,	
		As a 31 March			As at arch 2022
		Number	% %	Number	% %
				·	1
(b)	Shareholders holding more than 5% of the shares of	f the Company			
	Equity shares of ₹ 10 each				
	Mr. Chander K. Baljee	1,07,56,595	39.22%	1,18,43,031	43.18%
	Baljees Hotels and Real Estates Private Limited	57,14,689	20.84%	57,14,689	
		1,64,71,284	60.06%	1,75,57,720	64.02%
(c)	Terms and rights attached to equity shares				
	Ti C	1 (7.10			
	The Company has one class of equity shares having a face vote per share. The Company declares and pays divider				
	subject to the approval of the shareholders in the ensuin	g Annual General A	Meeting. In the		
	holders of equity will be entitled to receive the remainin				
	distribution will be in proportion to the number of equity	shares held by the	e shareholders.	tribution of all pref	erential amounts. The
(d)	distribution will be in proportion to the number of equity Aggregate number of bonus shares issued and shares is	shares held by the	e shareholders.	tribution of all pref	erential amounts. The
(d)	Aggregate number of bonus shares issued and shares is immediately preceding the reporting date	shares held by the	e shareholders. ation other tha	tribution of all pref	period of five years
(d)	distribution will be in proportion to the number of equity Aggregate number of bonus shares issued and shares is	shares held by the sued for considera ere been any buy ba	e shareholders. ation other tha ack of shares du	n cash during the	period of five years
	Aggregate number of bonus shares issued and shares is immediately preceding the reporting date The Company has not issued any bonus shares nor has the March 2023. Further, the Company has not issued any shares not issued any shares nor has the March 2023.	shares held by the sued for considera ere been any buy ba ares without payme	e shareholders. ation other that ack of shares duent being receive	ribution of all prefunction cash during the uring five years imned in cash.	period of five years nediately preceding 31
(d) (e)	distribution will be in proportion to the number of equity Aggregate number of bonus shares issued and shares is immediately preceding the reporting date The Company has not issued any bonus shares nor has the	shares held by the sued for considera ere been any buy ba ares without payme	e shareholders. ation other that ack of shares duent being receive	ribution of all prefunction cash during the uring five years imned in cash.	period of five years nediately preceding 31
	Aggregate number of bonus shares issued and shares is immediately preceding the reporting date The Company has not issued any bonus shares nor has the March 2023. Further, the Company has not issued any shares not issued any shares nor has the March 2023.	shares held by the sued for considera ere been any buy ba ares without payme	e shareholders. ation other that ack of shares duent being receivers Employee 9	ribution of all prefunction cash during the uring five years imned in cash.	period of five years nediately preceding 31 eme, 2014
	Aggregate number of bonus shares issued and shares is immediately preceding the reporting date The Company has not issued any bonus shares nor has the March 2023. Further, the Company has not issued any shares reserved for issue under options granted un	shares held by the sued for considera ere been any buy ba ares without payme	e shareholders. ation other that ack of shares duent being receivers Employee 9	in cash during the uring five years imn red in cash. Stock Option Scho	period of five years nediately preceding 31 eme, 2014 As at
(e)	distribution will be in proportion to the number of equity Aggregate number of bonus shares issued and shares is immediately preceding the reporting date The Company has not issued any bonus shares nor has the March 2023. Further, the Company has not issued any shares reserved for issue under options granted un Ordinary Shares of ₹ 10 each	shares held by the sued for considera ore been any buy ba ares without payme der the Company	e shareholders. ation other that ack of shares duent being receivers Employee 9	in cash during the uring five years imn ved in cash. Stock Option Sch As at 31 March 2023	period of five years nediately preceding 31 eme, 2014 As at 31 March 2022
	Aggregate number of bonus shares issued and shares is immediately preceding the reporting date The Company has not issued any bonus shares nor has the March 2023. Further, the Company has not issued any shares reserved for issue under options granted un	shares held by the sued for considera are been any buy ba ares without payme der the Company	e shareholders. ation other that ack of shares duent being receivers Employee 9	tribution of all pref an cash during the uring five years imm /ed in cash. Stock Option Scho As at 31 March 2023	period of five years nediately preceding 31 eme, 2014 As at 31 March 2022 10,49,698 hare). The proposal is
(e) (f)	Aggregate number of bonus shares issued and shares is immediately preceding the reporting date The Company has not issued any bonus shares nor has the March 2023. Further, the Company has not issued any shares nor issued any shares reserved for issue under options granted un Ordinary Shares of ₹ 10 each The Board of Directors, in its meeting held on 30 May 202 subject to the approval of shareholders at the upcoming ₹ 548.50.	shares held by the sued for considera are been any buy ba ares without payme der the Company	e shareholders. ation other that ack of shares duent being receivers Employee 9	tribution of all pref an cash during the uring five years imm /ed in cash. Stock Option Scho As at 31 March 2023	period of five years nediately preceding 31 eme, 2014 As at 31 March 2022 10,49,698 hare). The proposal is
(e)	Aggregate number of bonus shares issued and shares is immediately preceding the reporting date The Company has not issued any bonus shares nor has the March 2023. Further, the Company has not issued any shares not issued any shares reserved for issue under options granted un Ordinary Shares of ₹ 10 each The Board of Directors, in its meeting held on 30 May 202 subject to the approval of shareholders at the upcoming ₹ 548.50. Disclosure of shareholding of promoters	shares held by the sued for considera are been any buy ba ares without payme der the Company	e shareholders. ation other that ack of shares duent being receivers Employee 9	tribution of all pref an cash during the uring five years imm /ed in cash. Stock Option Scho As at 31 March 2023	period of five years nediately preceding 31 eme, 2014 As at 31 March 2022 10,49,698 hare). The proposal is
(e) (f)	Aggregate number of bonus shares issued and shares is immediately preceding the reporting date The Company has not issued any bonus shares nor has the March 2023. Further, the Company has not issued any shares not issued any shares reserved for issue under options granted un Ordinary Shares of ₹ 10 each The Board of Directors, in its meeting held on 30 May 202 subject to the approval of shareholders at the upcoming ₹ 548.50. Disclosure of shareholding of promoters Equity shares of ₹10 each with voting rights	shares held by the sued for considera are been any buy ba ares without payme der the Company	e shareholders. ation other that ack of shares duent being receivers Employee States and if applications and if applications and if applications are shareholders.	in cash during the uring five years immed in cash. Stock Option School As at 31 March 2023 - 10% (₹ 2 per equity sproved would result	period of five years mediately preceding 31 eme, 2014 As at 31 March 2022 10,49,698 hare). The proposal is t in a cash outflow of
(e) (f)	Aggregate number of bonus shares issued and shares is immediately preceding the reporting date The Company has not issued any bonus shares nor has the March 2023. Further, the Company has not issued any shares not issued any shares reserved for issue under options granted un Ordinary Shares of ₹ 10 each The Board of Directors, in its meeting held on 30 May 202 subject to the approval of shareholders at the upcoming ₹ 548.50. Disclosure of shareholding of promoters	shares held by the sued for considera are been any buy ba ares without payme der the Company	e shareholders. ation other that ack of shares duent being receivers Employee 9	tribution of all pref an cash during the uring five years imm /ed in cash. Stock Option Scho As at 31 March 2023	period of five years nediately preceding 31 eme, 2014 As at 31 March 2022 10,49,698 hare). The proposal is t in a cash outflow of % Change during
(e) (f)	Aggregate number of bonus shares issued and shares is immediately preceding the reporting date The Company has not issued any bonus shares nor has the March 2023. Further, the Company has not issued any shares nor issued any shares reserved for issue under options granted un Ordinary Shares of ₹ 10 each The Board of Directors, in its meeting held on 30 May 202 subject to the approval of shareholders at the upcoming ₹ 548.50. Disclosure of shareholding of promoters Equity shares of ₹10 each with voting rights Promoter Name	shares held by the sued for considera are been any buy ba ares without payme der the Company	e shareholders. ation other that ack of shares duent being receivers Employee States and if applications and if applications and if applications are shareholders.	in cash during the uring five years immed in cash. Stock Option School As at 31 March 2023 - 10% (₹ 2 per equity sproved would result	period of five years nediately preceding 31 eme, 2014 As at 31 March 2022 10,49,698 hare). The proposal is t in a cash outflow of
(e) (f)	Aggregate number of bonus shares issued and shares is immediately preceding the reporting date The Company has not issued any bonus shares nor has the March 2023. Further, the Company has not issued any shares not issued any shares reserved for issue under options granted un Ordinary Shares of ₹ 10 each The Board of Directors, in its meeting held on 30 May 202 subject to the approval of shareholders at the upcoming ₹ 548.50. Disclosure of shareholding of promoters Equity shares of ₹10 each with voting rights Promoter Name As at 31 March 2023	shares held by the sued for considera are been any buy ba ares without payme der the Company	e shareholders. ation other that ack of shares duent being received by semployee states and if applications and if applications and if applications and if shares	tribution of all pref in cash during the uring five years immed in cash. Stock Option School As at 31 March 2023	period of five years nediately preceding 31 eme, 2014 As at 31 March 2022 10,49,698 hare). The proposal is t in a cash outflow of % Change during the year
(e) (f)	Aggregate number of bonus shares issued and shares is immediately preceding the reporting date The Company has not issued any bonus shares nor has the March 2023. Further, the Company has not issued any shares nor issued any shares reserved for issue under options granted un Ordinary Shares of ₹ 10 each The Board of Directors, in its meeting held on 30 May 202 subject to the approval of shareholders at the upcoming ₹ 548.50. Disclosure of shareholding of promoters Equity shares of ₹10 each with voting rights Promoter Name As at 31 March 2023 Mr. Chander K. Baljee	shares held by the sued for considera are been any buy ba ares without payme der the Company	e shareholders. ation other that ack of shares duent being receivers. I dividend of 20 eting and if appropriate and if approp	tribution of all prefun cash during the uring five years immed in cash. Stock Option School As at 31 March 2023	period of five years nediately preceding 31 eme, 2014 As at 31 March 2022 10,49,698 hare). The proposal is t in a cash outflow of % Change during
(e) (f)	Aggregate number of bonus shares issued and shares is immediately preceding the reporting date The Company has not issued any bonus shares nor has the March 2023. Further, the Company has not issued any shares not issued any shares reserved for issue under options granted un Ordinary Shares of ₹ 10 each The Board of Directors, in its meeting held on 30 May 202 subject to the approval of shareholders at the upcoming ₹ 548.50. Disclosure of shareholding of promoters Equity shares of ₹ 10 each with voting rights Promoter Name As at 31 March 2023 Mr. Chander K. Baljee Baljees Hotels and Real Estates Private Limited	shares held by the sued for considera are been any buy ba ares without payme der the Company	e shareholders. ation other that ack of shares duent being received by semployee states and if applications and if applications and if applications and if shares	tribution of all prefun cash during the uring five years immed in cash. Stock Option School As at 31 March 2023	period of five years nediately preceding 31 eme, 2014 As at 31 March 2022 10,49,698 hare). The proposal is t in a cash outflow of % Change during the year (9.17%)
(e) (f)	Aggregate number of bonus shares issued and shares is immediately preceding the reporting date The Company has not issued any bonus shares nor has the March 2023. Further, the Company has not issued any shares nor issued any shares reserved for issue under options granted un Ordinary Shares of ₹ 10 each The Board of Directors, in its meeting held on 30 May 202 subject to the approval of shareholders at the upcoming ₹ 548.50. Disclosure of shareholding of promoters Equity shares of ₹10 each with voting rights Promoter Name As at 31 March 2023 Mr. Chander K. Baljee	shares held by the sued for considera are been any buy ba ares without payme der the Company	e shareholders. ation other that ack of shares duent being receivers. I dividend of 20 eting and if appropriate and if approp	tribution of all prefun cash during the uring five years immed in cash. Stock Option School As at 31 March 2023	period of five years nediately preceding 31 eme, 2014 As at 31 March 2022 10,49,698 hare). The proposal is t in a cash outflow of % Change during the year
(e) (f)	Aggregate number of bonus shares issued and shares is immediately preceding the reporting date The Company has not issued any bonus shares nor has the March 2023. Further, the Company has not issued any shares not issued any shares reserved for issue under options granted un Ordinary Shares of ₹ 10 each The Board of Directors, in its meeting held on 30 May 202 subject to the approval of shareholders at the upcoming ₹ 548.50. Disclosure of shareholding of promoters Equity shares of ₹10 each with voting rights Promoter Name As at 31 March 2023 Mr. Chander K. Baljee Baljees Hotels and Real Estates Private Limited Mr. Keshav Baljee Hotel Stay Longer Private Limited Harsha Farms Private Limited	shares held by the sued for considera are been any buy ba ares without payme der the Company	e shareholders. ation other that ack of shares duent being received by semployees. I dividend of 20 deting and if applications of shares. 1,07,56,595 57,14,689 2,29,337 3,97,200	tribution of all prefin cash during the puring five years immided in cash. Stock Option School As at 31 March 2023	period of five years nediately preceding 31 eme, 2014 As at 31 March 2022 10,49,698 hare). The proposal is t in a cash outflow of % Change during the year (9.17%)
(e) (f)	Aggregate number of bonus shares issued and shares is immediately preceding the reporting date The Company has not issued any bonus shares nor has the March 2023. Further, the Company has not issued any shares nor issued any shares reserved for issue under options granted un Ordinary Shares of ₹ 10 each The Board of Directors, in its meeting held on 30 May 202 subject to the approval of shareholders at the upcoming standard to the approval of shareholders at the upcoming standard to the shareholding of promoters Equity shares of ₹10 each with voting rights Promoter Name As at 31 March 2023 Mr. Chander K. Baljee Baljees Hotels and Real Estates Private Limited Mr. Keshav Baljee Hotel Stay Longer Private Limited Harsha Farms Private Limited Ms. Sunita Baljee	shares held by the sued for considera are been any buy ba ares without payme der the Company	shareholders. ation other that ack of shares duent being received by semployees of shares I dividend of 20 deting and if appropriate app	tribution of all prefain cash during the puring five years immed in cash. Stock Option School As at 31 March 2023	period of five years nediately preceding 31 eme, 2014 As at 31 March 2022 10,49,698 hare). The proposal is tin a cash outflow of % Change during the year (9.17%) (100.00%) 100.00%
(e) (f)	Aggregate number of bonus shares issued and shares is immediately preceding the reporting date The Company has not issued any bonus shares nor has the March 2023. Further, the Company has not issued any shares nor issued any shares reserved for issue under options granted un Ordinary Shares of ₹ 10 each The Board of Directors, in its meeting held on 30 May 202 subject to the approval of shareholders at the upcoming ₹ 548.50. Disclosure of shareholding of promoters Equity shares of ₹ 10 each with voting rights Promoter Name As at 31 March 2023 Mr. Chander K. Baljee Baljees Hotels and Real Estates Private Limited Mr. Keshav Baljee Hotel Stay Longer Private Limited Ms. Sunita Baljee Mr. Sunil Sikka	shares held by the sued for considera are been any buy ba ares without payme der the Company	e shareholders. ation other that ack of shares duent being received by semployees. I dividend of 20 deting and if applications of shares. 1,07,56,595 57,14,689 2,29,337 3,97,200	tribution of all prefin cash during the puring five years immided in cash. Stock Option School As at 31 March 2023	period of five years nediately preceding 31 eme, 2014 As at 31 March 2022 10,49,698 hare). The proposal is t in a cash outflow of % Change during the year (9.17%) - (100.00%)
(e) (f)	Aggregate number of bonus shares issued and shares is immediately preceding the reporting date The Company has not issued any bonus shares nor has the March 2023. Further, the Company has not issued any shares nor issued any shares reserved for issue under options granted un Ordinary Shares of ₹ 10 each The Board of Directors, in its meeting held on 30 May 202 subject to the approval of shareholders at the upcoming ₹ 548.50. Disclosure of shareholding of promoters Equity shares of ₹ 10 each with voting rights Promoter Name As at 31 March 2023 Mr. Chander K. Baljee Baljees Hotels and Real Estates Private Limited Mr. Keshav Baljee Hotel Stay Longer Private Limited Mr. Sunita Baljee Mr. Sunita Baljee Mr. Sunit Sikka As at 31 March 2022	shares held by the sued for considera are been any buy ba ares without payme der the Company	e shareholders. ation other that ack of shares duent being receivers. I dividend of 20 teting and if appropriate and if appro	xribution of all prefin cash during the uring five years immoved in cash. Stock Option School As at 31 March 2023	period of five years nediately preceding 31 eme, 2014 As at 31 March 2022 10,49,698 hare). The proposal is tin a cash outflow of % Change during the year (9.17%) (100.00%) - 100.00% - 168.55%
(e) (f)	Aggregate number of bonus shares issued and shares is immediately preceding the reporting date The Company has not issued any bonus shares nor has the March 2023. Further, the Company has not issued any shares nor last the March 2023. Further, the Company has not issued any shares reserved for issue under options granted under the solution of Directors, in its meeting held on 30 May 202 subject to the approval of shareholders at the upcoming 1, ₹ 548.50. Disclosure of shareholding of promoters Equity shares of ₹10 each with voting rights Promoter Name As at 31 March 2023 Mr. Chander K. Baljee Baljees Hotels and Real Estates Private Limited Mr. Keshav Baljee Hotel Stay Longer Private Limited Harsha Farms Private Limited Ms. Sunita Baljee Mr. Sunit Baljee Mr. Sunit Sikka As at 31 March 2022 Mr. Chander K. Baljee	shares held by the sued for considera are been any buy ba ares without payme der the Company	shareholders. ation other that ack of shares duent being received by semployees of shares I dividend of 20 deting and if appropriate app	tribution of all preference in cash during the suring five years immed in cash. Stock Option School As at 31 March 2023	period of five years nediately preceding 31 eme, 2014 As at 31 March 2022 10,49,698 hare). The proposal is tin a cash outflow of % Change during the year (9.17%) (100.00%) - 100.00%
(e) (f)	Aggregate number of bonus shares issued and shares is immediately preceding the reporting date The Company has not issued any bonus shares nor has the March 2023. Further, the Company has not issued any shares nor last the March 2023. Further, the Company has not issued any shares reserved for issue under options granted under the Board of Directors, in its meeting held on 30 May 202 subject to the approval of shareholders at the upcoming ₹ 548.50. Disclosure of shareholding of promoters Equity shares of ₹10 each with voting rights Promoter Name As at 31 March 2023 Mr. Chander K. Baljee Baljees Hotels and Real Estates Private Limited Mr. Keshav Baljee Hotel Stay Longer Private Limited Ms. Sunita Baljee Mr. Sunita Baljee Mr. Sunita Baljee Mr. Sunita Sikka As at 31 March 2022 Mr. Chander K. Baljee Baljees Hotels and Real Estates Private Limited	shares held by the sued for considera are been any buy ba ares without payme der the Company	shareholders. ation other that ack of shares duent being received by semployees of shares I dividend of 20 eting and if appropriate appr	tribution of all preference in cash during the suring five years immed in cash. Stock Option Sche As at 31 March 2023	period of five years nediately preceding 31 eme, 2014 As at 31 March 2022 10,49,698 hare). The proposal is tin a cash outflow of % Change during the year (9.17%) (100.00%) - 100.00% - 168.55%
(e) (f)	Aggregate number of bonus shares issued and shares is immediately preceding the reporting date The Company has not issued any bonus shares nor has the March 2023. Further, the Company has not issued any shares nor issued any shares reserved for issue under options granted under the Board of Directors, in its meeting held on 30 May 202 subject to the approval of shareholders at the upcoming ₹ 548.50. Disclosure of shareholding of promoters Equity shares of ₹10 each with voting rights Promoter Name As at 31 March 2023 Mr. Chander K. Baljee Baljees Hotels and Real Estates Private Limited Mr. Keshav Baljee Hotel Stay Longer Private Limited Ms. Sunita Baljee Mr. Sunit Sikka As at 31 March 2022 Mr. Chander K. Baljee Baljees Hotels and Real Estates Private Limited Mr. Keshav Baljee Mr. Chander K. Baljee Baljees Hotels and Real Estates Private Limited Mr. Keshav Baljee Baljees Hotels and Real Estates Private Limited	shares held by the sued for considera are been any buy ba ares without payme der the Company	e shareholders. ation other that ack of shares duent being received by semployee setting and if applications and if applications are setting	xribution of all prefin cash during the uring five years immed in cash. Stock Option Schras at 31 March 2023	period of five years nediately preceding 31 eme, 2014 As at 31 March 2022 10,49,698 hare). The proposal is tin a cash outflow of % Change during the year (9.17%) (100.00%) 100.00%
(e) (f)	Aggregate number of bonus shares issued and shares is immediately preceding the reporting date The Company has not issued any bonus shares nor has the March 2023. Further, the Company has not issued any shares nor issued any shares reserved for issue under options granted under the Board of Directors, in its meeting held on 30 May 202 subject to the approval of shareholders at the upcoming ₹ 548.50. Disclosure of shareholding of promoters Equity shares of ₹10 each with voting rights Promoter Name As at 31 March 2023 Mr. Chander K. Baljee Baljees Hotels and Real Estates Private Limited Mr. Keshav Baljee Hotel Stay Longer Private Limited Ms. Sunita Baljee Mr. Sunita Baljee Mr. Sunita Sikka As at 31 March 2022 Mr. Chander K. Baljee Baljees Hotels and Real Estates Private Limited Mr. Sunita Sikka As at 31 March 2022 Mr. Chander K. Baljee Baljees Hotels and Real Estates Private Limited	shares held by the sued for considera are been any buy ba ares without payme der the Company	e shareholders. ation other that ack of shares duent being received by semployee services and if applications and if applications are services are services and if applications are services ar	xribution of all prefin cash during the uring five years immed in cash. Stock Option Schras at 31 March 2023	period of five years nediately preceding 31 eme, 2014 As at 31 March 2022 10,49,698 hare). The proposal is tin a cash outflow of % Change during the year (9.17%) (100.00%) - 100.00% - 168.55%



		As at	As at
		31 March 2023	31 March 2022
24	Other equity		
(i)	Securities premium account	11,511.77	11,511.77
(ii)	Share based payment reserve	-	
(iii)	Retained earnings	812.58	(3,887.46)
(iv)	Capital reserve	848.48	848.48
(v)	General reserve	1,103.98	1,103.98
(vi)	Capital redemption reserve	1.49	1.49
(vii)	Foreign currency translation reserve	275.83	198.68
		14,554.13	9,776.94
(i)	Securities premium account		
(-)	This reserve represents the premium on issue of shares and can be utilised in a Companies Act, 2013.	accordance with the p	provisions of the
(ii)	Share based payment reserve		
	employees. The amounts recorded in share based payment reserves are transfe (excess of fair value) upon exercise of stock options by employees. In case of amounts are transferred to general reserve.		
(iii)	Retained earnings		
()	All the profits or losses made by the Group are transferred to retained earning and Loss.	gs from Consolidated S	statement of Profit
(iv)	Capital reserve		
(***)	Reserves transferred when the net fair value of the identifiable assets, liabilit exceeds purchase consideration payable for such acquisition.	ies and contingent lia	bilities acquired
(v)	General reserve		
` '	The General reserve is used from time to time to transfer profits from retaine As the General reserve is created by a transfer from one component of equity comprehensive income, items included in the General reserve will not be reclistatement of Profit and Loss.	to another and is not	an item of other
(vi)	Capital redemption reserve		
	Capital redemption reserve is created on account of redemption or purchase or reserve is utilised in accordance with provisions of the Act.	of the company's own	shares. This
(vii)	Foreign currency translation reserve		
	On consolidation, exchange differences arising from the translation of net inverses recognised in this reserve.	estment in foreign ent	ities are
(viii)	Refer Consolidated Statement of Changes in Equity for movement in each rese	erve.	

		As at	As at
		31 March 2023	31 March 2022
25	Non-current borrowings		
	Secured		
	Term loans		
	- from a bank (refer note a (i) below)	3,555.75	4,053.54
	- from financial institutions (refer note a (ii) below)	1,955.56	1,943.62
	Vehicle loans from a bank (refer note a (iii) below)	18.93	-
		5,530.24	5,997.16
	Less: Current maturities of long-term debt (Refer Note 30)	945.06	784.18
		4,585.18	5,212.98
	Unsecured (refer note b below)		
	- from related parties (Refer Note 48)	1,961.33	1,998.33
		1,961.33	1,998.33
		6,546.51	7,211.31



Summary of significant accounting policies and other explanatory Information (Cont'd) (All amounts are in Indian Rupees (₹) Lakhs, unless otherwise stated

25. Non-current borrowings (cont'd)

		A4	A 4
		As at 31 March 2023	As at 31 March 2022
	Notes:	3 i Marcii 2023	31 March 2022
	notes.		
	Details of terms of repayment, guarantee and security for loans outstanding		
(a)	Secured borrowings		
` '			
(i)	Term loans from a bank		
	HDFC Bank (Term Loan - 1)		
	Loan limit	3608.19	3,608.19
	Loan availed	3608.19	3,608.19
	Amount outstanding	3057.48	3,341.54
	Repayable in 108 monthly instalments commencing from 07 May 2021 Interest rate: 7.50% - 9.25% (MCLR + Risk premium + Spread)		
	HDFC Bank (Term Loan - 2)	742.00	742.00
	Loan limit Loan availed	712.00 712.00	712.00 712.00
	Amount outstanding	498.27	712.00
	Repayable in 36 monthly instalments commencing from 07 April 2022	470.27	712.00
	Interest rate: 7.50% - 9.25% (MCLR + Risk premium + Spread)		
	Security Details for Term loan 1 and Term Loan 2 from HDFC bank		
	1. The loan is secured by exclusive mortgage of Commercial Property- Hotel Royal		
	also has a fixed deposit with HDFC bank towards Debt Service Reserve Account		
	and interest in favour of the bank. Additionally, the loan is secured by an	irrevocable and unco	onditional personal
(22)	guarantee of Mr. Chander K Baljee, Managing Director (Term Loan 1 and 2). Term loans from financial institutions		
(ii)	Term loans from financial institutions		
	Tourism Finance Corporation of India Limited (TFCI) (Term Loan - 3)		
	Loan limit	-	2,000.00
	Loan availed	-	2,000.00
	Amount outstanding	-	1,394.62
	Repayable in 141 monthly instalments commencing from 15 July 2018 Interest rate - 12% (MCLR) + 0.7% risk premium		
	interest rate - 12% (MCLR) + 0.7% risk premium		
	Tourism Finance Corporation of India Limited (TFCI) (Term Loan - 4)		
	Loan limit	-	345.00
	Loan availed	-	345.00
	Amount outstanding	-	337.00
	Repayable in 36 monthly instalments commencing from 15 August 2021		
	Interest rate - 12% (MCLR) + 1% risk premium		
	Tourism Finance Corporation of India Limited (TFCI) (Term Loan - 5)		
	Loan limit	-	345.00
	Loan availed	-	212.00
	Amount outstanding Repayable in 48 monthly instalments commencing from 15 June 2023	-	212.00
	Interest rate - 12% (MCLR) + 2% risk premium		
	Tata Capital Financial Services Limited (TCFSL) (Term Loan - 6)	1444.00	
	Loan limit	1614.00	-
	Loan availed Amount outstanding	1602.35	<u>-</u>
	Repayable in 96 monthly installments commencing from 15 June 2022	1435.46	
	Interest rate - Long Term Lending Rate (LTLR) less 9%		
	meereserate Long remit Lending Nate (LTLN) tess 7/8		
	Tata Capital Financial Services Limited (TCFSL) (Term Loan - 7)		
	Loan limit	338.00	
	Loan availed	330.00	
	Amount outstanding	261.65	-
	Repayable in 28 monthly installments commencing from 15 June 2022		
	Interest rate - Long Term Lending Rate (LTLR) less 9%		
	interest rate - Long retin Lending Nate (LTLN) (C33 7/0		
	Tata Capital Financial Consists Limited (TCFCL) (Tarantasa 9)		
	Tata Capital Financial Services Limited (TCFSL) (Term Loan - 8) Loan limit	345.00	
	Loan availed	258.45	-
	Amount outstanding	258.45	<u>-</u>
	Repayable in 48 monthly installments commencing from 15 June 2023	230.43	
	Interest rate - Long Term Lending Rate (LTLR) less 9%		



- 25. Non-current borrowings (cont'd)(a) Secured borrowings (cont'd)(ii) Term loans from financial institutions (cont'd)

	Security Details for Term loans from financial institutions		
1	The loan was secured by way of mortgage of the hotel property and exclusive charge by war current assets, loans and advances, long term and short term investments of Icon Hospitality both present and future. Further, the Ioan was secured by way of exclusive charge by way shares of Icon Hospitality Private Limited and by Corporate Guarantee of the Holding Co Director of the Icon Hospitality Private Limited. Icon Hospitality Private Limited also had a ₹ 36.00 towards Debt Service Reserve Account (DSRA) equivalent to one month principal ar - 3).	y Private Limited, one of pledge of 100% of formpany and the person fixed deposit with IC	of the subsidiari fully paid-up equ nal guarantee o ICI bank amount
2	During the previous year, Icon Hospitality Private Limited, one of the subsidiaries, had ava announced by the RBI for COVID-19 (vide notification (No.: RBI/2019-20/186; dt Mar 27 instalment and interest of Term loan 3 pertaining to the period March 2020 to August 2020 with interest outstanding was rolled forward into a new loan of ₹ 345.00 (Term Loan - 4).	7, 2020)), for deferm	ent of payment
3	During the previous year, Icon Hospitality Private Limited, one of the subsidiaries, had avail Scheme 3.0 (ECLGS 3.0) for deferment of payment of instalments pertaining to Term Loai 2021 to March 2022. During the previous year, the principal along with interest outstanding 212.00 (Term Loan - 5).	n 3 and Term Loan 4	for the period J
1	During the year, Icon Hospitality Private Limited, one of the subsidiaries, approached Tata C for restructuring the existing loan arrangement with TFCI. The disbursement of the same outstanding balances with TFCI was transferred to TCFSL (Term Loan - 3, 4 and 5).		
5	The loan is secured by way of mortgage of the hotel property and exclusive charge by way current assets, immovable fixed assetsof Icon Hospitality Private Limited, one of the subsidithe loan is secured by way of exclusive charge by way of mortagage of the land and build	diaries, both present a	nd future. Furth
	Limited, pledge of entire promoter's shareholding in the Icon Hospitality Private Limited an Company and the personal guarantee of a Director of the Icon Hospitality Private Limited. a fixed deposit with ICICI bank amounting ₹ 200.00 towards Debt Service Reserve Account (and interest in favour of TCFSL (Term Loan - 6, 7 and 8).	id by Corporate Guarai Icon Hospitality Priva	ntee of the Hold te Limited also I
	Limited, pledge of entire promoter's shareholding in the Icon Hospitality Private Limited an Company and the personal guarantee of a Director of the Icon Hospitality Private Limited. a fixed deposit with ICICI bank amounting ₹ 200.00 towards Debt Service Reserve Account (d by Corporate Guara Icon Hospitality Priva (DSRA) equivalent to o	ntee of the Hold te Limited also lone month princi
	Limited, pledge of entire promoter's shareholding in the Icon Hospitality Private Limited an Company and the personal guarantee of a Director of the Icon Hospitality Private Limited. a fixed deposit with ICICI bank amounting ₹ 200.00 towards Debt Service Reserve Account (and interest in favour of TCFSL (Term Loan - 6, 7 and 8).	d by Corporate Guara Icon Hospitality Priva (DSRA) equivalent to o	ntee of the Hold te Limited also I one month princi
iii)	Limited, pledge of entire promoter's shareholding in the Icon Hospitality Private Limited an Company and the personal guarantee of a Director of the Icon Hospitality Private Limited. a fixed deposit with ICICI bank amounting ₹ 200.00 towards Debt Service Reserve Account (d by Corporate Guara Icon Hospitality Priva (DSRA) equivalent to o	ntee of the Hold te Limited also lone month princi
ii)	Limited, pledge of entire promoter's shareholding in the Icon Hospitality Private Limited an Company and the personal guarantee of a Director of the Icon Hospitality Private Limited. a fixed deposit with ICICI bank amounting ₹ 200.00 towards Debt Service Reserve Account (and interest in favour of TCFSL (Term Loan - 6, 7 and 8).	d by Corporate Guara Icon Hospitality Priva (DSRA) equivalent to o	ntee of the Hold te Limited also lone month princi
ii)	Limited, pledge of entire promoter's shareholding in the Icon Hospitality Private Limited an Company and the personal guarantee of a Director of the Icon Hospitality Private Limited. a fixed deposit with ICICI bank amounting ₹ 200.00 towards Debt Service Reserve Account (and interest in favour of TCFSL (Term Loan - 6, 7 and 8). Vehicle loans from a bank HDFC Bank Loan limit	d by Corporate Guaral Icon Hospitality Priva (DSRA) equivalent to o As at 31 March 2023	ntee of the Hold te Limited also lone month princi
ii)	Limited, pledge of entire promoter's shareholding in the Icon Hospitality Private Limited an Company and the personal guarantee of a Director of the Icon Hospitality Private Limited. a fixed deposit with ICICI bank amounting ₹ 200.00 towards Debt Service Reserve Account (and interest in favour of TCFSL (Term Loan - 6, 7 and 8). Vehicle loans from a bank HDFC Bank Loan limit Loan availed	d by Corporate Guaral Icon Hospitality Priva (DSRA) equivalent to o As at 31 March 2023	ntee of the Hold te Limited also lone month princi
ii)	Limited, pledge of entire promoter's shareholding in the Icon Hospitality Private Limited an Company and the personal guarantee of a Director of the Icon Hospitality Private Limited. a fixed deposit with ICICI bank amounting ₹ 200.00 towards Debt Service Reserve Account (and interest in favour of TCFSL (Term Loan - 6, 7 and 8). Vehicle loans from a bank HDFC Bank Loan limit Loan availed Amount outstanding	d by Corporate Guaral Icon Hospitality Priva (DSRA) equivalent to o As at 31 March 2023	ntee of the Hold te Limited also lone month princi
ii)	Limited, pledge of entire promoter's shareholding in the Icon Hospitality Private Limited an Company and the personal guarantee of a Director of the Icon Hospitality Private Limited. a fixed deposit with ICICI bank amounting ₹ 200.00 towards Debt Service Reserve Account (and interest in favour of TCFSL (Term Loan - 6, 7 and 8). Vehicle loans from a bank Loan limit Loan availed Amount outstanding Repayable in 48 monthly installments commencing from 05 January 2023	d by Corporate Guaral Icon Hospitality Priva (DSRA) equivalent to o As at 31 March 2023	ntee of the Hold te Limited also one month princi
ii)	Limited, pledge of entire promoter's shareholding in the Icon Hospitality Private Limited an Company and the personal guarantee of a Director of the Icon Hospitality Private Limited. a fixed deposit with ICICI bank amounting ₹ 200.00 towards Debt Service Reserve Account (and interest in favour of TCFSL (Term Loan - 6, 7 and 8). Vehicle loans from a bank HDFC Bank Loan limit Loan availed Amount outstanding Repayable in 48 monthly installments commencing from 05 January 2023 Interest rate - 8.50%	d by Corporate Guaral Icon Hospitality Priva (DSRA) equivalent to o As at 31 March 2023	ntee of the Hold te Limited also lone month princi
ii)	Limited, pledge of entire promoter's shareholding in the Icon Hospitality Private Limited an Company and the personal guarantee of a Director of the Icon Hospitality Private Limited. a fixed deposit with ICICI bank amounting ₹ 200.00 towards Debt Service Reserve Account (and interest in favour of TCFSL (Term Loan - 6, 7 and 8). Vehicle loans from a bank HDFC Bank Loan limit Loan availed Amount outstanding Repayable in 48 monthly installments commencing from 05 January 2023 Interest rate - 8.50% HDFC Bank	As at 31 March 2023 10.00 10.00 9.47	ntee of the Hold te Limited also lone month princi
ii)	Limited, pledge of entire promoter's shareholding in the Icon Hospitality Private Limited an Company and the personal guarantee of a Director of the Icon Hospitality Private Limited. a fixed deposit with ICICI bank amounting ₹ 200.00 towards Debt Service Reserve Account (and interest in favour of TCFSL (Term Loan - 6, 7 and 8). Vehicle loans from a bank	As at 10.00 10.00 10.00	ntee of the Hold te Limited also one month princi
ii)	Limited, pledge of entire promoter's shareholding in the Icon Hospitality Private Limited an Company and the personal guarantee of a Director of the Icon Hospitality Private Limited. a fixed deposit with ICICI bank amounting ₹ 200.00 towards Debt Service Reserve Account (and interest in favour of TCFSL (Term Loan - 6, 7 and 8). Vehicle loans from a bank	As at 31 March 2023 10.00 10.00 10.00 10.00 10.00 10.00 10.00 10.00 10.00	ntee of the Hold te Limited also lone month princi
	Limited, pledge of entire promoter's shareholding in the Icon Hospitality Private Limited an Company and the personal guarantee of a Director of the Icon Hospitality Private Limited. a fixed deposit with ICICI bank amounting ₹ 200.00 towards Debt Service Reserve Account (and interest in favour of TCFSL (Term Loan - 6, 7 and 8). Vehicle loans from a bank	As at 10.00 10.00 10.00	ntee of the Hold te Limited also lone month princi
<u></u>	Limited, pledge of entire promoter's shareholding in the Icon Hospitality Private Limited an Company and the personal guarantee of a Director of the Icon Hospitality Private Limited. a fixed deposit with ICICI bank amounting ₹ 200.00 towards Debt Service Reserve Account (and interest in favour of TCFSL (Term Loan - 6, 7 and 8). Vehicle loans from a bank	As at 31 March 2023 10.00 10.00 10.00 10.00 10.00 10.00 10.00 10.00 10.00	ntee of the Hold te Limited also lone month princi
iii)	Limited, pledge of entire promoter's shareholding in the Icon Hospitality Private Limited an Company and the personal guarantee of a Director of the Icon Hospitality Private Limited. a fixed deposit with ICICI bank amounting ₹ 200.00 towards Debt Service Reserve Account (and interest in favour of TCFSL (Term Loan - 6, 7 and 8). Vehicle loans from a bank	As at 31 March 2023 10.00 10.00 10.00 10.00 10.00 10.00 10.00 10.00 10.00	ntee of the Hold te Limited also lone month princi
iii)	Limited, pledge of entire promoter's shareholding in the Icon Hospitality Private Limited an Company and the personal guarantee of a Director of the Icon Hospitality Private Limited. a fixed deposit with ICICI bank amounting ₹ 200.00 towards Debt Service Reserve Account (and interest in favour of TCFSL (Term Loan - 6, 7 and 8). Vehicle loans from a bank HDFC Bank Loan limit Loan availed Amount outstanding Repayable in 48 monthly installments commencing from 05 January 2023 Interest rate - 8.50% HDFC Bank Loan limit Loan availed Amount outstanding Repayable in 48 monthly installments commencing from 05 January 2023 Interest rate - 8.50% Security Details for vehicle loans from HDFC bank	As at 31 March 2023 10.00 10.00 10.00 10.00 10.00 10.00 10.00 10.00 10.00	ntee of the Hold te Limited also lone month princi
iii)	Limited, pledge of entire promoter's shareholding in the Icon Hospitality Private Limited an Company and the personal guarantee of a Director of the Icon Hospitality Private Limited. a fixed deposit with ICICI bank amounting ₹ 200.00 towards Debt Service Reserve Account (and interest in favour of TCFSL (Term Loan - 6, 7 and 8). Vehicle loans from a bank	As at 31 March 2023 10.00 10.00 10.00 10.00 10.00 10.00 10.00 10.00 10.00	ntee of the Hold te Limited also lone month princi
b)	Limited, pledge of entire promoter's shareholding in the Icon Hospitality Private Limited an Company and the personal guarantee of a Director of the Icon Hospitality Private Limited. a fixed deposit with ICICI bank amounting ₹ 200.00 towards Debt Service Reserve Account (and interest in favour of TCFSL (Term Loan - 6, 7 and 8). Vehicle loans from a bank	As at 31 March 2023 10.00 10.00 10.00 10.00 10.00 10.00 10.00 10.00 10.00	ntee of the Hold te Limited also lone month princi

		7,520.65	6,098.25
	Lease Liabilities (Refer Note 57)	7,520.65	6,098.25
26	Non-current lease liabilities		

Other financial liabilities		
Interest accrued but not due on borrowings (Refer Note 48)	303.35	214.98
Security deposits received (Refer Note 48)	30.00	30.00
	333.35	244.98
	Interest accrued but not due on borrowings (Refer Note 48)	Interest accrued but not due on borrowings (Refer Note 48) Security deposits received (Refer Note 48) 303.35 30.00



Summary of significant accounting policies and other explanatory Information (Cont'd) (All amounts are in Indian Rupees (F) Lakhs, unless otherwise stated

		As at 31 March 2023	As at 31 March 2022
28	Long-term provisions		
	Employee benefits		
	Gratuity (Refer Note 49)	217.51	213.59
	Compensated absences (Refer Note 49)	34.96	30.68
		252.47	244.27

29	Deferred tax liabilities (net)		
	Deferred tax liabilities	60.75	112.22
	Deferred tax assets	(21.35)	(66.46)
	Net deferred tax liabilities	39.40	45.76

Significant components of deferred tax asset / (liability) for the year ended 31 March 2023 are as follows:

	Opening Balance	Recognised in SPL	Recognised OCI	Closing Balance
(i) Difference between written down value of fixed assets as per books of accounts and Income Tax Act,1961	112.22	(51.47)	-	60.75
(ii) Provision for doubtful receivables	(1.67)	(2.87)		(4.54)
(iii) Re-measurement of defined benefit liability	(13.34)	(2.71)	(0.33)	(16.38)
(iv) Unabsorbed depreciation losses and other timing difference items	(51.02)	51.02	-	0.00
(v) Disallowance under 40(a)(ia)	(0.43)	-	-	(0.43)
Total	45.76	(6.03)	(0.33)	39.40

Significant components of deferred tax asset / (liability) for the year ended 31 March 2022 are as follows:

	Opening Balance	Recognised in SPL	Recognised OCI	Closing Balance
(i) Difference between written down value of fixed assets as per books of accounts and Income Tax Act, 1961	153.44	(41.22)	-	112.22
(ii) Provision for doubtful receivables	(4.15)	2.48		(1.67)
(iii) Re-measurement of defined benefit liability	(11.93)	(2.29)	0.88	(13.34)
(iv) Unabsorbed depreciation losses and other timing difference items	(112.66)	61.64	-	(51.02)
(v) Disallowance under 40(a)(ia)	(0.43)	-	-	(0.43)
Total	24.27	20.61	0.88	45.76

		As at	As at
		31 March 2023	31 March 2022
30	Current borrowings		
	Secured		
	Current maturities of long-term borrowings (Refer Note 25)	945.06	784.18
	Unsecured		
	Loans repayable on demand		
	- availed by subsidiary companies from its directors (refer note (i))	34.18	34.18
		979.25	818.36
Note	e:	·	
(i)	Loans are interest-free and are repayable on demand (Refer Note 48).		

31	Current lease liabilities		
	Lease Liabilities (Refer Note 57)	720.75	723.24
		720.75	723.24



					As a	ıt		As at
					31 March	າ 2023	31 ٨	March 2022
32	Trade payables							
	(a) total outstanding dues of micro enterprise. Note (i))	ses and small er	nterprises (MS	SME) (refer		21.92		52.90
	(b) total outstanding dues of creditors other enterprises	than micro ent	erprises and	small	3	,686.21		3,767.94
	Tenda manufulas againa aghadula				3,	708.13		3,820.84
	Trade payables ageing schedule	Oute	tanding for f	ollowing per	iods from s	late of t	rancac	tion
		Unbilled	<1 year	1-2 years	2-3 yea			Total
		Onbitted	11 yeur	1 2 years	2 J yeu	13 F 3 y	cuis	Total
	As at 31 March 2023	1	24.60	0.30	1			24.00
	Dues of micro enterprises and small enterprises	-	21.60	0.32		-	-	21.92
	Other than micro enterprises and small enterprises	1,274.64	2,271.40	40.28	56.	59 4	3.31	3,686.21
		1,274.64	2,293.00	40.60	56.	59 43	3.31	3,708.13
	As at 31 March 2022							
	Dues of micro enterprises and small enterprises	-	39.02	13.88		-	-	52.90
	Other than micro enterprises and small enterprises	2,442.82	967.13	168.70	125.	42 6	3.87	3,767.94
		2,442.82	1,006.15	182.58	125.4	12 63	3.87	3,820.84
	Note:							
(i)	The Ministry of Micro, Small and Medium Enter that the Micro and Small Enterprises should m Number as allocated after filing of the Memorar 2006' ('the Act'). Accordingly, the disclosure i made in the financial statements based on infor the impact of interest, if any, that may be pays Company has not received any claim for interest.	nention in their of andum in accordar or respect of the mation received able in accordance	correspondence with the 'I amounts paya and available ce with the pr	e with its cus Micro, Small a able to such e with the Comp ovisions of the	tomers the and Medium Enterprises a pany. Further Act is not e	Entrepre interprise s at 31 M r in view	eneurs A es Devel Narch 20 of the A	Memorandum Lopment Act, 123 has been Management,
					_	As a		As at
						31 Mai 202		31 March 2022
	Principal amount remaining unpaid to any si	upplier as at the	end of the ac	counting year		2	1.60	39.02
	Interest due thereon remaining unpaid to ar				ear		-	-
	The amount of interest paid along with the beyond the appointed day	<u> </u>					-	-
	The amount of interest due and payable for	the year					-	-
	The amount of interest accrued and remain	ing unpaid at the	end of the a	ccounting year	-		-	-
33	Other financial liabilities							
						1	70.07	72.00
	Interest accrued and due on borrowings Unclaimed dividends					1	72.27 3.72	73.09
	Payables on purchase of property, plant and	l equipment				+	6.38	3.72 5.18
	rayables on purchase of property, plant and	equipment				+	0.30	J. 10

33	Other financial liabilities		
	Interest accrued and due on borrowings	72.27	73.09
	Unclaimed dividends	3.72	3.72
	Payables on purchase of property, plant and equipment	6.38	5.18
	Dues to employees (Refer Note 48)	819.12	620.11
	Others	42.93	99.09
		944.43	801.19

34	Short-term provisions		
	Employee benefits		
	Gratuity (Refer Note 49)	183.61	153.13
	Compensated absences (Refer Note 49)	46.17	34.42
		229.79	187.55

35	Current tax liabilities (net)		
	Provision for taxes, net of advance taxes	66.72	14.40
		66.72	14.40

Other current liabilities		
Chatadara dara	400.74	2.42.42
,		243.43
Revenue received in advance	674.26	933.28
Others	180.99	189.69
	1.344.99	1.366.40
	Statutory dues Revenue received in advance	Statutory dues 489.74 Revenue received in advance 674.26



		Year ended	Year ended
		31 March 2023	31 March 2022
37	Revenue from operations		
	From Sale of Services at Hotels (Refer Note 59)		
	- Room nights	13,778.68	6,934.23
	- Food, beverages and banquets	9,319.55	5,251.05
	- Other services	869.31	418.27
	From hotel management and consultancy services (Refer Note 48)	2,387.34	1,248.84
		26,354.88	13,852.39

38	Other Income		
	Interest income		
	-On deposits with banks	278.19	192.24
	-On income tax refund	5.28	17.57
	-On management fee (Refer Note 48)	60.87	41.13
	-On Others	51.14	-
	Sale of SEIS Licence	96.85	-
	Gain from foreign currency transactions and translations (net)	96.08	33.74
	Revenue arising from Government grant related to assets	-	165.63
	Interest income earned on financial assets that are not designated at fair value through Profit or Loss	31.57	31.98
	Provisions/ liabilities no longer required, written back	1.85	543.04
	Income on account of rent concessions	13.13	45.00
	Recovery from managed properties	809.74	607.55
	Miscellaneous	169.17	62.86
		1,613.88	1,740.74

39	Food and beverages consumed		
	Opening stock (Refer Note 14)	142.29	137.24
	Add : Purchases during the year	2,697.31	1,733.04
		2,839.59	1,870.28
	Less: Closing stock (Refer Note 14)	167.86	142.29
		2,671.73	1,727.99

40	Employee benefits expense		
		5.042.45	2 110 51
	Salaries and bonus	5,013.45	3,110.51
	Contribution to provident fund	161.23	102.51
	Gratuity (Refer Note 49)	74.83	71.25
	Staff welfare expenses	347.90	184.04
		5.597.41	3,468,31

41	Finance costs		
	Interest expenses		
	-On term loan	587.38	967.16
	-On lease liabilities	694.83	493.84
	-On unsecured loan (Refer note 48)	291.41	148.00
	-On vehicle loan	0.40	0.37
	-On others	31.00	0.34
		1,605.02	1,609.71

42	Depreciation and amortization expense		
	Depreciation on property, plant and equipment (Refer Note 3)	951.58	1,338.47
	Depreciation on right-of-use assets (Refer Note 5)	876.31	595.58
	Amortization of intangible assets (Refer Note 7)	9.29	10.28
		1,837.18	1,944.33
		1,837.18	1



	Other expenses Guest transportation Linen and room supplies Catering and other kitchen supplies Cablenet charges Uniform washing and laundry Music and entertainment Banquet expenses Power, fuel and water Garden, landscaping and decoration Security charges	99.15 397.07 253.87 36.02 288.77 91.27 756.98 1,764.62 66.07	31 March 2022 31.85 225.91 121.75 36.59 150.02 45.58 350.47 1,345.76
	Guest transportation Linen and room supplies Catering and other kitchen supplies Cablenet charges Uniform washing and laundry Music and entertainment Banquet expenses Power, fuel and water Garden, landscaping and decoration Security charges	397.07 253.87 36.02 288.77 91.27 756.98 1,764.62	225.91 121.75 36.59 150.02 45.58 350.47
	Guest transportation Linen and room supplies Catering and other kitchen supplies Cablenet charges Uniform washing and laundry Music and entertainment Banquet expenses Power, fuel and water Garden, landscaping and decoration Security charges	397.07 253.87 36.02 288.77 91.27 756.98 1,764.62	225.91 121.75 36.59 150.02 45.58 350.47
	Linen and room supplies Catering and other kitchen supplies Cablenet charges Uniform washing and laundry Music and entertainment Banquet expenses Power, fuel and water Garden, landscaping and decoration Security charges	397.07 253.87 36.02 288.77 91.27 756.98 1,764.62	225.91 121.75 36.59 150.02 45.58 350.47
	Catering and other kitchen supplies Cablenet charges Uniform washing and laundry Music and entertainment Banquet expenses Power, fuel and water Garden, landscaping and decoration Security charges	253.87 36.02 288.77 91.27 756.98 1,764.62	121.75 36.59 150.02 45.58 350.47
	Cablenet charges Uniform washing and laundry Music and entertainment Banquet expenses Power, fuel and water Garden, landscaping and decoration Security charges	36.02 288.77 91.27 756.98 1,764.62	36.59 150.02 45.58 350.47
	Uniform washing and laundry Music and entertainment Banquet expenses Power, fuel and water Garden, landscaping and decoration Security charges	288.77 91.27 756.98 1,764.62	150.02 45.58 350.47
	Music and entertainment Banquet expenses Power, fuel and water Garden, landscaping and decoration Security charges	91.27 756.98 1,764.62	45.58 350.47
	Banquet expenses Power, fuel and water Garden, landscaping and decoration Security charges	756.98 1,764.62	350.47
	Power, fuel and water Garden, landscaping and decoration Security charges	1,764.62	
	Garden, landscaping and decoration Security charges	,	1,345.76
	Security charges	66.07	
			25.66
	Communication	142.32	108.94
	Communication	109.09	100.27
	Printing and stationery	102.67	60.42
	Subscription charges	116.63	100.98
	Rent (Refer Note 48)	1,291.19	738.72
	Repairs and maintenance	·	
	- Buildings	342.52	338.29
	- Plant and equipment	268.91	178.6
	- Others	363.21	224.60
	Insurance	155.39	134.14
	Commission and brokerage	964.79	567.8
	Rates and taxes	525.82	413.75
	Legal and professional (Refer Note 47)	624.01	418.5
	Travelling and conveyance	227.69	111.99
	Advertisement and business promotion	417.60	252.13
	Allowance for doubtful receivable	30.90	4.60
	Directors' sitting fees	26.01	25.0
	Bank charges	4.94	77.5
	Expenditure on Corporate Social Responsibility (CSR)	-	0.58
	Loss on fixed assets sold / written off	0.07	3.94
	Provision for doubtful advances	-	2.8
	Miscellaneous	429.49	163.49
		9,897.08	6,360.94

44	Exceptional items		
	Profit on sale of Subsidiary and gain on loss of control (refer note (i) and (ii) below)	-	2,675.34
	Provision for Expenses Contingent liability for Subsidiary (refer note (iii) below)	-	(170.00)
		-	2,505.34
	Notes:	•	•
(i)	During the year ended 31 March 2022, the Holding Company lost control in one of subsidiary became an associate. The Holding Company had derecognised all asset the date of loss of control and has followed equity method of accounting therea Holding Company had recorded a remeasurement gain on the loss of control of the an exceptional item in these consolidated financial statements.	ets and liabilities of the fter. In accordance w	ne subsidiary from ith Ind AS - 28, the
(ii)	Refer Note 22.		
(iii)	During the year ended 31 March 2022, the Holding Company had made a provision to certain obligations identified by the Holding Company which it would be requisher Purchase Agreement entered into by the Company on 01 November 2021	ired to settle in acco	rdance with the



		Year ended	Year ended
		31 March 2023	31 March 2022
45	Income tax expenses		
	A. Amount recognised in profit or loss		
	Current tax	1,536.09	81.90
	Deferred tax	130.44	226.83
		1,666.53	308.73
	B. Amount recognised in other comprehensive income		
	Deferred tax	1.72	3.5
		1.72	3.5
	Total tax expenses recognised in Statement of Profit and Loss (A+B)	1,668.25	312.2
	C. Reconciliation of effective tax rate		
	The income tax expense for the year can be reconciled to the accounting profit as f	ollows:	
	Profit before tax	6,360.34	2,987.1
	Income tax expense calculated at 25.17% (31 March 2022: 27.82%) Effect of:	1,600.77	831.0
	Income that is exempt from taxation	_	(6.18
	Non-deductible temporary differences	-	(692.81
	Deferred tax asset not recognised for business losses of subsidiaries	(52.95)	190.0
	Difference (net) in tax rates between the Company and Components	59.61	
	Effect of change in tax rate for the Holding Company	56.75	
	Others	4.06	(9.81
		1,668.25	312.2
	Income tax recognised in statement of profit or loss	1,668,25	312,2

46	Earnings per share		
	Basic and Diluted		
	Weighted average number of shares outstanding	2,74,25,215	2,74,25,215
	Net profit after tax attributable to equity shareholders in ₹ lakhs	4,702.50	2,936.47
	Basic and Diluted loss per share in ₹	17.15	10.71
	Nominal value per equity share in ₹	10	10

		As at 31 March 2023	As at 31 March 2022
47	Payment to auditors (excluding applicable taxes and out of pocket expenses)		
	For audit fees		
	- to auditors of the Holding Company	32.75	18.75
	- to auditors of Subsidiary Companies	24.25	24.18
		57.00	42.93



8	Related party transactions						
	Key Management Personnel (KMP)						
	` · · · · · · · · · · · · · · · · · · ·						
	Mr. Chander K. Baljee		Nanaging Director				
	Mr. Amit Jaiswal		hief Financial Off			0000	
	Mr. Prashant Mehrotra		hief Operating O	fficer (resigned	1 w.e.f. 21.10.	. 2022)	
	Dr. Ranabir Sanayal	- (ompany Secretar	y	6.04.40.0	200	
	Mr. Naveen Jain		ndependent Direc	tor (resigned v	v.e.f. 24.10.20	022)	
	Mr. Sunil Sikka		irector				
	Mr. Keshav Baljee		irector		6 04 44 2	222	
	Mrs. Lilian Jesse Paul		ndependent Direc				
	Mr. Vivek Mansingh		ndependent Direc				
	Mr. Bhaskar Pramanik		ndependent Direc				
	Mr Ashutosh Chandra		ndependent Direc				
	Mrs.Leena S Pirgal		ndependent Direc	tor (appointed	w.e.j. 13.02.	2023)	
	Relatives of Key Management Personne	l (KMP)					
	Mrs. Sunita Baljee		pouse of Managin	g Director			
	Mr. Arjun Baljee		on of Director				
		_	1 (((115)				
	Entities controlled by Key Management	Personne	el (KMP)				
	Baljees Hotels and Real Estate Private Lin	nited					
	Hotel Staylonger Private Limited						
				///B)			
	Entities significantly influenced by Key	Managen	nent Personnel (F	(МР)			
	Presidency College of Hotel Management						
	, , ,						
	Associate						
	Ksheer Sagar Developers Private Limited						
	,						
	Transactions with related parties during	ig the yea	ır				
	Notice of the constitute			V M		F	
	Nature of transaction	,	ssociate		agement		ntrolled /
					Relatives of	influence	ed by KMP
		·		K/		V = 1 1	lv =
		Year End		Year Ended	Year Ended	Year Ended	
		31 Marc	h 31 March	Year Ended 31 March	Year Ended 31 March	31 March	31 Marc
				Year Ended	Year Ended		
	Management and technical fee income	31 Marc 2023	1 31 March 2022	Year Ended 31 March	Year Ended 31 March	31 March	31 Marc
	Management and technical fee income Ksheer Sagar Developers Private Limited	31 Marc	1 31 March 2022	Year Ended 31 March	Year Ended 31 March	31 March	31 Marc
	Ksheer Sagar Developers Private Limited	31 Marc 2023	1 31 March 2022	Year Ended 31 March 2023	Year Ended 31 March 2022	31 March 2023	31 Marc
	Ksheer Sagar Developers Private Limited Interest income	31 Marc 2023 135.	h 31 March 2022 22 73.36	Year Ended 31 March 2023	Year Ended 31 March 2022	31 March 2023	31 Marc
	Ksheer Sagar Developers Private Limited	31 Marc 2023	h 31 March 2022 22 73.36	Year Ended 31 March 2023	Year Ended 31 March 2022	31 March 2023	31 Marc
	Ksheer Sagar Developers Private Limited Interest income	31 Marc 2023 135.	h 31 March 2022 22 73.36	Year Ended 31 March 2023	Year Ended 31 March 2022	31 March 2023	31 Marc
	Ksheer Sagar Developers Private Limited Interest income Ksheer Sagar Developers Private Limited	31 Marc 2023 135.	h 31 March 2022 22 73.36	Year Ended 31 March 2023	Year Ended 31 March 2022	31 March 2023	31 Marc 2022
	Ksheer Sagar Developers Private Limited Interest income Ksheer Sagar Developers Private Limited Interest expense	31 Marc 2023 135.	1 31 March 2022 22 73.36 87 41.13	Year Ended 31 March 2023	Year Ended 31 March 2022	31 March 2023	31 Marc 2022
	Ksheer Sagar Developers Private Limited Interest income Ksheer Sagar Developers Private Limited Interest expense Baljees Hotels and Real Estate Private	31 Marc 2023 135.	1 31 March 2022 22 73.36 87 41.13	Year Ended 31 March 2023	Year Ended 31 March 2022	31 March 2023	31 Marc 2022
	Ksheer Sagar Developers Private Limited Interest income Ksheer Sagar Developers Private Limited Interest expense Baljees Hotels and Real Estate Private Limited	31 Marc 2023 135.	1 31 March 2022 22 73.36 87 41.13	Year Ended 31 March 2023	Year Ended 31 March 2022 - -	31 March 2023	31 Marc 2022
	Ksheer Sagar Developers Private Limited Interest income Ksheer Sagar Developers Private Limited Interest expense Baljees Hotels and Real Estate Private Limited Mr. Chander K. Baljee Hotel Staylonger Private Limited	31 Marc 2023 135.	22 73.36 87 41.13	Year Ended 31 March 2023	Year Ended 31 March 2022 - - - - 15.05	31 March 2023	31 Marc 2022
	Ksheer Sagar Developers Private Limited Interest income Ksheer Sagar Developers Private Limited Interest expense Baljees Hotels and Real Estate Private Limited Mr. Chander K. Baljee Hotel Staylonger Private Limited Remuneration *	31 Marc 2023 135.	22 73.36 87 41.13	Year Ended 31 March 2023	Year Ended 31 March 2022 - - - - 15.05	31 March 2023	31 Marc 2022
	Ksheer Sagar Developers Private Limited Interest income Ksheer Sagar Developers Private Limited Interest expense Baljees Hotels and Real Estate Private Limited Mr. Chander K. Baljee Hotel Staylonger Private Limited Remuneration * Mr. Chander K. Baljee	31 Marc 2023 135.	1 31 March 2022 73.36 87 41.13	Year Ended 31 March 2023	Year Ended 31 March 2022 	31 March 2023	31 Marc 2022
	Ksheer Sagar Developers Private Limited Interest income Ksheer Sagar Developers Private Limited Interest expense Baljees Hotels and Real Estate Private Limited Mr. Chander K. Baljee Hotel Staylonger Private Limited Remuneration * Mr. Chander K. Baljee Mr. Amit Jaiswal	31 Marc 2023 135.	1 31 March 2022 73.36 87 41.13	Year Ended 31 March 2023	Year Ended 31 March 2022 - - - - 15.05 - 208.33 41.40	31 March 2023	31 Marc 2022
	Ksheer Sagar Developers Private Limited Interest income Ksheer Sagar Developers Private Limited Interest expense Baljees Hotels and Real Estate Private Limited Mr. Chander K. Baljee Hotel Staylonger Private Limited Remuneration * Mr. Chander K. Baljee Mr. Amit Jaiswal Mr. Prashant Mehrotra	31 Marc 2023 135.	1 31 March 2022 22 73.36 87 41.13	Year Ended 31 March 2023	Year Ended 31 March 2022 	31 March 2023	31 Marc 2022
	Ksheer Sagar Developers Private Limited Interest income Ksheer Sagar Developers Private Limited Interest expense Baljees Hotels and Real Estate Private Limited Mr. Chander K. Baljee Hotel Staylonger Private Limited Remuneration * Mr. Chander K. Baljee Mr. Amit Jaiswal Mr. Prashant Mehrotra Dr. Ranabir Sanayal	31 Marc 2023 135.	1 31 March 2022 22 73.36 87 41.13	Year Ended 31 March 2023 - - - - 11.80 - 277.77 61.20 - 23.63	Year Ended 31 March 2022 - - - - 15.05 - 208.33 41.40 42.90 16.11	31 March 2023	31 Marc 2022
	Ksheer Sagar Developers Private Limited Interest income Ksheer Sagar Developers Private Limited Interest expense Baljees Hotels and Real Estate Private Limited Mr. Chander K. Baljee Hotel Staylonger Private Limited Remuneration * Mr. Chander K. Baljee Mr. Amit Jaiswal Mr. Prashant Mehrotra	31 Marc 2023 135.	1 31 March 2022 22 73.36 87 41.13	Year Ended 31 March 2023	Year Ended 31 March 2022 	31 March 2023	31 Marc 2022
	Ksheer Sagar Developers Private Limited Interest income Ksheer Sagar Developers Private Limited Interest expense Baljees Hotels and Real Estate Private Limited Mr. Chander K. Baljee Hotel Staylonger Private Limited Remuneration * Mr. Chander K. Baljee Mr. Amit Jaiswal Mr. Prashant Mehrotra Dr. Ranabir Sanayal Mr. Arjun Baljee	31 Marc 2023 135.	1 31 March 2022 22 73.36 87 41.13	Year Ended 31 March 2023 - - - - 11.80 - 277.77 61.20 - 23.63	Year Ended 31 March 2022 - - - - 15.05 - 208.33 41.40 42.90 16.11	31 March 2023	31 Marc 2022
	Ksheer Sagar Developers Private Limited Interest income Ksheer Sagar Developers Private Limited Interest expense Baljees Hotels and Real Estate Private Limited Mr. Chander K. Baljee Hotel Staylonger Private Limited Remuneration * Mr. Chander K. Baljee Mr. Amit Jaiswal Mr. Prashant Mehrotra Dr. Ranabir Sanayal Mr. Arjun Baljee Rental expense	31 Marc 2023 135.	1 31 March 2022 22 73.36 87 41.13	Year Ended 31 March 2023 - - - - 11.80 - 277.77 61.20 - 23.63	Year Ended 31 March 2022 - - - - 15.05 - 208.33 41.40 42.90 16.11	31 March 2023	122 10
	Ksheer Sagar Developers Private Limited Interest income Ksheer Sagar Developers Private Limited Interest expense Baljees Hotels and Real Estate Private Limited Mr. Chander K. Baljee Hotel Staylonger Private Limited Remuneration * Mr. Chander K. Baljee Mr. Amit Jaiswal Mr. Prashant Mehrotra Dr. Ranabir Sanayal Mr. Arjun Baljee Rental expense Baljees Hotel and Real Estates Private	31 Marc 2023 135.	1 31 March 2022 22 73.36 87 41.13	Year Ended 31 March 2023 - - - - 11.80 - 277.77 61.20 - 23.63	Year Ended 31 March 2022 - - - - 15.05 - 208.33 41.40 42.90 16.11	31 March 2023	122
	Ksheer Sagar Developers Private Limited Interest income Ksheer Sagar Developers Private Limited Interest expense Baljees Hotels and Real Estate Private Limited Mr. Chander K. Baljee Hotel Staylonger Private Limited Remuneration * Mr. Chander K. Baljee Mr. Amit Jaiswal Mr. Prashant Mehrotra Dr. Ranabir Sanayal Mr. Arjun Baljee Rental expense Baljees Hotel and Real Estates Private Limited	31 Marc 2023 135.	1 31 March 2022 22 73.36 87 41.13	Year Ended 31 March 2023	Year Ended 31 March 2022 - - - - 15.05 - 208.33 41.40 42.90 16.11	31 March 2023	122 1022
	Ksheer Sagar Developers Private Limited Interest income Ksheer Sagar Developers Private Limited Interest expense Baljees Hotels and Real Estate Private Limited Mr. Chander K. Baljee Hotel Staylonger Private Limited Remuneration * Mr. Chander K. Baljee Mr. Amit Jaiswal Mr. Prashant Mehrotra Dr. Ranabir Sanayal Mr. Arjun Baljee Rental expense Baljees Hotel and Real Estates Private	31 Marc 2023 135.	1 31 March 2022 22 73.36 87 41.13	Year Ended 31 March 2023 - - - - 11.80 - 277.77 61.20 - 23.63	Year Ended 31 March 2022 - - - 15.05 - 208.33 41.40 42.90 16.11 30.00	31 March 2023	122 1022
	Ksheer Sagar Developers Private Limited Interest income Ksheer Sagar Developers Private Limited Interest expense Baljees Hotels and Real Estate Private Limited Mr. Chander K. Baljee Hotel Staylonger Private Limited Remuneration * Mr. Chander K. Baljee Mr. Amit Jaiswal Mr. Prashant Mehrotra Dr. Ranabir Sanayal Mr. Arjun Baljee Rental expense Baljees Hotel and Real Estates Private Limited	31 Marc 2023 135.	1 31 March 2022 22 73.36 87 41.13	Year Ended 31 March 2023	Year Ended 31 March 2022 - - - 15.05 - 208.33 41.40 42.90 16.11 30.00	31 March 2023	122 1022
	Ksheer Sagar Developers Private Limited Interest income Ksheer Sagar Developers Private Limited Interest expense Baljees Hotels and Real Estate Private Limited Mr. Chander K. Baljee Hotel Staylonger Private Limited Remuneration * Mr. Chander K. Baljee Mr. Amit Jaiswal Mr. Prashant Mehrotra Dr. Ranabir Sanayal Mr. Arjun Baljee Rental expense Baljees Hotel and Real Estates Private Limited Hotel Staylonger Private Limited	31 Marc 2023 135.	1 31 March 2022 22 73.36 87 41.13	Year Ended 31 March 2023	Year Ended 31 March 2022 - - - 15.05 - 208.33 41.40 42.90 16.11 30.00	31 March 2023	122 1022
	Ksheer Sagar Developers Private Limited Interest income Ksheer Sagar Developers Private Limited Interest expense Baljees Hotels and Real Estate Private Limited Mr. Chander K. Baljee Hotel Staylonger Private Limited Remuneration * Mr. Chander K. Baljee Mr. Amit Jaiswal Mr. Prashant Mehrotra Dr. Ranabir Sanayal Mr. Arjun Baljee Rental expense Baljees Hotel and Real Estates Private Limited Hotel Staylonger Private Limited Directors' commission and sitting fees	31 Marc 2023 135.	1 31 March 2022 22 73.36 87 41.13	Year Ended 31 March 2023	Year Ended 31 March 2022 - - - 15.05 - 208.33 41.40 42.90 16.11 30.00	31 March 2023	122 1022
	Ksheer Sagar Developers Private Limited Interest income Ksheer Sagar Developers Private Limited Interest expense Baljees Hotels and Real Estate Private Limited Mr. Chander K. Baljee Hotel Staylonger Private Limited Remuneration * Mr. Chander K. Baljee Mr. Amit Jaiswal Mr. Prashant Mehrotra Dr. Ranabir Sanayal Mr. Arjun Baljee Rental expense Baljees Hotel and Real Estates Private Limited Hotel Staylonger Private Limited Directors' commission and sitting fees Mr. Sunil Sikka	31 Marc 2023 135.	1 31 March 2022 22 73.36 87 41.13	Year Ended 31 March 2023 	Year Ended 31 March 2022 	31 March 2023	122 1022
	Ksheer Sagar Developers Private Limited Interest income Ksheer Sagar Developers Private Limited Interest expense Baljees Hotels and Real Estate Private Limited Mr. Chander K. Baljee Hotel Staylonger Private Limited Remuneration * Mr. Chander K. Baljee Mr. Amit Jaiswal Mr. Prashant Mehrotra Dr. Ranabir Sanayal Mr. Arjun Baljee Rental expense Baljees Hotel and Real Estates Private Limited Hotel Staylonger Private Limited Directors' commission and sitting fees Mr. Sunil Sikka Mr. Keshav Baljee Mr. Naveen Jain	31 Marc 2023 135.	1	Year Ended 31 March 2023	Year Ended 31 March 2022 	31 March 2023	122 1022
	Ksheer Sagar Developers Private Limited Interest income Ksheer Sagar Developers Private Limited Interest expense Baljees Hotels and Real Estate Private Limited Mr. Chander K. Baljee Hotel Staylonger Private Limited Remuneration * Mr. Chander K. Baljee Mr. Amit Jaiswal Mr. Prashant Mehrotra Dr. Ranabir Sanayal Mr. Arjun Baljee Rental expense Baljees Hotel and Real Estates Private Limited Hotel Staylonger Private Limited Directors' commission and sitting fees Mr. Sunil Sikka Mr. Keshav Baljee Mr. Naveen Jain Mrs. Lilian Jesse Paul	31 Marc 2023 135.	1	Year Ended 31 March 2023 	Year Ended 31 March 2022 	31 March 2023	122 1022
	Ksheer Sagar Developers Private Limited Interest income Ksheer Sagar Developers Private Limited Interest expense Baljees Hotels and Real Estate Private Limited Mr. Chander K. Baljee Hotel Staylonger Private Limited Remuneration * Mr. Chander K. Baljee Mr. Amit Jaiswal Mr. Prashant Mehrotra Dr. Ranabir Sanayal Mr. Arjun Baljee Rental expense Baljees Hotel and Real Estates Private Limited Hotel Staylonger Private Limited Directors' commission and sitting fees Mr. Sunil Sikka Mr. Keshav Baljee Mr. Naveen Jain Mrs. Lilian Jesse Paul Mr. Vivek Mansingh	31 Marc 2023 135.	1	Year Ended 31 March 2023	Year Ended 31 March 2022	31 March 2023	122 1022
	Ksheer Sagar Developers Private Limited Interest income Ksheer Sagar Developers Private Limited Interest expense Baljees Hotels and Real Estate Private Limited Mr. Chander K. Baljee Hotel Staylonger Private Limited Remuneration * Mr. Chander K. Baljee Mr. Amit Jaiswal Mr. Prashant Mehrotra Dr. Ranabir Sanayal Mr. Arjun Baljee Rental expense Baljees Hotel and Real Estates Private Limited Hotel Staylonger Private Limited Directors' commission and sitting fees Mr. Sunil Sikka Mr. Keshav Baljee Mr. Naveen Jain Mrs. Lilian Jesse Paul Mr. Vivek Mansingh Mr. Bhaskar Pramanik	31 Marc 2023 135.	1	Year Ended 31 March 2023 	Year Ended 31 March 2022 	31 March 2023 265.05 14.56 240.00 60.00	122 1022
	Ksheer Sagar Developers Private Limited Interest income Ksheer Sagar Developers Private Limited Interest expense Baljees Hotels and Real Estate Private Limited Mr. Chander K. Baljee Hotel Staylonger Private Limited Remuneration * Mr. Chander K. Baljee Mr. Amit Jaiswal Mr. Prashant Mehrotra Dr. Ranabir Sanayal Mr. Arjun Baljee Rental expense Baljees Hotel and Real Estates Private Limited Hotel Staylonger Private Limited Directors' commission and sitting fees Mr. Sunil Sikka Mr. Keshav Baljee Mr. Naveen Jain Mrs. Lilian Jesse Paul Mr. Vivek Mansingh Mr. Bhaskar Pramanik Mr Ashutosh Chandra	31 Marc 2023 135.	1	Year Ended 31 March 2023 	Year Ended 31 March 2022	31 March 2023	122 102
	Ksheer Sagar Developers Private Limited Interest income Ksheer Sagar Developers Private Limited Interest expense Baljees Hotels and Real Estate Private Limited Mr. Chander K. Baljee Hotel Staylonger Private Limited Remuneration * Mr. Chander K. Baljee Mr. Amit Jaiswal Mr. Prashant Mehrotra Dr. Ranabir Sanayal Mr. Arjun Baljee Rental expense Baljees Hotel and Real Estates Private Limited Hotel Staylonger Private Limited Directors' commission and sitting fees Mr. Sunil Sikka Mr. Keshav Baljee Mr. Naveen Jain Mrs. Lilian Jesse Paul Mr. Vivek Mansingh Mr. Bhaskar Pramanik	31 Marc 2023 135.	1	Year Ended 31 March 2023 	Year Ended 31 March 2022	31 March 2023	122 10 144 36



	Related party transactions (cont'd)						
·.	Balances (payable to) / receivable from	related part	ies is summa	rised below:			
		Assoc	ciate	Key Mana Personnel /	Relatives of	Entity cor influence	
		As at 31 March 2023	As at 31 March 2022	As at 31 March 2023	As at 31 March 2022	As at 31 March 2023	As at 31 Marc 2022
	Loans						
	Ksheer Sagar Developers Private Limited	696.84	696.84	-	-	-	
- 1	Trade Receivable / Unbilled revenue						
士	Ksheer Sagar Developers Private Limited	430.77	285.19	-	-	-	
	Borrowings						
	Baljees Hotels and Real Estate Private Limited	-	-	-	-	1,735.33	1,735
	Mr. Chander K. Baljee	-	-	88.00	125.00	- 429.00	420
	Hotel Staylonger Private Limited	-	-	-	-	138.00	138
	Dues from related parties Ksheer Sagar Developers Private Limited	17.42	17.76	-	-	-	
	Dues to related parties						
	Ksheer Sagar Developers Private Limited Mr. Chander K. Baljee	47.34	48.32	24.76	24.76	-	
	Baljee Hotels and Real Estates Private Limited	-	<u> </u>	- 24.70	- 24.70	0.88	0
	Interest accrued						
	Ksheer Sagar Developers Private Limited Interest accrued on receivable Ksheer Sagar Developers Private Limited	50.35 195.87	50.35	-	-	-	
	Interest accrued on receivable Ksheer Sagar Developers Private Limited		130.12		-		
	Interest accrued on receivable Ksheer Sagar Developers Private Limited Trade Payable			-	-		
	Interest accrued on receivable Ksheer Sagar Developers Private Limited Trade Payable Mr. Chander K. Baljee Baljees Hotel and Real Estates Private Limited	195.87	130.12		28.76	- 90.26	
	Interest accrued on receivable Ksheer Sagar Developers Private Limited Trade Payable Mr. Chander K. Baljee Baljees Hotel and Real Estates Private	195.87	130.12	-	-	-	
	Interest accrued on receivable Ksheer Sagar Developers Private Limited Trade Payable Mr. Chander K. Baljee Baljees Hotel and Real Estates Private Limited Hotel Staylonger Private Limited Interest payable (net of tax deducted at Baljees Hotels and Real Estate Private	195.87 - -	130.12	10.59	28.76	- 90.26	22
	Interest accrued on receivable Ksheer Sagar Developers Private Limited Trade Payable Mr. Chander K. Baljee Baljees Hotel and Real Estates Private Limited Hotel Staylonger Private Limited Interest payable (net of tax deducted at Baljees Hotels and Real Estate Private Limited Mr. Chander K. Baljee	195.87 - - - source)	130.12	10.59	28.76	90.26 12.97	22
	Interest accrued on receivable Ksheer Sagar Developers Private Limited Trade Payable Mr. Chander K. Baljee Baljees Hotel and Real Estates Private Limited Hotel Staylonger Private Limited Interest payable (net of tax deducted at Baljees Hotels and Real Estate Private Limited	195.87 - - - source)	130.12	10.59	28.76	90.26	166
	Interest accrued on receivable Ksheer Sagar Developers Private Limited Trade Payable Mr. Chander K. Baljee Baljees Hotel and Real Estates Private Limited Hotel Staylonger Private Limited Interest payable (net of tax deducted at Baljees Hotels and Real Estate Private Limited Mr. Chander K. Baljee Hotel Staylonger Private Limited Security deposit given	195.87 - - - source)	130.12	10.59	28.76	- 90.26 12.97 254.00	76 22 166
	Interest accrued on receivable Ksheer Sagar Developers Private Limited Trade Payable Mr. Chander K. Baljee Baljees Hotel and Real Estates Private Limited Hotel Staylonger Private Limited Interest payable (net of tax deducted at Baljees Hotels and Real Estate Private Limited Mr. Chander K. Baljee Hotel Staylonger Private Limited Security deposit given Hotel Staylonger Private Limited	195.87 - - - source)	130.12	10.59	28.76	90.26 12.97	166
	Interest accrued on receivable Ksheer Sagar Developers Private Limited Trade Payable Mr. Chander K. Baljee Baljees Hotel and Real Estates Private Limited Hotel Staylonger Private Limited Interest payable (net of tax deducted at Baljees Hotels and Real Estate Private Limited Mr. Chander K. Baljee Hotel Staylonger Private Limited Security deposit given Hotel Staylonger Private Limited Mr. Chander K. Baljee	195.87 - - - source)	130.12	10.59	28.76	- 90.26 12.97 254.00	166
	Interest accrued on receivable Ksheer Sagar Developers Private Limited Trade Payable Mr. Chander K. Baljee Baljees Hotel and Real Estates Private Limited Hotel Staylonger Private Limited Interest payable (net of tax deducted at Baljees Hotels and Real Estate Private Limited Mr. Chander K. Baljee Hotel Staylonger Private Limited Security deposit given Hotel Staylonger Private Limited	195.87 - - - source)	130.12	10.59	28.76	- 90.26 12.97 254.00	166 160 100
	Interest accrued on receivable Ksheer Sagar Developers Private Limited Trade Payable Mr. Chander K. Baljee Baljees Hotel and Real Estates Private Limited Hotel Staylonger Private Limited Interest payable (net of tax deducted at Baljees Hotels and Real Estate Private Limited Mr. Chander K. Baljee Hotel Staylonger Private Limited Security deposit given Hotel Staylonger Private Limited Mr. Chander K. Baljee Hotel Staylonger Private Limited Security deposit given Hotel Staylonger Private Limited Mr. Chander K. Baljee Security deposit payable Presidency college of Hotel Management	195.87	130.12	10.59	28.76	254.00 259.79	166 160 100
	Interest accrued on receivable Ksheer Sagar Developers Private Limited Trade Payable Mr. Chander K. Baljee Baljees Hotel and Real Estates Private Limited Hotel Staylonger Private Limited Interest payable (net of tax deducted at Baljees Hotels and Real Estate Private Limited Mr. Chander K. Baljee Hotel Staylonger Private Limited Security deposit given Hotel Staylonger Private Limited Mr. Chander K. Baljee Security deposit payable Presidency college of Hotel	195.87	130.12	10.59	28.76	254.00 259.79	166 160 100
	Interest accrued on receivable Ksheer Sagar Developers Private Limited Trade Payable Mr. Chander K. Baljee Baljees Hotel and Real Estates Private Limited Hotel Staylonger Private Limited Interest payable (net of tax deducted at Baljees Hotels and Real Estate Private Limited Mr. Chander K. Baljee Hotel Staylonger Private Limited Security deposit given Hotel Staylonger Private Limited Mr. Chander K. Baljee Security deposit payable Presidency college of Hotel Management Personal guarantee taken outstanding Mr. Chander K. Baljee	195.87	130.12	10.59	28.76 - - 31.65 - 600.00	254.00 259.79	166 160
	Interest accrued on receivable Ksheer Sagar Developers Private Limited Trade Payable Mr. Chander K. Baljee Baljees Hotel and Real Estates Private Limited Hotel Staylonger Private Limited Interest payable (net of tax deducted at Baljees Hotels and Real Estate Private Limited Mr. Chander K. Baljee Hotel Staylonger Private Limited Security deposit given Hotel Staylonger Private Limited Mr. Chander K. Baljee Security deposit given Hotel Staylonger Private Limited Mr. Chander K. Baljee Security deposit payable Presidency college of Hotel Management Personal guarantee taken outstanding	195.87	130.12	10.59	28.76 - - 31.65 - 600.00	254.00 259.79	166 160 100
	Interest accrued on receivable Ksheer Sagar Developers Private Limited Trade Payable Mr. Chander K. Baljee Baljees Hotel and Real Estates Private Limited Hotel Staylonger Private Limited Interest payable (net of tax deducted at Baljees Hotels and Real Estate Private Limited Mr. Chander K. Baljee Hotel Staylonger Private Limited Security deposit given Hotel Staylonger Private Limited Mr. Chander K. Baljee Security deposit given Hotel Staylonger Private Limited Mr. Chander K. Baljee Presidency college of Hotel Management Personal guarantee taken outstanding Mr. Chander K. Baljee Corporate guarantee issued outstanding Ksheer Sagar Developers Private Limited	195.87		10.59 - - - 19.56 - 600.00	28.76 - - - 31.65 - 600.00	254.00 254.00 29.79	166 160
	Interest accrued on receivable Ksheer Sagar Developers Private Limited Trade Payable Mr. Chander K. Baljee Baljees Hotel and Real Estates Private Limited Hotel Staylonger Private Limited Interest payable (net of tax deducted at Baljees Hotels and Real Estate Private Limited Mr. Chander K. Baljee Hotel Staylonger Private Limited Security deposit given Hotel Staylonger Private Limited Mr. Chander K. Baljee Security deposit payable Presidency college of Hotel Management Personal guarantee taken outstanding Mr. Chander K. Baljee Corporate guarantee issued outstanding	195.87		10.59 - - - 19.56 - 600.00	28.76 - - - 31.65 - 600.00	254.00 254.00 29.79	166



(2)	Employee benefit plans		
(a)	Defined contribution plans		
	The Group makes Provident Fund and Employee State Insurance Scheme contribution: qualifying employees. Under the Schemes, the Group is required to contribute a specific the benefits. The Group recognised ₹161.31 lakhs (31 March 2022: ₹102.51 lakhs) for lakhs (31 March 2022: ₹ 22.79 lakhs) for Employee State Insurance Scheme contribution contributions payable to these plans by the Group are at rates specified in the rules of	fied percentage of the pa Provident Fund contribunts Ins in the Statement of P	ayroll costs to fun utions, and ₹ 36.8
(b)	Defined benefit plans		
(0)	Defined benefit plans		
	The Group offers gratuity benefit scheme to its employees in India as per 'The Paymemployee who has completed five years of service is entitled to gratuity benefit. The member's length of service and salary at retirement age. This is a defined benefit plan as The following table sets out the status of the gratuity plan as required under Indian Achienefits:	level of benefits provid as per Ind AS 19 and is an	ed depends on the unfunded scheme
		Year ended	Year ended
		31 March 2023	31 March 2022
(i)	The amounts recognised in the Balance Sheet are as follows:		
	Present value of the obligation as at the end of the year		
	Current Liability	183.61	153.1
	Non-Current Liability	217.51	213.5
	Fair value of plan assets as at the end of the year	-	
	Net liability recognized in the Balance Sheet	401,12	366.7
(::\	, ,	1 12.4.2	
ii)	Changes in the present value of defined benefit obligation		
	Defined benefit obligation as at beginning of the year	366.72	352.
	Service cost	56.67	55.0
	Interest cost	18.16	16.2
	Actuarial losses / (gains) arising from		
	- change in demographic assumptions	-	2.7
	- change in financial assumptions	(20.95)	(30.3
	- experience variance (i.e. Actual experiences assumptions)	23.30	55.3
	Benefits paid	(42.78)	(84.8)
	Defined benefit obligation as at the end of the year	401.12	366.7
(iii)	Components of net gratuity costs are		
` ,		54.47	55.0
	Service cost	56.67	55.0
	Net interest cost on the net defined benefit liability	18.16	16.2
	Components of defined benefit costs recognised in Statement of Profit and Loss	74.83	71.2
(iv)	Other comprehensive income		
,	Change in financial assumptions	(20.95)	(30.3
	Experience variance (i.e. actual experience vs assumptions)	23.30	55.3
	Return on plan assets, excluding amount recognized in net interest expense	-	33.5
	Change in demographic assumptions	-	2.7
	Components of defined benefit costs recognized in other comprehensive inco	me 2.35	27.7
, ,			27.7
(v)	Assumptions used for actuarial valuation of gratuity and compensated absence	?S	
	Discount rate	7.15% to 7.25%	5% to 7%
	Salary escalation rate	5% for first year,	0% for first yea
		and 7.00% to	5% for next year
	Attuition vata	8.50% thereafter	and 7% thereaf
	Attrition rate	10.00% to 42.00% for managers and	10.00% to 42.00% for
		29.00% to 74.00%	managers and
		for staffs and	29.00% to
		executives	74.00% for staf
			and executives
	Mortality rates (IAL: Indian Assured Lives Mortality (2006-08))	100% of IAL	100% of IAL



Summary of significant accounting policies and other explanatory Information (Cont'd) (All amounts are in Indian Rupees (F) Lakhs, unless otherwise stated

49. Employee benefit plans (cont'd)

				As at 31 March 2023	As at 31 March 2022
(vi)	Experience adjustments:				
	Defined Benefit Obligation			401.12	366.72
	Fair value of plan assets			- 401.12	- 300.72
	(Surplus)/deficit			401.12	366.72
	Experience adjustments on liabilities: gain/(los			23.30	55.33
	Experience adjustments on plan assets: gain/(l	oss)		-	-
(vii)	Sensitivity analysis				
	Description of Risk Exposures				
	Valuations are performed on certain basic set of Company is exposed to various risks in providing				ne. Thus, the
	a. Interest Rate Risk:				
	The plan exposes the Company to the risk of faultimate cost of providing the above benefit ar financial statements).				
	b. Liquidity Risk:				
	This is the risk that the Company is not able to of enough cash/cash equivalent to meet the lia				
	c. Salary Escalation Risk:				
	The present value of the above benefit plan is in future. Deviation in the rate of increase in sused to determine the present value of obligat	alary in future for p	lan participa	nts from the rate of inc	
	d. Demographic Risk:				
	The Company has used certain mortality and at to the risk of actual experience turning out to				mpany is exposed
	time to time). There is a risk of change in regumaximum liability on gratuity of ₹200). f. Asset Liability Mismatching or Market Risk: The duration of the liability is longer compared.				
	volatilities/fall in interest rate.				
	g. Investment Risk:				
	The probability or likelihood of occurrence of l				
	Significant actuarial assumptions for the determina and mortality. The sensitivity analysis below hav occurring at the end of the reporting period, while below:	ve been determined	based on rea	sonably possible change	s of the assumptions
	Particulars	Year ended 31 M	larch 2023	Year ended 3	1 March 2022
		Increase	Decrease	Increase	Decrease
	Discount Rate (- / + 1%)	(391.93)	410.80	(357.56)	376.38
	Salary Growth Rate (- / + 1%) Attrition Rate (- / + 1%)	410.17 (387.56)	(392.31) 425.89	375.94	(357.77) 428.86
	Mortality rate (- / + 1%)	(387.56)	425.89	(374.61)	366.72
	Sensitivity analysis presented above may not be rep that the change in assumptions would occur in iso	oresentative of the acolation of one anothe	tual change ir r as some of t	the defined benefit obli he assumptions may be	gation as it is unlikely correlated. There are
	no changes from the previous period in the method		' '	ing the sensitivity analysi	5.
	There is no change in the method of valuation	ior the prior period	•		
				As at 31 March 2023	As at 31 March 2022
(viii)	Maturity analysis of Defined Benefit Obligation	on			
	Weighted average duration (based on discounted	ed cashflows)		2 to 4 years	2 to 5 years
	Expected cash flows over the next (valued on u	undiscounted basis):			1
	1 year			183.61	156.23
	2 to 5 years 6 to 10 years			234.80 49.06	244.96 52.69
	More than 10 years			13.96	21.53



50	Segment information		
	The Managing Director of the Holding Company has been identified as the Chief Ope by Ind AS 108, Operating Segments. The Group's business comprises of operating represents one business segment as they are subject to risks and returns that are disclosure of business segment-wise information is not applicable to the Group revenue from services rendered in India. Geographical segments of the Group are Tanzania and India. The carrying value of salakhs (31 March 2022: ₹ 1,581.85 lakhs) and all other assets of the Group are situation.	on of hotels and alli similar to each other. . Further, the Group egment assets outside	ed services, which Consequently, the derives its entire
	Entity-wide disclosure as required by Ind AS 108 "Operating Segment" are as fo	llows:	
		Year ended 31 March 2023	Year ended 31 March 2022
(i)	Revenues from external customers attributed to the Company's country of dor countries from which the Company derives revenues	nicile and attributed	to all foreign
	India	26,354.88	13,852.39
	Outside India	-	-
		26,354.88	13,852.39
		As at	As at
		31 March 2023	31 March 2022
(ii)	Non-current assets (other than financial instruments, tax assets and deferred to country of domicile and in all foreign countries in which the Company holds as		the Company's
	India	19,105.44	17,790.53
	Outside India	1,768.13	1,581.85
		20,873.57	19,372.38
(iii)	Details in respect of percentage of revenues generated from top customer and customers amounts to 10 percent or more of Company's revenues from produc		sactions with
	No single customer contributes 10 percent or more of the Group's total revenue for 31 March 2022.	or the years ended 31	March 2023 and

For the purpose of the Group's capital management, capital includes issued cape equity reserves attributable to the equity holders of the parent. The primary old is to maximise the shareholder value.		
In order to achieve this overall objective, the Group's capital management, a meets financial covenants attached to the interest-bearing loans and borrowing. Breaches in meeting the financial covenants would permit the bank to immedi been no breaches in the financial covenants of any interest-bearing loans and	s that define capital structure ately call loans and borr	cture requireme owings. There h
The Group manages its capital structure and makes adjustments in light or requirements of the financial covenants. To maintain or adjust the capital str payment to shareholders, return capital to shareholders or issue new shares. ratio, which is net debt divided by total capital plus net debt. The Group included by the capital plus net debt. The Group included by the capital plus net debt.	ructure, the Group may The Group monitors cap	adjust the divid pital using a gea
Particulars	As at 31 March 2023	As at 31 March 20
	6,546.51	7,21
Long term borrowings (Refer Note 25)		
Long term borrowings (Refer Note 25) Short term borrowings (Refer Note 30)	979.25	818
Long term borrowings (Refer Note 25) Short term borrowings (Refer Note 30) Less: Cash and cash equivalents (Refer Note 17)	,	
Short term borrowings (Refer Note 30)	979.25	818 (1,887 (2,816
Short term borrowings (Refer Note 30) Less: Cash and cash equivalents (Refer Note 17)	979.25 (4,034.66)	(1,887 (2,816
Short term borrowings (Refer Note 30) Less: Cash and cash equivalents (Refer Note 17) Less: Bank balances other than cash and cash equivalents (Refer Note 18) Net debt	979.25 (4,034.66) (3,112.85) 378.25	(1,887 (2,816 3,325
Short term borrowings (Refer Note 30) Less: Cash and cash equivalents (Refer Note 17) Less: Bank balances other than cash and cash equivalents (Refer Note 18)	979.25 (4,034.66) (3,112.85)	(1,887 (2,816
Short term borrowings (Refer Note 30) Less: Cash and cash equivalents (Refer Note 17) Less: Bank balances other than cash and cash equivalents (Refer Note 18) Net debt Equity (Refer Note 23)	979.25 (4,034.66) (3,112.85) 378.25 2,742.52	(1,887 (2,816 3,325 2,74
Short term borrowings (Refer Note 30) Less: Cash and cash equivalents (Refer Note 17) Less: Bank balances other than cash and cash equivalents (Refer Note 18) Net debt Equity (Refer Note 23) Other Equity (Refer Note 24)	979.25 (4,034.66) (3,112.85) 378.25 2,742.52 14,554.13	(1,887 (2,816 3,325 2,74 9,77



52	Fair value measurements		
	(i) Financial instruments by category		
	The following table presents the fair value of assets and liabilities measured at	fair value on a recurri	ng basis and
	measured at amortised cost basis:	. Tall value off a reculti	ing basis and
		As at	As at
		31 March 2023	31 March 2022
	A. Financial assets		
	a) Measured at amortised cost		
	Non-current assets		
	Tron current assess		
	(i) Investments	2,661.25	2,432.7
	(ii) Loans	697.40	696.8
	(iii) Other financial assets	3,103.42	2,187.5
	Current assets		
	(i) Loans	58.40	232.0
	(ii) Trade receivables	3,203.91	2,082.9
	(iii) Cash and cash equivalents	4,034.66	1,887.
	(iv) Bank balances other than (iii) above	3,112.85	2,816.
	(v) Other financial assets	635.93	488.
		17,507.82	12,824.
	b) Measured at fair value through OCI	- [
	c) Measured at fair value through profit or loss	- [
	Total financial assets	17,507.82	12,824.7
	B. Financial liabilities		
	a) Measured at amortised cost		
	Non-current liabilities		
	(i) Borrowings	6,546.51	7,211.
	(ii) Lease liabilities	7,520.65	6,098.
	(iii) Other non-current financial liabilities	333.35	244.
	Current liabilities		
	(i) Borrowings	979.25	818.
	(ii) Lease liabilities	720.75	723.
	(iii) Trade payables	3,708.13	3,820.
	(iv) Other financial liabilities	944.43	801.
		20,753.07	19,718.
	b) Measured at fair value through OCI	-	
	c) Measured at fair value through profit or loss	-	
	Total financial liabilities	20,753.07	19,718.
			. , , ,
	Notes:	ote and liabilities are	neidorod to be
	(i) The fair value of trade receivables, trade payables and other current financial ass to the carrying amounts of these items due to their short - term nature.	ets and liabilities are co	nsidered to be equ
	(ii) The fair value of the financial assets and liabilities are included at the amount at in a current transaction between willing parties, other than in a forced or liquidation		ould be exchanged
	(iii) The management assessed that for amortised cost instruments, the fair value ap	proximates largely to the	e carrying amount.



53	Financial risk management		
	The Group activities expose it to a variety of financial risks: market risk, credit risk a the unpredictability of financial markets and seek to minimize potential adverse eff exposure to credit risk is influenced mainly by the individual characteristic of each of the control	ects on it's financial perfo	
	The Group risk management activity focuses on actively securing the Group's short exposure to volatile financial markets. Long-term financial investments are managed		
	The Group does not actively engage in the trading of financial assets for speculative most significant financial risks to which the Group is exposed are described below.	purposes nor does it writ	e options. The
	(A) Credit risk analysis		
	Credit risk is the risk that a counterparty fails to discharge an obligation to the Grouexposed to this risk for various financial instruments. The Group maximum exposure amount of financial assets, as summarised below:		
		As at	As at
		31 March 2023	31 March 2022
	Non-current assets		
	(i) Loans	697.40	696.84
	(ii) Other non-current financial assets	3,103.42	2,187.51
	Current assets	•	
		F0 /0	000.00
	(i) Loans (ii) Trade receivables	58.40 3,203.91	232.00 2,082.95
	(iii) Cash and cash equivalents	4,034.66	1,887.34
	(iv) Bank balances other than (iii) above	3,112.85	2,816.75
	(v) Other financial assets	635.93	488.60
		14,846.57	10,391.99
	A1: Trade and other receivables	14,040,37	10,371.7.
	creditworthiness of customers to which the Group grants credit terms in the normal Ind AS 109, Financial Instruments, the Group uses expected credit loss model to asse for expected credit loss takes into account available external and internal credit ris customers. An impairment analysis is performed at each reporting date using a provision ma provision rates are based on days past due for customers. The calculation reflects value of money and reasonable and supportable information that is available at the conditions and forecasts of future economic conditions. Generally, trade receivables	ess the impairment loss or ik factors and Group histo trix to measure expected the probability-weighted he reporting date about p	r gain. The provision prical experience for d credit losses. The l outcome, the time past events, current
	Ind AS 109, Financial Instruments, the Group uses expected credit loss model to asset for expected credit loss takes into account available external and internal credit riscustomers. An impairment analysis is performed at each reporting date using a provision maprovision rates are based on days past due for customers. The calculation reflects	ess the impairment loss or ik factors and Group histo trix to measure expecter the probability-weighted he reporting date about p are written off if past du ts less than 180 days and	gain. The provision rical experience for d credit losses. The l outcome, the time bast events, current te for more than 180 impairment loss on
	Ind AS 109, Financial Instruments, the Group uses expected credit loss model to asse for expected credit loss takes into account available external and internal credit ris customers. An impairment analysis is performed at each reporting date using a provision ma provision rates are based on days past due for customers. The calculation reflects value of money and reasonable and supportable information that is available at the conditions and forecasts of future economic conditions. Generally, trade receivables days and are not subject to enforcement activity. The Group has evaluated all debithese debts were not material.	ess the impairment loss or its factors and Group histo trix to measure expected the probability-weighted he reporting date about pare written off if past duts less than 180 days and the year ended 31 March	gain. The provision rical experience for d credit losses. The l outcome, the time bast events, current the for more than 180 impairment loss on 2023 and as at 31
	Ind AS 109, Financial Instruments, the Group uses expected credit loss model to asset for expected credit loss takes into account available external and internal credit ris customers. An impairment analysis is performed at each reporting date using a provision ma provision rates are based on days past due for customers. The calculation reflects value of money and reasonable and supportable information that is available at the conditions and forecasts of future economic conditions. Generally, trade receivables days and are not subject to enforcement activity. The Group has evaluated all deb these debts were not material. The allowance / reversal for life time expected credit loss on customer balances for	ess the impairment loss or ik factors and Group histo trix to measure expected the probability-weighted he reporting date about particles are written off if past dutate less than 180 days and the year ended 31 March	gain. The provision rical experience for d credit losses. The l outcome, the time bast events, current ie for more than 180 impairment loss on 2023 and as at 31
	Ind AS 109, Financial Instruments, the Group uses expected credit loss model to asset for expected credit loss takes into account available external and internal credit riscustomers. An impairment analysis is performed at each reporting date using a provision maprovision rates are based on days past due for customers. The calculation reflects value of money and reasonable and supportable information that is available at the conditions and forecasts of future economic conditions. Generally, trade receivables days and are not subject to enforcement activity. The Group has evaluated all debethese debts were not material. The allowance / reversal for life time expected credit loss on customer balances for March 2022 is given below:	ess the impairment loss or ik factors and Group histo trix to measure expected the probability-weighted he reporting date about pare written off if past duts less than 180 days and the year ended 31 March As at 31 March 2023	gain. The provision rical experience for d credit losses. The loutcome, the time bast events, current lee for more than 180 impairment loss or 2023 and as at 31 As at 31 March 2022
	Ind AS 109, Financial Instruments, the Group uses expected credit loss model to asset for expected credit loss takes into account available external and internal credit ris customers. An impairment analysis is performed at each reporting date using a provision ma provision rates are based on days past due for customers. The calculation reflects value of money and reasonable and supportable information that is available at the conditions and forecasts of future economic conditions. Generally, trade receivables days and are not subject to enforcement activity. The Group has evaluated all debethese debts were not material. The allowance / reversal for life time expected credit loss on customer balances for March 2022 is given below: Balance at the beginning of the year	ess the impairment loss or ik factors and Group histo trix to measure expected the probability-weighted he reporting date about process are written off if past duts less than 180 days and the year ended 31 March As at 31 March 2023	gain. The provision rical experience for d credit losses. The loutcome, the time bast events, current lee for more than 186 impairment loss or 2023 and as at 31 As at 31 March 2022
	Ind AS 109, Financial Instruments, the Group uses expected credit loss model to asset for expected credit loss takes into account available external and internal credit ris customers. An impairment analysis is performed at each reporting date using a provision ma provision rates are based on days past due for customers. The calculation reflects value of money and reasonable and supportable information that is available at the conditions and forecasts of future economic conditions. Generally, trade receivables days and are not subject to enforcement activity. The Group has evaluated all debethese debts were not material. The allowance / reversal for life time expected credit loss on customer balances for March 2022 is given below: Balance at the beginning of the year Impairment loss recognised	ess the impairment loss or ik factors and Group histo trix to measure expected the probability-weighted he reporting date about process are written off if past duts less than 180 days and the year ended 31 March As at 31 March 2023 193.49 74.38	gain. The provision rical experience for d credit losses. The loutcome, the time bast events, currenter for more than 18th impairment loss on 2023 and as at 31 As at 31 March 2022 309.44 4.66
	Ind AS 109, Financial Instruments, the Group uses expected credit loss model to asset for expected credit loss takes into account available external and internal credit ris customers. An impairment analysis is performed at each reporting date using a provision mat provision rates are based on days past due for customers. The calculation reflects value of money and reasonable and supportable information that is available at the conditions and forecasts of future economic conditions. Generally, trade receivables days and are not subject to enforcement activity. The Group has evaluated all debethese debts were not material. The allowance / reversal for life time expected credit loss on customer balances for March 2022 is given below: Balance at the beginning of the year Impairment loss recognised Impairment loss reversed / written off	ess the impairment loss or ik factors and Group historia. The probability-weighted the probability-weighted the reporting date about properties are written off if past dutated to the year ended 31 March at the year ended 31 March at 31 March 2023 193.49 74.38 (3.90)	r gain. The provision rical experience for d credit losses. The d outcome, the time bast events, currentee for more than 180 impairment loss or 2023 and as at 31 As at 31 March 2022 309.44 4.66 (120.61
	Ind AS 109, Financial Instruments, the Group uses expected credit loss model to asset for expected credit loss takes into account available external and internal credit ris customers. An impairment analysis is performed at each reporting date using a provision ma provision rates are based on days past due for customers. The calculation reflects value of money and reasonable and supportable information that is available at the conditions and forecasts of future economic conditions. Generally, trade receivables days and are not subject to enforcement activity. The Group has evaluated all debethese debts were not material. The allowance / reversal for life time expected credit loss on customer balances for March 2022 is given below: Balance at the beginning of the year Impairment loss recognised	ess the impairment loss or ik factors and Group histo trix to measure expected the probability-weighted he reporting date about process are written off if past duts less than 180 days and the year ended 31 March As at 31 March 2023 193.49 74.38	r gain. The provision rical experience for d credit losses. The doubt of credit losses. The loutcome, the time loss events, currently for more than 180 impairment loss of 2023 and as at 31 As at 31 March 2022 309.44 4.60 (120.61
	Ind AS 109, Financial Instruments, the Group uses expected credit loss model to asset for expected credit loss takes into account available external and internal credit ris customers. An impairment analysis is performed at each reporting date using a provision mat provision rates are based on days past due for customers. The calculation reflects value of money and reasonable and supportable information that is available at the conditions and forecasts of future economic conditions. Generally, trade receivables days and are not subject to enforcement activity. The Group has evaluated all debethese debts were not material. The allowance / reversal for life time expected credit loss on customer balances for March 2022 is given below: Balance at the beginning of the year Impairment loss recognised Impairment loss reversed / written off	ess the impairment loss or ik factors and Group historia. The probability-weighted the probability-weighted the reporting date about properties are written off if past dutated to the year ended 31 March at the year ended 31 March at 31 March 2023 193.49 74.38 (3.90)	r gain. The provision rical experience for d credit losses. The d outcome, the time bast events, currentee for more than 180 impairment loss or 2023 and as at 31 As at 31 March 2022 309.44 4.66 (120.61
	Ind AS 109, Financial Instruments, the Group uses expected credit loss model to asset for expected credit loss takes into account available external and internal credit ris customers. An impairment analysis is performed at each reporting date using a provision ma provision rates are based on days past due for customers. The calculation reflects value of money and reasonable and supportable information that is available at the conditions and forecasts of future economic conditions. Generally, trade receivables days and are not subject to enforcement activity. The Group has evaluated all debethese debts were not material. The allowance / reversal for life time expected credit loss on customer balances for March 2022 is given below: Balance at the beginning of the year Impairment loss recognised Impairment loss reversed / written off Balance at the end of the year	ess the impairment loss or ik factors and Group historix to measure expected the probability-weighted he reporting date about pare written off if past duts less than 180 days and the year ended 31 March 2023 As at 193.49 74.38 (3.90) 263.97	r gain. The provision rical experience for d credit losses. The outcome, the time oast events, currence for more than 180 impairment loss on 2023 and as at 31 As at 31 March 2022 309.44 4.60 (120.61
	Ind AS 109, Financial Instruments, the Group uses expected credit loss model to asset for expected credit loss takes into account available external and internal credit risc customers. An impairment analysis is performed at each reporting date using a provision ma provision rates are based on days past due for customers. The calculation reflects value of money and reasonable and supportable information that is available at the conditions and forecasts of future economic conditions. Generally, trade receivables days and are not subject to enforcement activity. The Group has evaluated all debethese debts were not material. The allowance / reversal for life time expected credit loss on customer balances for March 2022 is given below: Balance at the beginning of the year Impairment loss recognised Impairment loss reversed / written off Balance at the end of the year A2: Cash and cash equivalents The credit risk for cash and cash equivalents, and derivative financial instruments is	ess the impairment loss or ik factors and Group historix to measure expected the probability-weighted he reporting date about pare written off if past duts less than 180 days and the year ended 31 March 2023 As at 193.49 74.38 (3.90) 263.97	r gain. The provision rical experience for d credit losses. The loutcome, the time asst events, current e for more than 180 impairment loss or 2023 and as at 31 As at 31 March 2022 309.44 4.66 (120.61)
	Ind AS 109, Financial Instruments, the Group uses expected credit loss model to asset for expected credit loss takes into account available external and internal credit riscustomers. An impairment analysis is performed at each reporting date using a provision ma provision rates are based on days past due for customers. The calculation reflects value of money and reasonable and supportable information that is available at the conditions and forecasts of future economic conditions. Generally, trade receivables days and are not subject to enforcement activity. The Group has evaluated all debethese debts were not material. The allowance / reversal for life time expected credit loss on customer balances for March 2022 is given below: Balance at the beginning of the year Impairment loss recognised Impairment loss reversed / written off Balance at the end of the year A2: Cash and cash equivalents The credit risk for cash and cash equivalents, and derivative financial instruments is counterparties are reputable banks with high quality external credit ratings. Financial assets that are neither past due nor impaired Cash and cash equivalents, advances recoverable, loans and advances to employees.	ess the impairment loss or ik factors and Group histo trix to measure expected the probability-weighted he reporting date about process are written off if past duts less than 180 days and the year ended 31 March As at 31 March 2023 As at 193.49 74.38 (3.90) 263.97	r gain. The provision rical experience for discrete description of discrete for discrete for more than 18k impairment loss on 2023 and as at 31 As at 31 March 2022 309.44 4.666 (120.61
	Ind AS 109, Financial Instruments, the Group uses expected credit loss model to asset for expected credit loss takes into account available external and internal credit ris customers. An impairment analysis is performed at each reporting date using a provision man provision rates are based on days past due for customers. The calculation reflects value of money and reasonable and supportable information that is available at the conditions and forecasts of future economic conditions. Generally, trade receivables days and are not subject to enforcement activity. The Group has evaluated all debethese debts were not material. The allowance / reversal for life time expected credit loss on customer balances for March 2022 is given below: Balance at the beginning of the year Impairment loss recognised Impairment loss reversed / written off Balance at the end of the year A2: Cash and cash equivalents The credit risk for cash and cash equivalents, and derivative financial instruments is counterparties are reputable banks with high quality external credit ratings. Financial assets that are neither past due nor impaired	ess the impairment loss or ik factors and Group histo trix to measure expected the probability-weighted he reporting date about process are written off if past duts less than 180 days and the year ended 31 March As at 31 March 2023 As at 193.49 74.38 (3.90) 263.97	r gain. The provision rical experience for discrete description of discrete for discrete for more than 18% impairment loss on 2023 and as at 31 As at 31 March 2022 309.44 4.66 (120.61 193.49
	Ind AS 109, Financial Instruments, the Group uses expected credit loss model to asset for expected credit loss takes into account available external and internal credit ris customers. An impairment analysis is performed at each reporting date using a provision ma provision rates are based on days past due for customers. The calculation reflects value of money and reasonable and supportable information that is available at the conditions and forecasts of future economic conditions. Generally, trade receivables days and are not subject to enforcement activity. The Group has evaluated all debethese debts were not material. The allowance / reversal for life time expected credit loss on customer balances for March 2022 is given below: Balance at the beginning of the year Impairment loss recognised Impairment loss reversed / written off Balance at the end of the year A2: Cash and cash equivalents The credit risk for cash and cash equivalents, and derivative financial instruments is counterparties are reputable banks with high quality external credit ratings. Financial assets that are neither past due nor impaired Cash and cash equivalents, advances recoverable, loans and advances to employees are neither past due nor impaired.	ess the impairment loss or ik factors and Group histo trix to measure expected the probability-weighted he reporting date about process are written off if past duts less than 180 days and the year ended 31 March As at 31 March 2023 As at 193.49 74.38 (3.90) 263.97	r gain. The provision rical experience for discrete description of discrete for discrete for more than 18% impairment loss on 2023 and as at 31 As at 31 March 2022 309.44 4.66 (120.61 193.49
	Ind AS 109, Financial Instruments, the Group uses expected credit loss model to asset for expected credit loss takes into account available external and internal credit riscustomers. An impairment analysis is performed at each reporting date using a provision ma provision rates are based on days past due for customers. The calculation reflects value of money and reasonable and supportable information that is available at the conditions and forecasts of future economic conditions. Generally, trade receivables days and are not subject to enforcement activity. The Group has evaluated all debethese debts were not material. The allowance / reversal for life time expected credit loss on customer balances for March 2022 is given below: Balance at the beginning of the year Impairment loss recognised Impairment loss reversed / written off Balance at the end of the year A2: Cash and cash equivalents The credit risk for cash and cash equivalents, and derivative financial instruments is counterparties are reputable banks with high quality external credit ratings. Financial assets that are neither past due nor impaired Cash and cash equivalents, advances recoverable, loans and advances to employees are neither past due nor impaired. Financial assets that are past due but not impaired	ess the impairment loss or ik factors and Group histo trix to measure expected the probability-weighted he reporting date about pare written off if past duts less than 180 days and the year ended 31 March 2023 193.49	r gain. The provision rical experience for discrete description of discrete for discrete for more than 18 impairment loss on 2023 and as at 31 As at 31 March 2022 309.44 4.60 (120.61 193.49 Ince the discrete financial assets one discrete financial assets one discrete for a 360-day or order to determine order or order to determine or order to dete



Maturities of financial liabilities)			
As at 31 March 2023	Less than 1 year	1 year to 5 years	More than 5 years	Total
Borrowings	1,447.30	7,658.00	1,787.94	10,8
Lease liabilities	1,398.07	6,296.48	4,179.18	11,8
Trade payable	3,708.13	-	-	3,7
Other financial liabilities	944.43	333.35	-	1,2
Total	7,497.93	14,287.83	5,967.12	27,7
As at 31 March 2022	Less than 1 year	1 year to 5 years	More than 5 years	Total
Borrowings	1,303.37	6,618.38	4,150.74	12,0
Lease liabilities	1,628.64	6,173.35	4,688.29	12,4
Trade payable	3,820.84	-	-	3,8
Other financial liabilities	801.19	244.98	-	1,0
Total	7,554.04	13,036.70	8,839.03	29,4
The Group is exposed to market rate risk, which result from both			specifically to currency	risk and inte
(i) Foreign currency risk The predominant currency of the have foreign currency denomina				
The predominant currency of the have foreign currency denomina (ii) Interest rate risk (ii.a) Liabilities The Group policy is to minimise Group is exposed to changes in rinvestments in fixed deposits pa	interest rate cash flow ris narket interest rates thro y fixed interest rates.	abilities which expose the second of the sec	the Group to currency r	risk. March 2023, t
The predominant currency of the have foreign currency denomina (ii) Interest rate risk (ii.a) Liabilities The Group policy is to minimise Group is exposed to changes in rinvestments in fixed deposits page.	interest rate cash flow ris narket interest rates thro y fixed interest rates.	abilities which expose the second of the sec	rm financing. As at 31 A	March 2023, t . The Group
The predominant currency of the have foreign currency denomina (ii) Interest rate risk (ii.a) Liabilities The Group policy is to minimise Group is exposed to changes in rinvestments in fixed deposits pa	interest rate cash flow ris narket interest rates thro y fixed interest rates.	abilities which expose the second of the sec	the Group to currency r	risk. March 2023, t
The predominant currency of the have foreign currency denomina (ii) Interest rate risk (ii.a) Liabilities The Group policy is to minimise Group is exposed to changes in rinvestments in fixed deposits par Interest rate risk exposure Below is the overall exposure of	interest rate cash flow ris narket interest rates thro y fixed interest rates.	abilities which expose the second of the sec	rm financing. As at 31 March 2023	March 2023, t . The Group As at 31 March
The predominant currency of the have foreign currency denomina (ii) Interest rate risk (ii.a) Liabilities The Group policy is to minimise Group is exposed to changes in rinvestments in fixed deposits par Interest rate risk exposure Below is the overall exposure of Particulars Variable rate borrowing	interest rate cash flow ris narket interest rates thro y fixed interest rates.	abilities which expose the second of the sec	rm financing. As at 31 Å variable interest rates As at 31 March 2023 5,511.31	Aarch 2023, t . The Group As at 31 March
The predominant currency of the have foreign currency denomina (ii) Interest rate risk (ii.a) Liabilities The Group policy is to minimise Group is exposed to changes in rinvestments in fixed deposits particulars Interest rate risk exposure Below is the overall exposure of Particulars Variable rate borrowing Fixed rate borrowing	interest rate cash flow ris narket interest rates thro y fixed interest rates.	abilities which expose the second of the sec	As at 31 March 2023 5,511.31 2,014.45	As at 31 March 2,1
The predominant currency of the have foreign currency denominal (ii) Interest rate risk (ii.a) Liabilities The Group policy is to minimise Group is exposed to changes in rinvestments in fixed deposits particulars Interest rate risk exposure Below is the overall exposure of Particulars Variable rate borrowing Fixed rate borrowing Total borrowings	interest rate cash flow ris narket interest rates thro y fixed interest rates. the Group to interest rate	abilities which expose to the second	As at 31 March 2023 5,511.31 2,014.45 7,525.76	As at 31 March 5,0 2,1 8,0
The predominant currency of the have foreign currency denomina (ii) Interest rate risk (ii.a) Liabilities The Group policy is to minimise Group is exposed to changes in rinvestments in fixed deposits particulars Interest rate risk exposure Below is the overall exposure of Particulars Variable rate borrowing Fixed rate borrowing Total borrowings Amount disclosed under other currency denominates	interest rate cash flow ris narket interest rates through fixed interest rates. the Group to interest rates trates trates trates rates through the Group to interest rates.	abilities which expose to the second	As at 31 March 2023 5,511.31 2,014.45 7,525.76	As at 31 March 5,0 2,0 8,0
The predominant currency of the have foreign currency denomina (ii) Interest rate risk (ii.a) Liabilities The Group policy is to minimise Group is exposed to changes in rinvestments in fixed deposits pare Interest rate risk exposure Below is the overall exposure of Particulars Variable rate borrowing Total borrowings Amount disclosed under other currence and the provision of the provisio	interest rate cash flow ris narket interest rates through fixed interest rates. the Group to interest rates trates trates trates rates through the Group to interest rates.	abilities which expose to the second	As at 31 March 2023 5,511.31 2,014.45 7,525.76	As at 31 March 2,1
The predominant currency of the have foreign currency denomina (ii) Interest rate risk (ii.a) Liabilities The Group policy is to minimise Group is exposed to changes in rinvestments in fixed deposits parallel interest rate risk exposure Below is the overall exposure of Particulars Variable rate borrowing Total borrowings Amount disclosed under other currency and the company of the company of the company of the currency	interest rate cash flow ris narket interest rates thro y fixed interest rates. the Group to interest rate	abilities which expose to the second	As at 31 March 2023 5,511.31 2,014.45 7,525.76	As at 31 March 5,0 2,0 8,0
The predominant currency of the have foreign currency denomina (ii) Interest rate risk (ii.a) Liabilities The Group policy is to minimise Group is exposed to changes in rinvestments in fixed deposits pare Interest rate risk exposure Below is the overall exposure of Particulars Variable rate borrowing Total borrowings Amount disclosed under other currence and the provision of the provisio	interest rate cash flow ris narket interest rates thro y fixed interest rates. the Group to interest rate	abilities which expose to the second	As at 31 March 2023 5,511.31 2,014.45 7,525.76 979.25 6,546.51	As at 31 March 2, 5, 5, 2, 1, 2, 7, 7, 7
The predominant currency of the have foreign currency denomina (ii) Interest rate risk (ii.a) Liabilities The Group policy is to minimise Group is exposed to changes in rinvestments in fixed deposits parallel interest rate risk exposure Below is the overall exposure of Particulars Variable rate borrowing Total borrowings Amount disclosed under other currency and the company of the company of the company of the currency	interest rate cash flow ris narket interest rates thro y fixed interest rates. the Group to interest rate	abilities which expose to the second	As at 31 March 2023 5,511.31 2,014.45 7,525.76	As at 31 March 5,0 2,0 8,0
The predominant currency of the have foreign currency denomina (ii) Interest rate risk (ii.a) Liabilities The Group policy is to minimise Group is exposed to changes in rinvestments in fixed deposits particulars Interest rate risk exposure Below is the overall exposure of Particulars Variable rate borrowing Fixed rate borrowing Total borrowings Amount disclosed under other cual currency and the sensitivity Below is the sensitivity of profit Particulars Interest sensitivity	interest rate cash flow ris narket interest rates through fixed interest rates. the Group to interest rates trates trates trates rates arrent financial liabilities and or loss in interest rates.	abilities which expose to the second	As at 31 March 2023 7,525.76 979.25 6,546.51 As at 31 March 2023	As at 31 March 2023, t . The Group As at 31 March 5,9 2,0 8,0 7,2
The predominant currency of the have foreign currency denominal (ii) Interest rate risk (ii.a) Liabilities The Group policy is to minimise Group is exposed to changes in rinvestments in fixed deposits pare Interest rate risk exposure Below is the overall exposure of Particulars Variable rate borrowing Total borrowings Amount disclosed under other currency and disclosed under borrowing Sensitivity Below is the sensitivity of profit	interest rate cash flow ris narket interest rates through fixed interest rates. the Group to interest rates trates rates rates interest rates. urrent financial liabilities rates rates. or loss in interest rates.	abilities which expose to the second	As at 31 March 2023 7,525.76 979.25 6,546.51 As at 31 March 2023	As at 31 March 2023, t . The Group As at 31 March 5,9 2,0 8,0 7,



54	Inform	ation in respect of O	ptions granted under the	Company's E	mployee Stock Option	on Scheme, 1	2014
	SI. No	Particulars	ROHL Employee Stock Op	otion Scheme	e, 2014 ('the ESOP S	cheme 2014)
	1	Date of Shareholders' approval	29 September 2014				
	2	Total number of Options approved under the Plan	Options equivalent to 13,	61,698 Ordin	ary Shares of ₹ 10 ea	ch.	
	3	Vesting Schedule	The vesting period for cor - 1/3rd vests on completi- - 1/3rd vests on completi- - 1/3rd vests on completi-	on of 12 mon on of 24 mon	ths from the date of ths from the date of	grant of the	Options.
	4	Pricing Formula	The Pricing Formula, as a determined by the Board a recognized stock exchandate immediately prior to stock exchange, then the shall be considered as the under the erstwhile Secur and Employee Stock Purc Board of India (Share Bas granted at 'market price' Regulations.	of Directors nge on which the date of closing price market price ities and Exc hase Scheme ed Employee	('the Board'), which is the shares of the Ho grant and if such sha on the stock exchan e or the 'Market Pric hange Board of India e) Guidelines, 1999 a Benefits) Regulation	is no lower the liding Compa ares are listenge having his cell as defined (Employee Stand the Secures, 2014. The	nan closing price on ny are listed on the d on more than one gher trading volume d from time to time tock Option Scheme rities and Exchange Options have been
	5	Maximum term of	One year from the date o	f vesting.			
		Options granted	Drimon				
	6	Source of Shares	Primary				
	7	Variation in terms of Options	None				
	8	Method used for accounting of share-based payment plans	The employee benefit expense pertaining to share-based payments has been calculated using the fair value method of accounting for Options issued under the Company's ESOP scheme 2014. The employee benefit expense as per the fair value method for the finan year 2022-23 is ₹ Nil (2021-22: ₹ Nil).				
	9	Weighted average exercise prices and weighted average fair values of Options whose exercise price either equals or exceeds or is less than the market price of the stock.	Weighted average exercis Weighted average fair val).
	10	Summary of status	of Options				
		Particulars		As at 3	31 March 2023	∆s at `	31 March 2022
		, articulars		No. of Options	Weighted Average Exercise Prices in ₹	No. of Options	Weighted Average Exercise Prices in ₹
		Outstanding at the	beginning of the year	-	-	89,499	85.06
		Add: Granted during		-	-	-	-
		Less: Lapsed during Less: Exercised duri		-	-	89,499	-
		Outstanding at the		-	-	-	-
		Options exercisable	e at the end of the year	-	-	89,499	-
	11	Share Option Excer	cised during the year:				
					Number of shares exercised	Exercise Date	Share Price at exercise date



55	Contingent liabilities					
(a)	Claims against the Company not acknowledged as debt:					
(i)	The Holding Company has been named as a defendant in a suit filed plaintiff' or "Kamat Hotels") with Bombay High Court restraining the all and a relief of a permanent injunction restraining the Holding Company Company had filed an application seeking an interim injunction while High Court vide its interim order dated 05 April 2011, has allowed the Hotels as on that date but has restrained the Holding Company from o the Division bench of the Bombay High Court vide its order dated 06 A Order and allowed opening of one of Holding Company proposed hotels.	leged use of the trademar ny from using the tradem e the above proceedings a Holding Company to conti pening new hotels under May 2011 has partially sta s in Vadodara under the	k of the Holding Company ark 'Orchid'. The Holding are pending. The Bombay number to operate its current the said brand. However, yed operation of the said Royal Orchid' brand.			
	During the year ended 31 March 2014, the Holding Company has obta Property Appellate Board ("IPAB"). Kamat Hotels had preferred to ap Madras High Court has passed orders cancelling the registration in Cla has filed a Special Leave Petition "SLP" with the Honorable Supreme Co in the form of Counter affidavit and the Holding Company has filed a was partly heard by the Honorable Supreme Court in April and May of options for settlement by displaying the disclaimers on the Websites regon 13 February 2018, the Supreme Court dismissed the SLP filed by the Company has filed a Chamber Appeal against the said Order which was the clarification filed by the Holding Company. Therefore, the manage the registration of the trademarks in Class 42 and does not in any way	peal the ruling of IPAB in iss 42 of Trademarks Act is rurt in 2015. Reply to SLP Rejoinder in the form of 2017 and has advised Kan garding the disassociation is Holding Company and c is listed on August 3, 2018 ment believes that the ou	n Madras High Court. The and the Holding Company was filed by Kamat Hotels an affidavit. The matter hat Hotels to consider the between the two brands. consequently, the Holding 3. The Chamber accepted atcome of SLP affects only			
(ii)	The Holding Company has been named as a defendant in two civil suits on a portion of land taken on lease from the Karnataka State Tourism Development Corporation ("KSTDC") for the operation of the Hotel Royal Orchid Regenta Bangalore, which is adjacent to the hotel premises. One of the civil suit has been settled in favour of the Holding Company against which an appeal before the High Court of Karnataka, is pending and in the other matter the Holding Company has an injunction against the other party. Management believes that these cases are not material and will not adversely affect its operations.					
(iii)	During the prior years, Icon Hospitality Private Limited, a Subsidiary Company had received an Order from Office of the Commissioner of Customs (Export) imposing differential duties and penalties amounting to ₹ 378.36 plus applicable interests for certain alleged violations of the Export Promotion Capital Goods Scheme. The Subsidiary Company has filed an appeal before the Customs, Excise and Service Tax Appellate Tribunal (CESTAT), Mumbai and an unconditional stay in the matter is granted till the disposal of the appeal. Based on a detailed evaluation and independent advise obtained, the management believes that the case will be settled in its favour. Accordingly, these financial statements do not include adjustments, if any, on the above account.					
(iv)	The Holding Company received tax demand including interest, from the Indian tax authorities for payment of ₹ 277.54 for financial years 2010-11 and 2017-18 (31 March 2022: ₹ 504.99 for financial years 2008-09, 2010-11 and 2017-18) arising on denial of certain expenditures and disallowances made under section 14A for exempt incomes. Currently, the matter for financial year 2010-11 is pending before the Income Tax Appellate Tribunal (ITAT). And for the financial year 2017-18, the hearing is pending before the Commissioner of Income Tax (Appeals) [CIT(A)]. The Holding Company is contesting all the above demands and the management believes that the final outcome of all the disputes would be in favour of the Holding Company and will not have any material adverse effect on the financial position and results of operations.					
(v)	The Holding Company had filed a contempt petition against another party from whom shares of a subsidiary was purchased, for not complying with the consent terms agreed before the Bombay High Court in relation to providing second right of way to the immovable property held by the said subsidiary in which the Holding Company had made an investment. During the year, the Holding Company has disposed its interest in this subsidiary and accordingly has written back the provision created by the Holding Company amounting to ₹ 250. While the contempt petition is still being contested, the Holding Company has obtained a legal opinion basis which the Holding Company is of the view that this amount will not be payable.					
(vi)	During the prior years, Cosmos Premises Private Limited, a Subsidiary interest from the Indian tax authorities for payment of ₹ 9.57 for the deposited ₹ 1.91 under protest. Currently the matter is pending before final hearing.	financial year 2014-15. Th	ne Company has			
(b)	Capital and other commitments					
		As at	As at			
		31 March 2023	31 March 2022			
	Estimated amount of contracts remaining to be executed on capital account and not provided for	33.18	33.18			

56	Guarantee and Support letters
	The Holding Company has given guarantees to financial institutions, banks for loans sanctioned to associate amounting to \neq 4,500 (31 March 2022: \neq 4,500).
	The Holding Company has given letter of support to its associate (Ksheer Sagar Developers Private Limited) during the current year.



57	Leases								
	Where the Company is a lessee								
	The Group's significant leasing arrangements are in respect of leases for buildings and land for running their hotel business. These premises are generally rented on lease term ranging from 11 months to 30 years and with escalation clause. There are no subleases.								
(i)	Set out below are the carrying amounts of right-of-use assets recognised and the movements during the period:								
		Land	Building	Total					
	As at 01 April 2021	987.29	3,725.94	4,713.23					
	Additions	-	1,931.47	1,931.47					
	Depreciation expense	(46.33)	(549.25)	(595.58)					
	As at 31 March 2022	940.96	5,108.16	6,049.12					
	Additions	-	2,147.32	2,147.32					
	Depreciation expense	(46.33)	(829.98)	(876.31)					
	As at 31 March 2023	894.64	6,425.49	7,320.13					
(ii)	Set out below are the carrying amounts of lease liabilities (include the period:	ed in note 26	& 31) and the move	ments during					
		Land	Building	Total					
	As at 01 April 2021	826.53	4,546.96	5,373.49					
	Additions Assertion of interest	86.32	1,893.96 407.52	1,893.96 493.84					
	Accretion of interest Payment	(82.10)	(395.08)	(477.18)					
	Rent concession	-	(45.00)	(45.00)					
	Reclassified to trade payable *	-	(417.62)	(417.62)					
	As at 31 March 2022	830.75	5,990.74	6,821.49					
	Additions	-	2,068.50	2,068.50					
	Accretion of interest	86.71	608.12	694.83					
	Payment Rent concession	(84.84)	(1,106.25)	(1,191.09)					
	Reclassified to trade payable *	-	(139.20)	(139.20)					
	As at 31 March 2023	832.62	7,408.78	8,241.40					
	* Outstanding rent for one premise is reclassified to trade payable fro agreement is litigated.	om lease liabi	ities as the property	's lease					
	The effective interest rate for lease liabilities is 8.00%-10.55%, with	maturity betw	een 2022-54.						
			As at 31 March 2023	As at 31 March 2022					
	Lease payments								
	Not later than one year		1,398.07	1,628.64					
	Later than one year and not later than five years		6,296.48	6,173.35					
	Later than five years Less: Future finance expense		4,179.18 (3,632.34)	4,688.29 (5,668.79)					
	Less. Future finance expense		8,241.40	6,821.49					
	1		Year ended	Year ended					
			31 March 2023	31 March 2022					
	Amount recognised in Statement of Profit and Loss								
	Depreciation on right of use assets		876.31	595.58					
	Interest on lease liabilities Rent concession		694.83 13.13	493.84 45.00					
	Expenses relating to revenue share agreements		944.78	490.40					
	Expenses relating to short term leases		302.20	259.06					
	Expenses relating to low value assets		-	-					
	Amount recognised in statement of cashflow								
	Total cash outflow for leases - principal		511.69	310.79					
	Total cash outflow for leases - interest		679.40	211.39					



58	Change in control in a subsidiary
	During the previous year, Ksheer Sagar Developers Private Limited appointed two independent directors on its board due to which the Holding Company lost control in the said subsidiary w.e.f. 02 March 2022 due to which the said subsidiary became an associate. The Holding Company had derecognised all assets and liabilities of the subsidiary from the date of loss of control and has followed equity method of accounting thereafter. In accordance with Ind AS - 28, the Company had recorded a net measurement gain on the loss of control of the subsidiary amounting to ₹ 2,315.71 as an exceptional item.

59	Revenue from Contracts with Customers						
	The Group's revenue primarily comprises of Revenue from Hotel operations. The follo disaggregated by type of revenue stream and by reportable segment:	owing table present	s Group's revenue				
		Year ended 31 March 2023	Year ended 31 March 2022				
		31 March 2023	31 March 2022				
(i)	Revenue based on product and services						
	Room nights	13,778.68	6,934.23				
	Food and beverages	9,319.55	5,251.05				
	Other services	869.31	418.27				
	Management and consultancy services	2,387.34	1,248.84				
		26,354.88	13,852.39				
(ii)	Revenue based on geography	•					
	India	26,354.88	13,852.39				
	Overseas	20,334.00	13,632.37				
	0.013003						
		26,354.88	13,852.39				
(iii)	Revenue based on timing of recognition						
	At a point in time	26,354.88	13,852.39				
	Over time	-	13,032.37				
		26 254 00	13,852,39				
		26,354.88	13,852.39				
	Ind AS 115 also requires disclosure of 'revenue recognised in the reporting period that balance at the beginning of the period' and 'revenue recognised in the reporting patisfied (or partially satisfied) in previous periods. Same has been disclosed as below	period from perform					
		As at	As at				
		31 March 2023	31 March 2022				
	Assets and liabilities related to contracts with customers						
	Contract assets						
	Trade receivables	3,467.88	2,276.44				
	Unbilled revenue	-	9.06				
		3,467.88	2,285.50				
	Contract liabilities						
	Advance received from customers	674.26	933.28				
		674.26	933.28				
	Revenue recognised from Revenue received in advance at the beginning of the year	933.28	508.16				
		933.28	508.16				
	Trade receivables are recorded when the right to consideration becomes unconditional.						
	Contract liabilities primarily relate to the Group's obligation to transfer goods or serv Group has invoiced the customer or received advances from the customer for renderi are recognised as revenue as the Group performs under the contract.						



		Net Assets as at 31 March 2023		Share in Profit/(Loss) for year ended 31 March 2023		Share in OCI for year ended 31 March 2023		Share in TCI for year ended 31 March 2023	
	Name of the entity	%	Amount	%	Amount	%	Amount	%	Amount
I	Parent						<u> </u>		
	Royal Orchid Hotels Limited	25.37%	4,997.56	38.82%	1,910.71	6.45%	4.93	38.32%	1,915
	Indian subsidiaries								
1	River Shore Developers Private Limited ¹		_				_ [
2	Icon Hospitality Private Limited	6.46%	1,272.84	5.27%	259.24	2.63%	2.01	5.23%	261
3	Cosmos Premises Private Limited	17.93%	3,531.66	19.27%	948.41	(1.27%)	(0.97)	18.95%	947
4	Maruti Comforts & Inn Private Limited	9.55%	1,882.45	12.01%	591.12	(0.24%)	(0.19)	11.82%	590
5	Ksheer Sagar Developers Private Limited ²	0.00%	1,002.43	0.00%	371.12	0.00%	(0.17)	0.00%	
6	Rai Kamal Buildcon Private Limited	2.24%	441.07	(0.11%)	(5.46)	0.00%	-	(0.11%)	(5
7	JH Builders Private Limited	2.24%	440.59	(0.11%)	(5.46)	0.00%	-	(0.11%)	(5
8	Ksheer Sagar Buildcon Private Limited	2.24%	441.08	(0.11%)	(5.46)	0.00%	-	(0.11%)	(5
9	Royal Orchid Associated Hotels Private Limited	6.34%	1,250.01	16.10%	792.62	(10.78%)	(8.25)	15.69%	78
10	Royal Orchid Maharashtra Private Limited	1.18%	232.30	0.00%	0.08	0.00%	-	0.00%	
11	Royal Orchid Hyderabad Private Limited	0.75%	148.47	(0.00%)	(0.19)	0.00%	-	(0.00%)	(0
12	Royal Orchid Jaipur Private Limited	0.54%	106.92	0.05%	2.34	0.00%	-	0.05%	,
13	AB Holdings Private Limited	0.46%	90.96	(0.00%)	(0.19)	0.00%	-	(0.00%)	(0
14	Royal Orchid Goa Private Limited	(0.00%)	(0.40)	0.00%	0.09	0.00%	-	0.00%	,
15	Royal Orchid Shimla Private Limited	(0.00%)	(0.42)	0.00%	0.05	0.00%	-	0.00%	
16	Royal Orchid Mumbai Private Limited	(0.00%)	(0.54)	0.00%	0.06	0.00%	-	0.00%	
17	Royal Orchid South Private Limited	(0.02%)	(3.53)	(0.02%)	(1.08)	0.00%	-	(0.02%)	(1
	Foreign subsidiary								
1	Multi Hotels Limited	11.36%	2,237.13	(0.26%)	(12.88)	100.82%	77.15	1.29%	6
	Non-controlling interests in all subsidiaries	12.21%	2,404.81	4.47%	219.81	2.39%	1.83	4.43%	22
	Share in profit / (loss) of associate	1.16%	228.50	4.64%	228.50		-	4.57%	22
1		100.00%	19,701,46	100.00%	4,922,31	100,00%	76.52	100.00%	4,998

Summary of significant accounting policies and other explanatory Information (Cont'd)

(All amounts are in Indian Rupees (₹) Lakhs, unless otherwise stated

60. Additional information as required by Paragraph 2 of the General Instructions for Preparation of Consolidated Financial Statements to Schedule III to the Companies Act, 2013 (Cont'd)

		as at 31 March 2022		31 March 2022		as at 31 March 2022 for year ended 31 March 2022		for year ended 31 March 2022		for year ended for year ended 31 March 2022 31 March 2022		31 March 2022		Share in TC for year ende 31 March 202	
	Name of the entity	%	Amount	%	Amount	%	Amount	%	Amou						
	Parent														
	Royal Orchid Hotels Limited	20.96%	3,081.92	83.68%	2,241.30	(133.95%)	(12.39)	82.93%	2,22						
	Indian subsidiaries														
1	River Shore Developers Private Limited ¹	0.00%	- 1	(2.19%)	(58.58)	0.00%	-	(2.18%)	(5						
2	Icon Hospitality Private Limited	6.88%	1,011.59	(7.39%)	(198.05)	(119.14%)	(11.02)	(7.78%)	(20						
3	Cosmos Premises Private Limited	17.58%	2,584.22	7.67%	205.35	28.11%	2.60	7.74%	2						
4	Maruti Comforts & Inn Private Limited	8.78%	1,291.51	6.13%	164.13	26.70%	2.47	6.20%	1						
5	Ksheer Sagar Developers Private Limited ²	-	-	3.55%	94.97	33.08%	3.06	3.65%							
6	Raj Kamal Buildcon Private Limited	3.04%	446.53	(0.20%)	(5.49)	0.00%	-	(0.20%)							
7	JH Builders Private Limited	3.03%	446.05	(0.20%)	(5.49)	0.00%	-	(0.20%)							
8	Ksheer Sagar Buildcon Private Limited	3.04%	446.54	(0.20%)	(5.49)	0.00%	-	(0.20%)	(
9	Royal Orchid Associated Hotels Private Limited	3.17%	465.64	17.51%	469.09	(30.05%)	(2.78)	17.35%	4						
10	Royal Orchid Maharashtra Private Limited	1.58%	232.22	(0.01%)	(0.23)	0.00%	-	(0.01%)	(
11	Royal Orchid Hyderabad Private Limited	1.01%	148.66	(0.01%)	(0.26)	0.00%	-	(0.01%)	(
12	Royal Orchid Jaipur Private Limited	0.71%	104.58	0.15%	4.02	0.00%	-	0.15%							
13	AB Holdings Private Limited	0.62%	91.15	1.78%	47.74	0.00%	-	1.78%							
14	Royal Orchid Goa Private Limited	(0.00%)	(0.49)	(0.01%)	(0.23)	0.00%	-	(0.01%)							
15	Royal Orchid Shimla Private Limited	(0.00%)	(0.47)	(0.01%)	(0.23)	0.00%	-	(0.01%)	(
16	Royal Orchid Mumbai Private Limited	(0.00%)	(0.60)	(0.01%)	(0.23)	0.00%	-	(0.01%)	(
17	Royal Orchid South Private Limited	(0.02%)	(2.45)	(0.02%)	(0.41)	0.00%	-	(0.02%)							
	Foreign subsidiary														
1	Multi Hotels Limited	14.78%	2,172.86	(0.58%)	(15.44)	361.95%	33.48	0.67%							
	Non-controlling interests in all subsidiaries	14.85%	2,183.17	(9.63%)	(258.01)	(66.70%)	(6.17)	(9.83%)	(26						
	Share in profit / (loss) of associate	-	-	-	-	-	-	-							
		100.00%	14,702.63	100.00%	2,678.46	100.00%	9.25	100.00%	2,68						
Forn	nerly Amartara Hospitality Private Limited and disposeder Note 58.	off during the pre	evious year.												

	Ratio	Numerator	Denominator	31 March	31 March	%	Reason for variance
	Current ratio	Current Assets	Current Liabilities	1.45	1.06	Change 37%	Current ratio increased due to increase in cash equivalents and trade receivables during the year on account of increas in the business activity of the Company.
	Debt- Equity Ratio	Total Debt	Shareholder's Equity	0.38	0.55	-30%	Debt-equity ratio reduced due to repayment of outstanding debt and increase in surplus from operational earnings.
	Debt Service Coverage Ratio	Earning for Debt Service = Net Profit after taxes + Depreciation and amortization expense + Interest	Debt service = Interest + Principal Repayments	2.36	2.80	-15%	NA
	Return on Equity ratio	Net Profits after taxes	Average Shareholder' s Equity	0.29	0.17	73%	Variance in the given ratio is primarily due to increase in ne profit after tax which is on account of improvement in the operations of the Company.
	Inventory Turnover ratio	Food and beverages consumed	Average Inventory	17.23	12.36	39%	Increased operations during th year resulted in higher consumption by guests resultir in higher inventory turnover.
	Trade Receivable Turnover Ratio	Net sales = Total sales - sales return	Average Trade Receivable	9.97	9.10	10%	NA
	Trade Payable Turnover Ratio	Purchases during the year + Operating expenses	Average Trade Payables	3.35	2.08	61%	Increased operations during the year resulted in higher purchases and increase in other expenses being incurred in the current year resulting in the increase in the trade payables turnover ratio.
	Net Capital Turnover Ratio	Net sales = Total sales - sales return	Working capital = Current assets - Current liabilities	7.25	28.72	-75%	Variance in the given ratio is primarily due to increase in revenue from operations in the current year.
	Net Profit ratio	Net Profits after taxes	Net sales = Total sales - sales return	0.18	0.17	4%	NA
	Return on Capital Employed	Earnings before interest and taxes	Capital Employed = Tangible Net Worth + Total Debt + Deferred Tax Liability	0.29	0.20	45%	Return on capital employed improved with improvement in operating margins during the year.
	Notes						
1 2		ariance has been prov					
3		ter taxes considered i Capital, Instruments e					derive Average Shareholder's
4	Average Share March 2023 ha	ave been arrived at u	sing the average v	alues as at 31 /	March 2023 and		Payables for the year ended 31 22 and for 31 March 2022 have
5		at using the average veronge of the state of					



Summary of significant accounting policies and other explanatory Information (Cont'd)

(All amounts are in Indian Rupees (₹) Lakhs, unless otherwise stated

62	Other Statutory Information
1	The Group has not advanced or loaned or invested funds to any other person(s) or entity(ies), including foreign entities (Intermediaries) with the understanding that the Intermediary shall:
(a)	directly or indirectly lend or invest in other persons or entities identified in any manner whatsoever by or on behalf of the company (Ultimate Beneficiaries) or
(b)	provide any guarantee, security or the like to or on behalf of the Ultimate Beneficiaries
2	The Group has not received any fund from any person(s) or entity(ies), including foreign entities (Funding Party) with the understanding (whether recorded in writing or otherwise) that the Company shall:
(a)	directly or indirectly lend or invest in other persons or entities identified in any manner whatsoever by or on behalf of the Funding Party (Ultimate Beneficiaries) or
(b)	Provide any guarantee, security or the like on behalf of the Ultimate Beneficiaries.
3	The Group has reviewed transactions to identify if there are any transactions with struck off Companies. To the extent information is available on struck off Companies, there are no transactions with struck off Companies.
4	The Group does not have any Benami property, where any proceeding has been initiated or pending against the Company for holding any Benami property.
5	The Group does not have any charges or satisfaction which is yet to be registered with ROC beyond the statutory period.
6	The Group has not traded or invested in Crypto currency or Virtual Currency during the financial year.
7	The Group does not have any such transaction which is not recorded in the books of accounts that has been surrendered or disclosed as income during the year in the tax assessments under the Income Tax Act, 1961 (such as, search or survey or any other relevant provisions of the Income Tax Act, 1961).

The Securities and Exchange Board of India (SEBI) on 31 March 2023 issued an Interim Order cum Show Cause Notice to the Company, its Managing Director, a Director and its Chief Financial officer (collectively called 'Noticees') for not considering Ksheer Sagar Developers Private Limited ('KSDPL') as a subsidiary of Royal Orchid Hotels Limited and treating it as an associate and thereby overstating the consolidated net profit of the Royal Orchid Group and misrepresenting the consolidated financial statements for the financial year ended 31 March 2022. The interim order has directed the Company to restate its consolidated financial statements for the year ended 31 March 2022 and prepare its consolidated financial statements for the year ended 31 March 2023 after considering KSDPL as a subsidiary. The order also contains show cause notices to show cause as to why suitable directions/prohibitions under Sections 11 (1), 11 (4) and 11B (1) of SEBI Act should not be issued against the Noticees. The order also contains show cause notices to show cause as to why inquiry should not be held in terms of Rule 4 of Securities and Exchange Board of India (Procedure for Holding Inquiry and Imposing Penalties) Rules, 1995 and penalty be not imposed on them under Sections 11 (4A) and 11 B (2) read with Section 15HA and/or 15HB of the SEBI Act, 1992 for the above alleged violations of provisions of the SEBI Act, LODR Regulations and PFUTP Regulations. The Company, its Board and its Audit Committee had carried out a detailed evaluation of the above order cum show cause notice and on the advice from its legal counsel had filed an appeal with the Securities Appellate Tribunal ('SAT') against the order cum show cause notice issued by SEBI. The SAT on 9 May 2023 has stayed the effect and operation of the order cum show cause notice issued by SEBI till 30 June 2023. In the previous year, the management had assessed that due to change in the composition of the Board of Directors of the aforesaid investee company, the Holding Company lost control of the investee company and had accounted for such 'loss of control' in accordance with the 'control assessment' principles enunciated under Ind AS 110, Consolidated Financial Statements and accordingly the management is of the view that SEBI's contention, as included in the aforesaid interim

64	Approval of Financial Statements
	The financial statements were approved for issue by the board of directors on 30 May 2023.
	See accompanying notes forming part of these consolidated financial statements.
	As per our report of even date

Based on the Managements evaluation of loss of control and that the above mentioned Interim Order cum Show Cause Notice has been stayed by the SAT, no adjustments, as directed by the said order, have been considered in the consolidated

For Walker Chandiok & Co LLP For and on behalf of the Board of Directors of Royal Orchid Hotels Limited Chartered Accountants

financial statements of the Company for the year ended 31 March 2023.

Firm Registration no.: 001076N/N500013

order is not tenable...

Chander K Baljee Keshav Baljee Dr. Ranabir Sanyal Hemant Maheswari Amit Jaiswal Managing Director Chief Financial Officer Company Secretary Partner Director Membership No.: 096537 DIN: 00344855 DIN: 00081844 MM No. F7814 Bengaluru Bengaluru Bengaluru Bengaluru Bengaluru 30 May 2023 30 May 2023 30 May 2023 30 May 2023 30 May 2023



NOTICE

Notice is hereby given that the Thirty Seventh Annual General Meeting of the Members of Royal Orchid Hotels Limited will be held on Monday, the 25th of September, 2023 at 10:00 A.M. through Video Conferencing ('VC') / Other Audio Visual Means ('OAVM') to transact the following business:

ORDINARY BUSINESSES:

1.

- a. To receive, consider and adopt the Audited Standalone Financial Statements of the Company for the Financial Year ended March 31, 2023, together with the Reports of the Board of Directors and the Auditors thereon.
- b. To receive, consider and adopt the Audited Consolidated Financial Statements of the Company for the Financial Year ended March 31, 2023, together with the Report of the Auditors thereon.
- 2. To declare Final Dividend of Rs 2/- per Equity Share for the Financial Year ended March 31, 2023.
- 3. To appoint a Director in place of Mr. Keshav Baljee (DIN: 00344855), who retires by rotation and being eligible, offers himself for re-appointment.

SPECIAL BUSINESS:

4. Approval for extension of tenure of loan of Rs. 10.06 Crores borrowed from Baljees Hotels and Real Estates
Private Limited

To consider and if thought fit, to pass with or without modification, the following Resolution as a Special Resolution:

"RESOLVED THAT pursuant to all the applicable provisions of the Companies Act 2013, and the Rules thereunder, Regulation 23 of the Securities and Exchange Board of India (Listing Obligations and Disclosure Requirements) Regulations, 2015 ("LODR") and all other applicable regulations of LODR and all other applicable statutory regulations and subject to such approvals as may be required the approval of the Members be and is hereby accorded to extension of loan repayment period for Rs. 10.06 Crores borrowed from Baljees Hotels and Real Estates Private Ltd. for a period of another Two year w.e.f. November 26, 2023 @ 14% interest p.a. on such terms and conditions as detailed in the Explanatory Statement annexed to this Notice.

RESOLVED FURTHER THAT Board of Directors (which term shall be deemed to include any Committee thereof or any one or more Directors of the Company or any other person authorised by the Board) be and are hereby authorized to perform and execute all such acts, deeds, matters and things including delegation of authority as may be deemed necessary, desirable, expedient or incidental for the purpose of giving effect to this resolution."

For and on behalf of the Board of Royal Orchid Hotels Limited

Ranabir Sanyal Company Secretary & Compliance Officer FCS: 7814

Date: 07/08/2023 Place: Bengaluru

Registered Office: No.1, Golf Avenue, Adjoining KGA Golf Course, Kodihalli,

HAL Airport Road, Bengaluru - 560 008, Karnataka

CIN: L55101KA1986PLC007392

E-mail: investors@royalorchidhotels.com



Notes:

- 1. The Ministry of Corporate Affairs has vide Circular No. 14/2020 dated April 08, 2020, Circular No.17/2020 dated April 13, 2020, Circular No. 20/2020 dated May 05, 2020, Circular No. 02/2021 dated January 13, 2021 and MCA General Circular No. 2/2022, dated May 05, 2022 (collectively referred to as "MCA Circulars") read with SEBI Circular No. SEBI/HO/CFD/CMD1/CIR/P/2020/79 dated May 12, 2020, SEBI/HO/CFD/CMD2/CIR/P/2021/11 dated January 15, 2021, SEBI/HO/CFD/CMD2/CIR/P/2022/62 dated May 13, 2022 and SEBI/HO/CFD/P0D-2/P/CIR/2023/4 dated January 5, 2023 permitted the holding of the Annual General Meeting (AGM) through video conferencing (VC) or other audio visual means (OAVM), without the physical presence of the Members at a common venue. In compliance with the provisions of the Companies Act, 2013 ("Act"), SEBI (Listing Obligations and Disclosure Requirements) Regulations, 2015 ("SEBI Listing Regulations") and MCA Circulars, the AGM of the Company is being held through VC / OAVM. Central Depository Services (India) Limited ("CDSL") will be providing facility for voting through remote e-voting, for participation in the AGM through VC/OAVM facility and e-voting during the AGM. The procedure for participating in the meeting through VC / OAVM is explained below and is also available on the website of the Company at www.royalorchidhotels.com.
- 2. The attendance of the members attending the AGM through VC/OAVM will be counted for the purpose of reckoning the quorum under Section 103 of the Companies Act, 2013. The attendance of the members attending the AGM through VC / OAVM will be counted for the purpose of reckoning the quorum under Section 103 of the Companies Act, 2013. The deemed venue for the 37th AGM shall be the Registered Office of the Company at Hotel Royal Orchid, No.1, Golf Avenue, Adjoining KGA Golf Course, Kodihalli, HAL Airport Road, Bengaluru 560 008, Karnataka.
- 3. Members of the Company under the category of Institutional Investors are encouraged to attend and vote at the AGM through VC / OAVM. Corporate members intending to authorise their representatives to participate and vote at the AGM are requested to send a duly certified copy of the board resolution authorizing their representatives to attend and vote on their behalf at the AGM to the Scrutinizer at the email address gsp@graplind.com and to the Company at the email address cosec@royalorchidhotels.com.
- 4. The Members can join the AGM through VC / OAVM mode 30 minutes before and 15 minutes after the scheduled time of the commencement of the AGM by following the procedure mentioned in the Notice.
- 5. The Statement pursuant to Section 102 of the Companies Act, 2013 (Act) and details of Directors to be reappointed, in respect of the business as set out in the Notice as annexure 1 hereto. None of the Directors / Key Managerial Personnel / their relatives are, in any way, concerned or interested, financially or otherwise, in the resolution set out at Item No. 1, 2, 3 & 4 of the Notice except in item No. 3 where Mr. Keshav Baljee [along with his respective relatives i.e. Mr. Chander K. Baljee (Father) and Mr. Sunil Sikka (Maternal Uncle)], and in Item No. 4 where Mr. Chander K. Baljee along with relatives Mr. Sunil Sikka (brother in law) and Mr. Keshav Baljee (son) may be deemed interested/concerned. The Board recommends the Item Nos. 1, 2, & 3 of the Notice for approval by the members by Ordinary Resolution and Item no. 4 of the Notice for approval by the members by Special Resolution.
- 6. In case of joint holders, the member whose name appears as the first holder in the order of names as per the Register of Members of the Company will be entitled to vote at the AGM.
- 7. The Register of Directors and Key Managerial Personnel of the Company and their shareholding maintained under Section 170 of the Act, the Register of Contracts and Arrangements in which Directors are interested maintained under Section 189 of the Act and all other documents referred to in the Notice will be available for inspection in the electronic mode upto the date of AGM of the Company and will also be available electronically for inspection by the Members during the AGM. Members seeking to inspect such documents can send the e-mail to cosec@royalorchidhotels.com.
- 8. In compliance with the provisions of Section 108 of the Act read with Rule 20 of the Companies (Management and Administration) Rules, 2014, as amended and Regulation 44 of the Listing Regulations, and the MCA Circulars, the Company is providing facility of remote e-voting to its Members through Central Depository Services (India) Limited ("CDSL") in respect of the business to be transacted at AGM. The facility of casting votes by a member using remote e-voting as well as e-voting system on the date of the AGM will be provided by CDSL. Members of the Company holding shares either in physical form or in dematerialized form, as on the cut-off date i.e. 15th September 2023, may cast their vote either by remote e-voting as well as e-voting system as on date of AGM. A person who is not a member as on the cut-off date should treat this Notice for information purpose only. The information with respect to voting process and other instructions regarding e-voting are given in detail in this Notice.



- 9. The Notice of 37th AGM and the Annual Report of the Company for the year ended 31st March, 2023 is uploaded on the Company's website www.royalorchidhotels.com and may be accessed by the members and will also be available on the website of the Stock Exchanges i.e. BSE Limited at www.bseindia.com, National Stock Exchange of India Ltd at www.nseindia.com and on the website of CDSL. Copies of the above documents are being sent by electronic mode to the members whose email addresses are registered with the Company / Depository Participant for communication purposes. Those members who are interested in receiving the physical copies of the Annual Report may send an email mentioning their DP Id and Client Id/Folio No. to cosec@royalorchidhotels.com for delivery of hard copy of the Annual Report at the registered address available with the Company/Depository Participant. Pursuant to the relaxations given by MCA and SEBI this notice is being dispatched via E Mode only.
- 10. Mr. G Shanker Prasad, Practicing Company Secretary (Membership No. 6357) has been appointed as the Scrutinizer for providing facility to the members of the Company to scrutinize the voting and remote e-voting process in a fair and transparent manner.
- 11. The Scrutinizer shall submit a consolidated Scrutinizer's Report (votes casted during the AGM and votes casted through remote e-voting) of the total votes cast in favour of or against, if any, not later than three days after the conclusion of the AGM to the Chairman of the Company. The Chairman, or any other person authorised by the Chairman, shall declare the result of the voting. The result declared along with the consolidated Scrutinizer's Report shall be simultaneously placed on the Company's website https://www.royalorchidhotels.com and on the website of CDSL and communicated to the BSE Limited & National Stock Exchange of India Limited.
- 12. The resolution shall be deemed to be passed on the date of AGM, subject to the receipt of sufficient votes.
- 13. Members seeking any information or clarification on the accounts or any other matter to be placed at AGM are requested to send written queries to the Company on cosec@royalorchidhotels.com, at least 10 days before the date of the meeting to enable the management to respond quickly.
- 14. SEBI vide its circular dated 8th June, 2018 amended Regulation 40 of the Listing Regulation pursuant to which requests for effecting transfer of securities shall not be processed unless the securities are held in the dematerialized form. Members holding the shares in physical form are requested to dematerialize their holdings at the earliest as it will not be possible to transfer shares held in physical mode. Further, dematerialization would facilitate paperless trading through state-of-the-art technology, quick transfer of corporate benefits to members and avoid inherent problems of bad deliveries, loss in postal transit, theft and mutilation of share certificate and will not attract any stamp duty. It also substantially reduces the risk of fraud. Hence, we request all those members who have still not dematerialized their shares to get their shares dematerialized at the earliest.
- 15. SEBI vide its circular dated 20th April 2018, directed all the listed companies to record the Income Tax PAN and bank account details of all their shareholders holding shares in physical form. All those shareholders who are yet to update their details with the Company are requested to do so at the earliest.
- 16. Pursuant to Section 72 of the Companies Act, 2013, members holding shares in physical form may file nomination in the prescribed Form SH-13 and for cancellation / variation in nomination in the prescribed Form SH-14 with the Company's RTA. In respect of shares held in demat form, the nomination form may be filed with the respective Depository Participant.
- 17. SEBI has mandated the submission of Permanent Account Number (PAN) by every participant in securities market. Members holding shares in electronic form are, therefore, requested to submit the PAN to their Depository Participant with whom they are maintaining their demat accounts and members holding shares in physical form to the Company / RTA.
- 18. With a view to conserve natural resources, we request Members to update and register their email addresses with their Depository Participants (DPs) or with the Company, as the case may be, to enable the Company to send communications including Annual Report, Notices, Circulars, etc. electronically. Members holding shares in Physical mode may register their email id by providing necessary details like Folio No., Name of Member(s) and self-attested scanned copy of PAN card or Aadhar Card by email to cosec@royalorchidhotels.com.
- 19. Since the AGM will be held through VC / OAVM in accordance with the MCA Circulars, the route map, proxy form and attendance slip are not attached to the Notice.



20. Voting through electronic means

(The Details of E-voting instructions are also available in the website of the Company i.e. https://www.royalorchidhotels.com/)

- I. Pursuant to the provisions of Section 108 of the Companies Act, 2013 read with Rule 20 of the Companies (Management and Administration) Rules, 2014 (as amended) and Regulation 44 of SEBI (Listing Obligations & Disclosure Requirements) Regulations 2015 (as amended), and MCA Circulars, the Company is providing facility of remote e-voting to its Members in respect of the business to be transacted at the AGM. For this purpose, the Company has entered into an agreement with Central Depository Services (India) Limited (CDSL) for facilitating voting through electronic means, as the authorized e-Voting agency. The facility of casting votes by a member using remote e-voting as well as the e-voting system on the date of the AGM will be provided by CDSL.
- 2. The Members can join the AGM in the VC/OAVM mode 30 minutes before and 15 minutes after the scheduled time of the commencement of the Meeting by following the procedure mentioned in the Notice. The facility of participation at the AGM through VC/OAVM will be made available to at-least 1000 members on first come first served basis. This will not include large Shareholders (Shareholders holding 2% or more shareholding), Promoters, Institutional Investors, Directors, Key Managerial Personnel, the Chairpersons of the Audit Committee, Nomination and Remuneration Committee and Stakeholders Relationship Committee, Auditors etc. who are allowed to attend the AGM without restriction on account of first come first served basis.
- 3. The attendance of the Members attending the AGM through VC/OAVM will be counted for the purpose of ascertaining the quorum under Section 103 of the Companies Act, 2013.
- 4. Pursuant to MCA Circulars, the facility to appoint proxy to attend and cast vote for the members is not available for this AGM. However, in pursuance of Section 112 and Section 113 of the Companies Act, 2013, representatives of the members such as the President of India or the Governor of a State or body corporate can attend the AGM through VC/OAVM and cast their votes through e-voting.
- 5. In line with the Ministry of Corporate Affairs (MCA) Circulars, the Notice calling the AGM has been uploaded on the website of the Company at https://www.royalorchidhotels.com/ The Notice can also be accessed from the websites of the Stock Exchanges i.e. BSE Limited and National Stock Exchange of India Limited at www.bseindia.com and www.nseindia.com respectively. The AGM Notice is also disseminated on the website of CDSL (agency for providing the Remote e-Voting facility and e-voting system during the AGM) i.e. (www.evotingindia.com.)
- 6. The AGM has been convened through VC/OAVM in compliance with applicable provisions of the Companies Act, 2013 read with applicable MCA Circulars.

THE INTRUCTIONS OF SHAREHOLDERS FOR E-VOTING AND JOINING VIRTUAL MEETINGS ARE AS UNDER:

- (i) The voting period begins on 22nd September, 2023 at 09:00 A.M. and ends on 24th September, 2023 at 05:00 P.M. During this period Shareholders of the Company, holding shares either in physical form or in dematerialized form, as on the cut-off date (record date) of 15th September, 2023 may cast their vote electronically. The e-voting module shall be disabled by CDSL for voting thereafter.
- (ii) Shareholders who have already voted prior to the meeting date would not be entitled to vote at the meeting venue.
- (iii) Pursuant to SEBI Circular No. SEBI/HO/CFD/CMD/CIR/P/2020/242 dated 09.12.2020, under Regulation 44 of Securities and Exchange Board of India (Listing Obligations and Disclosure Requirements) Regulations, 2015, listed entities are required to provide remote e-voting facility to its shareholders, in respect of all shareholders' resolutions. However, it has been observed that the participation by the public non-institutional shareholders/retail shareholders is at a negligible level.

Currently, there are multiple e-voting service providers (ESPs) providing e-voting facility to listed entities in India. This necessitates registration on various ESPs and maintenance of multiple user IDs and passwords by the shareholders.

In order to increase the efficiency of the voting process, pursuant to a public consultation, it has been decided to enable e-voting to all the demat account holders, by way of a single login credential, through their demat accounts/ websites of Depositories/ Depository Participants. Demat account holders would be able to cast their vote without having to register again with the ESPs, thereby, not only facilitating seamless authentication but also enhancing ease and convenience of participating in e-voting process.



(iv) In terms of SEBI circular no. SEBI/HO/CFD/CMD/CIR/P/2020/242 dated December 9, 2020 on e-Voting facility provided by Listed Companies, Individual shareholders holding securities in demat mode are allowed to vote through their demat account maintained with Depositories and Depository Participants. Shareholders are advised to update their mobile number and email Id in their demat accounts in order to access e-Voting facility.

Pursuant to aforesaid SEBI Circular, Login method for e-Voting and joining virtual meetings for Individual shareholders holding securities in Demat mode CDSL/NSDL is given below:

Type of shareholders Login Method	
Individual Shareholders holding securities in Demat mode with CDSL	Users who have opted for CDSL Easi / Easiest facility, can login through their existing user id and password. Option will be made available to reach e-Voting page without any further authentication. The URL for users to login to Easi / Easiest are https://web.cdslindia.com/myeasi/home/login or visit https://www.cdslindia.com and click on Login icon and select New System Myeasi.
	 After successful login the Easi / Easiest user will be able to see the e-Voting option for eligible companies where the evoting is in progress as per the information provided by company. On clicking the evoting option, the user will be able to see e-Voting page of the e-Voting service provider for casting your vote during the remote e-Voting period or joining virtual meeting & voting during the meeting. Additionally, there is also links provided to access the system of all e-Voting Service Providers i.e. CDSL/NSDL/KARVY/LINKINTIME, so that the user can visit the e-Voting service providers' website directly.
	 If the user is not registered for Easi/Easiest, option to register is available at https://web.cdslindia.com/myeasi/Registration/EasiRegistration
	 Alternatively, the user can directly access e-Voting page by providing Demat Account Number and PAN No. from a e-Voting link available on www.cdslindia.com home page or click on https://evoting.cdslindia.com/Evoting/EvotingLogin The system will authenticate the user by sending OTP on registered Mobile & Email as recorded in the Demat Account. After successful authentication, user will be able to see the e-Voting option where the evoting is in progress and also able to directly access the system of all e-Voting Service Providers.
Individual Shareholders holding securities in demat mode with NSDL	• If you are already registered for NSDL IDeAS facility, please visit the e-Services website of NSDL. Open web browser by typing the following URL: https://eservices.nsdl.com either on a Personal Computer or on a mobile. Once the home page of e-Services is launched, click on the "Beneficial Owner" icon under "Login" which is available under 'IDeAS' section. A new screen will open. You will have to enter your User ID and Password. After successful authentication, you will be able to see e-Voting services. Click on "Access to e-Voting" under e-Voting services and you will be able to see e-Voting page. Click on company name or e-Voting service provider name and you will be re-directed to e-Voting service provider website for casting your vote during the remote e-Voting period or joining virtual meeting & voting during the meeting.
	 If the user is not registered for IDeAS e-Services, option to register is available at https://eservices.nsdl.com. Select "Register Online for IDeAS "Portal or click at https://eservices.nsdl.com/SecureWeb/IdeasDirectReg.jsp
	• Visit the e-Voting website of NSDL. Open web browser by typing the following URL: https://www.evoting.nsdl.com/ either on a Personal Computer or on a mobile. Once the home page of e-Voting system is launched, click on the icon "Login" which is available under 'Shareholder/Member' section. A new screen will open. You will have to enter your User ID (i.e. your sixteen digit demat account number held with NSDL), Password/OTP and a Verification Code as shown on the screen. After successful authentication, you will be redirected to NSDL Depository site wherein you can see e-Voting page. Click on company name or e-Voting service provider name and you will be redirected to e-Voting service provider website for casting your vote during the remote e-Voting period or joining virtual meeting & voting during the meeting.
Individual Shareholders (holding securities in demat mode) login through their Depository Participants	You can also login using the login credentials of your demat account through your Depository Participant registered with NSDL/CDSL for e-Voting facility. After Successful login, you will be able to see e-Voting option. Once you click on e-Voting option, you will be redirected to NSDL/CDSL Depository site after successful authentication, wherein you can see e-Voting feature. Click on company name or e-Voting service provider name and you will be redirected to e-Voting service provider website for casting your vote during the remote e-Voting period or joining virtual meeting & voting during the meeting.

Important note: Members who are unable to retrieve User ID/ Password are advised to use Forget User ID and Forget Password option available at abovementioned website.



Helpdesk for Individual Shareholders holding securities in demat mode for any technical issues related to login through Depository i.e. CDSL and NSDL:

Login type	Helpdesk details
Individual Shareholders holding securities in Demat mode with CDSL	Members facing any technical issue in login can contact CDSL helpdesk by sending a request at helpdesk.evoting@cdslindia.com or contact at 022-23058738 and 22-23058542-43.
Individual Shareholders holding securities in Demat mode with NSDL	Members facing any technical issue in login can contact NSDL helpdesk by sending a request at evoting@nsdl.co.in or call at toll free no.: 1800 1020 990 and 1800 22 44 30

- (v) Login method for e-Voting and joining virtual meetings for Physical shareholders and shareholders other than individual holding in Demat form.
 - 1. The shareholders should log on to the e-voting website www.evotingindia.com.
 - 2. Click on "Shareholders" module.
 - 3. Now enter your User ID:
 - i. For CDSL: 16 digits beneficiary ID,
 - ii. For NSDL: 8 Character DP ID followed by 8 Digits Client ID,
 - iii. Shareholders holding shares in Physical Form should enter Folio Number registered with the Company.
 - 4. Next enter the Image Verification as displayed and Click on Login.
 - 5. If you are holding shares in demat form and had logged on to www.evotingindia.com and voted on an earlier e-voting of any company, then your existing password is to be used.
 - 6. If you are a first-time user follow the steps given below:

	For Physical shareholders and other than individual shareholders holding shares in Demat.	
PAN	Enter your 10 digit alpha-numeric *PAN issued by Income Tax Department (Applicable for both demat shareholders as well as physical shareholders)	
	 Shareholders who have not updated their PAN with the Company/Depository Participant are requested to use the sequence number sent by Company/RTA or contact Company/RTA. 	
Dividend Bank	Enter the Dividend Bank Details or Date of Birth (in dd/mm/yyyy format) as recorded in your demat	
Details OR Date	ate account or in the company records in order to login.	
of Birth (DOB)	 If both the details are not recorded with the depository or company, please enter the member id / folio number in the Dividend Bank details field. 	

- (vi) After entering these details appropriately, click on "SUBMIT" tab.
- (vii) Shareholders holding shares in physical form will then directly reach the Company selection screen. However, shareholders holding shares in demat form will now reach 'Password Creation' menu wherein they are required to mandatorily enter their login password in the new password field. Kindly note that this password is to be also used by the demat holders for voting for resolutions of any other company on which they are eligible to vote, provided that company opts for e-voting through CDSL platform. It is strongly recommended not to share your password with any other person and take utmost care to keep your password confidential.
- (viii) For shareholders holding shares in physical form, the details can be used only for e-voting on the resolutions contained in this Notice.
- (ix) Click on the EVSN for the relevant Royal Orchid Hotels Limited on which you choose to vote.
- (x) On the voting page, you will see "RESOLUTION DESCRIPTION" and against the same the option "YES/NO" for voting. Select the option YES or NO as desired. The option YES implies that you assent to the Resolution and option NO implies that you dissent to the Resolution.
- (xi) Click on the "RESOLUTIONS FILE LINK" if you wish to view the entire Resolution details.
- (xii) After selecting the resolution, you have decided to vote on, click on "SUBMIT". A confirmation box will be displayed. If you wish to confirm your vote, click on "OK", else to change your vote, click on "CANCEL" and accordingly modify your vote.
- (xiii) Once you "CONFIRM" your vote on the resolution, you will not be allowed to modify your vote.
- (xiv) You can also take a print of the votes cast by clicking on "Click here to print" option on the Voting page.



- (xv) If a demat account holder has forgotten the login password then Enter the User ID and the image verification code and click on Forgot Password & enter the details as prompted by the system.
- (xvi) Additional Facility for Non Individual Shareholders and Custodians -For Remote Voting only.
 - Non-Individual shareholders (i.e. other than Individuals, HUF, NRI etc.) and Custodians are required to log on to www.evotingindia.com and register themselves in the "Corporates" module.
 - A scanned copy of the Registration Form bearing the stamp and sign of the entity should be emailed to helpdesk.evoting@cdslindia.com.
 - After receiving the login details a Compliance User should be created using the admin login and password. The Compliance User would be able to link the account(s) for which they wish to vote on.
 - The list of accounts linked in the login should be mailed to helpdesk.evoting@cdslindia.com and on approval of the accounts they would be able to cast their vote.
 - A scanned copy of the Board Resolution and Power of Attorney (POA) which they have issued in favour of the Custodian, if any, should be uploaded in PDF format in the system for the scrutinizer to verify the same.
 - Alternatively Non Individual shareholders are required to send the relevant Board Resolution/ Authority letter etc. together with attested specimen signature of the duly authorized signatory who are authorized to vote, to the Scrutinizer at the email address viz; speciments and to the Company at the email address viz; cosec@royalorchidhotels.com, if they have voted from individual tab & not uploaded same in the CDSL evoting system for the scrutinizer to verify the same.

INSTRUCTIONS FOR SHAREHOLDERS ATTENDING THE AGM/EGM THROUGH VC/OAVM & E-VOTING DURING MEETING ARE AS UNDER:

- The procedure for attending meeting & e-Voting on the day of the AGM/ EGM is same as the instructions mentioned above for e-voting.
- 2. The link for VC/OAVM to attend meeting will be available where the EVSN of Company will be displayed after successful login as per the instructions mentioned above for e-voting.
- 3. Shareholders who have voted through Remote e-Voting will be eligible to attend the meeting. However, they will not be eligible to vote at the AGM/EGM.
- 4. Shareholders are encouraged to join the Meeting through Laptops / IPads for better experience.
- 5. Further shareholders will be required to allow Camera and use Internet with a good speed to avoid any disturbance during the meeting.
- 6. Please note that Participants Connecting from Mobile Devices or Tablets or through Laptop connecting via Mobile Hotspot may experience Audio/Video loss due to Fluctuation in their respective network. It is therefore recommended to use Stable Wi-Fi or LAN Connection to mitigate any kind of aforesaid glitches.
- 7. Shareholders who would like to express their views/ask questions during the meeting may register themselves as a speaker by sending their request in advance at least 5 days prior to meeting mentioning their name, demat account number/folio number, email id, mobile number at cosec@royalorchidhotels.com. The shareholders who do not wish to speak during the AGM but have queries may send their queries in advance 5 days prior to meeting mentioning their name, demat account number/folio number, email id, mobile number at cosec@royalorchidhotels.com. These queries will be replied to by the company suitably by email.
- **8.** Those shareholders who have registered themselves as a speaker will only be allowed to express their views/ask questions during the meeting.
- 9. Only those shareholders, who are present in the AGM/EGM through VC/OAVM facility and have not casted their vote on the Resolutions through remote e-Voting and are otherwise not barred from doing so, shall be eligible to vote through e-Voting system available during the EGM/AGM.
- 10. If any Votes are cast by the shareholders through the e-voting available during the EGM/AGM and if the same shareholders have not participated in the meeting through VC/OAVM facility, then the votes cast by such shareholders shall be considered invalid as the facility of e-voting during the meeting is available only to the shareholders attending the meeting.

PROCESS FOR THOSE SHAREHOLDERS WHOSE EMAIL/MOBILE NO. ARE NOT REGISTERED WITH THE COMPANY/DEPOSITORIES:

- For Physical shareholders- please provide necessary details like Folio No., Name of shareholder, scanned copy of the share certificate (front and back), PAN (self-attested scanned copy of PAN card), AADHAR (self-attested scanned copy of Aadhar Card) by email to Company/RTA email id.
- 2. For Demat shareholders Please update your email id & mobile no. with your respective Depository Participant (DP)



3. For Individual Demat shareholders - Please update your email id & mobile no. with your respective Depository Participant (DP) which is mandatory while e-Voting & joining virtual meetings through Depository.

If you have any queries or issues regarding attending AGM & e-Voting from the CDSL e-Voting System, you can write an email to helpdesk.evoting@cdslindia.com or contact at 022- 23058738 and 022-23058542/43.

All grievances connected with the facility for voting by electronic means may be addressed to Mr.Rakesh Dalvi & Mr. Nitin Kunder, (CDSL) Central Depository Services (India) Limited, A Wing, 25th Floor, Marathon Futurex, Mafatlal Mill Compounds, N M Joshi Marg, Lower Parel (East), Mumbai - 400013 or send an email to helpdesk.evoting@cdslindia.com or call on 022-23058542/43.

- A person, whose name is recorded in the register of members or in the register of beneficial owners maintained by the depositories as on the cut-off date only shall be entitled to avail the facility of remote e-voting as well as voting at the AGM through ballot paper.
- Mr. G Shanker Prasad, Practicing Company Secretary (Membership No. 6357) has been appointed for as the Scrutinizer
 for providing facility to the members of the Company to scrutinize the voting and remote e-voting process in a fair
 and transparent manner.
- The Chairman shall, at the AGM, at the end of discussion on the resolutions on which voting is to be held, allow voting with the assistance of scrutinizer, by use of "Ballot Paper" for all those members who are present at the AGM but have not cast their votes by availing the remote e-voting facility.
- The Scrutinizer shall after the conclusion of voting at the general meeting, will first count the votes cast at the meeting and thereafter unblock the votes cast through remote e-voting in the presence of at least two witnesses not in the employment of the Company and shall make, not later than three days of the conclusion of the AGM, a consolidated scrutinizer's report of the total votes cast in favour or against, if any, to the Chairman or a person authorized by him in writing, who shall countersign the same and declare the result of the voting forthwith.
- The Results declared along with the report of the Scrutinizer shall be placed on the website of the Company www.royalorchidhotels.com and on the website of CDSL immediately after the declaration of result by the Chairman or a person authorized by him in writing. The results shall also be immediately forwarded to the National Stock Exchange of India and BSE Limited, Mumbai.
- GREEN INTIATIVE: As a responsible corporate citizen, the Company welcomes and supports the 'Green Initiative' initiated by the Ministry of Corporate Affairs, Government of India (MCA), by its recent circulars, enabling electronic delivery of documents including the annual reports, notices, circulars to shareholders at their e-mail address previously registered with the depository participants (DPs)/company/registrars and share transfer agents. Shareholders who have not registered their e-mail addresses so far are requested to register their e-mail addresses to help us in the endeavour to save trees and protect the planet. Those holding shares in demat form can register their email address with their concerned DP. Those shareholders who hold shares in physical form are requested to register their e-mail addresses with our registrar, Integrated Registry Management Services Private Limited, by sending a duly filed "registration / updation of shareholder information form" available on. www.royalorchidhotels.com, duly signed by the first /sole holder quoting details of folio no.
- As per regulation 40 of SEBI Listing Regulations, as amended, securities of listed companies can be transferred only in
 dematerialized form with effect from April 1, 2019, except for transmission or transposition of securities. In view of
 this and to eliminate all risks associated with the physical shares members holding shares in physical form are
 requested to consider converting their holdings into dematerialized form. Members can contact Company or
 Company's Registrar and Transfer Agents for any support in this regard.
- All queries relating to Share Transfer and allied subjects should be addressed to: Integrated Registry Management Services Private Limited, No. 30, Ramana Residency, 4th Cross, Sampige Road, Malleshwaram, Bangalore-560003
- Pursuant to the provisions of Section 124 of the Act, Investor Education and Protection Fund Authority (Accounting, Audit, Transfer and Refund) Rules, 2016 read with the relevant circulars and amendments thereto ('IEPF Rules'), the amount of dividend remaining unpaid or unclaimed for a period of seven years from the due date is required to be transferred to the Investor Education and Protection Fund (IEPF), constituted by the Central Government. The shares in respect of such unclaimed dividend are also liable to be transferred to the Demat Account of the IEPF Authority. In view of this, Members are requested to claim their dividends from the Company, within the stipulated timeline. The details of the unpaid dividend are available at the website of the Company at the following link: http://www.royalorchidhotels.com/investors.
- The Company has sent notice to all the Members whose Dividends are lying unclaimed against their name for seven consecutive years or more. Members are requested to immediately claim the unclaimed dividend amount due. In case the dividends are not claimed by the Members, necessary action will be initiated by the Company to transfer such shares to IEPF in the prescribed manner.
- The Members, whose unclaimed dividends/shares have been transferred to IEPF, may claim the same by making an application to the IEPF Authority in Form No. IEPF-5 available on www.iepf.gov.in. Members can file only one consolidated claim in a financial year as per the IEPF Rules. For details, please refer to Corporate Governance Report which is a part of this Annual Report.

In accordance with the provisions of Regulation 39(4) and Schedule VI of the SEBI (Listing Obligations & Disclosure Regulations) Requirements, 2015, the Company maintains a demat account namely 'Unclaimed Suspense Shares Demat Account' whose details are available at the website of the Company i.e. https://www.royalorchidhotels.com/investors.



EXPLANATORY STATEMENT PURSUANT TO SECTION 102 OF THE COMPANIES ACT, 2013

ITEM NO 4:

The members are informed that the Memorandum of Understanding dated August 21, 2021 which was entered with Vascon Engineers Limited ("VEL"), Shri R. Vasudevan HUF (Promoter of VEL) and Conamore Resorts Private Limited (Related Party of Promoter of VEL) hereinafter referred to as "Vascon group" to acquire 100% stake in the subsidiary company i.e. Cosmos Premises Pvt Ltd from its current 50% stake in lieu of disposing its entire stake in wholly owned subsidiary company i.e. Rivershore Developers Pvt Ltd ("RSDPL") along with settling of the liabilities of RSDPL.

Pursuant to the aforesaid MOU from the total proceeds of Rs. 52.50 cr. received from sale of RSDPL, all the liabilities of RSDPL shall be paid and the balance amount shall be the share price. Since for the purchase of the remaining stake of Cosmos Premises Pvt Ltd the aforesaid amount of Rs. 52.50 crores would be required to be re-paid to Vascon Group, there will be shortfall for the same. Hence it was proposed that ROHL would re-borrow / borrow the amount of Rs. 10.06 Crores from Baljees Hotels and Real Estates Private Limited ("BHPL") which BHPL would receive from RSDPL.

Further, Company had taken approval of shareholder to re-borrow / borrow a loan of Rs. 10.06 Crores from Baljees Hotels and Real Estates Private Limited via Postal Ballot dated 26th of August, 2021.

The Loan was taken on the following basic terms as give below:

Tenure: 2 years

The tenure of the Agreement was from November 26, 2021 to November 25, 2023.

The rate of Interest for the Loan of Rs. 10.06 Crores will be 18% p.a. (the same interest rate is being charged by the BHPL to RSDPL)

The Audit Committee in its meeting held on August 07, 2023 approved the extension of tenure of Loan of Rs. 10.06 Crores taken from Baljees Hotels and Real Estates Private Limited for another period of 2 (Two) years w.e.f November 26, 2023 @ 14% interest p.a. Further BHPL has reduced the interest rate to 14% p.a. w.e.f April 01, 2023 as a as a good governance practice although they had the shareholders' approval to charge interest @ 18% p.a. for the entire tenure of loan i.e. November 26, 2021 to November 25, 2023.

Pursuant to Section 110 read with Section 180 and Regulation 23(1) of SEBI (LODR), 2015 the approval of members is required to approve the respective resolution set out in the Notice.

Related Party Disclosures for Baljees Hotels and Real Estates Private Limited are as follows:

S.	Particulars	Details
No.		
1	Name of the Related Party	Baljees Hotels and Real Estates Private Limited
2	Name of Director or Key Managerial Personnel who is related, if any	Mr. Chander K. Baljee, Mr. Sunil Sikka & Mr. Keshav Baljee
3	Nature of relationship	Promoters of Royal Orchid Hotels Limited Directors of Baljees Hotels and Real Estates Private Limited

Regulation 23 (7) of Securities and Exchange Board of India (Listing Obligations and Disclosure Requirements) Regulations, 2015 will be applicable and complied with.

The Audit Committee of the Board has Unanimously Approved the aforesaid transaction. The Board recommend the resolution set out at item no. 4 of the Notice for approval of members of the Company.

None of Directors are interested in the resolutions proposed in the notice except in Item No. 4 who's Related Party Details are mentioned above.



ANNEXURE - I:

Details of the Directors seeking appointment / re-appointment / alter in their tenure at the forthcoming Annual General Meeting of the Company (Pursuant to Para 1.2.5 of Secretarial Standard 2, and Regulation 36(3) of the SEBI (Listing Obligations and Disclosure Requirements) Regulations, 2015)

Name of the Director and DIN	Mr. Keshav Baljee	
	(DIN: 00344855)	
Date of Birth and Age	16/12/1983 (39 Years)	
Current Position	 Mr. Keshav Baljee current positions in the following Companies: Director, Royal Orchid Hotels Limited, (09/11/2020 - Present); Non-Executive Director, Ivy Aspire Consulting (2009 - Present); Managing Director, Icon Hospitality Private Limited, (01/10/2022-Present); Director, Baljees Hotels and Real Estates Private Limited, (01/05/2006 - Present); Mr. Keshav Baljee is founder of Kensington Villas, a luxury villa development company. 	
Qualification	MBA, Finance	
Experience	CEO, Smaaash Entertainment (November 2016 - July 2017) Non-Executive Director, Ivy Aspire Consulting (2009 - Present) President (Earlier, Vice President Corporate Affairs) Royal Orchid Hotels, (2007 - 2011).	
Shareholding in the Company	0	
Terms and conditions of Appointment / re-appointment	Non-Executive Director Liable to retire by rotation	

Note: Details of No of meetings attended, Directorships, Membership and Chairmanship in Committees of Other Indian public companies and sitting fees are given in Corporate Governance Report.



Looking Ahead, Looking Strong.

Annual Report 2022 - 2023

OUR BRANDS









| Residenta | Resi

Royal Orchid Hotels Limited

No.1, Golf Avenue, Adjoining KGA Golf Course, HAL Airport Road, Bangalore 560 008, India T: +91 80 40612345 | www.royalorchidhotels.com