

इरकॉन इंटरनेशनल लिमिटेड

(भारत सरकार का उपक्रम)



IRCON INTERNATIONAL LIMITED

(A Govt. of India Undertaking) An integrated Engineering and Construction Company

IRCON/SECY/STEX/124	9 th November, 2023
BSE Limited	National Stock Exchange of India Limited
Listing Dept./ Dept. of Corporate Services	Listing Department
Phiroze Jeejeebhoy Towers	Exchange Plaza, Plot no. C/I, G Block
Dalal Street	Bandra –Kurla Complex,
Mumbai – 400001	Bandra (East) Mumbai – 400051
बीएसई लिमिटेड	Bandra (East) Mumbai – 400051 नेशनल स्टॉक एक्सचेंज ऑफ इंडिया लिमिटेड
लिस्टिंग विभाग / कॉपोरेट सेवा विभाग	लिस्टिंग विभाग
पी. जे. टावर्स,	एक्सचेंज प्लाजा,
दलाल स्ट्रीट,	प्लॉट नं. सी / आई.जी. ब्लॉक,
मुंबई– 400001	बांद्रा-कुर्ला कॉम्प्लेक्स, बांद्रा (पूर्व), मुंबई-400051
Scrip code / ID: 541956 / IRCON	Scrip Code: IRCON

Ref.: Regulation 30 of SEBI (Listing Obligations and Disclosure Requirements) Regulations, 2015

Sub.: Intimation of Investor Presentation- Q2& H1FY24/ निवेशक प्रस्तुति की सूचना -Q2 और H1FY24

Dear Sir/ Madam, महोदय / महोदया,

Pursuant to Regulation 30 of the SEBI (Listing Obligations and Disclosure Requirements) Regulations, 2015, please find attached the copy of the Investor Presentation on unaudited financial results for the second quarter and half year ended on 30th September, 2023.

सेबी (सूचिबद्धता दायित्व एवं प्रकटीकरण अपेक्षाए) विनियमन, 2015 के विनियम 30 के अनुसार, कृपया 30 सितंबर, 2023 को समाप्त दूसरी तिमाही और छमाही के लिए अलेखापरीक्षित वित्तीय परिणामों पर निवेशक प्रस्तुति की प्रति संलग्न है।

कृपया उपरोक्त जानकारी को रिकॉर्ड पर लें।

धन्यवाद, भवदीया,

(रितु अरोड़ा)/ (Ritu Arora) कम्पनी सचिव एवं अनुपालन अधिकारी/ Company Secretary & Compliance Officer सदस्यता क्र./ Membership No.: FCS 5270





SAFE HARBOUR

No representation or warranty, express or implied, is made as to, and no reliance should be placed on, the fairness, accuracy, completeness or correctness of the information or opinions contained in this presentation. Such information and opinions are in all events not current after the date of this presentation.

Certain statements made in this presentation may not be based on historical information or facts and may be "forward looking statements" based on the currently held beliefs and assumptions of the management of **IRCON** ("**Company**" or "**Ircon International Ltd**."), which are expressed in good faith and in their opinion reasonable, including those relating to the Company's general business plans and strategy, its future financial condition and growth prospects and future developments in its industry and its competitive and regulatory environment.


Forward-looking statements involve known and unknown risks, uncertainties and other factors, which may cause the actual results, financial condition, performance or achievements of the Company or industry results to differ materially from the results, financial condition, performance or achievements expressed or implied by such forward-looking statements, including future changes or developments in the Company's business, its competitive environment and political, economic, legal and social conditions. Further, past performance is not necessarily indicative of future results. Given these risks, uncertainties and other factors, viewers of this presentation are cautioned not to place undue reliance on these forward-looking statements. The Company disclaims any obligation to update these forward-looking statements to reflect future events or developments.

This presentation is for general information purposes only, without regard to any specific objectives, financial situations or informational needs of any particular person. This presentation does not constitute an offer or invitation to purchase or subscribe for any securities in any jurisdiction, including the United States. No part of it should form the basis of or be relied upon in connection with any investment decision or any contract or commitment to purchase or subscribe for any securities. None of our securities may be offered or sold in the United States, without registration under the U.S. Securities Act of 1933, as amended, or pursuant to an exemption from registration there from. This presentation is confidential and may not be copied or disseminated, in whole or in part, and in any manner.

Contents

- 01 Functional Directors
- 02 Key Financial Highlights (Consolidated)
- 03 Key Financial Highlights (Standalone)
- 04 Group Financial Performance
- 05 Standalone Financial Performance
- 06 Order Book





Functional Directors

Functional Directors



Shri Brijesh Kumar Gupta

Chairman & Managing Director (Additional Charge)

- Holds BE in Civil Engineering from Jiwaji University, Gwalior and PG degree in applied mechanics from IIT, Delhi.
- Belongs to IRSE and is Additional Member (Civil Engg.), Railway Board.
- Has experience of more than 37 years in Railways especially in execution and management of Railway Projects.



Smt. Ragini Advani

Director (Finance)

- Chartered Accountant and Cost Accountant with Ranks
- Rich and varied experience of more than 25 years in Corporate Finance, valuations, merger & acquisitions, treasury etc.
- Previously worked with EIL, NTPC SAIL Power Co. Pvt. Ltd., KPMG etc.



Shri Parag Verma

Director (Works)

- Holds post graduate in engineering with more than 31 years of experience.
- Core strength in project planning, estimation and conceptualisation and structuring of projects.
- Has varied experience of establishing Subsidiaries, JVs, projects in PPP model, stations developments and business developments etc.



Shri Anand Kumar Singh

Director (Projects)

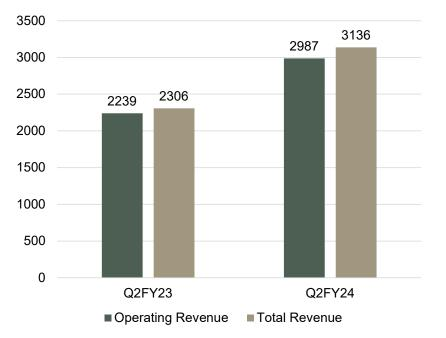
- Holds Bachelors' degree in Civil Engineering from IIT, Delhi and MBA (Finance) from MDI, Gurgaon
- Belongs to IRSE and has experience of more than 33 years in development of Railway and Highway Infrastructure
- Has varied experience in project planning, viability assessment, investment strategies, construction, project management etc.





Key Financial Highlights (Consolidated)

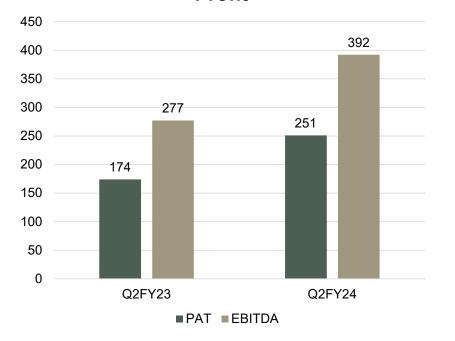
Consolidated Financial Highlights – Q2FY24 (Y-o-Y)



Revenue

- Achieved highest ever turnover in 2nd quarter in Q2FY24.
- Operating Revenue grew by 33.4% in Q2FY24.
- Total Revenue increased by 36.0% in Q2FY24.

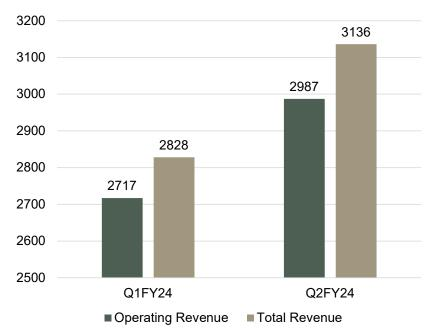
Consolidated Financial Highlights – Q2FY24 (Y-o-Y)



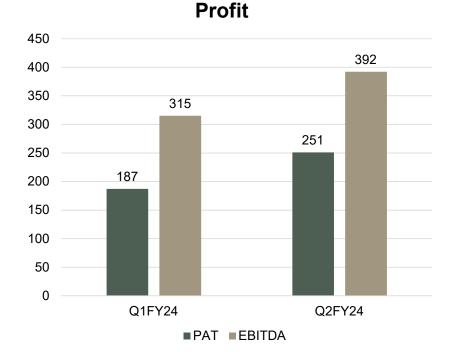
Profit

- Profit after Tax grew by 44.0% in Q2FY24.
- EBITDA increased by 41.7% in Q2FY24.
- EBITDA margin stood at 12.51% in Q2FY24.

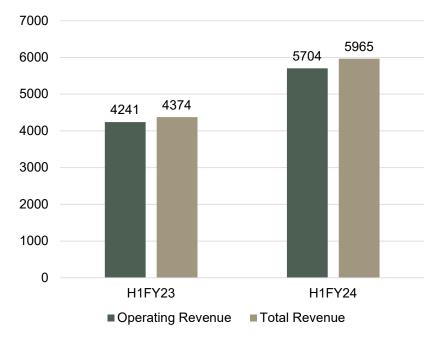
Consolidated Financial Highlights – Q2FY24 (Q-o-Q)



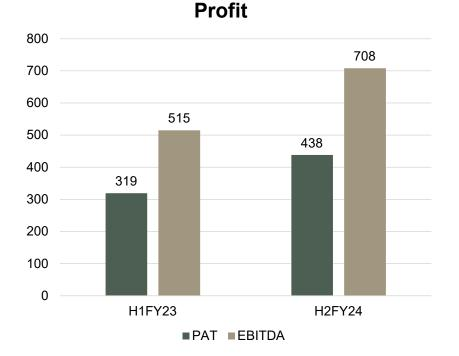
Revenue



Consolidated Financial Highlights – H1FY24



Revenue

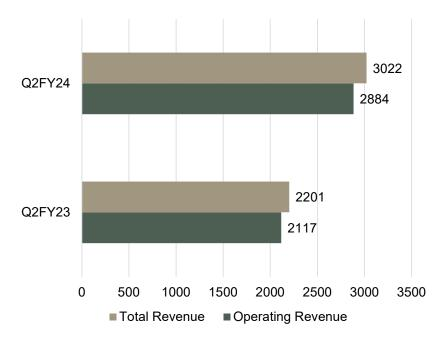






Key Financial Highlights (Standalone)

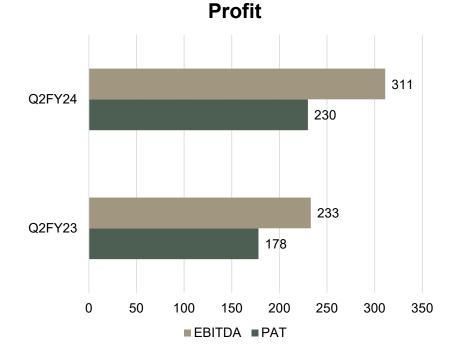
Standalone Financial Highlights – Q2FY24 (Y-o-Y)



Revenue

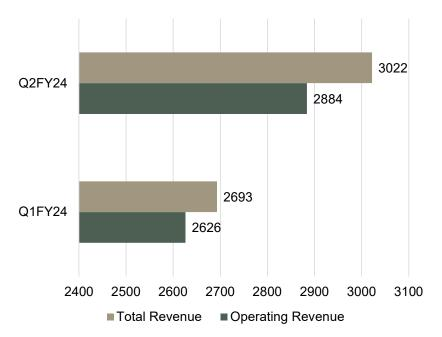
- Achieved highest ever turnover in 2nd quarter in Q2FY24.
- Operating Revenue grew by 36.2% in Q2FY24.
- Total Revenue increased by 37.3% in Q2FY24.

Standalone Financial Highlights – Q2FY24 (Y-o-Y)

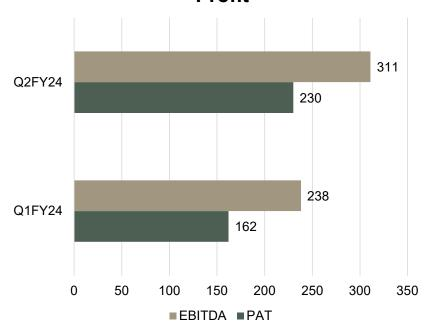


- Profit after Tax grew by 29.4% in Q2FY24.
- EBITDA increased by 33.8% in Q2FY24.
- EBITDA margin stood at 10.30% in Q2FY24.

Standalone Financial Highlights – Q2FY24 (Q-o-Q)

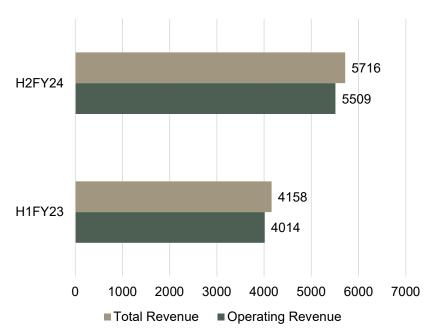


Revenue

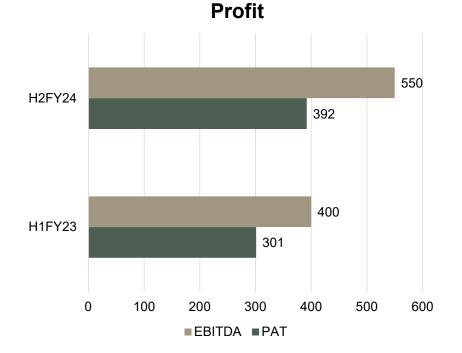


Profit

Standalone Financial Highlights – H1FY24 (Q-o-Q)



Revenue







Group Financial Performance

Income Statement (Consolidated – Q2FY24)

Particulars (INR Crore)	Q2-FY24	Q1-FY24	Q-o-Q (%)	Q2-FY23	Y-o-Y (%)
Operating Revenue	2986.83	2717.15	9.93%	2238.85	33.41%
Total Expenses (Excl. Depreciation & Finance Cost)	2771.15	2508.36	10.48%	2043.29	35.62%
Core EBITDA	242.87	204.38	18.83%	209.92	15.70%
Core EBITDA Margins (%)	8.13%	7.52%	61 bps	9.38%	(125 bps)
Depreciation	27.08	19.13	41.56%	23.93	13.16%
Finance Cost	36.93	33.31	10.87%	27.14	36.07%
Other Income	149.50	111.11	34.55%	67.02	123.07%
Profit Before Tax	328.36	263.05	24.83%	225.87	45.38%
Тах	77.58	75.68	2.51%	51.69	50.09%
Profit After Tax	250.78	187.37	33.84%	174.18	43.98%
PAT Margin (%)	8.00%	6.62%	138 bps	7.55%	45 bps
Other Comprehensive Income (Net of Tax)	6.57	0.51		2.70	
Total Comprehensive Income	257.35	187.88	36.98%	176.88	45.49%
EPS (INR) (Face value Rs.2 per share)	2.67	1.99	34.17%	1.85	44.32%

Income Statement (Consolidated – Annual)

Particulars (INR Crore)	FY23	FY22	Y-o-Y (%)
Operating Revenue	10367.93	7379.67	40.5%
Total Expenses (Excl. Depreciation & Finance Cost)	9664.79	6800.11	42.1%
Core EBITDA	734.58	639.50	14.9%
Core EBITDA Margins (%)	7.09%	8.67%	(158 bps)
Depreciation	107.46	95.17	12.9%
Finance Cost	118.08	61.72	91.3%
Other Income	381.96	206.04	85.4%
Profit Before Tax	891.00	688.65	29.4%
Тах	125.77	96.38	30.5%
Profit After Tax	765.23	592.27	29.2%
PAT Margin (%)	7.12%	7.81%	(69 bps)
Other Comprehensive Income (Net of Tax)	11.06	4.04	173.8%
Total Comprehensive Income	776.29	596.31	30.2%
EPS (INR)* (Face value Rs.2 per share)	8.14	6.30	29.2%

Note: IRCON had issued Bonus issues in the ratio of 1:1 in May 2021.





Standalone Financial Performance

Income Statement (Standalone – Q2FY24)

Particulars (INR Crore)	Q2-FY24	Q1-FY24	Q-o-Q (%)	Q2-FY23	Y-o-Y (%)
Operating Revenue	2883.64	2625.64	9.83%	2117.21	36.20%
Total Expenses (Excl. Depreciation & Finance Cost)	2711.10	2454.87	10.44%	1968.00	37.76%
Core EBITDA	172.54	170.77	1.04%	149.21	15.64%
Core EBITDA Margins (%)	5.98%	6.50%	(52 bps)	7.05%	(107 bps)
Depreciation	9.16	8.66	5.77%	6.78	35.10%
Finance Cost	2.93	2.08	40.87%	0.24	1120.83%
Other Income	138.65	67.57	105.19%	83.37	66.31%
Profit Before Tax	299.10	227.60	31.41%	225.56	32.60%
Тах	68.66	65.94	4.12%	47.46	44.67%
Profit After Tax	230.44	161.66	42.55%	178.10	29.39%
PAT Margin (%)	7.62%	6.00%	162 bps	8.09%	(47 bps)
Other Comprehensive Income (Net of Tax)	6.57	0.51		2.74	139.78%
Total Comprehensive Income	237.01	162.17	46.15%	180.84	31.06%
EPS (INR) (Face value Rs.2 per share)	2.45	1.72	42.44%	1.89	29.63%

Income Statement (Standalone – Annual)

Particulars (INR Crore)	FY23	FY22	Y-o-Y (%)
Operating Revenue	9921.20	6910.15	43.6%
Total Expenses (Excl. Depreciation & Finance Cost)	9337.91	6540.08	42.8%
Core EBITDA	583.29	370.07	57.60
Core EBITDA Margins (%)	5.88%	5.36%	52 bps
Depreciation	37.73	27.49	37.3%
Finance Cost	2.80	3.37	(16.9%)
Other Income	340.43	270.85	25.7%
Profit Before Tax	883.19	610.06	44.8%
Тах	106.36	65.74	61.8%
Profit After Tax	776.83	544.32	42.7%
PAT Margin (%)	7.57%	7.58%	(1 bps)
Other Comprehensive Income (Net of Tax)	11.11	4.05	174.3%
Total Comprehensive Income	787.94	548.37	43.7%
EPS (INR)* (Face value Rs.2 per share)	8.26	5.79	42.7%

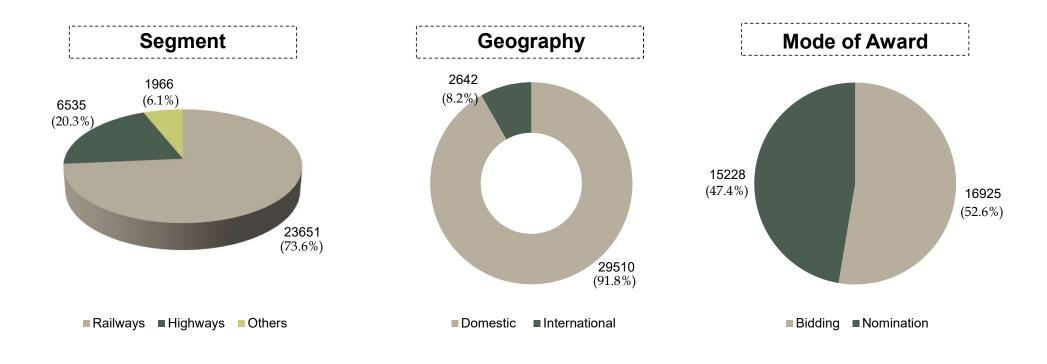
Note: IRCON had issued Bonus issues in the ratio of 1:1 in May 2021.





Order Book

Order Book (as on 30.09.2023)



- Strong Order Book of Rs.32,152 crore as on 30.09.2023
- Share of orders won on competitive bidding basis is more than 50% of the total order book.

Thank You

For Further Information:

Mr. B. Mugunthan Chief Financial Officer Ircon International Ltd. Tel: 011-26530459 <u>E-mail: mugunthan@ircon.org</u> Mr. Sachin Garg DGM/Finance/IR Ircon International Ltd. 011-26545368 sachin.garg@ircon.org

