

NITIN SPINNERS LTD.



REF: NSL/SG/2023-24 Date : 08.05.2023

BSE Ltd.

PhirozeJeejeebhoy Towers

Dalal Street

Mumbai - 400 001

Company Code - 532698

National Stock Exchange of India

Limited

Exchange Plaza,

Bandra Kurla Complex

Bandra (E),

Mumbai - 400 051.

Company ID - NITINSPIN

Sub.: Investors' Presentation (Revised) on the Financial Results for the Quarter and Year ended 31st March, 2023 in pursuant to Regulation 30 of the SEBI (Listing Obligation and Disclosure Requirements) Regulations, 2015

Dear Sir/ Madam,

Pursuant to the provisions of Regulation 30 of the SEBI (Listing Obligation and Disclosure Requirements) Regulations 2015, please find attached copy of Investors' Presentation on the Financial Results for Quarter and Year ended 31st March, 2023. The same is also available on the website of the Company www.nitinspinners.com.

This is for your information & records please.

Thanking you,
Yours faithfully,
For-Nitin Spinners Ltd.

(SudhirGarg)
Company Secretary & GM (Legal)
M.No. ACS 9684

Encl. a/a

CIN.: L17111RJ1992PLC006987

Regd. Office & Plant: 16-17 Km. Stone, Chittor Road, Hamirgarh, Bhilwara (Raj.) 311 025

Tel.: 286110 to113, Fax: 91-1482-286114 & 117

E-mail: nsl@nitinspinners.com, Website: www.nitinspinners.com













Nitin Spinners Limited

Q4 & FY23

Investor Presentation

Safe Harbour



This presentation and the accompanying slides (the "Presentation"), which have been prepared by **Nitin Spinners Limited** (the "Company"), have been prepared solely for information purposes and do not constitute any offer, recommendation or invitation to purchase or subscribe for any securities, and shall not form the basis or be relied on in connection with any contract or binding commitment what so ever. No offering of securities of the Company will be made except by means of a statutory offering document containing detailed information about the Company.

This Presentation has been prepared by the Company based on information and data which the Company considers reliable, but the Company makes no representation or warranty, express or implied, whatsoever, and no reliance shall be placed on, the truth, accuracy, completeness, fairness and reasonableness of the contents of this Presentation. This Presentation may not be all inclusive and may not contain all of the information that you may consider material. Any liability in respect of the contents of, or any omission from, this Presentation is expressly excluded.

Certain matters discussed in this Presentation may contain statements regarding the Company's market opportunity and business prospects that are individually and collectively forward-looking statements. Such forward-looking statements are not guarantees of future performance and are subject to known and unknown risks, uncertainties and assumptions that are difficult to predict. These risks and uncertainties include, but are not limited to, the performance of the Indian economy and of the economies of various international markets, the performance of the industry in India and world-wide, competition, the company's ability to successfully implement its strategy, the Company's future levels of growth and expansion, technological implementation, changes and advancements, changes in revenue, income or cash flows, the Company's market preferences and its exposure to market risks, as well as other risks. The Company's actual results, levels of activity, performance or achievements could differ materially and adversely from results expressed in or implied by this Presentation. The Company assumes no obligation to update any forward-looking information contained in this Presentation. Any forward-looking statements and projections made by third parties included in this Presentation are not adopted by the Company and the Company is not responsible for such third-party statements and projections.


Company Overview



India's Leading manufacturer of Cotton & Blended Yarn, Knitted Fabrics, Greige & Finished Woven Fabrics



Our Current Capacities





Management Commentary on Q4&FY23 Results





Commenting on the results, Mr. Dinesh Nolkha – Managing Director said

"FY23 has been challenging year for the industry. After overcoming numerous obstacles over the past several months, we are noticing an increase in the demand. We are optimistic about growth of Indian Textile Industry looking to its competitive advantage.

We continue to work by strategically enhancing capacities and focus on value added products."

Rs. In Crs	Q4FY23	Q4FY22	YoY%	Q3FY23	QoQ%	FY23	FY22	YoY%
Revenue from Operations	654.80	769.07	-15%	537.20	22%	2406.71	2692.37	-11%
EBITDA	70.96	167.45	-58%	60.13	18%	297.06	651.62	-54%
Margin	10.8%	21.8%		11 .2 %		12.3%	24.2%	
PAT	38.54	85.47	-55%	31.58	22%	164.81	326.14	-49%
Margin	5.9%	11.1%		5.9%		6.8%	12.1%	

Production and Sales Volumes - Quarterly



	Q4FY23	Q4FY22	Q3FY23
<u>Production</u>			
Yarn (MT)	17,226	17,594	15,130
Knitted Fabric	761	1,964	558
Woven & Finished Fabrics			
Griege Woven Fabric Production - (Mn Mtrs)	8.97	7.07	7.39
Finished Fabric Production (Mn Mtrs)	6.19	5.93	6.12

<u>Sales Volume</u>			
Yarn (MT)	15,298	13,439	11,730
Knitted Fabric	778	1,843	599
Woven & Finished Fabrics			
Woven Fabric Sales (Mn Mtrs)	8.28	6.75	6.86

Production and Sales Volumes – FY23



	FY23	FY22	FY21
<u>Production</u>			
Yarn (MT)	61,378	71,850	63,973
Knitted Fabric	3,521	8,057	7,375
Woven & Finished Fabrics			
Woven Fabric Production (Greige)	30.04	26.95	23.48
Finished Fabric Production(Mn Mtrs)	24.12	21.37	14.30
<u>Sales Volume</u>			
Yarn (MT)	47,149	53,709	48,180
Knitted Fabric	3,687	7,967	7,165
Woven & Finished Fabrics			
Woven Fabric Sales (Mn Mtrs)	28.25	24.80	22.80

Revenue Bifurcation



	Q4F	Y23	Q4F	Y22	Q3F	Y23	FY:	23	FY	22
<u>Products</u>	Rs. Crs		Rs. Crs		Rs. Crs		Rs. Crs		Rs. Crs	
Yarn (MT)	446.98	68.3%	543.58	70.7%	354.95	66.1%	1593.59	66.2%	1,878.43	69.8%
Knitted Fabric	23.35	3.6%	69.88	9.1%	20.3	3.8%	139.41	5.8%	292.80	10.9%
Woven Fabric	137.39	21.0%	115.63	15.0%	123.55	23.0%	515.01	21.4%	386.74	14.4%
Others	47.08	7.2%	39.98	5.2%	38.4	7.1%	158.7	6.6%	134.35	5.0%
Total	654.80		769.07		537.20		2,406.71		2,692.32	

	Q4F	Y23	Q4F	Y22	Q3F	Y23	FY2	23	FY2	22
Geogrophical Split	Rs. Crs		Rs. Crs		Rs. Crs		Rs. Crs		Rs. Crs	
Exports	408.43	62.4%	552.42	71.8%	279.08	52.0%	1,356.34	56.4%	1,953.63	72.6%
Domestic	246.27	37.6%	216.65	28.1%	258.12	48.1%	1,050.37	43.6%	738.69	27.4%
Total	654.80		769.07		537.20		2,406.71		2,692.32	

Profit and Loss Statement



Particulars (Rs. Crs)	Q4FY23	Q4FY22	YoY	Q3FY23	QoQ	FY23	FY22	YoY
Total Revenue	654.80	769.07	-15%	537.20	22%	2406.71	2692.37	-11%
EBITDA	70.98	167.45	-58%	60.13	18%	297.06	651.62	-54%
EBITDA Margin (%)	10.8%	21.8%		11.2%		12.3%	24.2%	
Depreciation	21.30	21.51		21.83		86.81	87.40	
Other Income	1.36	0.52		0.29		3.31	1.84	
Finance Cost	10.29	14.01		7.41		37.68	55.34	
Profit Before Tax & Exceptional items	40.75	132.44	-69%	31.18	31%	175.88	510.72	-66%
Exceptional items	-	-		-		-	4.54	
Profit Before Tax	40.75	132.44	-69%	31.18	31%	175.88	506.18	-65%
Tax	2.21	46.97		-0.43		11.07	180.04	
Profit After Tax	38.54	85.47	-55%	31.58	22%	164.81	326.14	-49%
PAT Margin (%)	5.9%	11.1%		5.9%		6.8%	12.1%	
EPS (As per Profit after Tax)	6.86	15.20		5.62		29.32	58.01	
Cash EPS	10.64	19.03		9.50		44.76	73.57	

Balance Sheet Statement



Assets (Rs. Crs)	Mar-23	Mar-22
Non-current assets	1,421.98	1,070.10
Property, Plant and Equipment	1010.04	1,010.63
Capital work-in-progress	340.26	80.0
Intangible Assets	1.05	1.25
Other non-current assets	70.63	58.14
Current assets	796.00	754.27
Inventories	492.04	406.29
Financial Assets		
(i) Trade receivables	222.66	240.68
(ii) Cash and cash equivalents	0.07	0.26
(iii) Bank balances other than (ii)	0.36	0.35
(iv) Other Financial Assets	1.37	2.32
Other Current Assets	79.50	104.37
TOTAL	2,217.98	1,824.37

Equity & Liabilities (Rs. Crs)	Mar-23	Mar-22
EQUITY	1028.90	875.81
Equity Share Capital	56.22	56.22
Other Equity	972.68	819.59
Non-Current Liabilities	658.90	537.25
Financial Liabilities		
(i) Borrowings	561.15	407.19
Deferred Tax Liabilities (Net)	92.71	125.12
Provisions	5.04	4.94
Current liabilities	530.18	411.31
Content habilines	330.16	411.31
Financial Liabilities	550.16	411.31
	418.59	281.36
Financial Liabilities		
Financial Liabilities (i) Borrowings	418.59	281.36
Financial Liabilities (i) Borrowings (ii) Trade Payables	418.59 52.29	281.36 82.09
Financial Liabilities (i) Borrowings (ii) Trade Payables (iii) Other Financial Liabilities	418.59 52.29 47.90	281.36 82.09 17.68
Financial Liabilities (i) Borrowings (ii) Trade Payables (iii) Other Financial Liabilities Other Current Liabilities	418.59 52.29 47.90 8.85	281.36 82.09 17.68 17.81

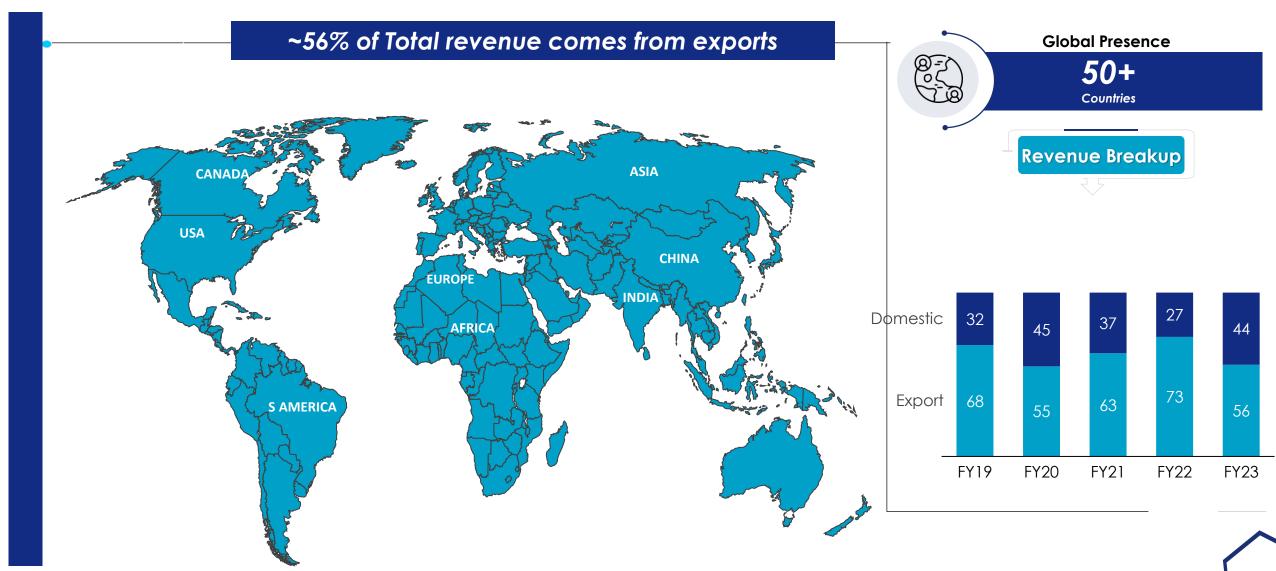
Cash Flow Statement



Particulars (Rs. Crs)	31-Mar-23	31-Mar-22
Operating profit before working capital changes	302.46	656.73
Changes in working capital	(55.52)	(123.44)
Cash generated from operations	246.94	533.29
Direct taxes paid (net of refund)	(53.17)	(101.86)
Net Cash from Operating Activities	193.77	431.43
Net Cash from Investing Activities	(433.40)	(85.90)
Net Cash from Financing Activities	239.45	(345.29)
Net Change in cash and cash equivalents	(0.19)	0.24

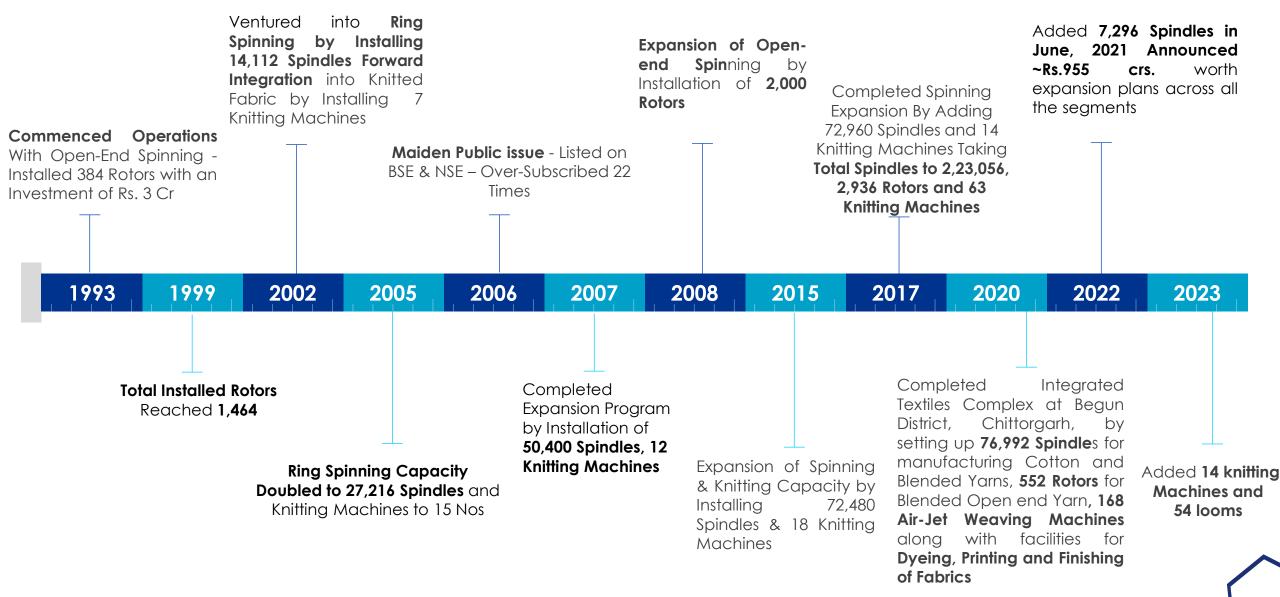
Strong Presence in Domestic & Major International Markets





Two Decades And Counting...





Our Product Categories



Wide Product Range & End-User Application



Terry Towel

















Bed Linen

Yarn

- 100% cotton and blended
- Ring spun combed and carded
- Open end yarns
- Compact yarns
- Slub yarns
- Core spun yarns
- Multifold yarns
- Yarns made from Supima Giza,
- Organic, BCI cotton etc
- Yarns made from Recycled fibres
- Count range 6 to 100s















- Single Jersey
- Open width with Elastene
- 3 t fleece
- Interlock
- Rib etc



Hotel Apparel





Protective Wear






Finished Woven Fabric

- 100% Cotton, Cotton Spandex Fabrics.
- Poly/Cotton, Poly/Cotton Spandex Fabrics.
- RFD, Bleached, Dyed, Print and Yarn Dyed Fabrics with Various Special Finishes like, Teflon, Wrinkle Free
- Water Repellant, Nano Care, Soil Release, Anti Bacteria Finish, Aero Finish, Bio Polish etc.
- Various Weaves -Twills, Gabardines, Broken Twill, Ripstop, Canvas, Mattie's, Ducks, Plain Tussor, Dobby, Cord, Ottoman, etc.
- Health & Eco Friendly Fabrics made from **BCI/Organic Cotton**

Our Fabric is widely accepted across all clothing categories





Fully equipped to add customer value

position



	Fully equipped to add customer value	 Well equipped R&D facility and pilot plants to offer wide range of samples R&D for developing value-added products has led to value creation for both global and domestic client base
	Versatile product mix & innovative offerings	 Offering complete range of products that fulfills the wide end industry needs and State of Art Fabric Designing facilities helps to develop innovative design We aim to become an Integrated Textiles manufacturer by Forward and Vertical integration
	Cost efficient operations	 Efficient Project Execution of large projects leading to savings in capital cost and faster utilization of assets Manufacturing plants located on the national highways in cotton growing belt and in proximity to major ports giving logistics and cost advantages
0	Focus on sustainable products and processes	 Increasingly offering products made from Sustainable fibres like Organic and BCI cotton, Recyled fibres Promoting use of green power
	Preferred international supplier	Distinctly differentiated brand image Extensive Distribution Network Strong International Presence with long term relationships with customers Provide superior products with competitive prices
	Strong financial position	Prudent Financial Management and strong balance sheet

Capacity Expansion across Segments





Expansion plans are progressing as per schedule

Capacity expansion at a total project cost of ~Rs. 955 crores

O		Existing			
	Spinning (TPA)	75	110		
	Knitted Fabric(TPA) in Thousand	9	11		
	Woven Fabric (Mn Mtrs)	30	40		

- Capacity expansion across all the segments Spinning, Knitting, weaving and Finishing
- Weaving and Knitting capacities already commissioned and balance is progressing as per schedule
- Strengthen company's market position and widen the product portfolio
- Increase our presence in cotton blended Yarns and fabrics

Addition of 1.55 lac equivalent spindles thereby increasing total number of equivalent spindlage from ~3.32 lac to ~4.87 lac (Spindles & Rotors) along with additional capacities of knitting and weaving

Consistent Performance



Rs. Crs	FY18	FY19	FY20	FY21	FY22	FY23	CAGR (FY18-23)
Revenue from Operations	1,145	1,243	1,438	1,624	2,692	2,406	16%
EBITDA	155	178	170	257	652	176	14%
PAT	52	64	24	69	326	165	26%
ROACE	12%	9%	6%	11%	36%	12%	-
ROAE	13%	13%	5%	12%	37%	17%	-
Net Worth	417	483	494	563	876	1,029	20%

Way Forward



Top Line Growth Strive to maintain topline growth momentum by optimizing capacity utilization and expanding capacities Continue to innovative and explore newer markets across the geographies Geographical Expansion

Value Added Products

 Look forward to enhance value-added products in our portfolio and continue to yield higher profitability

 Focus on debottlenecking our existing manufacturing facilities to increase the production base DE-BOTTLENECKING FACILITIES

Awards and Certificates



Awards





- Gold Trophy for the highest export performance in Grey fabrics- under Category II for the year 2020-21
- Silver Trophy for the second highest export performance in Cotton Yarn Counts 50s & below under Category III for the year 2019-20 and bronze trophy under category II for the year 2015-16
- Gold Trophy for the highest export performance in Grey fabrics- under Category II for the year 2020-21
- Silver Trophy for Second Highest Exports in the category of Grey Fabrics for the years 2006-07, 2007-08 and 2017-18 and Bronze Trophy for the years 2010-11, 2014-15 and 2015-16
- Conferred with Rajasthan Energy Conservation Award and won first prize in large scale spinning category for the year 2022, 2014-15 and 2015-16 and won second prize in 2017-18 and 2018-19
- State Award for "Excellence in Exports" for the years 2020-21, 2016-17, 2013-14, 2010-11 and 2007-08 by the Government of Rajasthan

Certificates

The company is having all quality certification as per International Standards



























CSR and Environment sustainability initiatives

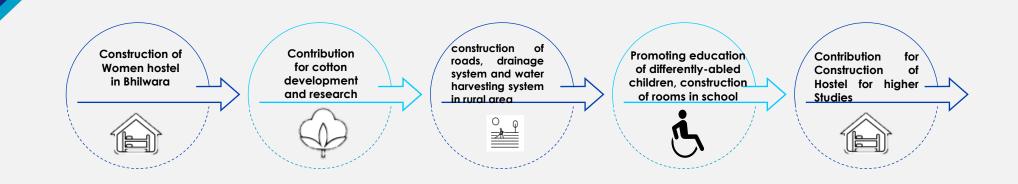


Major ESG and CSR initiatives by the company

ESG Initiatives

- Conservation of water by installing Zero liquid discharge system, Sewage water treatment plant and Rainwater Harvesting
- Use of Renewal Energy by Installation of solar Roof top plant & solar water heaters
- Conservation of Energy by installing energy efficient equipment and various energy saving measures
- Use of Sustainable cotton and fibres

CSRInitiatives







CIN: L17111RJ1992PLC006987

Mr. P Maheshwari - CFO

pmaheshwari@nitinspinners.com

www.nitinspinners.com

Investor Relations Advisors:

$SGA \underline{^{Strategic\ Growth\ Advisors}}$

CIN: U74140MH2010PTC204285
Mr. Shogun Jain / Ms. Manasi Bodas

shogun.jain@sgapl.net /
manasi.bodas.@sgapl.net
+91 7738377756 / +91 9821043510

www.sgapl.net