August 18, 2020

National Stock Exchange of India Limited Exchange Plaza, C-1, Block G Bandra Kurla Complex Bandra (E), Mumbai – 400 051 BSE Limited Phiroze Jeejeebhoy Towers Dalal Street, Mumbai – 400 001

NSE Scrip Symbol: LEMONTREE

BSE Scrip Code: 541233

Ref: Disclosure under Regulation 30 of SEBI (Listing Obligations and Disclosure Requirements) Regulations, 2015

Dear Sir

Pursuant to Regulation 30 of SEBI (Listing Obligation and Disclosures Requirements) Regulations, 2015, we would like to inform you that the management of Lemon Tree Hotels will be participating online in the Kotak India Consumer Conference organized by Kotak Institutional Equities with analysts/institutional Investors, on Thursday, 20th August, 2020.

In this regard, the Corporate Presentation is attached herewith.

The above is for your record.

Thanking You

For Lemon Tree Hotels Limited

Nikhil Sethi Group Company Secretary & GM Legal & Compliance Officer

Lemon Tree Hotels Limited

Kotak India Consumer Conference

20th August, 2020



AURIKA HOTELS & RESORTS UPSCALE		lemontree HOTELS MIDSCALE	BY LEMON TREE HOTELS ECONOMY
	OTELS SELECT H		keys Hotels Economy
		s f 💟 🞯 🖗 in	

Disclaimer

Certain statements in this communication may be 'forward looking statements' within the meaning of applicable laws and regulations. These forward-looking statements involve a number of risks, uncertainties and other factors that could cause actual results to differ materially from those suggested by the forward-looking statements. Important developments that could affect the Company's operations include changes in the industry structure, significant changes in political and economic environment in India and overseas, tax laws, import duties, litigation and labour relations.

Lemon Tree Hotels Limited (LTH) will not be in any way responsible for any action taken based on such statements and undertakes no obligation to publicly update these forward-looking statements to reflect subsequent events or circumstances.





Aurika, Udaipur



Lemon Tree Premier, Mumbai



Lemon Tree Vembanad Lake, Alleppey, Kerela

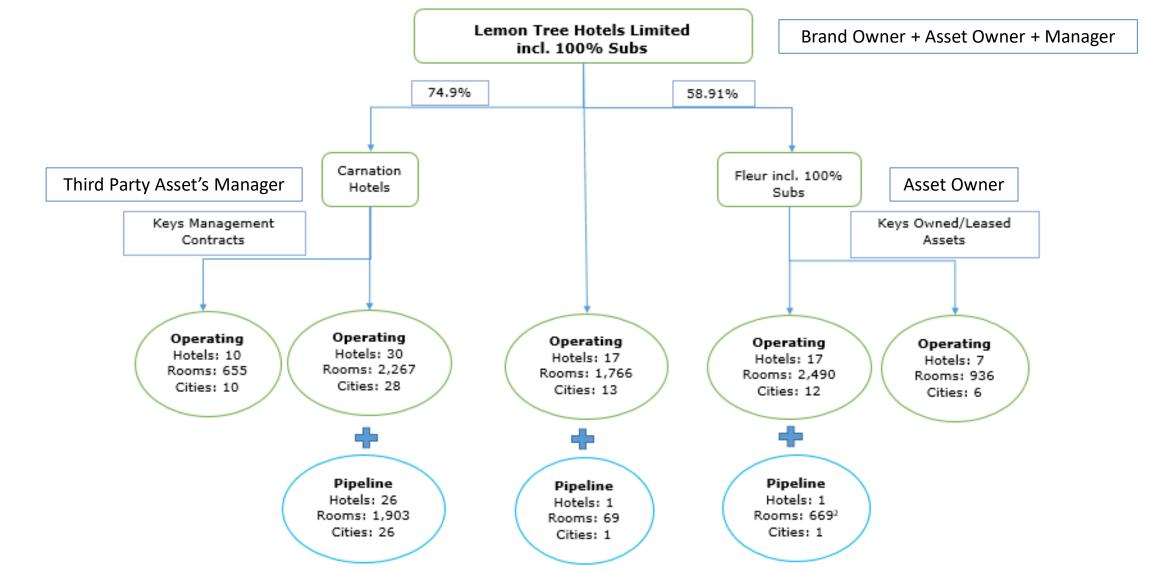
Company Overview and Growth Plans



		FY05	FY10	FY15	FY20
BRAND	Brands	1	3	3	7
	Cities	1	11	15	48
	Hotels	1	12	26	80
Ŷ	Rooms	49	1,149	3,062	8,006
	Revenue (Rs mn)	80	1,196	2,904	6,694

4

Lemon Tree Group Structure

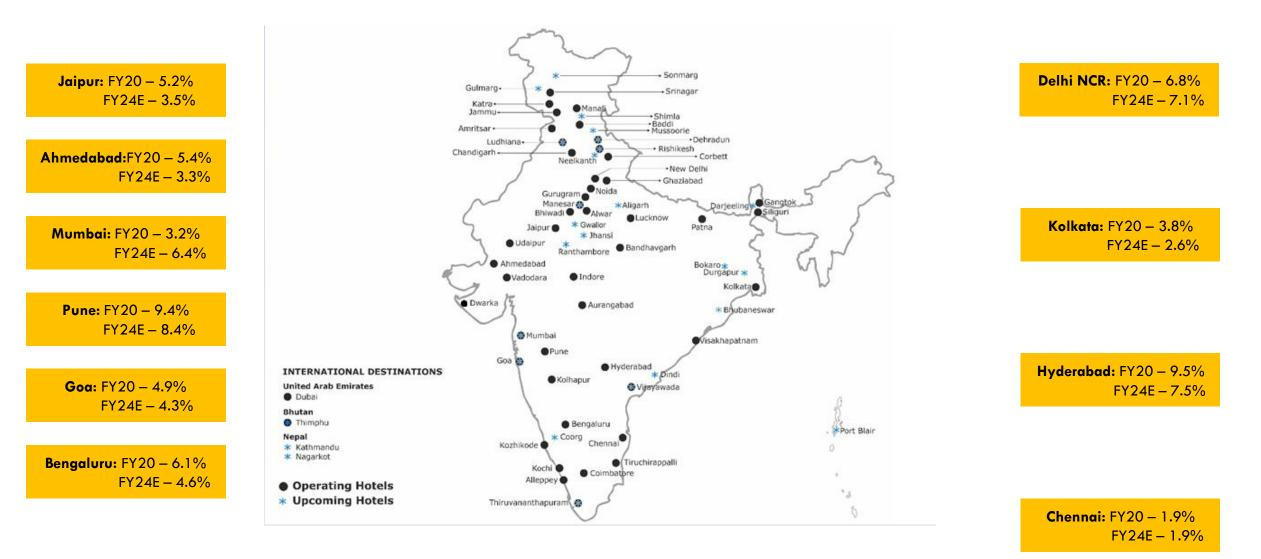


1. The Pipeline of hotels is as of 13th August 2020

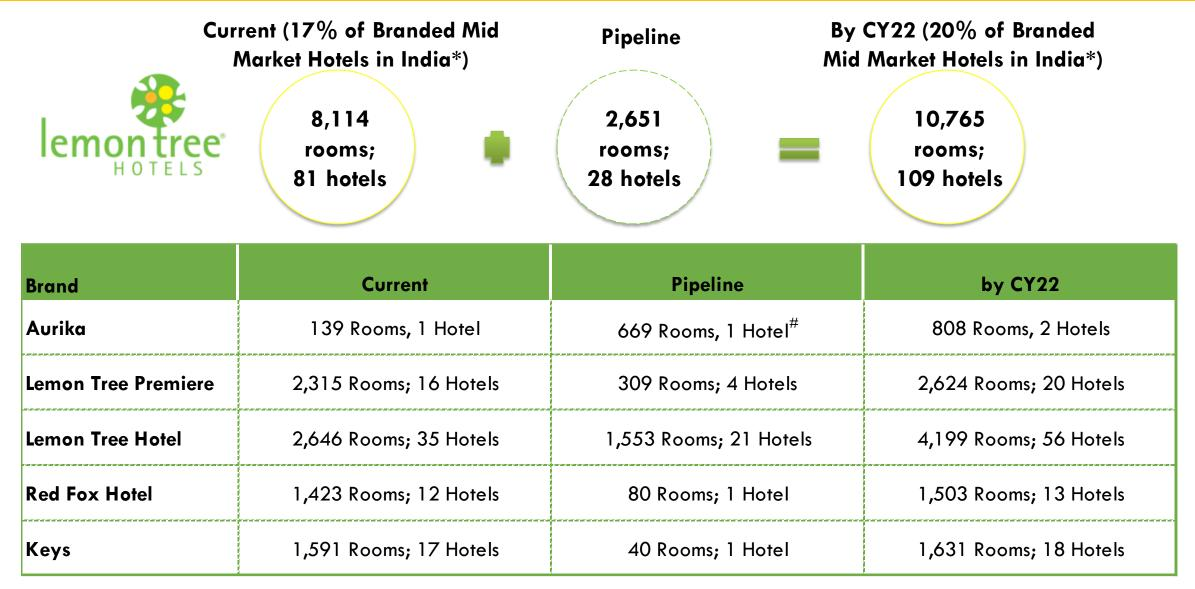
Notes :-

2. LTH is in the process of applying to convert some commercial spaces in Aurika, MIAL hotel to rooms. This will increase the hotel's inventory by 92 rooms to 669

Strategically positioned in key geographies with Lemon Tree share of total mid-priced hotel sector



Lemon Tree – Snapshot as on 13th August, 2020



*Source : Hotelivate – The Ultimate Indian Travel Hospitality Report 2019, Horwah HTL India Market Review 2018

#Aurika, Mumbai International Airport is in process of getting approval to increase the number of rooms to 669 rooms in place of the existing approval of 577 rooms.

Lemon Tree Brand Standards – Linked to Business Model

		LT Brand Standards		
	Owned (Built to suit)	Leased (Renovated)	Managed ¹ (Renovated)	Most Unbranded ² Mid-Market Hotels
Product Features	10/10	8/10	6-8/10	2-4/10
Service Features	10/10	10/10	8/10	5/10
Planned Branding	Aurika/LTP/LTH/RFH	Aurika/LTP/LTH/RFH	Aurika/LTP/LTH/RFH	Keys Prima/Select/Lite

Notes :-

1. 25% of the Market

2. 75% of the Market

Hotel Inventory by Segment and Lemon Tree Brand Positioning

Segment	Inventory	Lemon Tree Brand Positioning
Luxury and Upper Upscale	50,000	-
Upscale	28,000	Aurika
Mid Market	45,700	LTP/LTH/RFH/Keys Prima/Select/Lite
Economy	17,000	-
	250,000	LTP/LTH/RFH
Unbranded Standalone	1,750,000	Keys Prima/Select/Lite

Our Aim is to Consolidate i.e. Target the unbranded 2mn rooms and bring them into branded space



Under-development hotels	Туре	Rooms	Expected Opening date	Ownership (%)
Lemon Tree Mountain Resort, Shimla	Owned	69	TBD	100.00%
Lemon Tree Vembanad Lake Resort, Alleppey, Kerela ¹	Owned	10	TBD	100.00%
Aurika, Intl. Airport, Mumbai ²	Owned	669	End of CY22	57.98%
Total		748		

* Total estimated project cost is Rs. 9,910 million

 Total capital deployed/capital expenditure already incurred (i.e. CWIP + Security Deposit for leased assets under-development + Land Capitalised + Capital advances – Capital creditors) as on 30th June, 2020 is Rs. 3,226 million

Notes: 1) Expansion in existing hotel.

2) Aurika, Mumbai International Airport is in process of getting approval to increase the number of rooms to 669 rooms in place of the existing approval of 577 rooms.

Expansion Plans – Pipeline of Management Contracts (as of 13th August, 2020)



Management Contracts Pipeline	Rooms	Expected Opening date	Tenure (years)
Lemon Tree Hotel, Baga, Goa	44	Oct-20	15
Lemon Tree Premier, Bhubaneshwar	76	Jan-21	10
Lemon Tree Hotel, Jhansi	60	Nov-20	12
Lemon Tree Premier, Vijaywada	120	Dec-20	12
Lemon Tree Hotel, Aligarh	68	Dec-20	12
Red Fox Hotel, Neelkanth	80	Jan-21	12
Lemon Tree Hotel, BKC, Mumbai	70	Jan-21	15
Keys Prima, Dehradun	40	Feb-21	15
Lemon Tree Premier, Coorg	63	Mar-21	15
Management Rooms to be Operational in FY21	621		
Lemon Tree Resort, Mussoorie	40	May-21	15
Lemon Tree Hotels, Nagarkot, Nepal	51	Sep-21	10
Lemon Tree Hotel, Bokaro	70	Sep-21	10
Lemon Tree Hotel, Kathmandu		Sep-21	10
Lemon Tree Hotel, Trivandrum	100	Sep-21	10
Serviced Suites, Manesar	260	Sep-21	10
Lemon Tree Resort, Thimpu	38	Oct-21	10
Lemon Tree Hotel, Rishikesh	102	Oct-21	15
Lemon Tree Hotel, Ludhiana	60	Oct-21	10
_emon Tree Hotel, Gulmarg	35	Oct-21	10
Lemon Tree Hotel, Agra	62	Jan-22	10
Lemon Tree Hotel, Darjeeling		Apr-22	15
Lemon Tree Hotel, Sonamarg		Uncertain	10
_emon Tree Hotel, Ranthambore	60	Uncertain	10
_emon Tree Premier, Dindy		Uncertain	10
_emon Tree Hotel, Durgapur	80	Uncertain	10
Lemon Tree Hotel, Gwalior		Uncertain	10
Total Pipeline	1,903		

Note: The dates are under the best case scenario and as per latest update from owners based on their lines of credit



Lemon Tree Hotel, Aurangabad



Lemon Tree Hotel, Gachibowli, Hyderabad



Lemon Tree Hotel, Vadodara

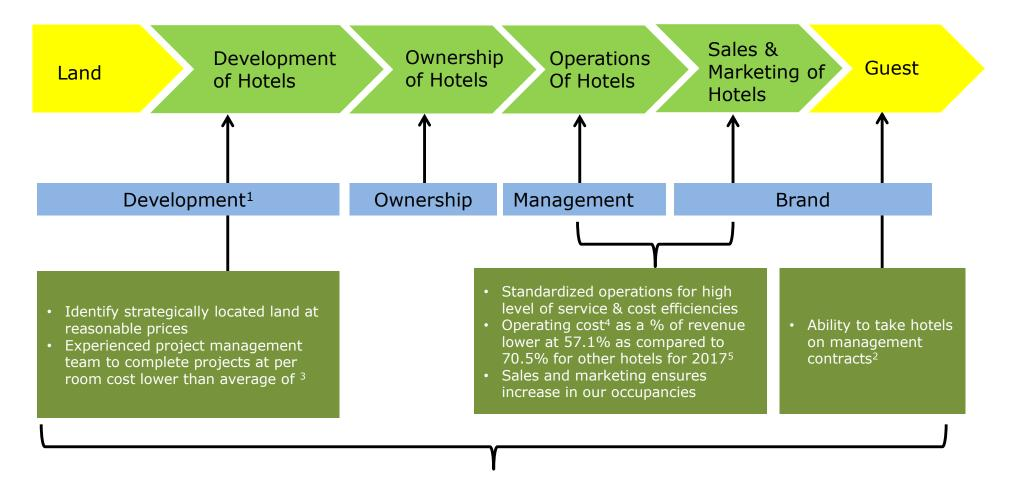
Differentiated business model of Lemon Tree (LTH)



lemontree[®]

Lemon Tree's ROCE is > 1.5x of a typical 5 star hotel in India					
	Typical 5 star	lemon tree			
Cost Per Room (Normalised)	1000	400	~40% of Five Star		
Rate (Normalised)	100	50			
Occupancy	x%	1.2x%			
Room Revenue (Normalised)	100	<u>60</u>	~60% of Five Star		
Total Revenue (Normalised)	100	<u>50</u>	Lower other income for LTH		
Cost (Normalised)	65	<u>25</u>	~40% of Five Star		
EBITDA (Normalised)	35	<u>25</u>			
RoCE	x	<u>1.7x</u>			





...Leads to cost and capital efficiency

- Note: 1. Through subsidiary Grey Fox Project Management
 - 2. Through subsidiary Carnation
 - 3. For Select Hotels for the same period, according to a survey conducted by HVS (India 2016 Hotel Development Cost Survey)
 - 4. For owned and leased hotels
 - 5. Source : FHRAI-Indian-Hotel-Survey-2016-17



Source : Industry data is sourced from Hotelivate - Trend and Opportunities Report - 2019.

^ Average Daily room rent; *Average occupancy represents the total number of room nights sold divided by the total number of room nights available at a hotel or group of hotels; #RevPAR is calculated by multiplying ADR and average occupancy, where ADR represents revenue from room rentals divided by total number of room nights sold at our owned and leased hotels (including rooms that were available for only a certain portion of a period)



Source : Industry data is sourced from FHRAI-Indian-Hotel-Survey-2017-18. Due to operational disruptions, FHRAI has not been able to publish FY19 numbers, hence showing comparison for FY18



Lemon Tree Amarante Beach, Goa



Lemon Tree Premier, Corbett

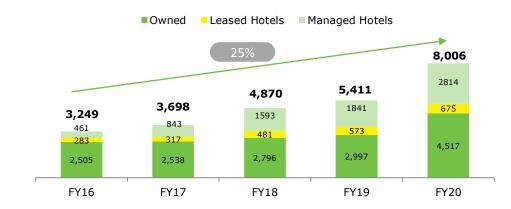


Lemon Tree Premier, Hyderabad

Strong Operating and Financial Performance

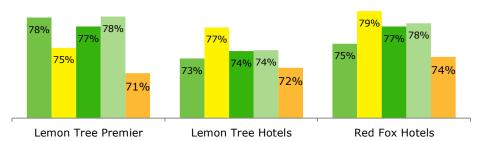


Strong operating performance



Rooms are being added...



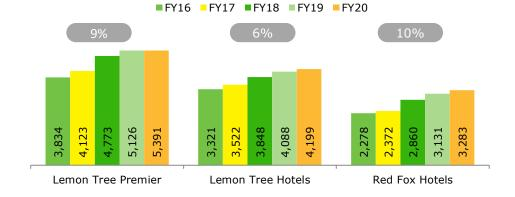


■ FY16 ■ FY17 ■ FY18 ■ FY19 ■ FY20

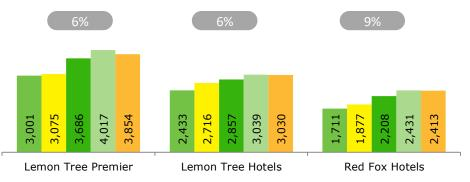
Note: Drop in occupancy levels is on account of new owned/leased supply addition by Lemon Tree in FY20 and CoVID-19

...leading to a RevPAR growth

...coupled with increasing ADR...

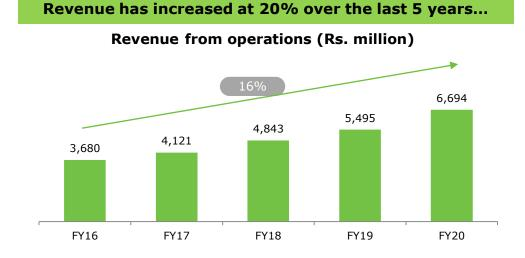


■FY16 ■FY17 ■FY18 ■FY19 ■FY20



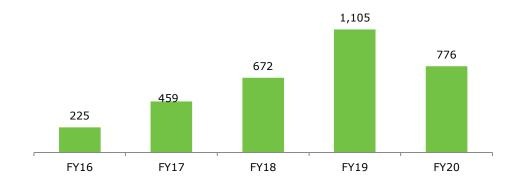
18

Strong Growth and improving margins



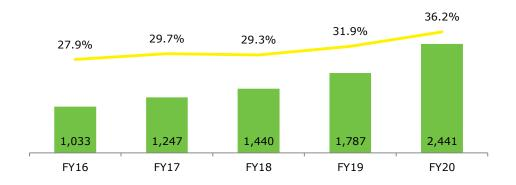
Increasing cash profit* growth

Cash Profit (PAT + Depreciation) (Rs. million)



....coupled with increasing EBITDA margins

EBITDA & EBITDA margins



Gearing low Debt/Equity



Operational Performance by Ageing – FY20 vs. FY19



Parameters	Financial year	Adult Hotels (Stable - older than 3 years)	Toddler Hotels (Stabilizing - between 1-3 years old)	Infant Hotels (New - less than 1 year old)	Under-development hotels
	FY20	24	6	11	
Hotels ¹	FY19	21	7	2	- 2
Operating Rooms	FY20	2,855	715	1,622	740
(year-end)	FY19	2,727	551	292	748
• • • • • • • • • • • • • • • • • • • •	FY20	75.2%	67.1%	56.4%	Deep demand markets
Occupancy Rate (%)	FY19	79.2%	69.9%	36.3%	(high occupancies)
Average Daily Rate	FY20	4,399	4,027	4,438	2.0x of Adult Hotels in that
(Rs.)	FY19	4,197	4,082	4,200	year*
Hotel level	FY20	6.9	5.5	2.3	
EBITDAR ² /room (Rs. Lacs)	FY19	7.2	4.9	1.1	High*
Hotel level EBITDAR ²	FY20	44%	39%	39%	· · · · · · ·
Margin (%)	FY19	44%	33%	40%	High*
Hotel level ROCE ³	FY20	12%	5%	2%	1.5x of Adult Hotels in that
(%)	FY19	13%	4%	1%	year*

Notes:

1) During the year FY20 3 hotels moved from toddler to adult category, 2 hotels moved from infant to toddler category and 11 new hotels entered into the infant category

2) Hotel level EBITDAR measures hotel-level results before lease rentals, debt service, depreciation and corporate expenses of the owned/leased hotels, and is a key measure of company's profitability

3) Hotel level RoCE is calculated as : (Hotel level EBITDAR - lease rentals)/Capital deployed for operational owned & leased hotels

* Post stabilization.



	Date of Opening	FY15	FY16	FY17	FY18	FY19	CAGR
LTP Aerocity							
Delhi	Dec-FY14	Infant	Toddler	Toddler	Adult	Adult	
Inventory		<u>145</u>	280	280	280	280	
Occupancy		84.2%	82.0%	75.7%	82.8%	85.5%	
ARR		3,114	3,612	3,876	4,405	5,626	15.9%
RevPAR		2,622	2,963	2,932	3,647	4,809	16.4%
EBITDA/Room		2.4	6.7	7.6	10.1	11.5	48.6%
EBITDA Margin		13.5%	40.8%	41.8%	47.3%	47.5%	
RFH Aerocity							
Delhi	Dec-FY14	Infant	Toddler	Toddler	Adult	Adult	
Inventory		<u>197</u>	207	207	207	207	
Occupancy		73.5%	87.4%	81.3%	86.0%	88.9%	
ARR		2,183	2,250	2,418	3,137	4,082	16.9%
RevPAR		1,604	1,966	1,966	2,697	3,629	22.6%
EBITDA/Room		2.4	3.2	3.8	6.1	7.4	32.2%
EBITDA Margin		28.6%	33.0%	37.6%	46.1%	47.3%	

	Date of Opening	FY15	FY16	FY17	FY18	FY19	CAGR
LTH Whitefield							
Bangalore	Jul-FY14	Infant	Toddler	Toddler	Adult	Adult	
Inventory		130	130	130	130	130	
Occupancy		47.5%	70.6%	79.8%	76.9%	82.7%	
ARR		2,681	2,745	3,065	3,393	3,981	10.4%
RevPAR		1,274	1,938	2,445	2,610	3,293	26.8%
EBITDA/Room		1.6	4.3	5.9	5.7	6.9	43.9%
EBITDA Margin		22.2%	41.0%	47.0%	43.9%	46.4%	
LTH Gachibowli							
Hyderabad	Nov-FY15		Infant	Toddler	Toddler	Adult	
Inventory			190	190	190	190	
Occupancy			61.6%	75.9%	73.9%	82.9%	
ARR			2,864	2,913	3,128	3,828	10.2%
RevPAR			1,764	2,212	2,311	3,175	21.6%
EBITDA/Room			4.4	6.0	6.0	7.6	1 9.8 %
EBITDA Margin			46.2%	50.2%	48.1%	50.3%	

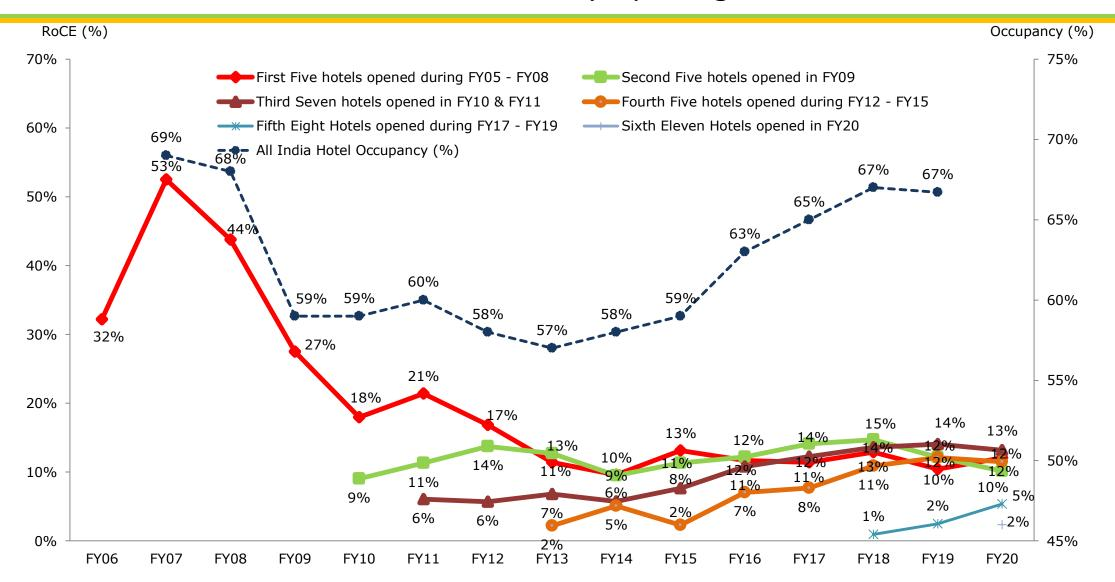
RevPAR (not ARR or Occupancy) is the Key Metric



	FY15	FY16	FY17	FY18	FY19	CAGR
Aggregate	Infant	Toddler	Toddler	Adult	Adult	
Inventory	472	807	807	807	807	
Occupancy	69.6%	76.7%	77.8%	80.6%	85.3%	
ARR	2,622	2,945	3,130	3,627	4,545	14.7%
RevPAR	1,826	2,260	2,436	2,922	3,877	20.7%
EBITDA/Room	2.2	4.9	6.0	7.4	8.8	41.8%
EBITDA Margin	20.0%	40.3%	43.5%	46.7%	47.8%	
LTH Focus	Occ.	Occ.	Occ.	ARR	RevPAR	

Once fully stabilized, RevPAR drives operating leverage

Lemon Tree Hotels RoCE : Hotel Buckets by opening 2006-20



Notes:

1. Hotel level RoCE is calculated as : (Hotel level EBITDAR - lease rentals)/Capital deployed for operational owned & leased hotels

2. Hotel RoCE is based on first full year of operation

Recognition and awards through the years



- Ranked 4th in India and the only hotel chain in the top 10 Best Companies to Work for in India in 2017 by the Great Place to Work institute
- Ranked 12th in Asia's Best Large Workplaces and the only Indian company in the top 15 in 2018 by the Great Place to Work institute



Received the 5th IGBC Green Champion award under the category "Organization Leading the Green Building Movement in India (Commercial)"











supported by UNWTO



National Centre for Promotion of Employment for Disabled People

India's Leading Cross - Disability Advocacy Organization







Lemon Tree Amarante Beach, Goa



Lemon Tree Premier, Corbett



Lemon Tree Premier, Hyderabad

CoVID-19 Impact and Risk Mitigation Strategy





Operational Impact

- * Almost 58% of our owned/leased rooms were operational in April following the directives regarding the lockdown released by various state governments.
- 37.4% occupancy in our operational owned/leased hotels mostly from quarantine guests, doctors, nurses, healthcare workers and corporate guests for business continuity planning in April 2020
- * Operational pick up seen in May and June
- * Due to partial lifting of lockdown in some states, 72% and 86% of our owned/leased rooms became operational in May and June respectively. The occupancy was north of 40% in both May and June
- * Hotel operations were impacted due to restrictions on movement of employees and supply of raw material & room amenities

Financial Impact

- Revenue from operations in Q1 FY21 was down by 71.1%
 YoY. However, a gradual pickup was seen from Rs 10.9 Cr
 Revenue in April to Rs 15.8 Cr Revenue in June
- Revenue contribution from F&B outlets and Banquets was negligible except for a minor contribution from In Room Dining.
- * Significant impact on EBITDA due to reduced revenue. However due to significant cost control we managed to achieve Rs 7.5Cr EBITDA
- * Moratorium allowed by RBI has been availed to preserve cash
- * Cash outflow for construction of Aurika MIAL and LT Resort Shimla got deferred due to restriction on construction which may resume in early to mid H2 FY21



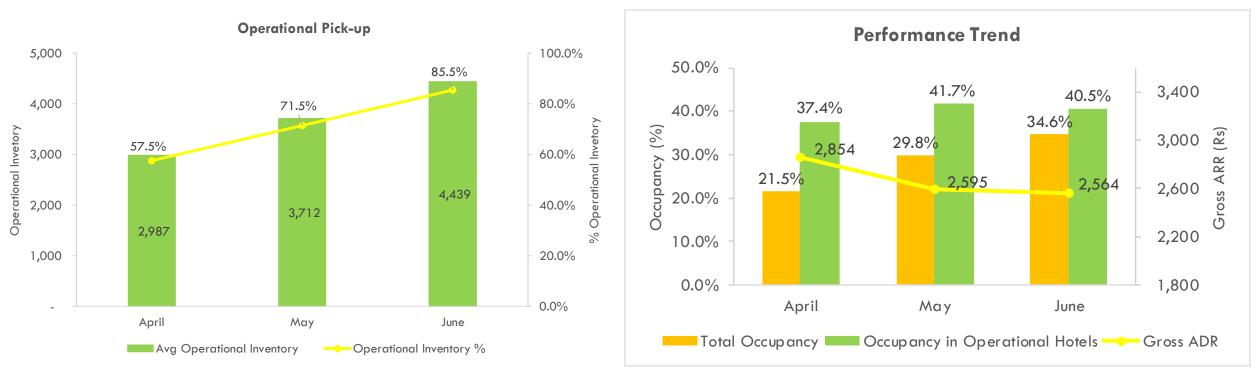
Cost Control

- Hiring freeze. Significant salary cuts taken at leadership levels (min 50%) to ensure no permanent hotel staff were laid off
- * Power & Fuel expenses drastically reduced due to tight control on units consumed and waiver on fixed charges provided by some state electricity boards
- Renegotiated lease rentals, annual maintenance contracts, IT contracts etc. to get waiver for the Q1/H1 FY21
- * Repairs and Maintenance capital expenditure frozen with only minimal expense for operations
- * All discretionary spends like advertising, leased cars, etc. paused
- * Careful monitoring of all costs undertaken to achieve positive Net EBITDA level in Q1 FY21

Enhanced Hygiene and Safety

- * Regular sanitization of all our hotels
- * Temperature checks done using non contact thermometers for employees, visitors and guests at the time of entering hotel premises
- * Mandating employees to wash/sanitize hands very frequently
- * Over 100 SOPs implemented including on how to attend asymptomatic guests availing quarantine in our hotels and PPE kits made available for hotel staff attending such guests
- * Appropriate measures taken at hotels to ensure social distancing between hotel staff, visitors and guests
- * Protocols related to air-conditioning implemented to prevent any air-flow from one room to another





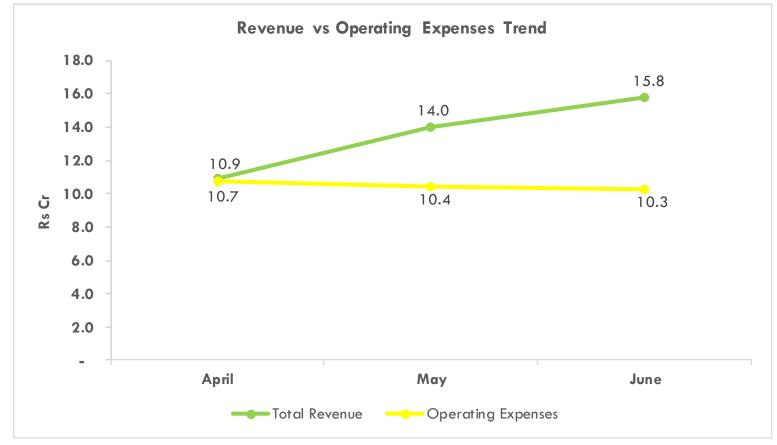
Increasing Operational Inventory

Rising Occupancy Levels From March End Lows

Trends for the 5,192 owned/leased rooms



Constantly Improving Operating Efficiency



Notes:

- 1. Total Revenue includes Revenue from Owned and Leased hotels and Fees from Managed hotels
- 2. Operating Expenses include Hotel operating expenses for Owned and Leased hotels (including shut hotels)



Lemon Tree	 Board of Directors has given approval to raise upto Rs 150 Cr as an abundant precaution to provide an additional liquidity cushion, if required. The mode of issuance can be Rights Issue, Preferential Placement or Qualified Institutional Placement Management to evaluate and give recommendations to the board on timing/quantum/mode of capital raise
------------	---

Fleur	 * APG Strategic Real Estate Pool N.V. to infuse upto Rs 300 Cr in two tranches by CCPS which will be convertible into equity in 30 months : Rs 175Cr immediately and Rs 125Cr if required * Lemon Tree will inject additional 100% owned assets at the end of 30 months in order to retain current majority ownership. This is aligned to Lemon Tree's asset monetization plan/asset light strategy
-------	--

Rationale for the fund raise	 Provides financial strength – ability to manage cash flows and mitigate the risk of cash flow mismatch Strengthens the balance sheet and financial position
------------------------------------	--



- * We feel we can significantly improve our operational efficiencies in future
- * Staff per room ratio can go down further from current levels of 0.95-1.0 to 0.7-0.75 without sacrificing our service standards, leading to permanent and significant savings in wage bill (wage bill typically accounts for about 18% of total revenue)
- * Similarly, electricity consumption can be reduced significantly (Power and Fuel expenses typically account for 10% of total revenue, with more than 70% being electricity consumption)
- * Various other fixed and variable expenses can also be reduced significantly on a permanent basis
- * These steps should lead to a permanent improvement in Net EBITDA of adult hotels by 500-700 bps as a percentage of revenue once the situation normalizes

Under Development Hotels

Lemon Tree Mountain Resort – Shimla | Image Representation



Note: Hotel is expected to have 69 rooms and expected month of opening is April-2021

Lemon Tree Mountain Resort – Shimla



Lemon Tree Mountain Resort – Shimla



Aurika, Mumbai Airport (MIAL) | Image Representation



Aurika, Mumbai Airport (MIAL)



Aurika, Mumbai Airport (MIAL)





Lemon Tree Amarante Beach, Goa



Lemon Tree Premier, Corbett



Lemon Tree Premier, Hyderabad

Appendix





Lemon Tree Hotel, Coimbatore



Lemon Tree Premier, City Center, Gurgaon



Lemon Tree Vembanad Lake, Alleppey, Kerela

Latest Performance – Q1 FY21



Q1 FY21 Performance Highlights – Operational Metrics (Consolidated)





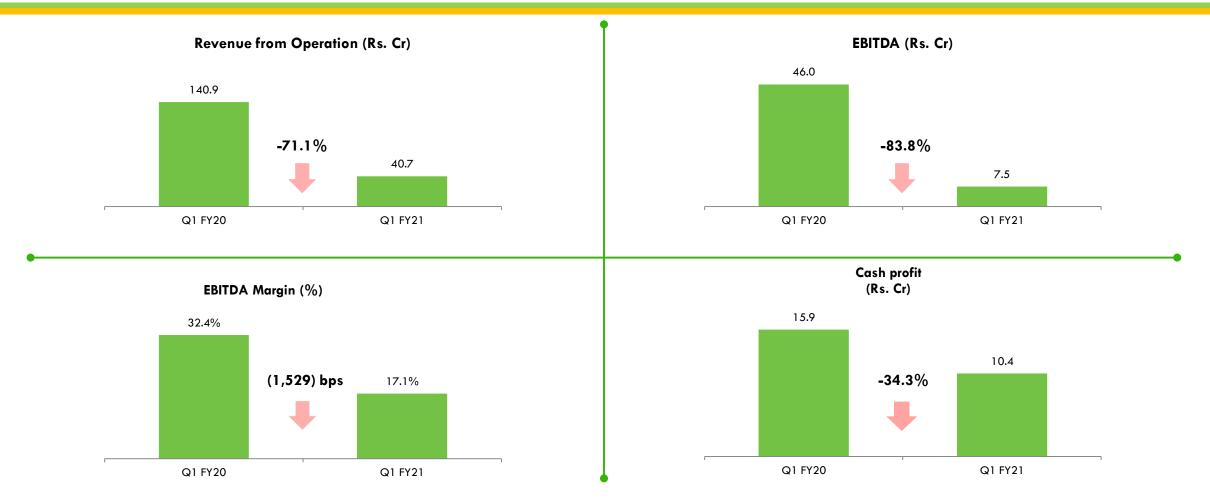
Notes:

1. ADR, Occupancy and RevPAR are for our owned and leased hotels only.

2. Same hotels exclude hotels which were commissioned during the past 12 months i.e. Lemon Tree Premier Mumbai, Lemon Tree Premier Kolkata, Aurika Udaipur and Keys hotels.

Q1 FY21 Performance Highlights – Financial Metrics (Consolidated)





Notes:

- 1. Q1 FY21 performance is not indicative of the full year performance
- 2. The cash profit for Q1 FY21 is before payment of interest for the quarter, which has ben deferred to September

Consolidated Profit & Loss Statement – Q1 FY21



Rs. Cr	Q1 FY20	Q1 FY21	YoY Change (%)		
Revenue from operations	140.9	40.7	-71.1%		
Other income	1.3	3.1	147.2%		
Total expenses	96.2	36.3	-62.2%		
EBITDA	46.0	7.5	-83.8%		
EBITDA margin (%)	32.4%	17.1%	(1,529)		
Finance costs	30.9	48.7	57.5%		
Depreciation & amortization	17.2	27.1	57.8%		
РВТ	(1.4)	(67.7)	NA		
Tax expense	0.7	(7.1)	NA		
РАТ	(2.1)	(60.6)	NA		
Cash Profit	15.9	10.4	-34.3%		

Note: The cash profit for Q1 FY21 is before payment of interest for the quarter, which has ben deferred to September

Consolidated Profit & Loss Statement Breakup – Q1 FY21



Rs. Cr	Same Hotels			New Hotels ¹	Total	without Keys	thout Keys Hotels		Total		
	Q1FY20	Q1FY21	YoY Change	Q1FY21	Q1FY20	Q1FY21	YoY Change	Q1FY21	Q1FY20	Q1FY21	YoY Change
Inventory	3,672	3,672	0.0%	584	3,672	4,256	15.9%	936	3,672	5,192	41.4%
ARR	4,002	2,699	-32.5%	3,521	4,002	2,795	-30.1%	1,587	4,002	2,626	-34.4%
Occupancy	77.5%	31.0%	(4,653)	25.8%	77.5%	30.3%	(4,725)	22.5%	77.5%	28.9%	(4,865)
RevPAR	3,103	837	-73.0%	909	3,103	847	-72.7%	357	3,103	759	-75.6%
Revenue from Operations	140.9	31.3	-77.8%	5.1	140.9	36.4	-74.2%	4.3	140.9	40.7	-71.1%
Other Income	1.3	1.7	36.4%	0.0	1.3	1.7	38.0%	1.4	1.3	3.1	147.2%
Total expenses	96.2	27.8	-71.1%	3.9	96.2	31.7	-67.1%	4.6	96.2	36.3	-62.2%
EBITDA	46.0	5.3	-88.5%	1.2	46.0	6.5	-86.0 %	1.0	46.0	7.5	-83.8%
EBITDA margin (%)	32.4%	16.0%	(1,638)	23.1%	32.4%	16.9%	(1,543)	18.0%	32.4%	17.1%	(1,529)
PBT	(1.4)	(41.2)	NA	(19.1)	(1.4)	(60.3)	NA	(7.4)	(1.4)	(67.7)	NA

Note : New Hotels include: Lemon Tree Premier Mumbai, Lemon Tree Premier Kolkata & Aurika Udaipur

Operational Performance by Brands & Region – Q1 FY20 vs. Q1 FY21



Parameters	Occupancy Rate (%)			Average Daily Rate (Rs.)			Hotel level EBITDAR/room (Rs. Lacs)			Hotel level EBITDAR Margin		
By Brand (#Rooms)	Q1 FY20	Q1 FY21	Change (bps)	Q1 FY20	Q1 FY21	Change (%)	Q1 FY20	Q1 FY21	Change (%)	Q1 FY20	Q1 FY21	Change (bps)
Lemon Tree Premier (1,158)	78.8%	42.2%	(3,659)	4,820	3,176	-34.2%	2.1	0.5	-74.4%	43.7%	39.6 %	(414)
Lemon Tree Hotels (1562)	77.4%	27.5%	(4,896)	3,920	2,467	-37.1%	1.3	0.1	-95.1%	35.0%	9.2 %	(2,587)
Red Fox Hotels (850)	76. 1%	23.1%	(5,302)	3,039	2,089	-31.3%	1.0	0.1	-94.4%	42.4%	12.0%	(3,038)
Parameters	Occupancy Rate (%)			Average Daily Rate (Rs.)			Hotel level EBITDAR/room (Rs. Lacs)			Hotel level EBITDAR Margin		
By Region (#Rooms)	Q1 FY20	Q1 FY21	Change (bps)	Q1 FY20	Q1 FY21	Change (%)	Q1 FY20	Q1 FY21	Change (%)	Q1 FY20	Q1 FY21	Change (bps)
Delhi (636)	80.8%	39.4 %	(4,142)	4,339	3,204	-26.2%	1.7	0.4	-74.5%	40.0%	34.5%	(546)
Gurugram (529)	79.5 %	24.5%	(5,499)	3,972	2,983	-24.9%	1.4	0.1	-94.4%	34.4%	9.7 %	(-2,475)
Hyderabad (663)	88.2 %	35.8%	(5,236)	4,005	3,259	-18.6%	2.1	0.6	-73.1%	49.2 %	49.3 %	9
Bengaluru (493) Note:	83.1%	42.0 %	(4,104)	4,299	2,297	-46.6%	2.0	0.1	-88.9%	46.2 %	23.0%	(2,320)

1) These performance results do not include Lemon Tree Premier Mumbai, Lemon Tree Premier Kolkata, Aurika Udaipur and Keys.



Revenue	 Revenue from operations stood at Rs. 40.7 Cr in Q1 FY21, down 71.1% as compared to Rs. 140.9 Cr in Q1 FY20. On same hotels basis, revenue from operations was down by 77.8% ADR decreased by 34.4% from 4,002 in Q1 FY20 to 2,626 in Q1 FY21. On same hotels basis, ARR decreased by 32.5% to 2,699 in Q1 FY21. For new hotels, ARR was 3,521 (30.4% higher than same hotels). For Keys hotels, ARR was 1,587 (41.2% lower than same hotels) Occupancy decreased by 48.6% from 77.5% in Q1 FY20 to 28.9% in Q1 FY21. On same hotels basis it decreased by 46.5% from 77.5% in Q1 FY20 to 28.9% in Q1 FY21. On same hotels. For Keys hotels, basis it decreased by 46.5% from 77.5% in Q1 FY20 to 28.9% in Q1 FY21. On same hotels basis it decreased by 46.5% from 77.5% in Q1 FY20 to 28.9% in Q1 FY21. On same hotels. For Keys hotels, occupancy was 25.8% (5.2% lower than same hotels). For Keys hotels, occupancy was 22.5% (8.5% lower than same hotels) Fees from managed hotels stood at Rs. 0.5 Cr in Q1 FY21 (1.1% of Revenue from operations)
Cost	* Total expenses stood at Rs. 36.3 Cr in Q1 FY21 down 62.2% as compared to Rs 96.2 Cr in Q1 FY20. On same hotels basis, expenses decreased by 71.1% to Rs 27.8 Cr in Q1 FY21 from Rs 96.2 Cr in Q1 FY20
Operating Margins	 * EBITDA decreased by 83.8% from Rs 46.0 Cr in Q1 FY20 to Rs 7.5 Cr in Q1 FY21 * EBITDA margin, contracted by 1,529 bps from 32.4% in Q1 FY20 to 17.1% in Q1 FY21
Profit after tax	 * Profit after tax decreased from Rs (2.1) Cr in Q1 FY20 to Rs (60.6) Cr in Q1 FY21 * Cash Profit for Q1 FY21 stood at Rs 10.4 Cr, 34.3% lower than Rs 15.9 Cr in Q1 FY20



Lemon Tree Hotels (LTH) is the largest mid-priced hotel sector chain, and the third largest overall, on the basis of controlling interest in owned and leased rooms, as of June 30, 2017, according to the Horwath Report. LTH operates in the mid market sector, consisting of the upscale, upper midscale, midscale and economy hotel segments and seeks to cater to Indian middle class guests and deliver differentiated yet superior service offerings, with a value-for-money proposition.

LTH opened its first hotel with 49 rooms in May 2004 and currently operates (including Keys hotels) ~8,100 rooms in 81 hotels across 49 cities. As the current pipeline (as of 13^{th} August 2020) becomes operational, LTH will be operating 109 hotels with ~10,800 rooms, across 69 cities in India and abroad.

Lemon Tree Hotels including keys hotels are located across India, in metro regions, including the Delhi NCR, Mumbai, Kolkata, Bengaluru, Hyderabad and Chennai, as well as tier I and tier II cities such as Pune, Ahmedabad, Chandigarh, Jaipur, Indore, Aurangabad, Udaipur, Vishakhapatnam, Kochi, Ludhiana and Thiruvananthapuram.

For more information about us, please visit **www.lemontreehotels.com** or contact:

Kapil Sharma (Chief Financial Officer) Lemon Tree Hotels Ltd Tel: +91 11 4605 0174 / +91 11 4605 0153 E-mail: cfo@lemontreehotels.com

Anoop Poojari **CDR India Tel:** +91 22 6645 1211 / 97637 02204 **E-mail:** <u>anoop@cdr-india.com</u>

Thank You