

TATA GLOBAL BEVERAGES

Investor Presentation

September 2015

















Certain statements made in this presentation relating to the Company's objectives, projections, outlook, expectations, estimates, among others may constitute 'forward-looking statements' within the meaning of applicable laws and regulations. Actual results may differ from such expectations, projections etc., whether express or implied. Several factors could make a significant difference to the Company's operations. These include climatic conditions, economic conditions affecting demand and supply, government regulations and taxation, natural calamity, currency rate changes, among others over which the Company does not have any direct control.











Tata Global Beverages – key facts

Who?

- A leader in good for you beverages
- Tata heritage with global brand ownership

What?

- The second largest tea company in the world.
 - Tea represents 74% and Coffee represents 25% of Total turnover
- Growing interests in other beverage products
- Over 3000 employees worldwide

Where?

- Significant presence in over 40 countries
- Globally managed through three consume facing regions CAA, EMEA and South Asia
 - Each region headed by regional presidents with P/L responsibility

Worth?

\$1.6 bn* in revenues (2014-15)





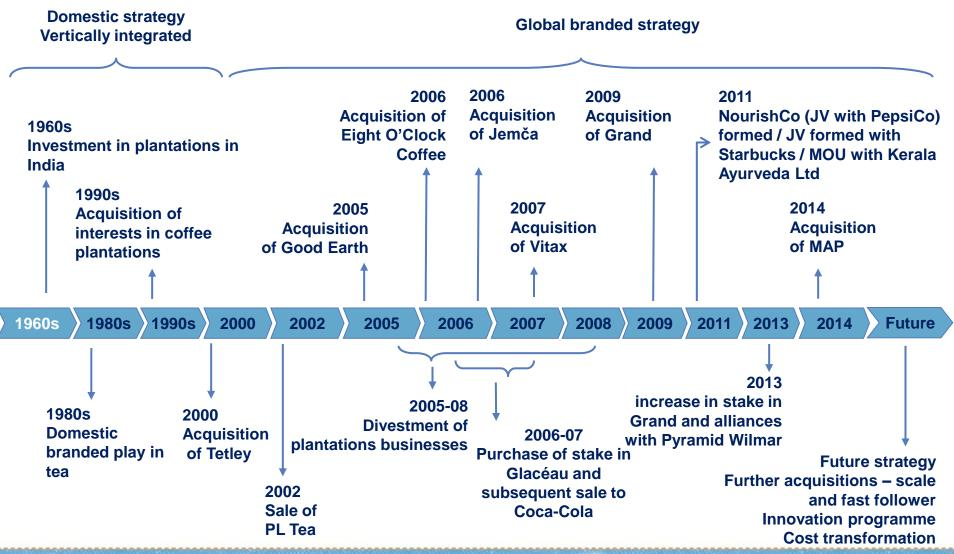








Tata Global Beverages - History















Our global presence

North America & Canada

- - TETLEY TEAPIGS
 - TATA TEA
 - GOOD EARTH
- EIGHT O'CLOCK

Europe, Russia & Middle East

- - TETLEY JEMCA
 - VITAX
 - TATA TEA TEAPIGS
- GRAND

Africa



 TETLEY LAAGER

Australia



TETLEY TEAPIGS

MAP

South Asia



TETLEY TATA TEA



TATA GLUCO+ TATA WATER PLUS

HIMALAYAN







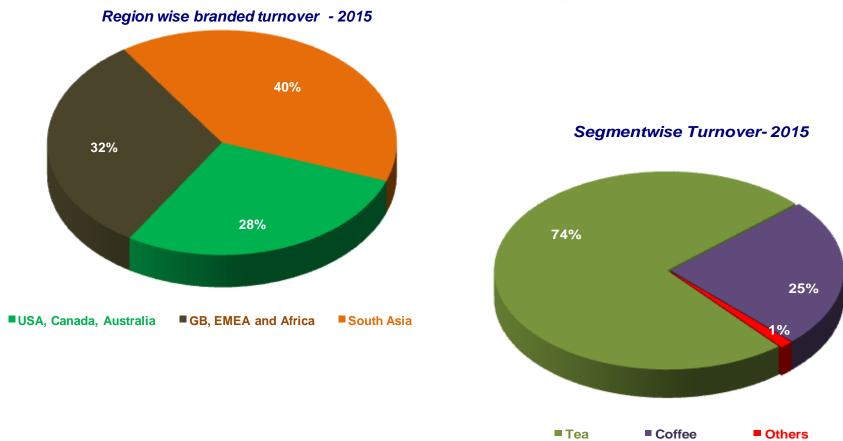








Our Business Profile



Approx. 90% of our sales comes through our Branded Business whilst 10% of our sales is through Non Branded Business













Our Vision/Purpose Statement



Our Vision

"To be the most admired natural beverages company in the world by making a big and lasting difference in Tea, Coffee and Water"

Our Purpose

"We will focus on creating magical beverage moments for consumers and an eternity of sustainable goodness for our consumers"



















Our Strategy

Key Trends / Opportunities - Consumers







- ✓ Premium tea segments growing
- ✓ Increasing disposable incomes
 - ✓ Growth in new formats
- √ Retail tea stores + online sales growing
 - √ Health and Wellness
 - ✓ Emerging market have a dominant play

- √ Cocooning Café Experiences
- ✓ Sensory Fusion exotic flavours
 - √ Made for me Customization
 - √ On the go portability
 - √ Health and Wellness

- √ Health and wellness
 - CSD declining
 - -"Better for you" options
 - Functional/fortified
- ✓ underserviced cohorts
- ✓ Status affirmation/life-style

The Strategy

" Maximise current business+ target new high growth opportunities" " Fuel existing brand portfolio and drive step change growth opportunities

" upgrade consumers to healthier hydration"













Our Tea Strategy



- **√** Grow Base Business
 - ✓ Brand leaders in select countries
 - ➤ Markel leaders in India and Canada*
 - > 2nd largest in volume terms in UK*
- Significant presence
 in key markets

 *Neilson data March 2015







Grow in key under-exploited markets























Our Coffee Strategy









Geographic expansion

- Expanding in markets where there is adequate growth opportunity
- MAP brand acquisition gives foothold in Australia and neighboring countries

Beyond the bean

- Alternative formats
- Growth through



TATA STARBUCKS LTD.













Our Water Strategy









Build Scale

- Expanding within India
- international opportunities

New Product development

- health and wellness
- Innovation for untapped segments
- customer led innovation
- value proposition













Tata Global Beverages – Managing the business





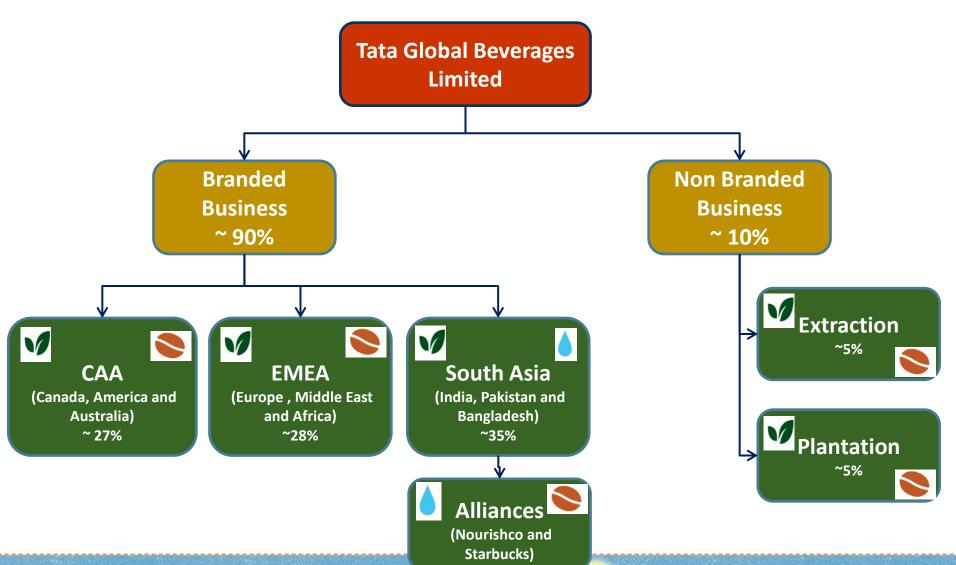








Management Structure





Tetley





Branded Business - CAA

Canada

- Market Leader in Hot Tea #1 in value and volume
- Tetley has the highest loyalty and penetration rates in Canada
- Consumer insight driven with a history of successful innovation.
- Successful Tea pod relationship with Tassimo.

USA

- Present in both tea and coffee segments.
- Authentic USA Coffee Brand with over 150 years of rich heritage.
- Imagery for Coffee: Trustworthy, Authentic
- Tetley Tea has a Strong British Heritage and extensive heritage of tea expertise
 - 3rd highest awareness for Tetley in the tea category.
- Good Earth One of first herbal tea companies in the USA.
 - Niche specialty tea business focused in West Coast.

















Branded Business - CAA cont'd

USA cont'd

- Strong and successful relationship with Keurig in both tea and coffee
 - #4 largest brand in K-Cups for coffee.
- Majority ownership in one of the largest food service business in the US
 - 56% JV with Harris Freeman
 - focuses on food service distribution in the US
 - caters to the sales of TGB products as well as private label brands
 - strong customer relationships
 - Initially distributed 'Tetley' brand and now expanded to include 'Eight O Clock Coffee' brands





Australia

- Relatively small but strong and growing tea business
- MAP acquisition gives foothold in the growing coffee category.











Branded Business - EMEA

EMEA

- Present primarily in tea and to a lesser extent coffee.
- Tetley is no 1 brand in Decaf sector and No 2 brand in the Green sector in UK
 - First to launch Super Green Teas which has proven health benefits
- Strong distribution reach in UK.
- Tea Pigs, our premium brand, is in a growth trajectory
- Best in class tea factory in Eaglescliffe.
 - Various recognitions received over time
- Jemca, our local brand in Czech Republic, is the No 1 tea brand in that country
- Presence in Russia in both coffee and tea segments through our brand "Grand"

















Branded Business - South Asia

- Volume and Value Market leaders in Tea in India a market with significant opportunities
- Strong portfolio of brands
 - > Tata Tea Premium, Tata Tea Gold and Tata Agni Available across the country and with dominant share in North and East India.
 - Tetley Pioneered green tea in India. Currently, the market leader in the green tea segment.
 - Chakra Gold, Kanan Devan and Gemini Strong regional brands with a South India focus.



- Leaders in the category on both numeric and weighted distribution
- Significant penetration in Rural India last mile through unique through rural fulfillment model.
- Path breaking marketing campaigns
 - Jaago Re
 - ▶ PO 49
- Strong CSR programme























Branded Business South Asia – Alliances

Nourishco – 50:50 JV company formed between **Tata Global Beverages** and **Pepsico**

Marketing and distribution of products in the area of noncarbonated ready-to-drink beverages, focused on health and wellness.



- Tata Starbucks Tata Global Beverages Limited has entered into a 50:50 JV with Starbucks Coffee International Inc which owns and operates Starbucks cafes in India.
 - > Spectacular launch of the Inaugural flagship store, branded 'Starbucks – a Tata alliance' – launched at Horniman Circle, Mumbai in the year 2012
 - Store uses India roasted coffees from Tata Coffee, for all its espressos
 - Store also offering Tata Tazo teas and Himalayan water
 - 72 stores opened till March'15 with 26 stores in Mumbai, 22 stores in Delhi / NCR, 10 stores in Bangalore, 7 stores in Pune, 4 stores in Hyderabad and 3 store in Chennai

















Non Branded Business - Extractions

Coffee Extraction

- 2 Plants in India with a total capacity of 8400 TPA
- Producing 3 variants : Spray, Agglomerated & Freeze Dried.
- Major markets are Russia, CIS, SE-Asia, West Africa & targeting Far East

Tea Extraction

- Tea extraction plants located in US and India
- Caters to B2B businesses
- China JV plant Capability to drive both instant tea and tea polyphenols.

















Non Branded Business - Plantations

Plantations

- Producing Coffee, Tea, Pepper & Timber.
- Asia's largest producer of coffee 10,000MT.
- India's largest pepper producer.
- Have minority stake in tea plantation companies in North & South India and Sri Lanka
- Supply arrangements with branded business.

















Tata Global Beverages – Major Brands













GLOBAL BRANDS









teapigs.

OTHER BRANDS

















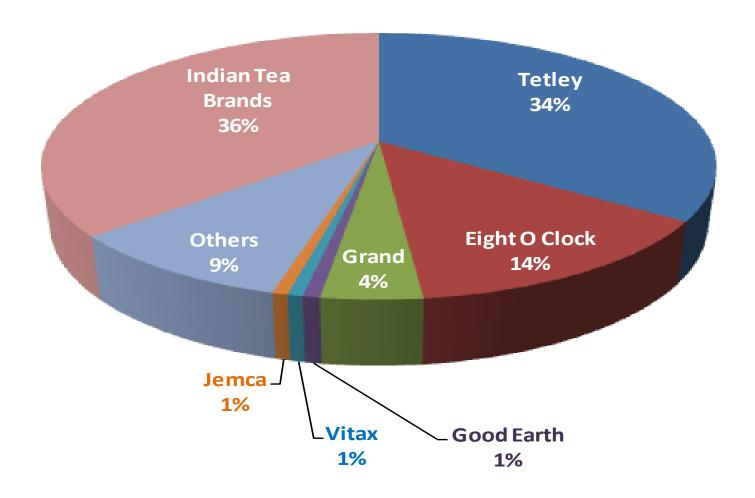






Relative contribution of brands

Branded Turnover - 2015













Our global brands: Tata Tea / Teapigs

About Tata Tea

- Tata Tea has been rated as the second most trusted hot beverage brand India and accorded 'Super Brand' status
- Tata Tea is the largest brand by volume and value in India
 - Promotes Social awakening and action through the landmark 'Jaago Re' campaign.
 - New SRK Jaago re Campaign theme "Badey Badlav Ki Choti Shuruat"
 - New Tata Tea Gold 'Power of 49' campaign in association with IIFA

About Teapigs

- Launched in UK in 2006
- Positioning as a premium tea brand
- Originally set up as an incubated business unit, reflecting the need to access new customer channels and to foster an entrepreneurial focus
- Online channel model adopted for sales a high-margin, growing business
- Now distributed to premium food stores
- Brand being extended internationally (USA, Canada, Australia and other countries





















Our global brands: Tetley







About Tetley

- Enjoyed in over 40 countries worldwide
- 175 years of British heritage.
- 2nd largest tea brand, globally
- Market leaders in Canada
- Market leader in Decaffeinated and fastest growing brand in Green tea segment in the UK
- Significant presence in other markets
- Strong innovation agenda –Super Green tea's and fruit and herbal.
- Out of home presence through tea kiosks
- Various awards won across continents













Our global brands: Himalayan/ Good Earth

About Himalayan

- Himalayan is a premium, lifestyle, mineral water brand in India's top metropolitan markets
- It's unique packaging and brand philosophy has helped it to break through in a crowded market place
- Distribution alliances with Pepsi and Starbucks
- Exploring international opportunities

About Good Earth

- Distinctive and meaningful Brand name.
- Stands for goodness and exceptional flavor
- One of the first American herbal tea companies and a leader in specialty teas
- Unique and great tasting blends
- Re-launched recently with new packaging
- Extension beyond USA























Our brands: EOC

About Eight O'Clock

- Eight O'Clock is a value gourmet coffee brand with national distribution in the US; limited distribution in Canada
- Rich heritage (since 1859); recognized for great taste and value
- Named one of America's Greatest Brands in the 2010 edition of America's Greatest Brands
- #1 brand of Premium Bagged coffee in the Northeast region of the USA; #3 brand nationally and #2 brand nationally of premium whole bean coffee.
- Currently sold in Bag (Whole Bean and Ground) and K-Cup package formats.



















Our brands: Tata Gluco +/ Tata Water +

Tata Gluco +

- Various flavoured drink to provide instant energy and refreshment to consumers
- Contains the benefits of Glucose, Electrolytes (mineral salts) and Iron
- Packaging format that ensures product quality at a value price point without compromising on sensorials.





Tata Water +

- India's first nutrient water created by international scientist and Indian nutrition experts launched in February 2012
- Contains Zinc and Chromium which improve health and well being
- Deliver enhanced wellness through nutritionally rich water which goes beyond quenching thirst to promoting everyday good health
- Positioned as an affordable ready to drink beverage for everyday consumption



























Some innovations under our brands



























Some more innovations under brands









































Sustainability Strategy

- Sustainability & CSR policy & strategy for integrated sustainability transformation in the organization.
- Consolidation of Sustainability & CSR budgets -simplicity, accountability & transparency.
- Implement Sustainability Performance Management system & KPIs.

Sustainable Sourcing

- Certification of all tea through Rainforest Alliance and trustea by 2020
- Project S-PPF with Tata Chemicals & Rallis develop bio-pesticides

Carbon Foot printing

Focus to minimize carbon emissions & carbon disclosure leadership.

Water Foot printing

Map water footprint & define water reduction targets and KPI's

Waste Management

• Efforts to optimize packaging, resource efficiency, low environmental impact without compromising product quality and safety.

Community Development

- UNICEF–ETP Project in Assam promotes child protection & child rights.
- Affirmative Action : enhanced support to AA programs & initiatives





















Tata Global Beverages – recognition and achievements









Recognition and achievements

TGB Retains Leadership in CDLI 2014 with an Increased Score while Eaglescliffe factory is recognised as a best practice for energy efficiency.





- 50+ awards won for PO49 Campaign including the prestigious EMVIES, IMA, Goafest.
- Eight O'Clock Coffee takes home two Reggies - a Gold in the Partnership category and a Bronze in the Sponsorship and Licensed Property category





Tata Coffee wins the Golden Peacock Environment Management Award 2014









































Performance for YTD 2014-15 and 2013-14

INR Crs	Year Ended March		
Particulars	2015	2014	
Total Operating Income	7993	7738	
EBIT	642	623	
Profit Before Exceptional Items	630	618	
Exceptional Items	(130)	89	
Profit before Tax	500	707	
Profit after Tax	284	522	
Group Consolidated Profit	248	481	













Segment Performance - YTD 2014-15

Segment -2014/15 (Rs Crs)	Tea	Coffee	Others	Total
Segment Revenue	5880	2010	103	7993
(Segment Revenue as a % of Total Revenue) (Segment Revenue as a % of Total Revenue - PY)	74% 74%	25% 25%	1% 1%	100% 100%
Segment Results	615	264	(44)	835
(Segment Results as a % of Segment revenue) (Segment Results as a % of Segment revenue - PY)	11% 11%	13% 11%	(43%) (42%)	-
Less: Unallocated expenditure				(193)
Group Operating Profit				642
(Group Results as a % of Total Revenue) (Group Results as a % of Total Revenue)				8% 8%











Strong Balance Sheet

Particulars (In Rs Crores)	March 2015
SOURCES OF FUNDS	
Shareholder's Funds	6368
Borrowings	1324
Non Current Liabilities (net)	249
TOTAL	7941
APPLICATION OF FUNDS	
Fixed Assets:	
Goodwill	3892
Others Fixed Assets	1077
Investments	622
Cash & Other Deposits	1225
Current Assets (net)	1125
TOTAL	7941

Prior period numbers have been reclassed / rearranged whereever necessary





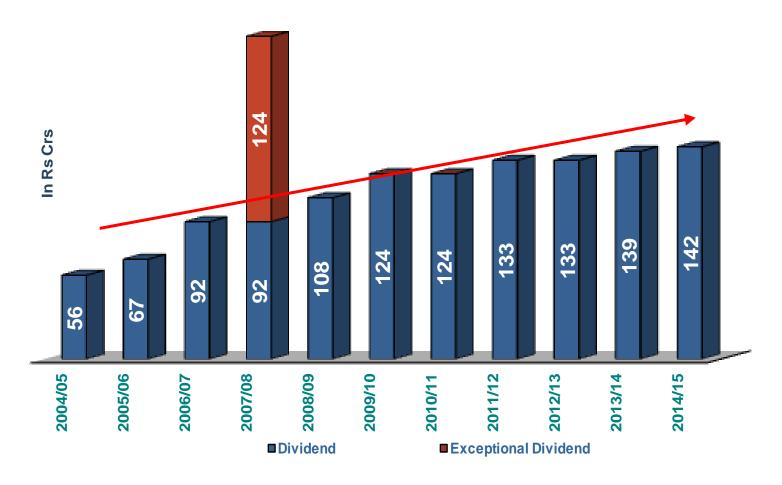






Increase in dividend payout and market capitalisation

Market Capitalisation increases to Rs 9220 crores in March 2015 from Rs 2948 crores in March 2005....an increase of 3 times.

















THANK YOU











TATA GLOBAL BEVERAGES











