

#### **Tanla Platforms Limited**

(Formerly known as Tanla Solutions Limited)
Tanla Technology Center
Hi-tech city Road, Madhapur,
Hyderabad, India - 500081
CIN: L72200TG1995PLC021262

T: +91-40-40099999 info@tanla.com www.tanla.com

Date: January 23, 2024

To,

BSE Limited National Stock Exchange of India Ltd.

Phiroze Jeejeebhoy Towers, "Exchange Plaza"

Dalal Street, Bandra-Kurla Complex, Bandra (East),

Mumbai - 400 001 Mumbai - 400 051 Scrip Code: **532790** Symbol: **TANLA** 

Dear Madam/Sir,

#### Sub: Investor Update for the quarter and nine months ended December 31, 2023.

With reference to the above cited subject, we are enclosing herewith the Investor Update for the quarter and nine months ended December 31, 2023.

Request you to take the same on record and oblige.

Thanking you

Yours faithfully, For **Tanla Platforms Limited** 

Seshanuradha Chava General Counsel and Company Secretary ACS-15519

# **Investor Update**

Q3 FY24

23 January 2024





#### **Safe Harbor and Other Information**

The CPaaS business is evolving at a fast pace in India with very little information available in the public domain on the overall market. The financial community has always sought a response on the total market size, key drivers of the industry and the competitive landscape in this space. In order to provide more transparency and to help understand our business better, we are providing indicative data around the market size and our relative share (assuming the indicative data). This indicative data has been arrived at basis our detailed internal analysis. This is being done with an intent to provide an indicative picture of the industry and address queries about the CPaaS space. This must not be seen as a positioning statement of the company, and one should not rely on the company's disclosure for their assessment of the market size or the relevant share of any participants in the market.

This presentation contains statements that include information concerning our possible or assumed strategy, future operations, financing plans, operating model, financial position, future revenues, projected costs, competitive position, industry environment, potential growth opportunities, potential market opportunities, plans and objectives of management, as well as assumptions relating to the foregoing that involve substantial risks and uncertainties. All statements other than statements of historical fact could be deemed forward-looking in nature. Such statements are inherently subject to risks and uncertainties, some of which cannot be predicted or quantified. In some cases, although not all forward-looking statements contain these identifying words, you can identify forward-looking statements by terminology such as "expect," "anticipate," "should," "believe," "hope," "target," "project," "plan," "PROPOSED," "goals," "estimate," "potential," "predict," "may," "will," "might," "could," "intend," "shall," and variations of these terms or the negative of these terms and similar or derivate expressions. The forward-looking statements involve known and unknown risks, uncertainties and other factors that may cause our actual results, performance or achievements to be materially different from any future results, performance or achievements, expressed or implied by the forward-looking statements. It is advisable not to place excessive reliance on any of the forward-looking statements. Forward-looking statements should not be read as a guarantee of future performance or results and will not necessarily be accurate indications of the times at, or by, which such performance or results will be achieved, if at all. Additionally, these forward-looking statements, involve risk, uncertainties and assumptions based on information available to us as of 18/01/24, including those related to the continued impact of COVID-19 on our business, future financial performance and distancing and other mitigation requirements, the timi

If the risks or uncertainties ever materialize or the assumptions prove incorrect, our results may differ materially from those expressed or implied by such forward-looking statements. We assume no obligation and do not intend to update these forward-looking statements or to conform these statements to actual results or to changes in our expectations, except as required by law.

This presentation contains statistical data, estimates and forecasts that are based on independent industry publications or other publicly available information wherever possible, as well as other information based on our internal sources. This information involves many assumptions and limitations, and you are cautioned not to place excessive weightage to these estimates. We have not independently verified the accuracy or completeness of the data contained in these industry publications and other publicly available information, wherever referred. Certain statements that might or might not be forward-looking statements represent our management's beliefs and assumptions only as of the date of this presentation. Accordingly, we make no representations as to the accuracy or completeness of that data nor do we undertake to update such data after the date of this presentation.

By receiving this presentation you acknowledge that you will be solely responsible for your own assessment of the market and our market position and that you will conduct your own analysis and be solely responsible for forming your own view of the potential future performance of our business. Any logos or trademarks other than Tanla, Karix, ValueFirst, Gamooga, Trubloq & Wisely included herein are the property of the owners thereof and are used for reference purposes only.

# **Q3 FY24 Results: Snapshot**





Revenue

₹10,026 Mn

**15.3%** Growth





**Gross Profit** 

₹2,699 Mn

**24.5%** Growth





**EBITDA** 

₹1,928 Mn

19.2% Margin



**FCF** 

₹640 Mn

46% of PAT



**PAT** 

₹1,401 Mn

14.0% Margin



**EPS** 

₹10.42

**21.5%** Growth



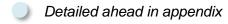


Cash

₹6,162 Mn

Increased by ₹712 Mn QoQ

# We have had a remarkable journey over last 5 years





A. We lead with purpose

- We're shaping the world of trusted digital experiences to **empower consumers and enable companies**
- We touch 1 Bn lives daily
  - Delivered OTP messages to enable 100 Cr + vaccinations Co-WIN



- Facilitated outreach to ~9 Cr farm families
- Our focus is no scam, no spam, yes security & yes privacy
- Our strategy has **ESG** at the heart of all our operations



B. We are a tech innovator

- Greenfield innovations leveraging cutting edge technology like NLP, CNN, deep learning, Web of trust, etc.
- Global leader in **blockchain**, Al/ML led spam and scam prevention etc. with 4+ patents



C. Our customers love us

- We have undisputed market leadership in India (35% CPaaS market share)
- Top player of choice for 2000+ enterprises in India
- International presence across 4 regions North America, Europe, SEA & Middle East serving marquee tech giants and large Indian enterprises



D. We are a talent magnet

- We have a 300+ strong pool of world class talent across product and technology talent; which we continue to cultivate leveraging Tanla Academy
- Focused recruitment from leading universities and *marquee SaaS companies* of India and beyond.



E. We have a great financial track record

- We've continued to deliver over the last 5 years
  - 4x Revenue growth at ₹ 33,546 Mn
  - 9x EBITDA growth at ₹ 5,879 Mn
  - 23x PAT at ₹ 4,476 Mn

## We lead with purpose!

# Our purpose @



 $T = EC^2$ 

"Shaping the world of trusted digital experiences to

**empower consumers** and enable companies"

All our focus is **securing the digital citizens of India** and beyond:

No Scam, No Spam, Yes Security, **Yes Privacy** 






Delivered OTP messages to enable 100 Cr + vaccinations

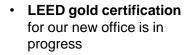
Facilitated outreach to ~9 Cr farm families

### ESG at the heart of all our operations



#### We are environment friendly







#### We empower our customers, partners, employees & society

- · Upskilled 50% of platform workforce in last 1 year
- Positively **impacted** 1,542 lives through various CSR initiatives



#### Our platform of platforms stand for governance and trust

- Developed Trublog World's largest blockchain platform to prevent spam, trusted by 50K+ enterprises
- · Improved voluntary disclosures. Released first tax transparency report and sustainability report.

We have secured a score of 68 in the S&P Globe ESG score, up from 32 in the previous

## Awards & recognition





**Gartner** 



AWARDS

Global HR Excellence Award 2022

Recognized as Visionary in CPaaS Magic Quadrant-2023

Awarded Growth Partner of the year Won in the Enterprise Communication category

# Today, Tanla focuses on two synergistic businesses - Digital Platforms & Enterprise Communications



#### **Predictable growth**

**20%**+ growth in gross profit for 14 consecutive quarters



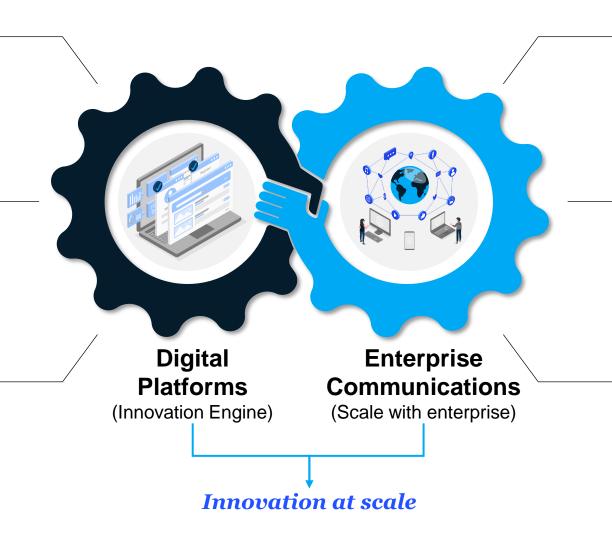
#### **Deeply embedded**

NRR of **125%** 



#### Monetizable at scale

**100%** of revenue from **SaaS** business models





# **Undisputed market leadership**

~45% SMS market share in India



# E2E omnichannel

presence

SMS, Voice, OTT (WhatsApp, TrueCaller), other advanced messaging channels, chatbot etc.



# Agility & rapid customer service

**10k**+ APIs deployed across enterprises to enable full suite of omni-channel communication

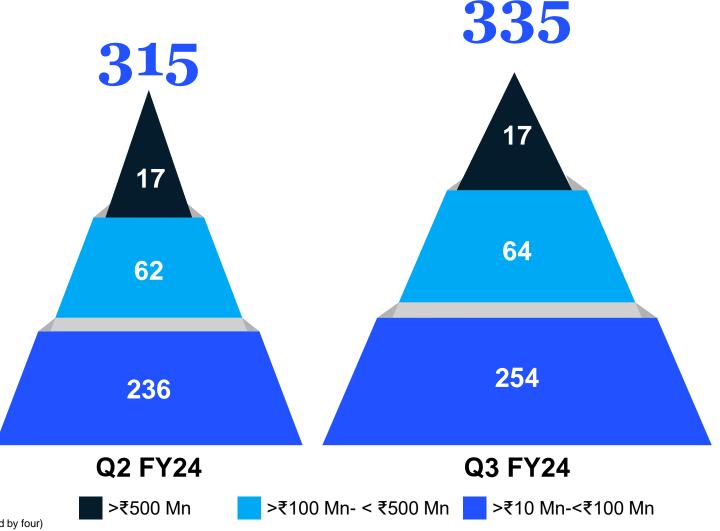


# A. Business Highlights

# **Expanding customer relationships**

Count of customers

335 customers contributing > ₹ 10 Mn annual revenue, number of customers up by 6% YoY



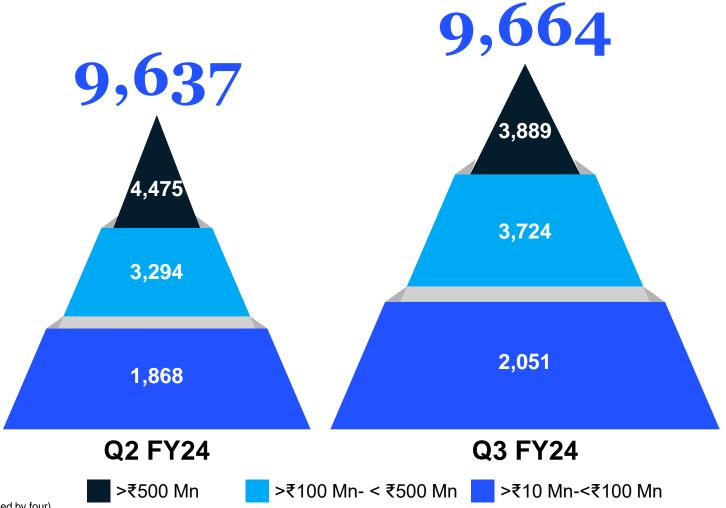
<sup>1.</sup> Customer segments are arrived at on a quarterly annualized basis (quarter revenue multiplied by four)

<sup>2.</sup> Customer segments on YoY basis are not comparable since ValueFirst was one of the large customers before the acquisition.

# **Customer** segments

Revenue from customers (₹ Million)

Product penetration at 2.11 in Q3 on a larger customer base, driven by growing adoption of WhatsApp and other newer channels



<sup>1.</sup> Customer segments are arrived at on a quarterly annualized basis (quarter revenue multiplied by four)

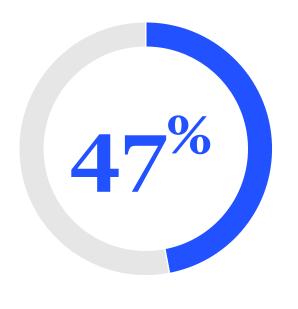
<sup>2.</sup> Customer segments on YoY basis are not comparable since ValueFirst was one of the large customers before the acquisition.

#### **Customer** concentration

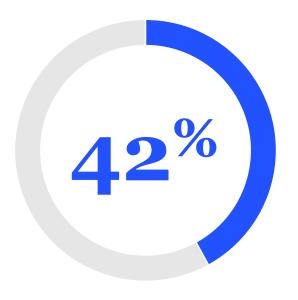


16

**out of 20 customers** of last quarter continue to be in Top 20, 17 remain in Top 30



•4,714 Q2 FY24



•4,239 Q3 FY24

Revenue from top 20 customers (₹ Million)

<sup>1.</sup> Customer segments are arrived at on a quarterly annualized basis (quarter revenue multiplied by four)

<sup>2.</sup> Customer segments on YoY basis are not comparable since ValueFirst was one of the large customers before the acquisition.


# Winning new logos








Count of customers

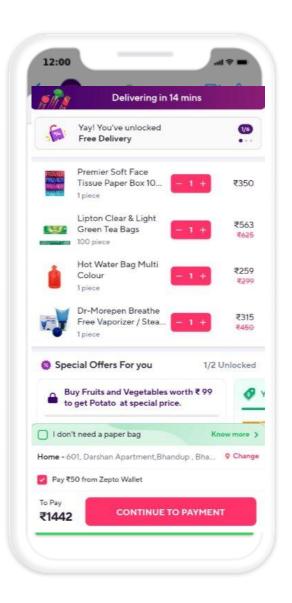




<sup>1.</sup>New customers include every unique contracting entity added during the year

# **Serving enterprise needs** | Impact case studies

Customer	<b>Use Case</b>	Impact	
Top consumer electronics retailer	Consumer conversations on loyalty-based programs and driving	30% higher repeat rates on engagement programs for coupons	
•	awareness on promotional events	34x revenue boost with 14.5% coupon redemption rate	
Pioneering quick- commerce player	Dynamic customer experience on customer channels	<ul> <li>9M users with read rates of</li> <li>65%, ~36% engagement rates</li> <li>600% uptake on promos via</li> <li>WhatsApp vs 250% on other channels</li> <li>38% dormant user reactivation</li> </ul>	
Leading B2B seller of consumer goods	Enhancing lead generation and boosting customer engagement	40% higher engagement vs cold calling  Lower operational costs and manpower needs	





# B. Financial Highlights

# Revenue growth led by ValueFirst acquisition





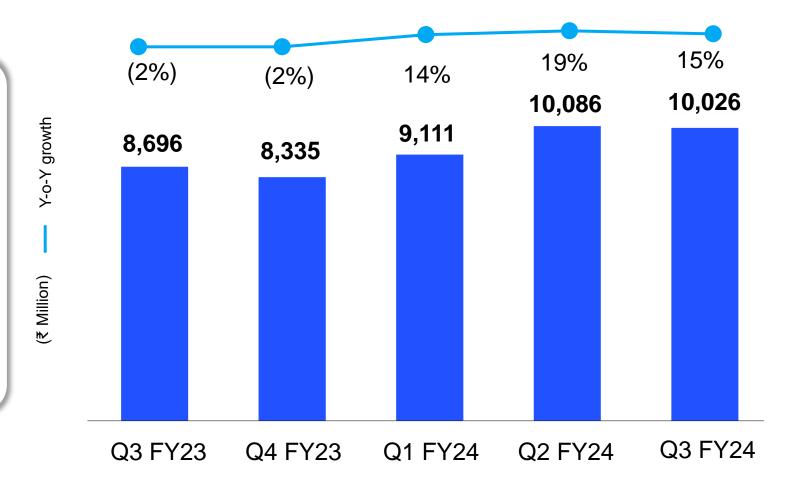
Revenue grew by 15% YoY



Organic revenue grew by 5% YoY



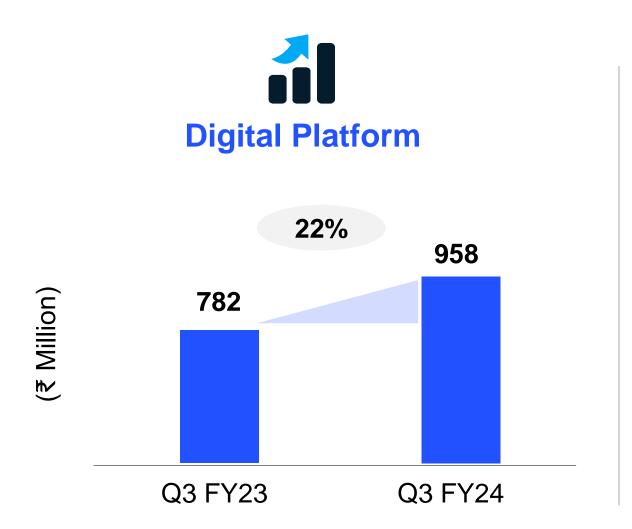
Digital platforms grew by 22% YoY



# Digital Platform & Enterprise Communications revenue growth

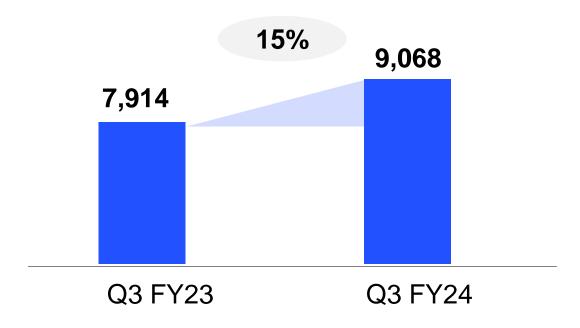


x YoY growth





# **Enterprise Communications**



# **Gross profit profile**





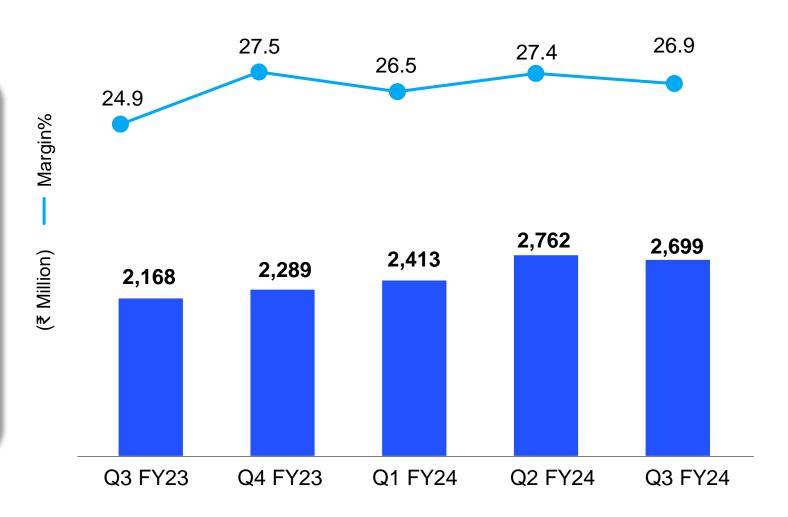
Gross profit grew by 24% on YoY basis. Gross profit % increased by 199 bps to **26.9%** 



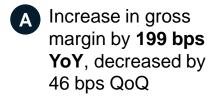
Digital Platform gross profit grew by 24% YoY driven by Wisely-OTT



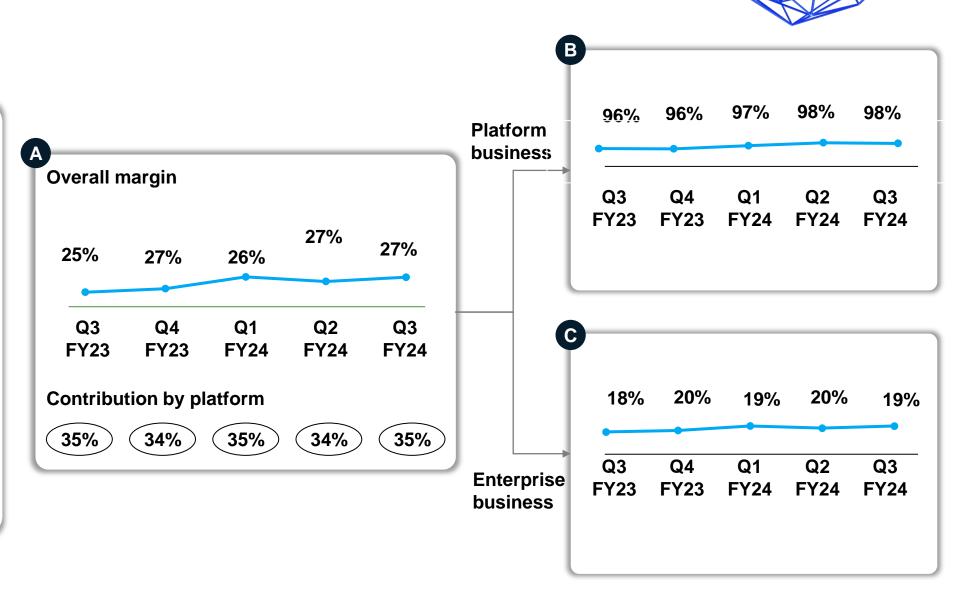
Enterprise communications gross profit grew by 24% YoY, led by WhatsApp



# **Gross margin profile**



- B Digital Platform gross margin contribution to total at 35%
- communications
  gross margin at
  19.5% in Q3



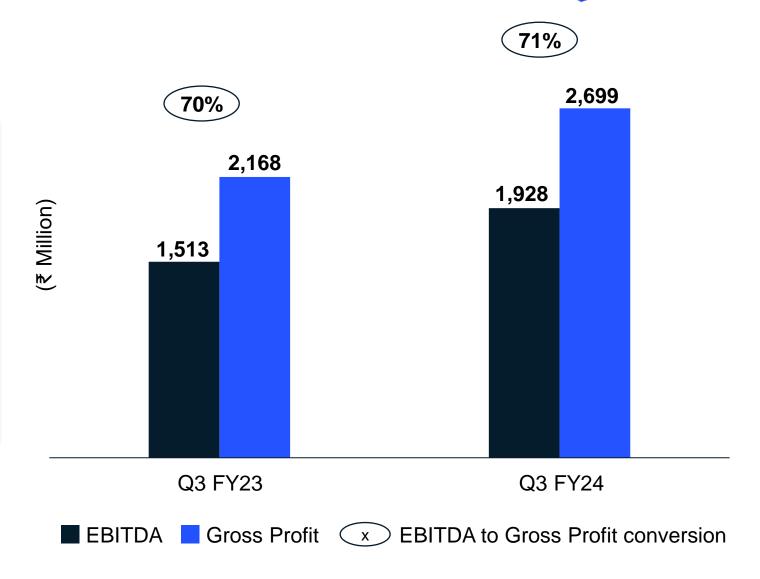
## **Efficiency** metrics



EBITDA to Gross profit conversion improved by 163 bps at 71% in Q3, on back of increase in absolute gross profit



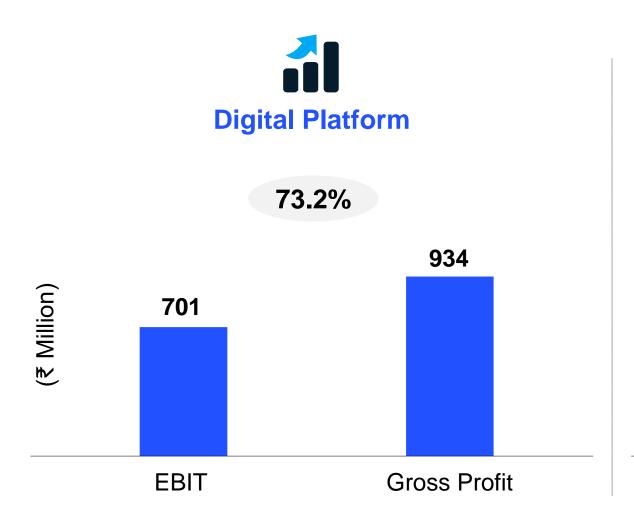
On a sequential basis, there was an increase in sales and marketing expenses which was offset by reduction in overheads and forex gains

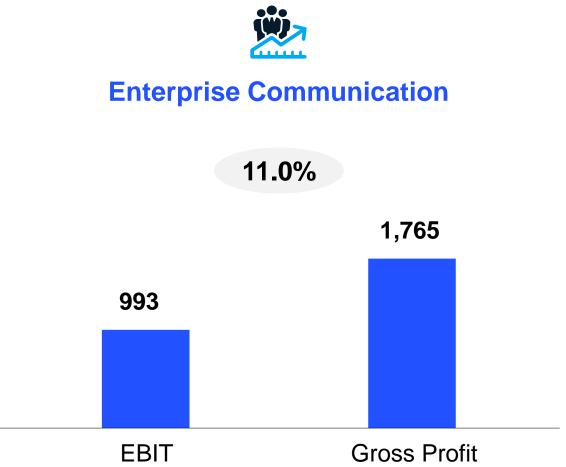


# **EBIT profile**



x EBIT %





## **Operating income**

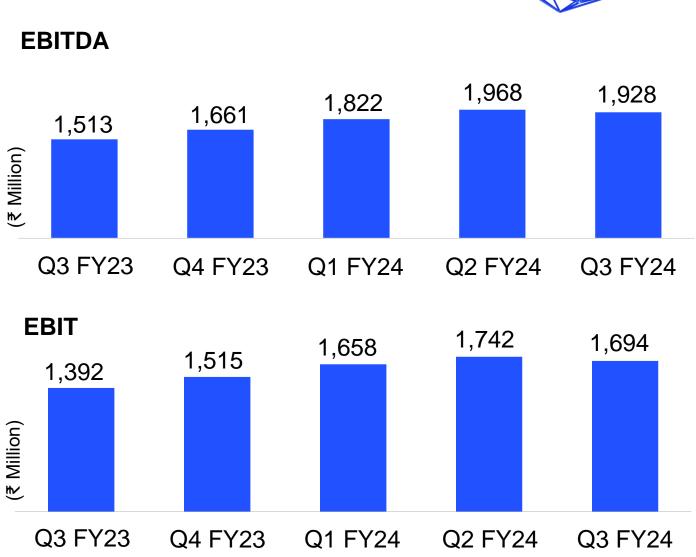




**EBITDA margin** was at **19.2%** in Q3, up 183 bps YoY (seq drop by 28 bps)



Amortization on intangible assets due to acquisition was at ₹28 Mn



# **Strong** cash flow generation



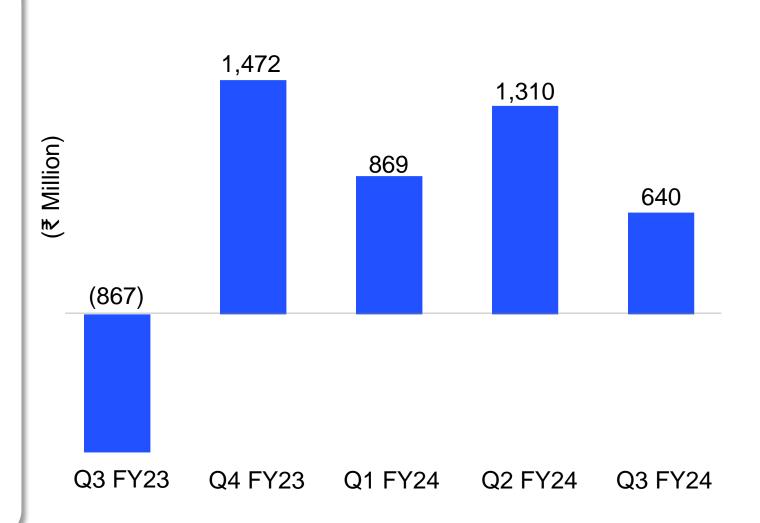


**DSO up by 2 days** to 77 in Q3. Capital expenditure for the quarter was at ₹ 442 Mn mainly spent towards **our platforms** 



Tax payouts remain **consistent** 





#### **Net income and EPS**





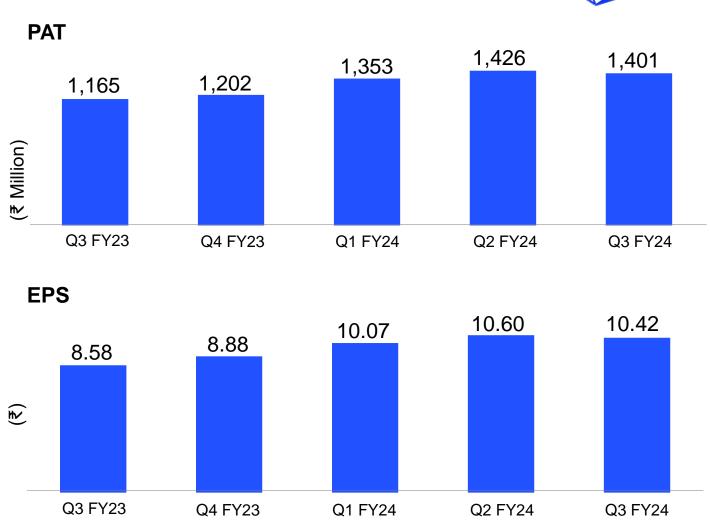
Profit after tax grew by 20% YoY



Effective tax rate for Q3 at 19%



EPS grew by 21.5% YoY, led by profit expansion and benefited by buyback



# Return on capital employed

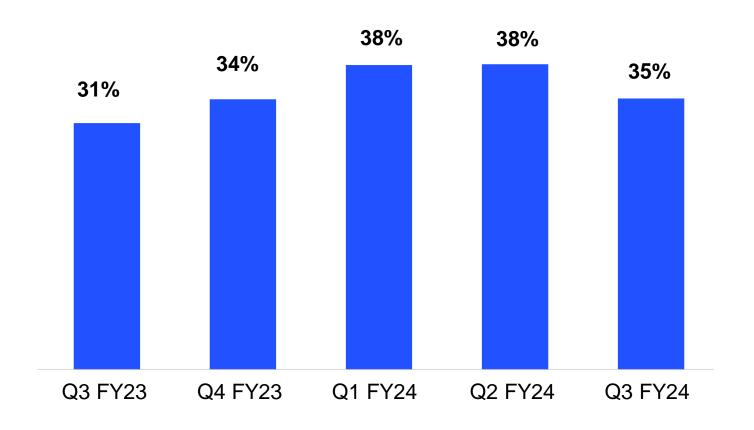


51%

excluding CCE as against 74% last year



ROCE- Return on capital employed; CCE- Cash & cash equivalents



# **Strong balance sheet**



₹18,904 Mn

Strong Equity and Reserves

₹6,162 Mn

Cash & cash equivalents

**51%** 

ROCE (excluding cash & cash equivalents)

**Debt Free** 

# Appendix I – Detailed FS

# Profit & Loss Q3 FY24



In ₹ Million, unless otherwise stated	Q3 FY24	Q3 FY23	Δ %	<b>Q2 FY24</b>
Revenue from operations	10,026	8,696	15	10,086
Cost of services	(7,327)	(6,528)	12	(7,324)
Gross profit	2,699	2,168	24	2,762
Operating expenses	(771)	(655)	18	(794)
EBITDA	1,928	1,513	27	1,968
Depreciation & amortization	(234)	(122)	92	(226)
EBIT	1,694	1,391	22	1,742
Finance cost	(17)	(2)	704	(18)
Other income	51	61	(16)	63
Profit before taxes	1,728	1,450	19	1,787
Tax expense (including deferred tax)	(327)	(285)	15	(362)
Profit after tax	1,401	1,165	20	1,425
Earning per share	10.42	8.58	22	10.60
Weighted average shares outstanding	134	136	-	134

# **Unaudited Balance Sheet Dec 31, 2023**

In ₹ Millions, unless	Dec 31,	Mar 31,	In ₹ crores, unless	Dec 31,	Mar 31,
otherwise stated	2023	2023	otherwise stated	2023	2023
ASSETS			<b>EQUITY AND LIABILITIES</b>		
Non-current assets			Equity share capital	134	134
Property, plant and equipment	2,122	1,659	Other equity	18,770	15,041
Platforms	722	874	Total equity	18,904	15,175
Customer Relationships	388	133			10,170
Tradename	41	2	Financial liabilities	0	
Technology & Software	290	0	Lease liabilities	602	732
Non-Compete	21	25	Other financial liabilities	9	8
Intangible assets underdevelopment	971	566	Provisions	18	18
Goodwill	2,639	1,346	Other non-current liabilities	7	6
Right-of-use-lease assets	665	797	Total Non-current Liabilities	636	764
Capital work in progress	135	78		030	704
Financial assets	283	149	Current liabilities		
Deferred tax assets (net)	414	363	Trade payables	7,178	5,386
Other non-current assets	838	786	Lease liabilities	148	94
Total non-current assets	9,529	6,777	Other financial liabilities	3,525	2,443
Trade receivables	9,191	5,700	Other current liabilities	43	203
Cash and bank balances	6,162	7,116	Short term provisions	86	13
Other Financial assets	5,445	4,203	<u> </u>		
Other current assets	487	330	Liabilities for current tax (net)	293	48
Total current assets	21,285	17,348	Total Current liabilities	11,274	8,187
TOTAL ASSETS	30,814	24,126	TOTAL EQUITY AND LIABILITIES	30,814	24,126

# Condensed Cash flow



In ₹ Millions, unless otherwise stated	Q3 FY24	<b>Q2 FY24</b>
Cash flow before changes in working capital	1,945	2,055
Changes in working capital	(677)	(161)
Cash generated from operations	1,268	1,894
Taxes	(186)	(291)
Cash flow from operating activities	1,082	1,603
Net investments in tangible and intangible assets	(442)	(292)
Interest and other income	44	48
Investment in subsidiary	-	(3,737)
Cash flow from investing activitiess	(398)	(3,981)
Borrowings	-	(33)
Dividend paid	-	(538)
Interest paid on lease liabilities	(3)	(90)
Cash flow from financing activities	(3)	(661)
Cash flow for the period	681	(3,039)
Cash and cash equivalents at the beginning of period	5,451	8,039
Forex Fluctuations	30	(55)
Cash Acquired on ValueFirst Acquisition	-	506
Cash and cash equivalents closing balance	6,162	5,451

# Free cash flow



In ₹ Million, unless otherwise stated	Q3 FY24	Q3 FY23	Δ %	Q2 FY24
Operating cash flow	1,082	(608)	278	1,601
Capital expenditure	(442)	(259)	71	(292)
Free cash flow	640	(867)	174	1,310
Free cash flow in percent of total revenue	6%	(5%)	-	13%
Free cash flow as % of PAT	46%	(38%)	-	93%

# Appendix II – About us

## We continue to disrupt the market through tech led greenfield innovations

## Multiple cutting-edge technologies leveraged across our platforms

#### 1. Engage



#### 2. Communicate



#### 3: Protect



4: Experience





#### AI enabled customer insights to acquire customers



**₩** Big data and AI/ML capabilities to enable personalization at scale



**Predictive AI &** recommendation **engine** to ensure targeted propositions for increased customer stickiness



End to end **secure** dual encryption standard using cryptographic algorithms (ciphered text)



**Blockchain built** using Hyperledger Fabric 1.4 to provide Single Source of Truth (SSOT) for all communication



4 proprietary AI/ML engines leveraging Web of Trust, Convolutional **Neural Network**, NLP, and deep learning resulting in a False positive rate of <0.5% and latency of <20 m/s



<sup>০ □ △</sup> ডেল্ড Usage of **cognitive** computing, honeypots, AI & ML to eliminate unregistered telemarketers



#### **Single API**

for seamless omni-channel experience

across all forms of communications (SMS, voice, OTT and advanced channels etc.)

### Our platforms of pride!

#### **TRUBLOQ**

Developed world's largest **blockchain** based platform to prevent spam

Serving 3 out 4 large telcos in India and both telcos in UAE

## WISELYATP

First of its kind AI/ML platform for curbing smishing

First closure of commercial contract with a bank in India

All figures in ₹ Mn

Great Financial Track Record

We continue to deliver over the last 5 years



**7,916**Revenues 2018

~4X

33,546
Revenues 2023



652
EBITDA 2018

~9x

5,879 EBITDA 2023



**191** PAT 2018

~23X

4,476
PAT 2023

# Wisely is our platform of platforms across all 4 parts of the value chain addressing needs of multiple C-suite buying centers

Primary buying center

Secondary buying center

#### 1: Engage

Intelligence led promo solutions for sharper customer targeting

a Wisely Engage

Chief Marketing Officer

Chief Digital Officer

#### 3: Protect

Al enabled solutions to curb phishing and leakages

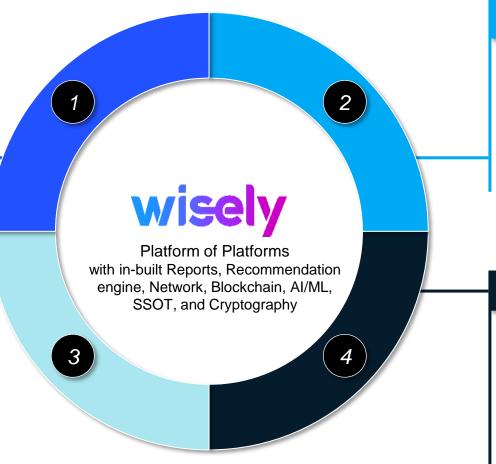
- Wisely Anti-Phishing Technology **Platform**
- Wisely Network

CISO: Chief Risk officer

Chief Digital Officer

Chief Marketing Officer

Currently TRUBLOQ comes under Comply



#### 2: Communicate

Blockchain based omni-channel CPaaS platform; DLT scrubbing

- Wisely Communicate
- Wisely Trublog

Chief Technology Officer

CISO: Chief Risk officer

Chief Operating Officer

Chief Marketing Officer

Customer Service head

#### 4: Experience

Omni-channel solutions to deliver differentiated experience and customer value

f Wisely OTT

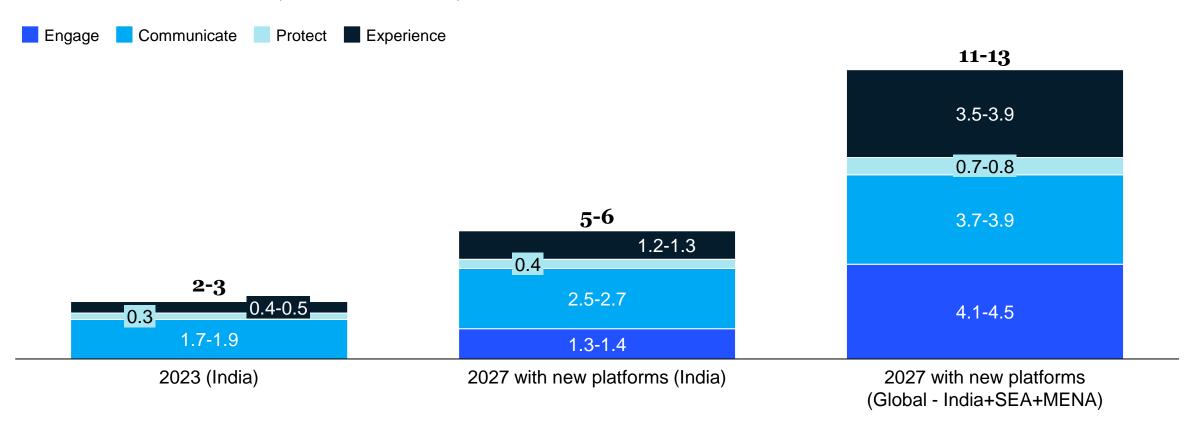
Chief Marketing Officer

Chief Operating Officer

6 platforms currently and more to come

## These platforms represent a large and growing TAM opportunity

#### **Total addressable market** (CY'23 to 27, USD Bn)



# Wisely ATP - first of its kind anti-smishing platform

AI/ML led solution to identify SMS phishing in real time, prevent the message from being delivered, eliminate the root cause



# A. Real time



#### **B. Scalable**

1 trillion +

Potential processing capacity over a year



#### C. Cutting edge tech

AI/ML, NLP, deep learning, WOT, CNN etc.



# D. 99% Gold standard efficacy



# **Customer adoption**

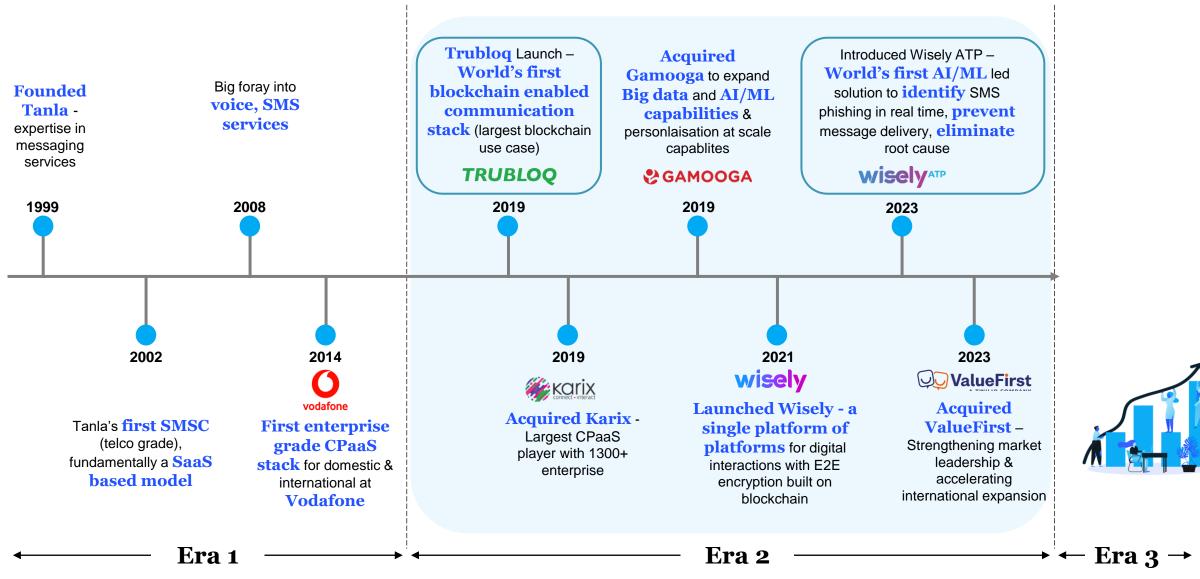


#### **Success Markers**

- 1 Showcased to 5 regulators globally
- 2 Success tested with TRAI; demonstrated solution prowess during 3-month regulatory sandbox
  - 99%+ identification and prevention of smishing attacks targeted at users
- 3 POC's successfully completed with 3 leading private banks:
- 4 First closure of commercial contract with a bank in India
  - Accelerating our GTM with other enterprises

<sup>1.</sup> From eight weeks POC with one of the largest publicly listed banks in India

# Tanla is now at its next inflection point



# Our digital platforms are deeply embedded across the digital

#### interaction value chain

(xx) Year of acquisition/launch

# Engage across customer lifecycle



#### Communicate



#### **Protect**



(2015)

#### Experience



1 Acquire
2 Engage
3 Retain

Ensuring user privacy and spam prevention along with adherence to local and global laws for all communications e.g., TCCCPR, GDPR End-to-end encrypted network scalable on demand with highly reliable delivery Omnichannel interactions across multiple channels and partners



#### **Enterprises**

Engage: GAMOOGA (2019)

**Big data** and **Al/ML** capabilities: Personalization at scale

**Retain:** Predictive AI (2022) & recommendation engine<sup>1</sup>

Targeted propositions for customer stickiness and loyalty

#### **TRUBLOQ**

(2019)

Developed **World's largest blockchain**based platform to prevent spam

Serving 3 out 4 large telcos in India and both telcos in UAE

#### **Communicate**

Single platform of platform for E2E solving all of enterprise needs

# Deep network integration

Unique solution: Integrated AI based firewall, deeply embedded network elements

6 SMSC deployments with 20k TPS capacity

#### **ATP**

World's first Al/ML led solution to identify and prevent SMS phishing in real time & eliminate root cause

#### OTT

(2022)

**Single API** for all normal & advance channel of communications

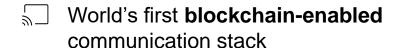


**Users** 

# Trubloq | Game changing innovation – Blockchain powered communication stack

#### **Tanla's Solution**

**DLT** system (Distributed Ledger Technology) to arrest **Spam** 



- Usage of cognitive computing, honey-pots, Al & ML to eliminate unregistered telemarketers
- Engineered for universal compatibility with both legacy and ledger-based blockchain protocols

Impact



**User Impact** 

1 bn+ users touched



**Business Impact** 



Out of 4 Indian top telcos served

50K+ enterprises

100%





**UAE** traffic

90 Bn+

Volume in Q3



**Financial Impact** 

15% CAGR over past three years

95%+ gross margin

# We are a platform company operating at above Rule of 60

Characteris	stics	Evidence	Outcome
	High margin profile	IP led platforms – 80%+ Gross Margin and 60%+ EBIT	
	Deeply embedded with customers	Address needs of multiple buying centres  125% of NRR	Rule of 60 22% YoY revenue growth
	Monetization at Scale	100% of our platform revenue operates at SaaS business models: per user, per transaction or subscription	73% EBIT margin
	Revenue predictability	20%+ YoY growth in gross profit for 14 consecutive quarters	We are currently operating at close to rule of 100

# Our customers love us in India and beyond

#### We are the player of choice in India...





of total revenues contributed by 50 of our top 100 customers, retained for more than 5 years







# ... and serve global giants in 4 regions

USA & Global Tech giants

**SEA** 



Middle East









# Our market leadership in enterprise communication (1/2)

# **Undisputed market leadership**



# Unmatched scale with 35% CPaaS market share

- 5% increase post ValueFirst acquisition
- ~45% share in SMS NLD market

#### Player of choice across industry

- 2000+ customers across industries
- 8 of Top 10 brands served across banking,
   Insurance, Retail, E-Comm, Travel & Digital Natives

#### Largest government partner

Multiple campaigns supported









## **High Customer Stickiness**



#### 50 of Top 100 accounts > 5 years

- Double digit growth in every customer cohort since inception
- **100+ API's** integrations within a single enterprises across different ecosystems

#### **Customized to serve enterprise needs**

- Deeply integrated, with all major CRM systems across verticals to enable omnichannel communication
- 10,000 customized APIs to integrate with customers
- 1000+ bank-specific use cases supported

# Our market leadership in enterprise communication (2/2)

#### Tech. backed use cases



# AI/ML based solutions developed for a leading bank

Impact:
 2X increase in loyalty (offers availed) for the bank

#### **Context**

- Automated relevant promotional messages based on user card swipe activity
- In house **ML capabilities** leveraged to trigger targeted offer to users basis transaction amount, location, and card type

#### **Newer Channels**



#### Turbo charging our growth

- ~4X YoY growth in Q3 from WhatsApp

#### Serving enterprise curated needs

- **Commerce on WhatsApp:** Enabled cab booking over WhatsApp for a seamless consumer journey