



The Secretary
 BSE Limited
 Phiroze Jeejeebhoy
 Towers, Dalal Street
 Fort, Mumbai - 400 001

The Manager
 Listing Department
 National Stock Exchange of India Limited
 Exchange Plaza, 5th Floor
 Plot No. C/1, G Block, Bandra-Kurla Complex
 Bandra (E), Mumbai - 400 051

Sub: Analyst Call Presentation

Ref: Regulation 30 of SEBI (Listing Obligations and Disclosure Requirements) Regulations, 2015

Dear Sir/Madam,

Pursuant to Regulation 30 of the SEBI (Listing Obligations and Disclosure Requirements) Regulations, 2015, we herein enclose copy of Analyst Call Presentation for quarter and nine-months ended 31st December, 2021.

Yours faithfully,

For Britannia Industries Limited

T V Thulsidass Company Secretary

Membership No.: A20927

Encl: as above

Britannia Industries Limited
Executive Office: Prestige Shantiniketan, The Business Precinct,
Tower C, 16th & 17th Floor, Whitefield Main Road, Mahadevapura Post,
Bangalore - 560048. Tel: 080 39400080 Fax: 080 25063229

www.britannia.co.in CIN: L15412WB1918PLC002964 Registered Office: 5/1A, Hungerford Street, Kolkata - 700 017, West Bengal



Analyst Meet/ Q3'21-22 Results/ Conference Call 31 January 2022

BRITANNIA Disclaimer / Safe Harbor Statement

This presentation may contain statements which reflect Management's current views and estimates and could be construed as forward-looking statements. The future involves risks and uncertainties that could cause actual results to differ materially from the current views being expressed. Potential risks and uncertainties include factors such as general economic conditions, commodities and currency fluctuations, competitive product and pricing pressures, industrial relations and regulatory developments.

BRITANNIA

High Double-digit growth, Market Share gains amidst an inflationary environment...





BRITANNIA We continued to focus on our strategic planks

Striving for profitable growth

#1 Distribution & Marketing



#2 Cost Focus



#3 Brand Building



#4 Adjacent Business



#5 Sustainability





BRITANNIA 1A. Marketing activities during the quarter

50-50 Potazos National scaleup (Thematic)



NC Snacker Cracker



MarieGold - My startup 3.0



Milk Bikis Atta - Rest of India



Tiger Krunch Thematic



Key Promotions



Layer cake - Thematic on Air



Pure Magic Chocolush

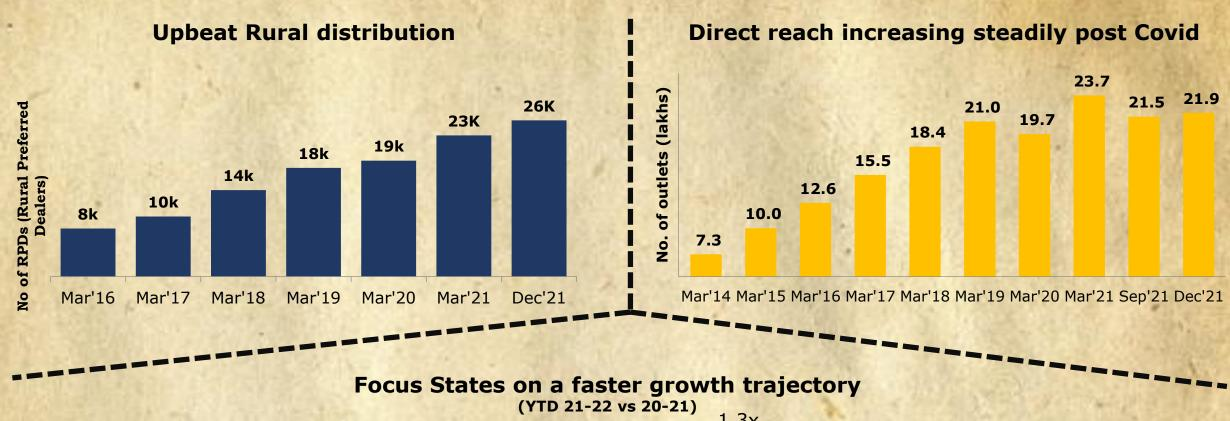


Christmas Cake



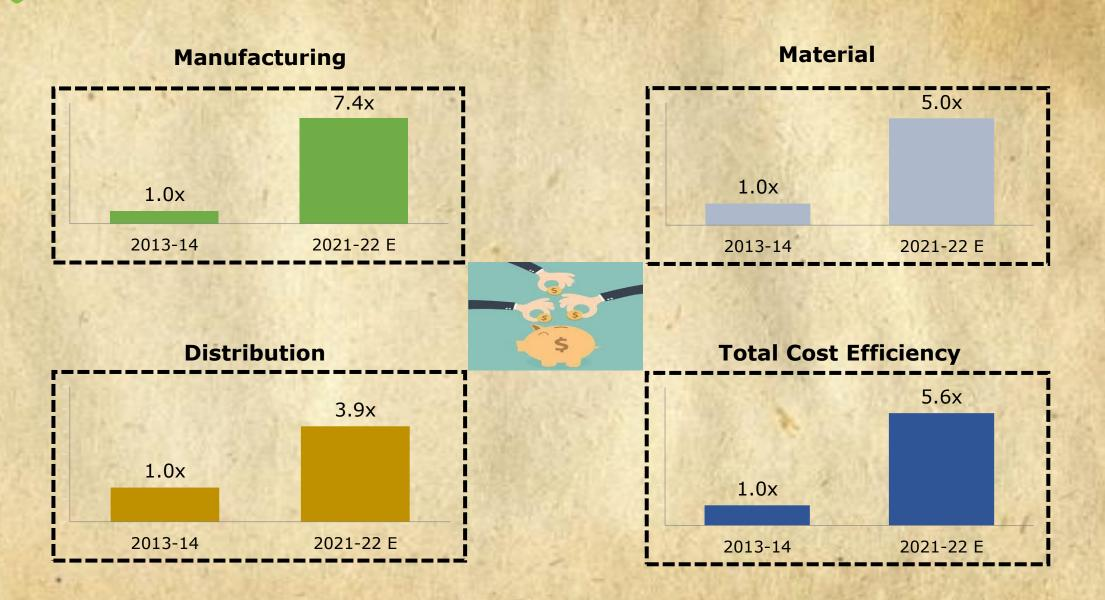


1B. Driving efficiency in distribution






BRITANNIA 2. Cost efficiencies across functions





BRITANNIA 3. Bringing exciting goodness in Good Day

Every pack carries multiple smile designs




Concept of 'multiple smiles in a pack'- first time ever in category

Each SKU carries 4 different smiles on the pack



Innovative Print Campaign using AR technology





AR technology helped 'build customization to each consumer' - Use of Digital + Print

New TVC to launch the new identity



Use of Innovation to communicate multiple smiles via Outdoor



Clutter breaking assets & visibility across MT & E-com Platform







4. Adjacent Businesses on strong footing...



Healthy growth with consistent margin delivery in Bread and Rusk



2x growth in Dairy Drinks this year



Local operations commenced in Uganda and Egypt



Strong growth in Croissant in the present markets



Milk collection increased from 35,000 to 60,000 litres per day, with increase in farmers from 1500 to 2500 this year



Nepal continues to grow handsomely with healthy margins



5. Sustainability - Programs and journey so far...

Pillar		Programs	Status vs Target
<u>o</u>	1	50% women (incl. contract) at facility level by Mar'2024	42% as on date
People	2	1,00,000+ beneficiaries to be reached through Britannia Nutrition Foundation by Mar'2022	1,15,000 beneficiaries as on date
Ŋ	3	60% renewable electricity by Mar'2024	On-track
Resources	4	Eliminate 20,00,000 Kg of plastic trays by Mar'2023	On-track
Resc	5	Water consumption to be reduced by 30% through recycling and reuse by Mar'2024	On-track
wth	6	6% reduction in sodium by Mar'24	On-track
Growth	7	8% reduction in sugar by Mar'2024	On-track
nce	8	Targeting 2nd or 3rd quartile in the S&P Global CSA (DJSI) in food products sector this year	3 rd quartile
Governance	9	3 ESG Policies-Sustainability policy, Human Right Policy, Vendor Code of Conduct	Done
	10	ESG metrics integrated into 'ExCom' KPIs	Done



- > Current year DJSI rating = 37 (>3x jump from previous rating)
- In the 76th percentile in India!
- 3rd position amongst **FMCG** peers

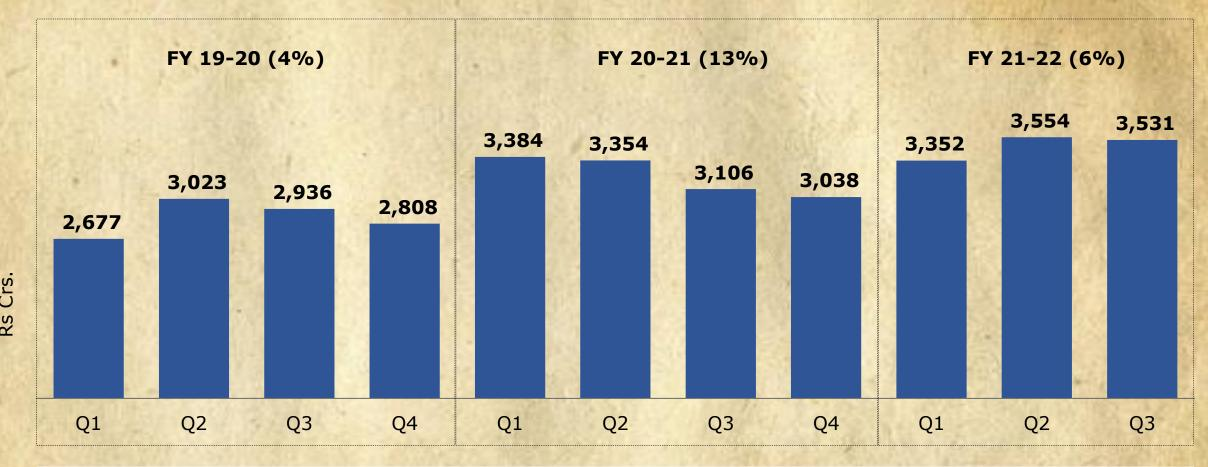


Q3'22 Financials



Consolidated NSV

Healthy growth across Businesses and Channels helps deliver 14% growth YoY...



	Q1	Q2	Q3	Q4	Q1	Q2	Q3
Growth%	26%	11%	6%	8%	-1%	6%	14%
24 month growth%	34%	17%	10%	10%	25%	18%	20%



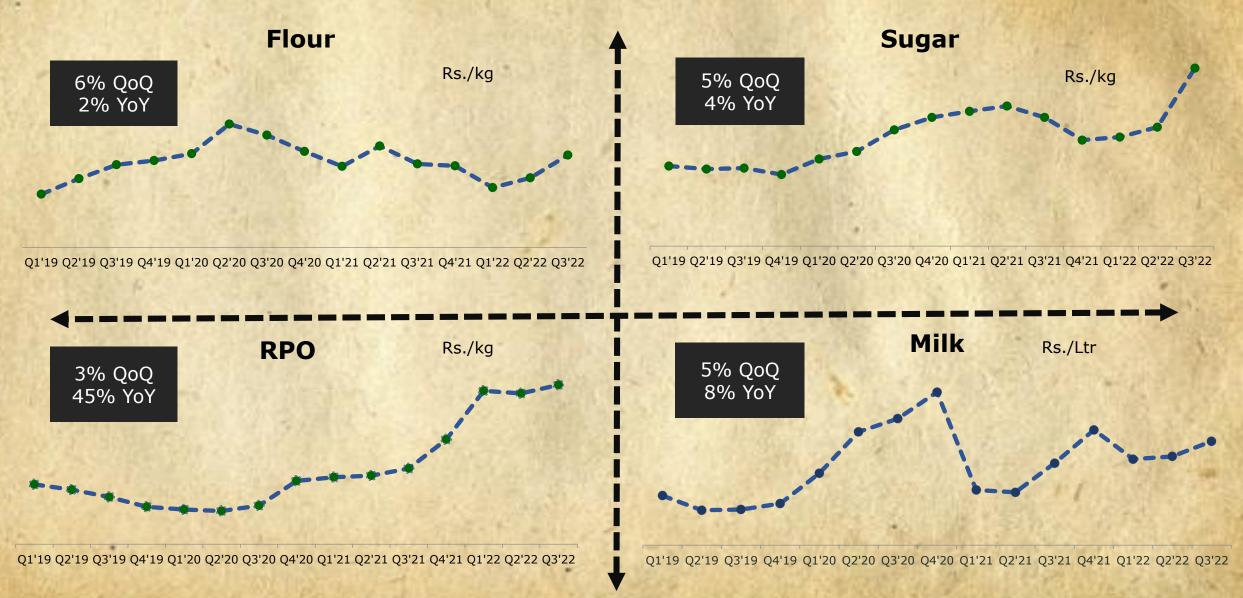
Global inflationary scenario persists...

Global Commodity Indices

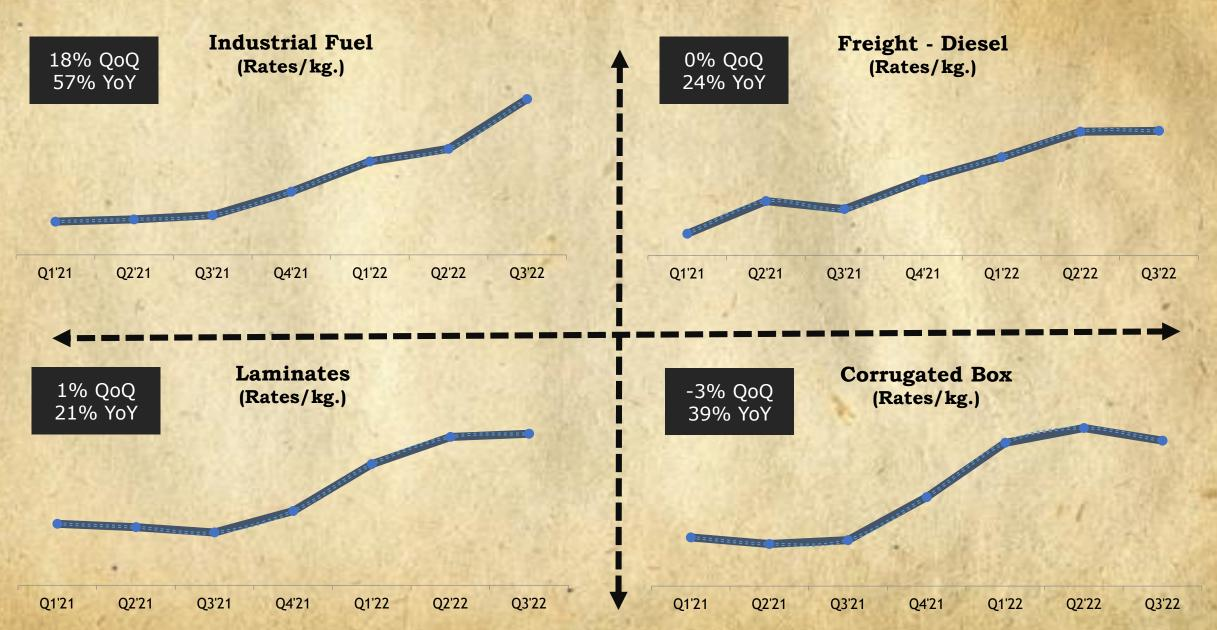




Our commodities saw QoQ inflation of ~4% & YoY inflation of ~20% during the quarter...



Inflation in other commodities added to margin pressure...





Our response to inflationary pressure

Value creation for Consumers

Controlled
Discretionary
spends

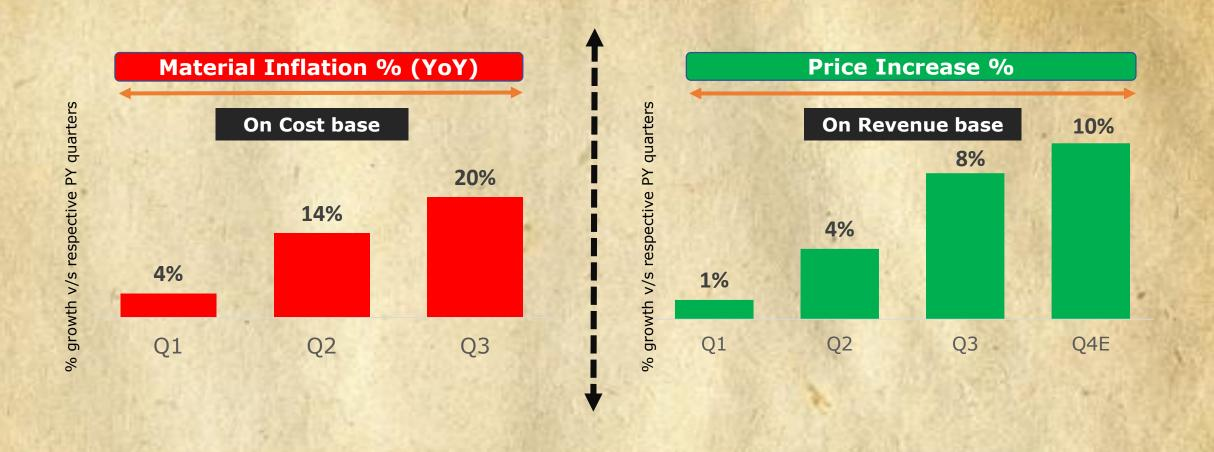
Cost Efficiency Program

Price increases

- Focused A&P
- Controlled OH
- Leveraged fixed costs
- Accelerated program
- > IT transformation

- Judicious price increase
- > Ahead of competition

Price increase vs Material inflation...



- > Price increases actioned along with cost efficiencies have addressed inflation impact till Q2'22.
- > Consistent sequential inflation being witnessed & we are evaluating actions to address this.



BRITANNIA Key Financial Lines – Consolidated (Reported)

		Q3′21-22		YTD 21-22			
Particulars	Rs Crs	YOY Growth %	24 month Growth %	Rs Crs	YOY Growth %	24 month Growth %	
Net Sales	3,531	14%	20%	10,436	6%	21%	
Operating Profit	489	-13%	7%	1,502	-19%	20%	
Profit Before Tax	505	-18%	2%	1,559	-23%	12%	
Profit After Tax (Owner's share)	371	-19%	0%	1,145	-24%	11%	

Particulars	12-13	13-14	14-15	15-16	16-17	17-18	18-19	19-20	20-21	YTD Dec'21
Profit from Operations%	5.7%	8.0%	9.3%	13.2%	12.9%	13.8%	14.3%	14.5%	17.9%	14.4%
Profit before Tax%	5.8%	8.3%	12.2%	14.7%	14.5%	15.4%	16.1%	16.1%	19.5%	14.9%
Profit after Tax%	4.2%	5.8%	8.9%	9.9%	9.9%	10.2%	10.6%	12.3%	14.5%	11.0%

Source: Company Financials - Consolidated Results