

### NITIN SPINNERS LTD.



NITIN

REF: NSL/SG/2022-23/ Date: 06.08.2022

BSE Ltd.

Phiroze Jeejeebhoy Towers

**Dalal Street** 

Mumbai - 400 001

Company Code - 532698

National Stock Exchange of India Ltd.

Exchange Plaza, C-1, Block G,

Bandra Kurla Complex,

Bandra (E),

Mumbai - 400 051.

Company ID - NITINSPIN

Sub.: <u>Investors' Presentation on the Financial Results for the Quarter ended 30<sup>TH</sup> June, 2022 in pursuant to Regulation 30 of the SEBI (Listing Obligation and Disclosure Requirements) Regulations, 2015</u>

Dear Sir/ Madam,

Pursuant to the provisions of Regulation 30 of the SEBI (Listing Obligation and Disclosure Requirements) Regulations 2015, please find attached copy of Investors' Presentation on the Financial Results for Quarter ended 30<sup>th</sup> June, 2022. The same is also available on the website of the Company www.nitinspinners.com.

This is for your information & records please.

Thanking you, Yours faithfully,

For-Nitin Spinners Ltd.

(Sudhir Garg)

Company Secretary & GM (Legal)

M.No. ACS 9684

CIN.: L17111RJ1992PLC006987

Regd. Office & Plant: 16-17 Km. Stone, Chittor Road, Hamirgarh, Bhilwara (Raj.) 311 025

Tel.: 286110 to113, Fax: 91-1482-286114 & 117

E-mail: nsl@nitinspinners.com, Website: www.nitinspinners.com











#### Safe Harbour



This presentation and the accompanying slides (the "Presentation"), which have been prepared by **Nitin Spinners Limited** (the "Company"), have been prepared solely for information purposes and do not constitute any offer, recommendation or invitation to purchase or subscribe for any securities, and shall not form the basis or be relied on in connection with any contract or binding commitment what so ever. No offering of securities of the Company will be made except by means of a statutory offering document containing detailed information about the Company.

This Presentation has been prepared by the Company based on information and data which the Company considers reliable, but the Company makes no representation or warranty, express or implied, whatsoever, and no reliance shall be placed on, the truth, accuracy, completeness, fairness and reasonableness of the contents of this Presentation. This Presentation may not be all inclusive and may not contain all of the information that you may consider material. Any liability in respect of the contents of, or any omission from, this Presentation is expressly excluded.

Certain matters discussed in this Presentation may contain statements regarding the Company's market opportunity and business prospects that are individually and collectively forward-looking statements. Such forward-looking statements are not guarantees of future performance and are subject to known and unknown risks, uncertainties and assumptions that are difficult to predict. These risks and uncertainties include, but are not limited to, the performance of the Indian economy and of the economies of various international markets, the performance of the industry in India and world-wide, competition, the company's ability to successfully implement its strategy, the Company's future levels of growth and expansion, technological implementation, changes and advancements, changes in revenue, income or cash flows, the Company's market preferences and its exposure to market risks, as well as other risks. The Company's actual results, levels of activity, performance or achievements could differ materially and adversely from results expressed in or implied by this Presentation. The Company assumes no obligation to update any forward-looking information contained in this Presentation. Any forward-looking statements and projections made by third parties included in this Presentation are not adopted by the Company and the Company is not responsible for such third-party statements and projections.



# Q1FY23 Performance Highlights

### Financial Highlights



### Q1FY23

**REVENUE** 

Rs. 709 CRS.

**EBITDA** 

Rs. 109 CRS.

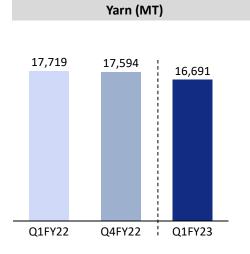
EBITDA Margin 15.4%

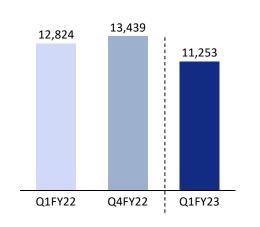
PAT
Rs. 66 CRS.
PAT Margin
9.3%

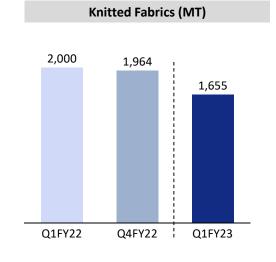
EPS Rs. 11.66 per share

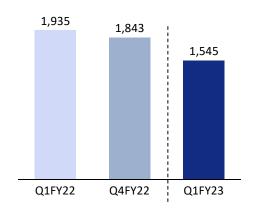
### Production and Sales Volumes



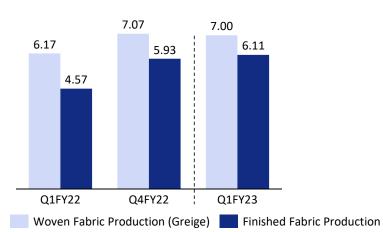


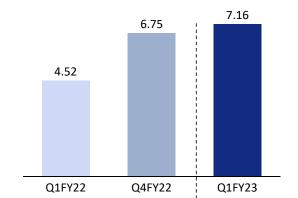






#### Woven & Finished Fabric (Mn Mtrs)

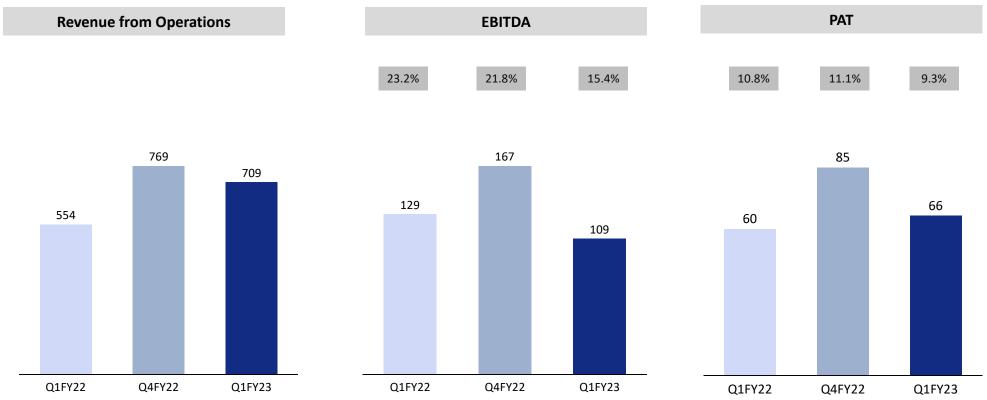




### Financial Highlights



(Rs. in Crores)



### Revenue Break-Up

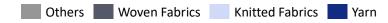


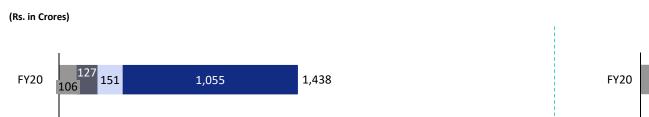


(in %)

19%

9%






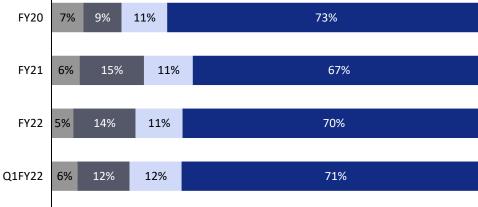
1,095

1,624


1,878



Q1FY23



65%



105 241 183

387

391

293

554

FY21

FY22

Q1FY22

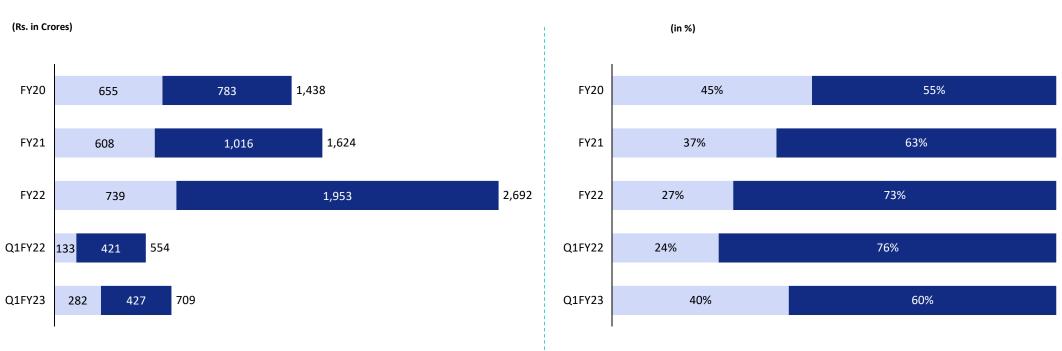
- Increasing share of Fabrics in Overall Portfolio
- Consistent improvement in Woven Fabrics sales

### Revenue Break-Up









### Profit and Loss Statement

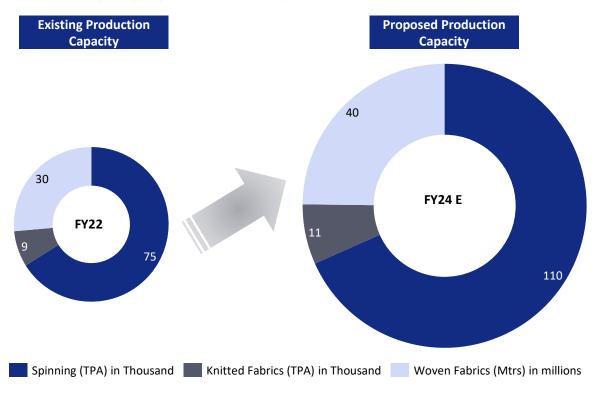


Particulars (Rs. Crores)	Q1FY23	Q1FY22	YoY	Q4FY22	QoQ	FY22
Total Revenue	708.83	553.64	28%	769.07	-8%	2692.32
Cost Materials Consumed	539.29	327.08		474.29		1570.35
Change in Inventories	-73.85	-41.14		-19.27		-94.14
Total Overheads	465.44	285.94		454.82	2%	1476.21
Gross Margin	243.39	267.70	-9%	314.25	-23%	1216.11
Gross Margin (%)	34.3%	48.4%		40.9%		45.2%
Employee Expenses	34.84	33.12		32.45		132.73
Other Expenses	99.61	105.96		114.36		431.76
EBITDA	108.94	128.62	-15%	167.44	-35%	651.62
EBITDA Margin (%)	15.4%	23.2%	-786bps	21.8%	-640bps	24.2%
Depreciation	21.78	22.25		21.51		87.41
Other Income	0.82	0.22		0.52		1.84
EBIT	87.98	106.59	-17%	146.45	-40%	566.05
EBIT Margin (%)	12.4%	19.3%		19.0%		21.0%
Finance Cost	11.46	13.70		14.01		55.34
Profit Before Tax & Exceptional items	76.52	92.89	-18%	132.44	-42%	510.71
Exceptional items	-	-		-		-4.54
Profit Before Tax	76.52	92.89	-18%	132.44	-42%	506.17
Profit Before Tax%	10.8%	16.8%		17.2%		18.8%
Tax	10.94	32.88		46.97		180.03
Profit After Tax	65.58	60.01	9%	85.47	-23%	326.14
PAT Margin (%)	9.3%	10.8%	-159bps	11.1%	-186bps	12.1%
EPS (As per Profit after Tax)	11.66	10.67		15.20		58.01
Cash EPS	15.54	14.63		19.03		73.56

### Pursuing Sustainable Growth

# NITIN

#### Capacity expansion at a total project cost of ~Rs. 955 crores



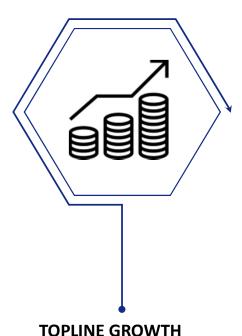
Addition of 1.55 lac equivalent spindles thereby increasing total number of equivalent spindlage from ~3.32 lac to ~4.87 lac (Spindles & Rotors) along with additional capacities of knitting and weaving

#### On The Path of Growth

- Capacity expansion across all the segments Spinning,
   Knitting, weaving and Finishing
- Strengthen company's market position and widen the product portfolio
- Increase our presence in cotton blended Yarns and fabrics
- Capture the benefit of growing market opportunity in international as well as domestic markets
- Eligible for Interest Subsidy and other benefits under
   Rajasthan Investment Promotion Scheme (RIPS)
- Benefit of competitive cost advantage and economies of scale
- Expansion plans are progressing as per schedule

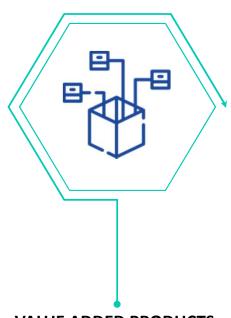
### Way Forward





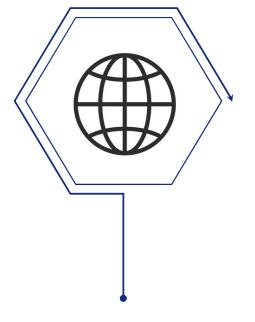
### Strive to maintain topline growth

momentum by optimizing capacity utilisation




#### **VALUE ADDED PRODUCTS**

Look forward to enhance valueadded products in our portfolio and continue to yield higher profitability



#### **GEOGRAPHICAL EXPANSION**

Continue to innovative and explore newer markets across the geographies



#### **DE-BOTTLENECKING FACILITIES**

Focus on debottlenecking our existing manufacturing facilities to increase the production base



## **COMPANY OVERVIEW**

### Company Overview











# India's Leading manufacturer of Cotton & Blended Yarn, Knitted Fabrics, Greige & Finished Woven Fabrics



Established in 1992 Headquartered in Bhilwara (Rajasthan)



Plants located at Bhilwara & Chittorgarh, Rajasthan



Experienced promoters and key executives

Over 5,000+ Employees



Integrated operations with focus on:

- √ Value addition
- ✓ Diversified product range
- ✓ Cost efficiency







Global Presence
Across 50+ countries



FY22 Revenue
Rs. 2,692 Crs
73% Exports
27% Domestic

#### Strategically enhanced production capacities



**Spindles 307,344** 



Rotors 3,488







Yarn

**Knitted Fabric** 

Finished Woven

— Fabrics

**Annual Production Capacity** 

Airjet Weaving Machine 168



Circular Knitting Machine 63

75,000 Tons 8,500 Tons 30 mn Mtrs

### Two Decades And Counting...



1993

1999

2002

Commenced Operations With Open-End Spinning - Installed 384 Rotors with an Investment of Rs. 3 Cr

Total Installed Rotors Reached 1,464

Ventured into Ring Spinning by Installing 14,112 Spindles Forward Integration into Knitted Fabric by Installing 7 Knitting Machines

2008

2007

2006

2005

Expansion of Open-end Spinning by Installation of 2,000 Rotors

Completed Expansion
Program by Installation of
50,400 Spindles, 12 Knitting
Machines

Maiden Public issue -Listed on BSE & NSE – Over-Subscribed 22 Times Ring Spinning Capacity Doubled to 27,216 Spindles and Knitting Machines to 15 Nos

2015

2017

2020

2022

Expansion of Spinning & Knitting Capacity by Installing 72,480 Spindles & 18 Knitting Machines Completed Spinning Expansion By Adding 72,960 Spindles and 14 Knitting Machines Taking Total Spindles to 2,23,056, 2,936 Rotors and 63 Knitting Machines Completed Integrated Textiles Complex at Begun District, Chittorgarh, by setting up 76,992 Spindles for manufacturing Cotton and Blended Yarns, 552 Rotors for Blended Open end Yarn, 168 Air-Jet Weaving Machines along with facilities for Dyeing, Printing and Finishing of Fabrics

Added 7,296 Spindles in June, 2021 Announced ~Rs.955 crs. worth expansion plans across all the segments

### Wide Product Range & End-User Application



#### Yarn

Recognized worldwide as the industry leader for spun yarns, we have enhanced the spinning process at every stage of yarn manufacturing process by investing in cutting-edge technology and innovation.

#### **Knitted Fabric**

The threads produced in our manufacturing unit are converted into high quality Grey Fabrics to meet the rising demand of knitted fabrics in the global apparel industry. We offer fabrics in greige form in tubular and open width in different diameters and gauges

#### **Finished Woven Fabrics**

Complete range of Dyed and Printed Fabrics made out of 100% Cotton and Blends for Fashion, Apparel and Workwear industry in different Finishes and Stretchwear

#### 100% cotton and blended Ring spun combed and carded varns

- Open end yarns
- Compact yarns
- Slub yarns
- Core spun yarns
- Multifold varns
- Yarns made from Supima Giza, Organic, BCI cotton etc
- Yarns made from Recycled fibres
- Count range 6 to 100s

#### Offerings

- Single Jersey
- Open width with Elastene
- 3 t fleece
- Interlock
- Rib etc

- 100% Cotton, Cotton Spandex Fabrics.
- Poly/Cotton, Poly/Cotton Spandex Fabrics.
- RFD, Bleached, Dyed, Print and Yarn Dyed Fabrics with Various Special Finishes like, Teflon, Wrinkle Free
- Water Repellant, Nano Care, Soil Release, Anti Bacteria Finish, Aero Finish, Bio Polish etc.
- Various Weaves -Twills, Gabardines, Broken Twill, Ripstop, Canvas, Mattie's, Ducks, Plain Tussor, Dobby, Cord ,Ottoman, etc.
- Health & Eco Friendly Fabrics made from BCI/Organic Cotton

#### **End-User Applications**



Woven Apparel



Medical Fabrics

Knitted Apparel



**Furnishing Fabrics** 

Tea Bags





**Bed Linen** 

Inner Wear







Comfort Wear





Sports Wear



Hotel Apparel

Fashion and



Uniform



Industrial and **Protective Wear** 





Defence Wear

### Fully equipped to add customer value



#### Strong R&D to ensure international quality

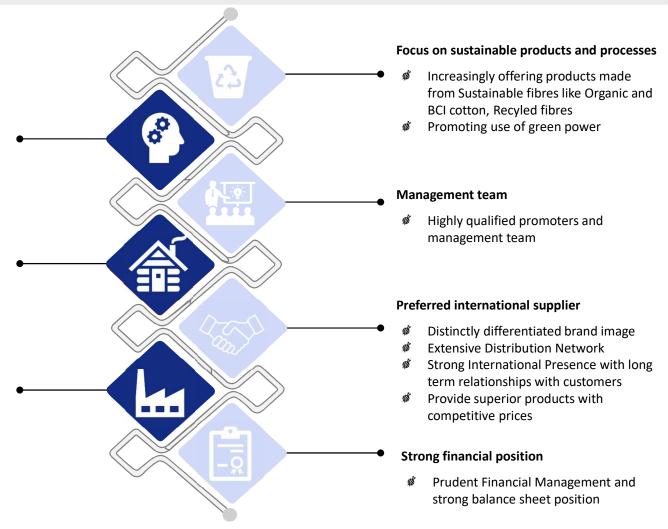
- Well equipped R&D facility and pilot plants to offer wide range of samples
- R&D for developing value-added products has led to value creation for both global and domestic client base

#### **Versatile product mix & innovative offerings**

- Offering complete range of products that fulfills the wide end industry needs and State of Art Fabric Designing facilities helps to develop innovative design
- We aim to become an Integrated Textiles manufacturer by Forward and Vertical integration

#### **Cost efficient operations**

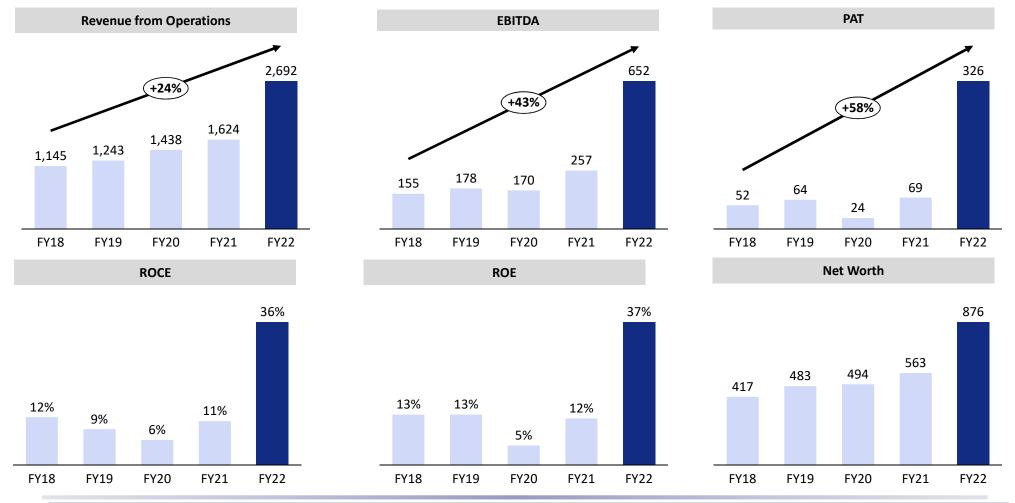
- Efficient Project Execution of large projects leading to savings in capital cost and faster utilization of assets
- Manufacturing plants located on the national highways in cotton growing belt and in proximity to major ports giving logistics and cost advantages



### Historical Financial Highlights



(Rs. in Crores)



#### Accreditations



- The company is having all quality certification as per International Standards
- The company has also been certified by OEKOTex, Global Organic Textile Standard (GOTS) which prescribes standards for the processing of fibres from certified organic agriculture
- The Company is certified with GRS, for use of recycled fibers
- The company has also been authorized to use the SUPIMA trademark, Cotton USA, which also certifies that Company is purchasing, consuming or using yarn or fabric made from America Pima cotton that is grown in the United State of America

### Our Quality Certifications

























### CSR & Sustainability Initiatives



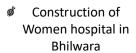












Installation of Solar Rooftop system in Hostel Building Promoting education of differently-abled children, construction of rooms in school Construction of toilets as a part of Swachh Bharat Abhiyan

- Contribution towards
  COVID relief
- Rural development activity by construction of roads drainage system

Contribution to
Confederation of Textiles
industries (CTI) for
cotton development and
research

- Installation of energyefficient equipment
  - Zero liquid discharge system through reutilization of wastewater
- Installation of Solar power plants









### Awards and Recognitions



#### **Texprocil Awards**



**Gold Trophy** for the highest export performance in Cotton Yarn - Counts 51s & above under Category I for the year 2020-21, 2019-20 and silver plaque for the year 2018-19



**Silver Trophy** for the second highest export performance in Cotton Yarn - Counts 50s & below under Category III for the year 2019-20 and bronze trophy under category II for the year 2015-16



Gold Trophy for the highest export performance in Grey fabrics- under Category II for the year 2020-21



**Silver Trophy** for Second Highest Exports in the category of Grey Fabrics for the years 2006-07, 2007-08 and 2017-18 and Bronze Trophy for the years 2010-11, 2014-15 and 2015-16.





#### **Other Recognitions**



Conferred with Rajasthan Energy Conservation Award and won first prize in large scale spinning for the years 2014-15 and 2015-16 and second prize in 2017-18 and 2018-19



State Award for **"Excellence in Exports"** for the years 2007-08, 2010-11, 2013-14 and 2016-17 by the Government of Rajasthan



### For further information, Please Contact:

### **Company:**



CIN: L17111RJ1992PLC006987

Mr. P Maheshwari- CFO

pmaheshwari@nitinspinners.com

www.nitinspinners.com

#### **Investor Relation Advisors:**



CIN: U74140MH2010PTC204285

Ms. Ami Parekh / Ms. Manasi Bodas

ami.parekh@sgapl.net / manasi.bodas@sgapl.net

+91 80824 66052 / +91 98210 43510

www.sgapl.net