

एन एम डी सी लिमिटेड NMDC Limited

(भारत सरकार का उद्यम) (A GOVT. OF INDIA ENTERPRISE)

पंजीकृत कार्यालय : 'खनिज भवन', 10-3-311/ए, कैसल हिल्स, मासाब टैंक, हैदराबाद - 500 028. Regd. Office : 'Khanij Bhavan' 10-3-311/A, Castle Hills, Masab Tank, Hyderabad - 500 028. नेगम पहचान संख्या / Corporate Identity Number : L13100TG1958 GOI 001674

No. 18(1)/2020-Sectt

6th February 2020

- The BSE Limited
 Phiroze Jeejeebhoy Towers,
 Dalal Street, Mumbai- 400001
- The Calcutta Stock Exchange Limited, 7, Lyons Range, Kolkata - 700001
- National Stock Exchange of India Ltd., Exchange Plaza, C-1, Block G, Bandra Kurla Complex, Bandra (E), Mumbai – 400 051

Dear Sir / Madam,

Sub: Corporate Investors Presentation on Company's Performance in the FY 2019-20 (9M) - Reg

Ref: Regulation 30 of SEBI (Listing Obligations and Disclosure Requirements)
Regulations, 2015; Security ID: NMDC

Reference the captioned subject, kindly note that Corporate Investors Presentation on Company's Performance in the FY 2019-20 (9M) has been uploaded on NMDC website, a copy of which is enclosed herewith for kind reference.


Please take note of the above information.

Thanking you

Yours faithfully, For **NMDC Limited**

A S Pardha Saradhi Company Secretary

Encl: As above



Disclaimer

This presentation is issued by NMDC Limited (the "Company") for general information purposes only, without regard to specific objectives, suitability, financial situations and needs of any particular person and does not constitute any recommendation or form part of any offer or invitation or inducement to sell or issue, or any solicitation of any offer to purchase or subscribe for, any securities of the Company, nor shall it or any part of it or the fact of its distribution form the basis of, or be relied on in connection with, any contract or commitment therefor. This presentation does not solicit any action based on the material contained herein. Nothing in this presentation is intended by the Company to be construed as legal, accounting or tax advice.

This presentation has been prepared by the Company based upon information available in the public domain. This presentation has not been approved and will not or may not be reviewed or approved by any statutory or regulatory authority in India or by any Stock Exchange in India. This presentation may include statements which may constitute forward-looking statements. The actual results could differ materially from those projected in any such forward-looking statements because of various factors. The Company assumes no responsibility to publicly amend, modify or revise any forward-looking statements, on the basis of any subsequent developments, information or events, or otherwise.

subsequent developments, information or events, or otherwise.

This presentation contains certain forward-looking statements relating to the business, financial performance, strategy and results of the Company and/or the industry in which it operates. Forward-looking statements are statements concerning future circumstances and results, and any other statements that are not historical facts, sometimes identified by the words "believes", "expects", "predicts", "intends", "projects", "plans", "estimates", "aims", "foresees", "anticipates", and similar expressions. The forward-looking statements, including those cited from third party sources, contained in this presentation are based on numerous assumptions and are uncertain and subject to risks. A multitude of factors including, but not limited to, changes in demand, competition and technology, can cause actual events, performance or results to differ significantly from any anticipated development. Neither the Company nor its affiliates or advisors or representatives nor any of its or their parent or subsidiary undertakings or any such person's officers or employees guarantees that the assumptions underlying such forward-looking statements are free from errors nor does either accept any responsibility for the future accuracy of the forward-looking statements contained in this Presentation or the actual occurrence of the forecasted developments. Forward-looking statements speak only as of the date of this presentation. As a result, the Company expressly disclaims any obligation or undertaking to release any update or revisions to any forward-looking statements in this presentation as a result of any change in expectations or any change in events, conditions, assumptions or circumstances on which these forward looking statements are based.

The information contained in these materials has not been independently verified. None of the Company, its Directors, Promoter or affiliates, nor any of its or their respective employees, advisers or representatives or any other person accepts any responsibility or liability whatsoever, whether arising in tort, contract or otherwise, for any errors, omissions or inaccuracies in such information or opinions or for any loss, cost or damage suffered or incurred howsoever arising, directly or indirectly, from any use of this document or its contents or otherwise in connection with this document, and makes no representation or warranty, express or implied, for the contents of this document including its accuracy, fairness, completeness or verification or for any other statement made or purported to be made by any of them, or on behalf of them, and nothing in this document or at this presentation shall be relied upon as a promise or representation in this respect, whether as to the past or the future. Past performance is not a guide for future performance. The information contained in this presentation is current, and if not stated otherwise, made as of the date of this presentation. The Company undertake no obligation to update or revise any information in this presentation as a result of new information, future events or otherwise. Any person/ party intending to provide finance/ invest in the shares/ businesses of the Company shall do so after seeking their own professional advice and after carrying out their own due diligence procedure to ensure that they are making an informed decision.

This presentation is strictly confidential and may not be copied or disseminated, in whole or in part, and in any manner or for any purpose. No person is authorized to give any information or to make any representation not contained in or inconsistent with this presentation and if given or made, such information or representation must not be relied upon as having been authorized by any person. Failure to comply with this restriction may constitute a violation of the applicable securities laws. This presentation is not intended for distribution or publication in the United States. Neither this document nor any part or copy of it may be distributed, directly, or indirectly, in the United States. The distribution of this document in certain jurisdicticated by law and persons in to whose possession this presentation comes should inform themselves about and observe any such restrictions. By reviewing this presentation, you agree to be bound by the foregoing limitations. You further represent and agree that (i) you are located outside the United States and you are permitted under the laws of your jurisdiction to receive this presentation or (ii) you are located in the United States and are a "qualified institutional buyer" (as defined in Rule 144A under the Securities Act of 1933, as amended (the "Securities Act").

This presentation is not an offer to sell or a solicitation of any offer to buy the securities of the Company in the United States or in any other jurisdiction where such offer or sale would be unlawful. Securities may not be offered, sold, resold, pledged, delivered, distributed or transferred, directly or indirectly, in to or within the United States absent registration under the Securities Act, except pursuant to an exemption from, or in a ranscription for the registration requirements of the Securities Act and in compliance with any applicable securities laws of any state or other jurisdiction of the United States. The Company's securities have not been and will not be registered under the Securities Act.

FY20 (9M) financial scorecard

Strong Performance despite non operation of DIOM



Revenue

Rs. 8512 cr

@ Avg. Realisation of Rs. 3670 per ton for iron ore

Similar to CPLY of Rs. 8509 crore, @ Avg. Realisation of Rs. 3792 per ton

Value Creation

Rs. 10.64 (Rs. 10.08)

Rs. 95.4 (Rs. 87.2) Book Value Per Share

Profitability

PBT Rs. 4640 Cr

7% from CPLY of Rs. 5001 cr

PAT Rs. 3259 CT

2% from CPLY of Rs. 3188 cr

ROCE & ROE

33% (32%)

Return on Capital Employed*

11% (12%)

Return on Equity*

(*) Not Annualised

Financial results FY 20 (9M) 06 February 2019

Performance of 9M (FY 20) on 9M (FY 19)

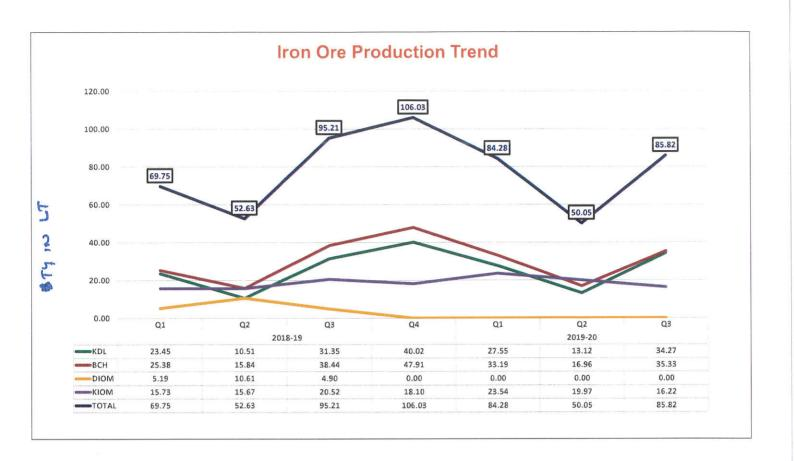
Particulars	2019-20 (9M)	2018-19 (9M)	Variance	(%)	
Iron Ore Production (LT)	220.15	217.74	2.41	1	
Iron Ore Sales (LT)	228.95	221.87	7.08	3	
Average Domestic Realisation (Rs./Ton) Average Sales Realisation (Rs./Ton)	3,425 3,670	3,776 3,792	(351) (122)	(9) (3)	
	Financials (Rs. Crore)				
Iron ore Sales	8,402	8,413	(11)	-	
Revenue from Operations	8,512	8,509	3	•	
Interest Income	267	305	(38)	(12)	
Other Income	113	87	26	30	
Total Income	8,892	8,901	9		
Total Expenses	4,252	3,900	352	9	
EBITDA EBITDA Margin (%)	4,898 58%	5,230 61%	(332)	(6)	
Profit Before Tax	4,640	5,001	(361)	(7)	
Profit After Tax	3,259	3,188	71	2	

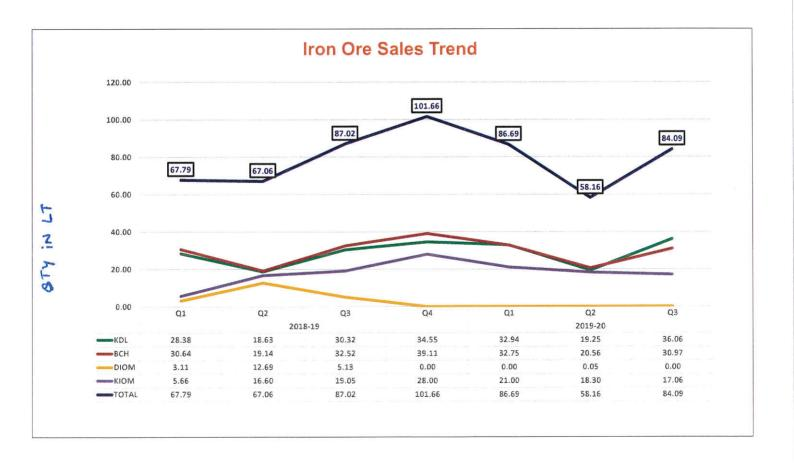
Performance of Q3 (FY 20) on Q3 (FY 19)

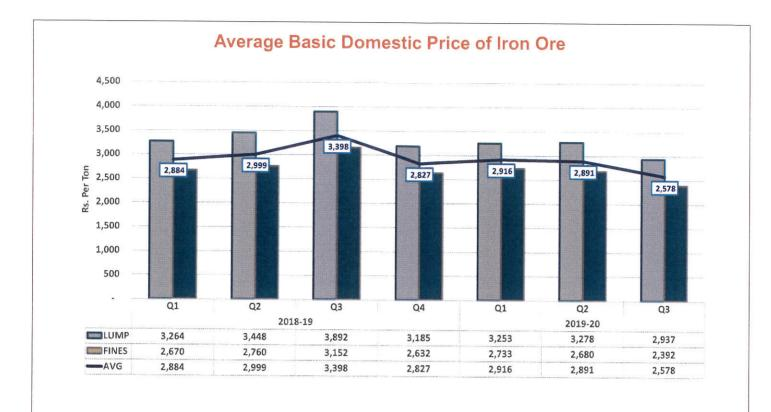
Particulars	2019-20 (Q3)	2018-19 (Q3)	Variance	(%)
Iron Ore Production (LT)	85.82	95.36	(9.54)	- (10)
Iron Ore Sales (LT)	84.10	87.03	(2.93)	(3)
Average Domestic Realisation (Rs./Ton) Average Sales Realisation (Rs./Ton)	3,253 3,557	4,146 4,157	(893) (600)	(22) (14)
	Financials (Rs. Cror	e)		
Iron ore Sales	2,992	3,618	(626)	(17)
Revenue from Operations	3,006	3,649	(643)	(18)
Interest Income	90	107	(17)	(16)
Other Income	40	29	11	38
Total Income	3,136	3,785	(649)	(17)
Total Expenses	1,489	1,574	(85)	(5)
EBITDA EBITDA Margin (%)	1,721 (57%)	2,290 (63%)	(569)	(25)
Profit Before Tax	1,647	2,211	(564)	(26)
Profit After Tax	1,376	1,577	(201)	(13)

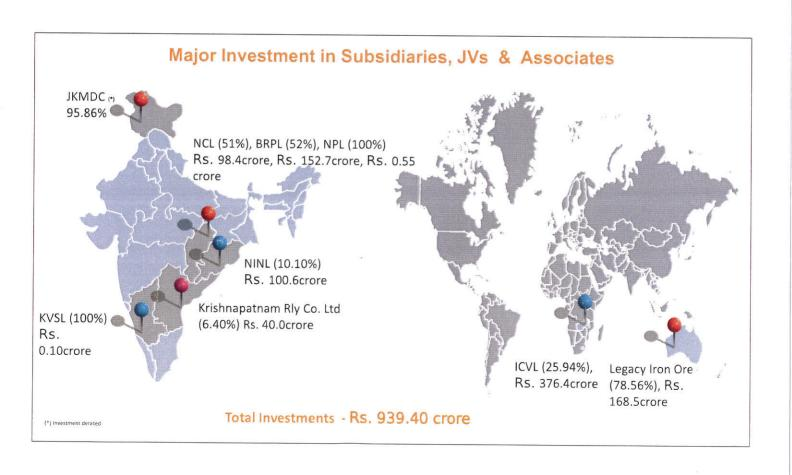
Performance of Q3 (FY 20) on Q2 (FY 20)

Particulars	2019-20 (Q3)	2019-20 (Q2)	Variance	(%)
Iron Ore Production (LT)	85.82	50.05	35.77	71
Iron Ore Sales (LT)	84.10	58.16	25.94	45
Average Domestic Realisation (Rs./Ton) Average Sales Realisation (Rs./Ton)	3,253 3,557	3,518 3,780	(265) (223)	(8) (6)
	Financials (Rs. Cro	re)		
Iron ore Sales	2,992	2,198	794	36
Revenue from Operations	3,006	2,242	764	34
Interest Income	90	92	(2)	(2)
Other Income	40	35	5	14
Total Income	3,136	2,369	767	32
Total Expenses	1,489	1,289	200	16
EBITDA EBITDA Margin (%)	1,721 (57%)	1,188 (53%)	533	45
Profit Before Tax	1,647	1,080	567	53
Profit After Tax	1,376	703	673	96









Details of Top 25 Shareholders as on 24-01-2020

SI. No.	Shareholder	No. of Shares	% Holding
1	PRESIDENT OF INDIA	2213035712	72.28
2	LIFE INSURANCE CORPORATION OF INDIA	394591074	12.89
3	EDGBASTON ASIAN EQUITY TRUST	21544099	0.70
4	LIC OF INDIA MARKET PLUS NON UNIT FUND	20294358	0.66
5	CITIBANK N.A.	16919491	0.55
6	VANGUARD TOTAL INTERNATIONAL STOCK INDEX FUND	12244901	0.40
7	ADITYA BIRLA SUN LIFE TRUSTEE PRIVATE LIMITED A/C ADITYA BIRLA SUN LIFE NIFTY NEXT 50 ETF	11935905	0.39
8	STATE BANK OF INDIA	11756245	0.38
9	VANGUARD EMERGING MARKETS STOCK INDEX FUND, SERIES OF VANGUARD INTERNATIONAL EQUITY INDEX FUNDS	11305586	0.37
10	CANARA BANK-MUMBAI	10772388	0.35
11	ICICI PRUDENTIAL LIFE INSURANCE COMPANY LIMITED	10544014	0.34
12	THE NEW INDIA ASSURANCE COMPANY LIMITED	8266508	0.27
13	LSV EMERGING MARKETS EQUITY FUND LP	8184300	0.27
14	RELIANCE CAPITAL TRUSTEE CO LTD-A/C NIPPON INDIA QUANT FUND	7543389	0.25
15	NPS TRUST- A/C SBI PENSION FUND SCHEME - STATE GOVT	7457001	0.24
16	THE EDGBASTON ASIAN EQUITY (JERSEY) TRUST	6741489	0.22
17	UNITED INDIA INSURANCE COMPANY LIMITED	6566033	0.21
18	STANDARD CHARTERED BANK	6237276	0.20
19	BNP PARIBAS	5496000	0.18
20	PGGM WORLD EQUITY B. V.	5259154	0.17
21	SEB EMERGING MARKETSFOND	5004109	0.16
22	ROBECO CAPITAL GROWTH FUNDS - ROBECO QI EMERGING CONSERVATIVE EQUITIES	4898753	0.16
23	BANK OF INDIA	4898396	0.16
24	STICHTING DEPOSITARY APG EMERGING MARKETS EQUITY POOL	4475236	0.15
25	GOLDMAN SACHS INDIA LIMITED	4452193	0.15
	TOTAL	2820423610	92.10

