

Ref. No.: GIC Re/SE/2021-22/Q2-IMP

Date: November 11, 2021

To, The Manager Listing Department BSE Limited Phiroze Jeejeebhoy Tower Dalal Street Mumbai – 400001

The Manager Listing Department The National Stock Exchange of India Ltd. Exchange Plaza, 5th Floor, Plot C/1, G Block, Bandra Kurla Complex Mumbai - 400051

Scrip Code: (BSE - 540755/ NSE - GICRE)

Dear Sir/Madam,

Sub: Investor Presentation - Q2 FY 2022 Financial Results Presentation

With reference to the above captioned subject, please find attached herewith Investor Presentation – Q2 FY 2022 Financial Results Presentation

The same will also be available on the website of the Corporation at **www.gicofindia.com**.

Kindly take the above information on record.

For General Insurance Corporation of India

(Satheesh Kumar) CS & Compliance Officer

भारतीय साधारण बीमा निगम

(भारत सरकार की कंपनी)

General Insurance Corporation of India

(Government of India Company) CIN NO.: L67200MH1972GOI016133 IRDA REGN No.: 112 "सुरक्षा", 170, जे. टाटा रोड, चर्चगेट, मुंबई - 400 020.

"SURAKSHA", 170, J. Tata Road, Churchgate, Mumbai - 400 020, INDIA Tel.: +91-22-2286 7000 www.gicofindia.in



Q2 FY 2022 Financial Results Presentation

Mumbai, November 2021

भारतीय साधारण बीमा निगम General Insurance Corporation of India





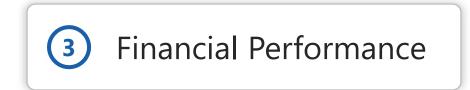
Except for the historical information contained herein, statements in this presentation and the subsequent discussions, which include words or phrases such as "will", "aim", "will likely result", "would", "believe", "may", "expect", "will continue", "anticipate", "estimate", "intend", "plan", "contemplate", seek to", "future", "objective", "goal", "likely", "project", "should", "potential", "will pursue", and similar expressions of such expressions may constitute "forward-looking statements". Such forward-looking statements are subject to certain risks and uncertainties like government actions, local, political or economic developments, technological risks, and many other factors that could cause actual results to differ materially from those contemplated by the relevant forward-looking statements. GIC Re will not be in any way responsible for any action taken based on such statements and undertakes no obligation to publicly update these forward-looking statements to reflect subsequent events or circumstances.

Agenda









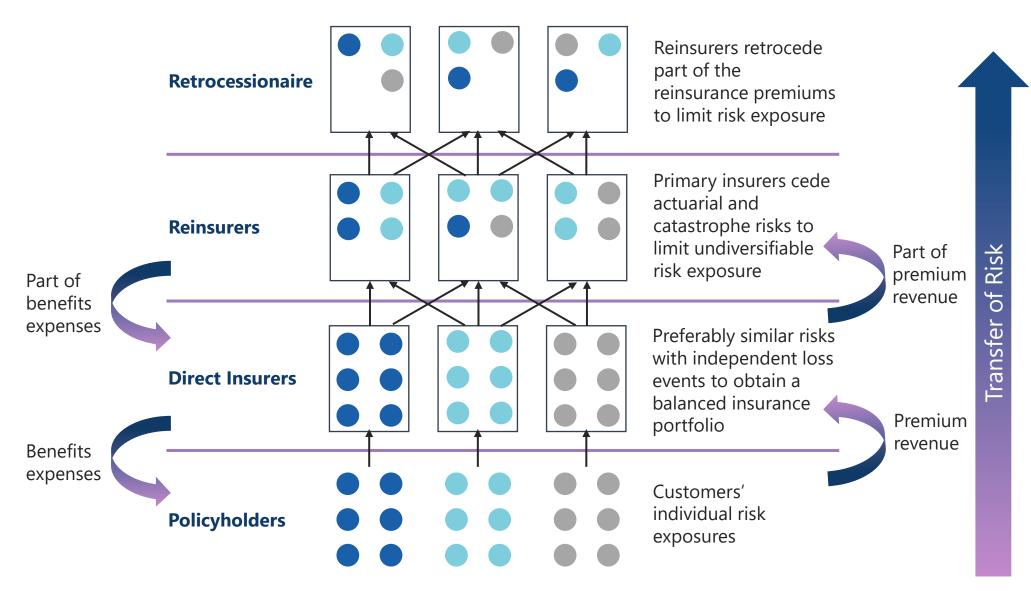


Market Review

भारतीय साधारण बीमा निगम General Insurance Corporation of India

How Reinsurance Works?





Source: Torben, Juul & Andersen, "Managing Economic Exposures of Catastrophe and Terrorism Risk: International Financing Solutions", Conference on Catastrophic Risks & Insurance, November 2004

Reinsurance Industry - Role



GIC Re has been playing a key role in the Indian reinsurance market and able to maintain about 60% share in the Indian reinsurance market.



Reinsurance is the foundation for economic growth through risk transfer mechanism



The risks flow through insurers to reinsurers



Insurance is written on the strength of reinsurance support



Reinsurer insulates himself from the insurer's adverse financial performance



Reinsurers have devices to guard against anti-selection

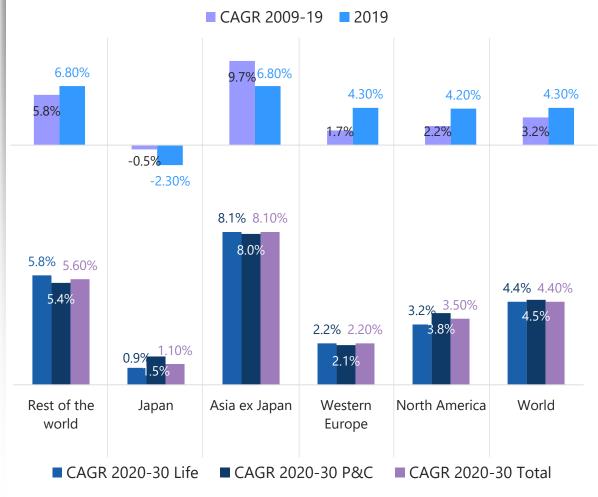


Global Scenario



- Size of the reinsurance market in 2020 was US\$282 bn and is forecast to hit US\$355 bn by the end of 2027
- Reinsurance rates increased moderately in January and April renewals in 2021
- A.M. Best has maintained its stable outlook for the global reinsurance sector on the back of positive rate momentum across a broad range of non-life classes of business
- In the current environment, marked by years of accumulating catastrophic losses, investment market losses, and significant losses expected as a result of the pandemic, there is potential for further price increases

Gross Written Premium* growth, by region



* The conversion into EUR is based on 2019 exchange rates. Source: A.M. Best; National financial supervisory authorities, insurance associations and statistical offices, Thomson Reuters, Allianz Research; Valuates Report; Precision reports

Reinsurance industry in India

6



GIC Re is the largest player in India and leads most of the domestic companies' treaty programmes and facultative placements

Gross written premiums of general insurance industry in 2020-21: ₹1,98,734.68 crore Net retention of general insurers reduced from 68.11% in 2018-19 to 66.33% in 2019-20



Insurance penetration increased marginally to 3.76% in 2019 from 3.70% in 2018 Ô

Crop insurance has become the third largest line of non-life business, after health and motor insurance

आपत्काले रक्षिण्यामि GIC Re

Domestic Operating Environment



India's general insurance market is estimated to grow at a compound annual growth rate (CAGR) of 6.2% during 2019-2023.

Reinsurance premiums in India is expected to touch Rs 989.75 billion by 2025 GIC Re expected to maintain market leadership going forward on strong financials, adequate capacity and expertise

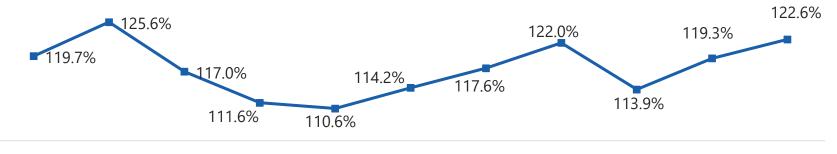
Budget 2020

- 100% foreign direct investment (FDI) was permitted for insurance intermediaries.
- Expansion of Ayushman Bharat scheme to fulfil existing gaps in secondary and tertiary healthcare will play a huge role in increasing awareness and acceptance of health insurance amongst all sections of the society.

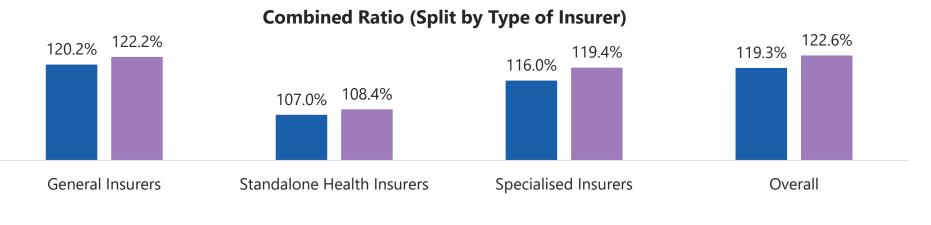
Combined Ratio – Indian non-life insurance







2009-10 2010-11 2011-12 2012-13 2013-14 2014-15 2015-16 2016-17 2017-18 2018-19 2019-20



■ 2018-19 ■ 2019-20



Strategic Overview

भारतीय साधारण बीमा निगम General Insurance Corporation of India

Competitive Strategy Pillars





Impact due to Covid-19

COVID-10

140

^con



Financial Impact on GIC Re

- There is no major impact that we see in life portfolio and is manageable till date
- Though the impact will be clear over time, GIC Re has started loading additional margin for any negative impact due to Covid-19

The Covid-19 disruption and the subsequent lockdown imposed by the government has significantly impacted the non-life insurance industry's premiums

- <u>Fire:</u> Despite slowdown in economy resulting from Covid-19, fire premium is likely to see a growth in domestic sector due to increase in rates imposed across all occupancies.
- <u>Motor</u>: Claims are expected to decline as fewer vehicles are plying on the road amid lockdown. Moreover, hike in third-party motor premiums proposed by the IRDAI is also likely to cushion the increasing claim losses. However, dropping auto volumes may result in significant drop in motor insurance premiums.
- <u>Health & Miscellaneous</u>: The impact of Covid-19 will be felt on new retail PA business, event cancellation, Loss of Profit covers, and film production covers as these type of covers may not be placed in the market thus adversely affecting the premium growth.
- <u>Equity Investments</u>: No major impact as markets have recovered.
- Debt Instruments: No new credit event or default has occurred till date.

Strategic Approach



- GIC Re to leverage its position of 12th rank based on the scale it affords and excellent credit rating domestically.
- The Company stands to benefit from price hardening in select segments / geographies.
- Indian market with its unprecedented growth, particularly in agriculture and health affords an opportunity to leverage GIC Re balance sheet.
- Solvency pressures on Indian insurance market players could lead to higher reinsurance cessions, growing the reinsurance market size which would provide GIC Re an opportunity to sustain its market share.
- Phased adoption of modelling capabilities to ensure better exposure management and deriving value extraction from it.
- Greater volatility countered through conservative reserving.
- Continued focus on underwriting profitability through
 - Class-specific evaluation
 - Weeding out the contracts with inadequate pricing
 - Incentivisation based on individual company / contract performance
- Industry Performance
 - Adoption of IIB rates and resultant increase in price as a factor.
 - Listing of insurers will lead to greater bottom line focus.
 - Leverage Lloyd's platform to expand GIC Re presence in international markets.



Financial Performance

भारतीय साधारण बीमा निगम General Insurance Corporation of India

Financials at a glance



Particulars	Q2 FY22	Q2 FY21	FY21
Gross Premium	8,374.72	10,651.50	47,014.38
Profit After Tax	1,010.55	230.05	1,920.44
Incurred Claims Ratio	92.2%	101.0%	92.4%
Combined ratio	122.2%	122.1%	112.0%
Solvency Ratio (times)	1.88	1.63	1.74

Key Financials



Particulars	Q2 FY22	Q1 FY22	Q2FY21	FY21
Gross Premium	8,374.72	14,289.92	10,651.50	47,014.38
Net Premium	7,450.72	12,935.22	8,846.07	42,197.50
Earned Premium	10,410.02	11,354.41	9,491.35	39,865.89
Incurred Claims	9,596.31	11,837.40	9,589.87	36,853.75
Incurred claims ratio (on earned premium)	92.2%	104.3%	101.0%	92.4%
Net Commission	2,160.96	2,409.29	1,808.25	7,984.39
Net Commission Percentage (on Net Premium)	29.0%	18.6%	20.4%	18.9%
Expenses of Management	74.60	62.40	55.35	278.74
Expenses of Management ratio (on net premium)	1.0%	0.5%	0.6%	0.7%
Profit/(Loss) on Exchange	14.91	154.58	(194.39)	(202.18)
Underwriting Profit/(Loss)	(1,397.94)	(2,811.17)	(2,159.35)	(5,488.45)
Investment Income	2,669.96	1,794.60	2,767.35	8,820.86
Other Income less Outgo	(58.27)	(150.15)	(195.71)	(169.03)
Profit Before Tax	1,213.75	(1,166.72)	412.28	3,163.38
Provision for Taxation	203.20	(394.99)	182.23	1,242.94
Profit After Tax	1,010.55	(771.73)	230.05	1,920.44
Combined Ratio %	122.2%	123.4%	122.1%	112.0%

Break-up of Gross Premium



₹ crore

Gross Premium Growth % H1FY22 H1FY21 8,303.14 -16.7% A) Fire 6,912.76 B) Miscellaneous - Total 14,183.00 16,310.62 -13.0% Misc - Motor 4,316.40 9.8% 4,739.77 Misc - Health 1,974.19 3,179.24 -37.9% Misc - Agriculture 4,984.18 5,999.37 -16.9% Misc - Other LOBs 2,484.86 2,815.62 -11.7% C) Marine 870.97 1,329.05 -34.5% Marine - Cargo 542.58 752.16 -27.9% Marine - Hull 328.39 -43.1% 576.88 697.91 590.23 D) Life 18.2% 22,664.64 Total – A+B+C+D 26,533.05 -14.6%

	Gross Premium Breakup					Incurred	l Claims	Combined	Ratio (%)
	H1FY22	Share (%)	H1FY21	Share (%)	Growth (%)	H1FY22	H1FY21	H1FY22	H1FY21
Domestic	15,616.58	68.90%	17,785.86	67.03%	-12.20%	14,353.83	15,401.63	115.53	113.28
International	7,048.06	31.10%	8,747.18	32.97%	-19.42%	7,079.88	7,056.97	134.52	122.24
Total	22,664.64	100%	26,533.05	100.00%	-14.58%	21,433.71	22,458.60	121.57	116.98

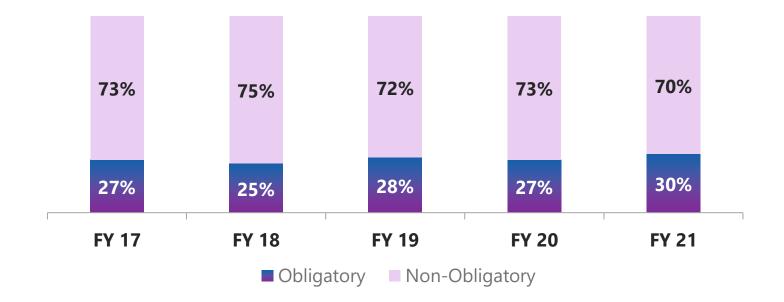
Segment Wise Combined & Loss Ratio – H1FY22



	Agriculture	Fire	Motor	Health	Cargo	Hull	Life
Gross Premium							
Domestic	4875.43	4002.44	2170.09	1968.60	247.08	122.81	634.08
International	108.75	2910.32	2569.68	5.59	295.50	205.58	63.83
Total	4984.18	6912.76	4739.77	1974.19	542.58	328.39	697.91
Incurred Claims							
Domestic	4,808.37	2,194.45	1,701.64	2,509.91	139.07	98.68	1,890.04
International	237.37	3,404.33	1,530.92	25.42	367.97	396.59	42.88
Total	5,045.74	5,598.78	3,232.56	2,535.33	507.05	495.27	1,932.92
Combined Ratio (%)							
Domestic	102.63	91.95	105.10	140.10	84.91	111.09	341.26
International	190.15	144.07	110.07	135.98	130.06	127.93	78.58
Total	104.96	116.70	107.63	138.81	112.40	119.14	312.73

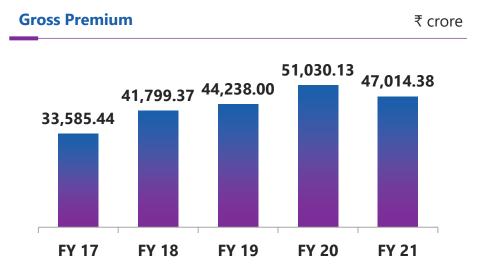
Domestic Business Mix





- Obligatory cessions continue to remain at 5% with no monetary limits on cessions.
- GIC Re Health portfolio comprises mostly of Obligatory cessions, some selective domestic treaties and selective Pradhan Mantri Jan Arogya Yojana Abhiyan Schemes besides business written by the Foreign branches.

Key Financials (1/2)



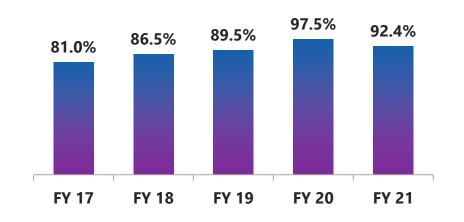
 Net Premium
 ₹ crore

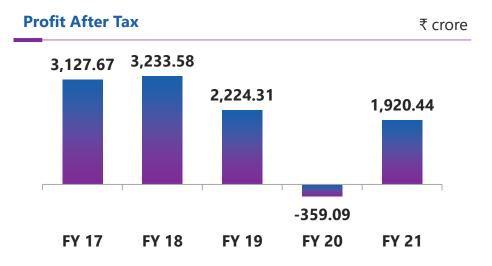
 37,634.46
 38,995.97

 30,174.56
 42,197.50

 FY 17
 FY 18
 FY 19
 FY 20
 FY 21

Incurred Claims Ratio

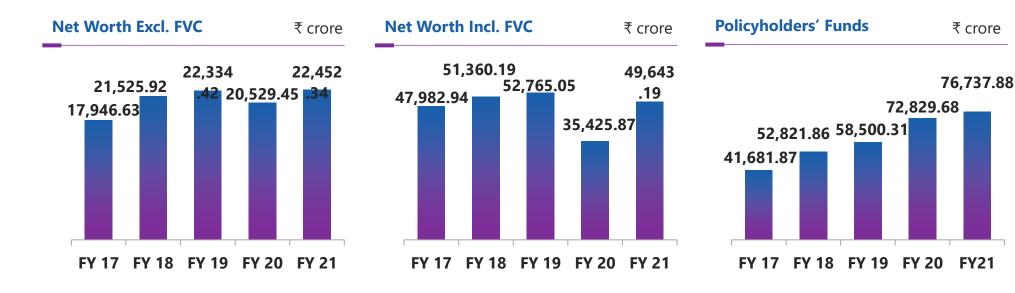




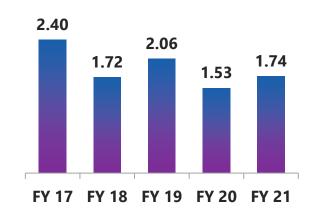


Key Financials (2/2)





Solvency Ratio





Return on Equity %





Appendix

भारतीय साधारण बीमा निगम General Insurance Corporation of India

Glossary



Ceding Company (Cedant)	The company that transfers its risk to a reinsurer
Combined Ratio	The sum of the loss ratio and the expense ratio
Earned Premiums	The portion of the premium for which protection has been provided
Excess of Loss Reinsurance	A form of reinsurance, which, subject to a specified limit, indemnifies the ceding company for the amount of loss in excess of a specified retention
Expense Ratio	Sum of acquisition costs and other operating expenses, in relation to premiums earned
Facultative Reinsurance	Reinsurance of individual risks by offer and acceptance wherein the reinsurer retains the ability to accept or reject and individually price each risk offered by the ceding company
Incurred but not reported losses (IBNR)	An actuarial estimate of amounts required to pay ultimate net losses that refers to losses that have occurred but have not yet been fully and finally settled/paid
Loss Ratio	Ratio of total losses incurred (paid and reserved) in claims plus adjustment expenses divided by the total premiums earned
Obligatory Treaty	A reinsurance contract under which the subject business must be ceded by the insurer in accordance with contract terms and must be accepted by the reinsurer
Retrocession	A transaction in which a reinsurer transfers risks it has reinsured to another reinsurer
Treaty Reinsurance	The ceding company transfers all risks within a book of business to the reinsurer



भारतीय साधारण बीमा निगम General Insurance Corporation of India

Thank You

For details please contact:

Janet

Chief Manager T: + 91 22 22867231 E: janet@gicofindia.com **Binay Sarda** Christensen Advisory T: + 91 22 4215 0210 E: <u>bsarda@christensenir.com</u>