

#### VARDHMAN SPECIAL STEELS LIMITED

Delivering Excellence. Since 1965.

CHANDIGARH ROAD LUDHIANA-141010, PUNJAB T: +91-161-2228943-48

F: +91-161-2601048, 2222616, 2601040

E: secretarial.lud@vardhman.com

#### Ref. VSSL:SCY:FEB:2019-20

DATED: 08-Feb-2020

The Deputy General Manager, Corporate Relationship Deptt, Bombay Stock Exchange Limited, 1<sup>st</sup> Floor, New Trading Ring, Rotunda Building, P.J Towers, Dalal Street,Fort, MUMBAI-400001. Scrip Code: 534392 The National Stock Exchange of India Ltd, "Exchange Plaza, Bandra-Kurla Complex, Bandra (East), MUMBAI-400 051

Scrip Code: VSSL

## SUB: COMPLIANCE OF REGULATION 30 OF THE SEBI (LISTING OBLIGATIONS AND DISCLOSURE REQUIRMENTS) REGULATIONS 2015.

Dear Sir,

Pursuant to the provisions of Regulation 30 of the SEBI (Listing Obligations and Disclosure Requirement) Regulations, 2015, please find enclosed herewith Investor Presentation on financial results of the Company for the quarter/ nine months ended 31<sup>st</sup> December, 2019.

Kindly note and display the notice on your notice board for the information of the members of your exchange and general public.

Thanking you,

Yours faithfully, For VARDHMAN SPECIAL STEELS LIMITED

(SONAM TANEJA) Company Secretary

YARNS | FABRICS | THREADS | GARMENTS | FIBRES | STEELS



#### **Disclaimer**





This presentation has been prepared by Vardhman Special Steels Limited (the "Company") solely for information purposes and does not constitute any offer, recommendation or invitation to purchase or subscribe for any securities, and shall not form the basis or be relied on in connection with any contract or binding commitment what so ever. No offering of securities of the Company will be made except by means of a statutory offering document containing detailed information about the Company.

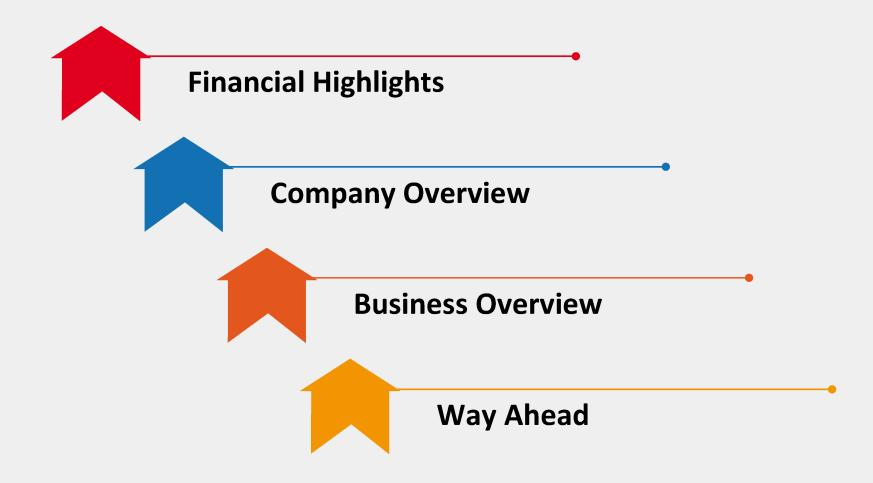
This Presentation has been prepared by the Company based on information and data which the Company considers reliable, but the Company makes no representation or warranty, express or implied, whatsoever, and no reliance shall be placed on, the truth, accuracy, completeness, fairness and reasonableness of the contents of this Presentation. This Presentation may not be all inclusive and may not contain all of the information that you may consider material. Any liability in respect of the contents of, or any omission from, this Presentation is expressly excluded.

Certain matters discussed in this Presentation may contain statements regarding the Company's market opportunity and business prospects that are individually and collectively forward-looking statements. Such forward-looking statements are not guarantees of future performance and are subject to known and unknown risks, uncertainties and assumptions that are difficult to predict. These risks and uncertainties include, but are not limited to, the performance of the Indian economy and of the economies of various international markets, the performance of the industry in India and world-wide, competition, the company's ability to successfully implement its strategy, the Company's future levels of growth and expansion, technological implementation, changes and advancements, changes in revenue, income or cash flows, the Company's market preferences and its exposure to market risks, as well as other risks. The Company's actual results, levels of activity, performance or achievements could differ materially and adversely from results expressed in or implied by this Presentation. The Company assumes no obligation to update any forward-looking information contained in this Presentation. Any forward-looking statements and projections made by third parties included in this Presentation are not adopted by the Company and the Company is not responsible for such third party statements and projections.

## **Table of Contents**









### Management's Message







"In the nine months of the current financial year, we continue to witness slowdown in the auto industry which has impacted our business as well. Our 9M FY20 revenue has declined by 27% year on year basis on account of lower demand and production cuts at various OEM's. This resulted in lower volumes off take leading to suppressed capacity utilization. Also, Inventory devaluation which was built for the planned shutdown also impacted our performance during the nine months.



The current slowdown in the industry has in a way enabled us to redefine our internal strategy. We started to utilize this period to work on various internal performance. Our focus has been to bring down production costs, improve operational efficiencies, further improve on our quality of our products & service offerings and streamline our overall production activity.

Though the near-term market situation is fluid, we are optimistic on the medium term based on indication from various OEM's that will be launching newer products under the BS VI norms. With our recent upgradation of steel melting shop, we are ready to grab the opportunities head-on and serve our esteemed clients efficiently. We are happy to share that the alliance with Aichi Steel Corporation is progressing well as we have laid down long term plans and are in process of implementing these plans. We look forward to the synergies from this alliance coming through significantly in the coming quarters.

Overall, we remain committed to our set agenda of delivering consistent, profitable volume led growth. I thank all the stakeholders of 'Vardhman Special Steels Limited' for their continued support and faith in our Company"

## **Recent Developments**



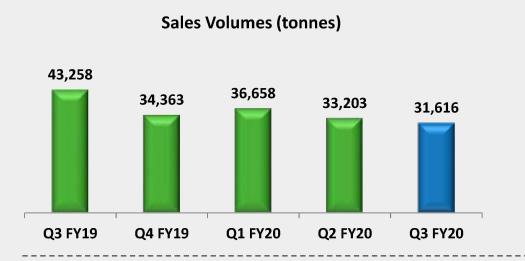


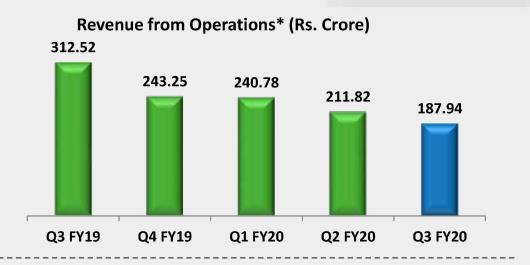
- On 27th August 2019, Company executed following
  - Share subscription and investment agreement with Aichi Steel Corporation (ASC), Japan in relation to investment in Company by ASC
  - Technical assistance agreement with ASC in relation to technology and know-how to be provided by ASC to VSSL
- On 4th November 2019, Company made allotment of 4,629,629 equity shares on preferential basis of Rs.10/- each at Rs. 108 per share (including security premium of Rs. 98 each) aggregating to Rs. 499,999,932 to ASC
- In compliance to these agreements, appointed Additional Director Mr. Takashi Ishigami representative of ASC
- Company has recorded Rs. 4.41 crores under head "Other Income" towards its incentive of electricity duty exemption for period 08<sup>th</sup> January 2016 to 30<sup>th</sup> September 2019
- During first half, Company had undertaken shutdown of approximately 78 days of steel melting shop (SMS) in order to upgrade and modernize SMS facilities as per planned strategy and to meet future goals
- Section 115 BAA of Income Tax Act 1961, introduced by Taxation Laws (Amendment) Ordinance, 2019 gives one-time irreversible option to Domestic Companies for payment of corporate tax at reduced rates. In view of the unabsorbed depreciation and MAT Credits, Company has determined that it will continue to recognize tax expense at existing income tax rate as applicable to Company. However, Company has remeasured deferred tax assets/liabilities likely to be reversed at the time Company would opt for new tax regime which has resulted in write back of deferred tax liability amounting to Rs. 4.95 crores in quarter and nine months period ended 31st December 2019 using revised annual effective income tax rate

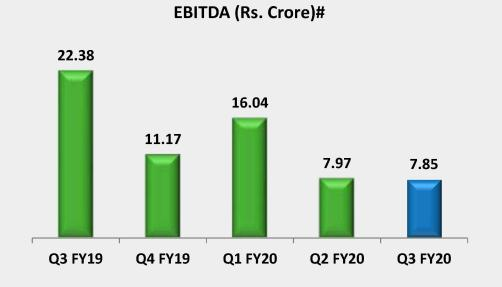
## **Financial Highlights - Quarterly**



A COMMITMENT TO QUALITY









PAT (Rs. Crore)

<sup>\*</sup> Includes sale of raw material, billets and traded goods ; #EBITDA is including Other Income

## Financial Highlights – Q3 FY20





INR Crore	Q3 FY20	Q3 FY19	Y-o-Y %	Q2 FY20
Revenue From Operations*	187.94	312.52	(39.86%)	211.82
Other Income	1.91	0.40		5.37
Total Income	189.85	312.92	(39.33%)	217.19
Cost of Materials Consumed	101.94	235.67		56.70
Purchases of Stocks	0.00	17.11		0.19
Changes In Inventory	8.02	(60.01)		99.77
Raw Material Expenses	109.96	192.77		156.67
Employee Expenses	12.50	12.64		11.08
Power & Fuel	26.14	32.19		14.46
Other Expenses	33.40	52.94		27.02
Total Expenditure	182.00	290.54		209.22
EBITDA	7.85	22.38	(64.91%)	7.97
Depreciation	6.72	6.20		6.34
Interest / Finance Cost	5.98	6.54		6.54
PBT	(4.85)	9.64		(4.90)
Tax	(6.66)	3.43		(1.73)
PAT	1.81	6.21	(70.79%)	(3.17)
Basic EPS in Rs.	0.47	1.74	(72.99%)	(0.88)

- Q3 FY20 volumes stood at 31,616 tons YoY decline of 27% mainly on account of continued and ongoing slowdown in automotive industry which led to lower demand for rolled products
- Decline in revenue mainly on account of decline in sales volume by around 27% and decline in sale prices
- Decline in EBITDA, on account of predominantly inventory loss due to decline in raw material and electrode prices, decrease in sales volumes and higher fixed cost per unit of steel due to low production levels

<sup>8</sup> 

## Financial Highlights – 9M FY20





INR Crore	9M FY20	9M FY19	Y-o-Y %
Revenue From Operations	640.54	877.51	(27.00%)
Other Income	7.94	1.33	
Total Income	648.48	878.84	(26.21%)
Cost of Materials Consumed	279.96	588.65	
Purchases of Stocks	4.30	31.76	
Changes In Inventory	130.01	(89.33)	
Raw Material Expenses	414.27	531.08	
Employee Expenses	35.64	38.81	
Power & Fuel	68.86	100.51	
Other Expenses	97.85	149.90	
Total Expenditure	616.62	820.30	
EBITDA	31.86	58.54	(45.57%)
Depreciation	19.17	17.84	
Interest / Finance Cost	20.63	17.05	
PBT	(7.94)	23.65	
Tax	(7.72)	1.29	
PAT	(0.22)	22.36	(100.97%)
Basic EPS in Rs.	(0.06)	6.26	(100.96%)

<sup>\*</sup> Includes sale of raw material and traded goods

## **Balance Sheet Highlights**



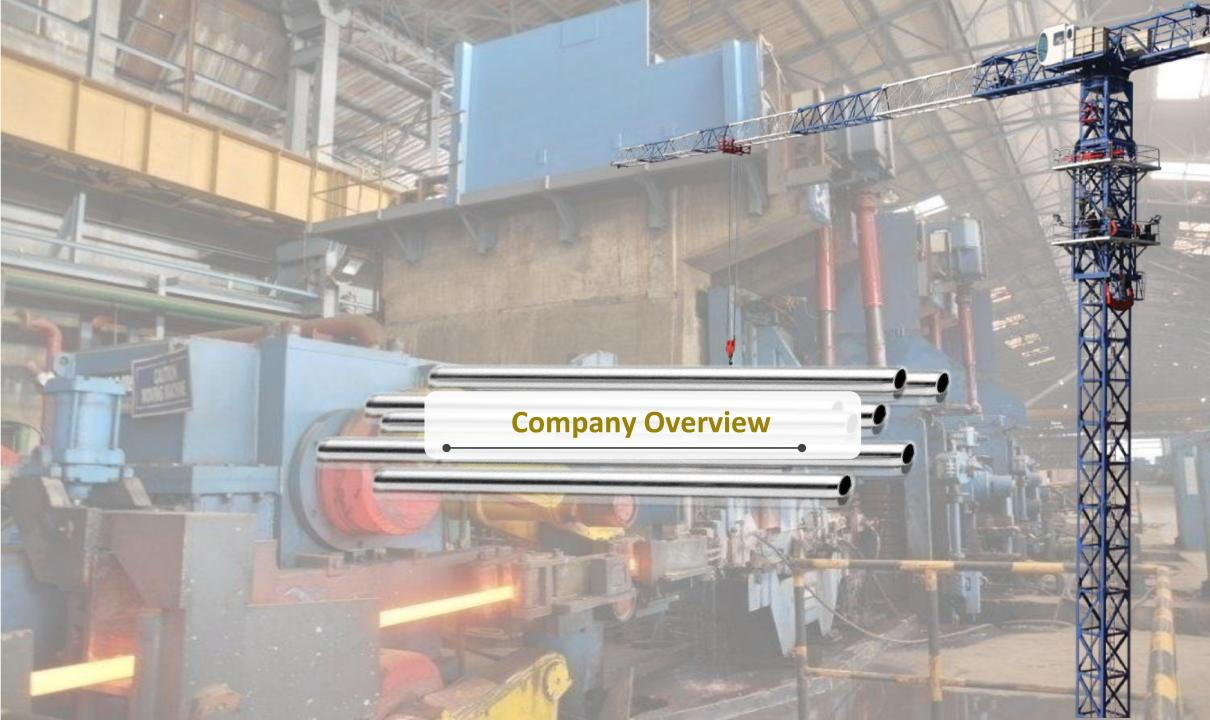


INR Crore	As on 30 <sup>th</sup> Sept'19	As on 31 <sup>st</sup> Mar'19
Equity*	360.01	361.99
Equity Share Capital	35.76	35.76
Other Equity	324.24	326.23
Non-current liabilities	130.54	136.53
Financial Liabilities		
(a) Borrowing	127.85	135.13
(b) Other Financial liabilities	0.16	0.14
(c) Lease Liability	1.22	0.00
Provisions	1.08	1.01
Other Non-Current Liabilities	0.23	0.25
Current liabilities	258.08	390.81
Financial Liabilities		
Borrowings	154.77	186.81
Due to Micro, Small & Medium Enterprises	1.62	3.37
Other Trade Payables	49.29	160.13
Other Financial Liabilities	45.48	36.89
Lease Liability	0.09	0.00
Provisions	0.30	0.53
Other Current Liabilities	6.53	3.08
Total Equities & Liabilities	748.63	889.33

INR Crore	As on 30 <sup>th</sup> Sept'19	As on 31 <sup>st</sup> Mar'19
Non-Current Assets	359.43	343.51
Property Plant & Equipment	312.38	279.53
Right of Use Asset	1.27	0.00
Capital work in progress	14.36	32.57
Other intangible assets	0.28	0.30
Financial Assets		
Long Term Loans	0.83	0.69
Deferred Tax Assets (Net)	15.40	14.23
Current Tax Assets (Net)	2.67	2.12
Other Non-Current Assets	12.23	14.07
Current Assets	389.20	545.82
Inventories	187.82	313.22
Financial assets		
Investments	8.01	0.01
Trade receivables	162.44	187.26
Cash & Cash equivalents	4.65	0.28
Loans	1.15	1.03
Other financial assets	0.82	7.78
Current tax assets	0.00	0.00
Investment held for sale	9.63	0.00
Other Current Assets	14.68	36.24
Total Assets	748.63	889.33

• Inventory buildup took care of large part of demand during planned plant shutdown in Q2 FY20

<sup>\*</sup> During FY18 Company raised Rs. 68 cr. through Rights Issue and Rs. 50 cr. through QIP (subscribed by DSP Blackrock MF and Sundaram MF)



#### **About Us**





# **Amongst India's Leading Steel Bar Producers for Automotive Applications**

■ Incorporated in May 2010

Headquartered in Ludhiana, Punjab

 Caters to sectors such as Engineering, Automotive, Tractor, Bearing and Allied Industries

#### **Specialized Product offerings –**

 Steel Bars and Rods and Bright Bars of various categories of Special & Alloy Steels

## 200+ Reputed and long-term customers

 Toyota, Hero Moto Corp, Caterpillar, Hino Motors, Maruti, Bajaj and Hyundai, among others

#### **Experienced Management Team**

- Significant experience in Steel Industry
- Long term vision and proven ability to achieve long term goals for Company
- Strategic alliance with Aichi Steel Corporation



## State-of- art manufacturing facilities

- Cutting-edge manufacturing technology
- Manufacturing Capacity
  - ➤ Billets 2,00,000 MTPA
  - ➤ Rolled Bars 2,00,000 MTPA

# Strong Domestic & International Customer Base for forging applications

 Thailand, Taiwan, Turkey, Russia, Germany and Spain

## Quality Standards, Assurance & Certifications

 ISO 14001:2004; OHSAS 18001:2007; ISO 9001:2008; ISO/TS 16949:2009

### **Journey So Far**



#### What We were...

- 1973 Started as Oswal Steels - 50,000 TPA capacity of special & alloy steels
- 1986 Acquired Mohta Alloys with capacity of 1,00,000 TPA
- 1995 Installed modern
   Steel Melting Shop with
   Electromagnetic Stirrer
- 2000 Commissioned
   Vacuum Degassing System
- 2001 Strengthened product portfolio – added Bright Bar Facility
- 2010 Independent identity under Vardhman Group

- 2012 Listed on BSE & NSE
- 2013 Installed fully automatic rolling mill with capacity of 1,50,000 TPA & Magnaflux leakage testing system (Dr. Foerster Germany), and Ultrasonic Testing from (Olympus, Canada)
- July 2015 Installed
   Fume Extraction system
- Aug 2015 Increased Bright bars capacity to 36,000 TPA & 1,80,000 TPA for Hot Rolled

- Dec 2016 Upgraded transformer & allied equipment to reduce melting time & resulting in SMS capacity to 1,65,000 TPA
- April 2017 Rights Issue of Rs 67.85 Cr.
- Oct 2017 Purchased
   acres of adjoining
   land for Rs. 36 Cr.

- Feb. 2018 QIP of Rs 50 Cr.
- June 2018 CRISIL upgraded credit rating
- August 2018 Change in Statutory Auditors to M/s B. S. R. & Co. LLP
- Feb 2019 Fortified Board of Directors

   one Independent Woman Director

   and one Additional Director appointed
- **Sept 2019** Replacement of electric arc furnace and other related activities
- Nov 2019 Signs Technical Assistance Agreement with Aichi Steel Corporation - Issuance of equity shares on preferential basis worth Rs. 50 Cr.
- Appointed Additional Director as representative of Aichi Steel Corporation

2018 - Till Date

2016 - 2017

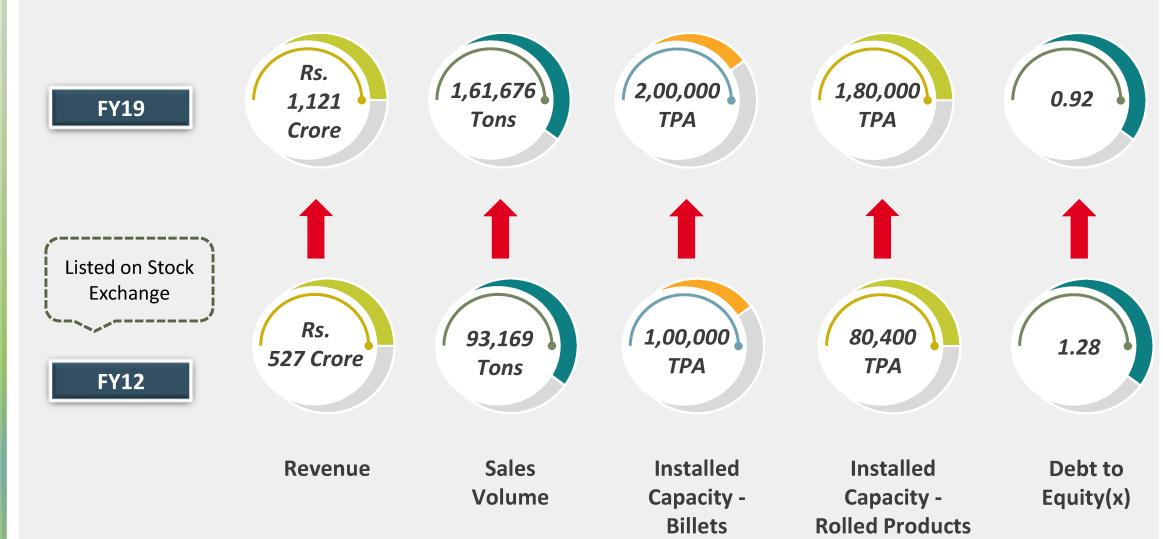
1973-2011

2012 - 2015

.... Transforming into one of India's leading steel bar producers

## **Clear focus on long term Value Creation**





## **Strong Experienced Board of Directors contd...**







# Mr. Rajeev Gupta Chairman & Independent Director

- B. Tech from BHU/IIT, Varanasi and MBA (IIM, Ahmedabad)
- Rich experience of more than 35 years One of Country's topmost Investment Bankers



## Mr. Sachit Jain Vice Chairman & MD

- B. Tech (Electrical) IIT, New Delhi, MBA (Gold medallist) - IIM, Ahmedabad and Owner/President Management Program – Harvard - Experience of over 29 years in Textile & Steel
- Chairman of CII, Northern Region



## Ms. Suchita Jain Non-Executive Director

- Master's degree in Commerce from Punjab University, Chandigarh
- Over 25 years of rich experience in textile industry
- Representative of Vardhman Group



#### Mr. Rajinder Kumar Jain Non-Executive Director

- Chartered Mechanical Engineer from Institute of Mechanical Engineers London
- Retired as General Manager from Indian Railways after 35years of service



# Mr. Sanjoy Bhattacharyya Independent Director

- B.Sc (Statistics Honours) and MBA. from IIM, Ahmedabad
- More than 21 years of experience in equities & investment management - Among leading stock market Gurus



#### Mr. Takashi Ishigami Non-Executive Director

- Representative of Aichi Steel Corporation
- Completed Education from Yamanashi University
- Over 40 years of rich experience in Steel Industry

## **Strong Experienced Board of Directors contd...**







## Mr. B.K. Choudhary Non-Executive Director

- Degree in B.Sc., M.Com & MBA
- Rich experience of more than 44 years in Steel
   Textile industry



# Mr. Rakesh Jain Independent Director

- Ph.d in Polymers from the University of Akron
- Worked in the Advanced Technology Group at GE Electro-materials Division (EMD) in Coshocton, OH,USA & Aditya Birla Group (ABG) as MD of Indo Gulf Fertilizers Ltd



# Mr. Sanjeev Pahwa Independent Director

- B. Tech from IIT, Delhi -Experience of more than 26 years in bicycle/automobile tyres and tubes industry
- Chairman-cum-MD of Ralson (India) Ltd. –
   Largest tyre manufacturer in the World



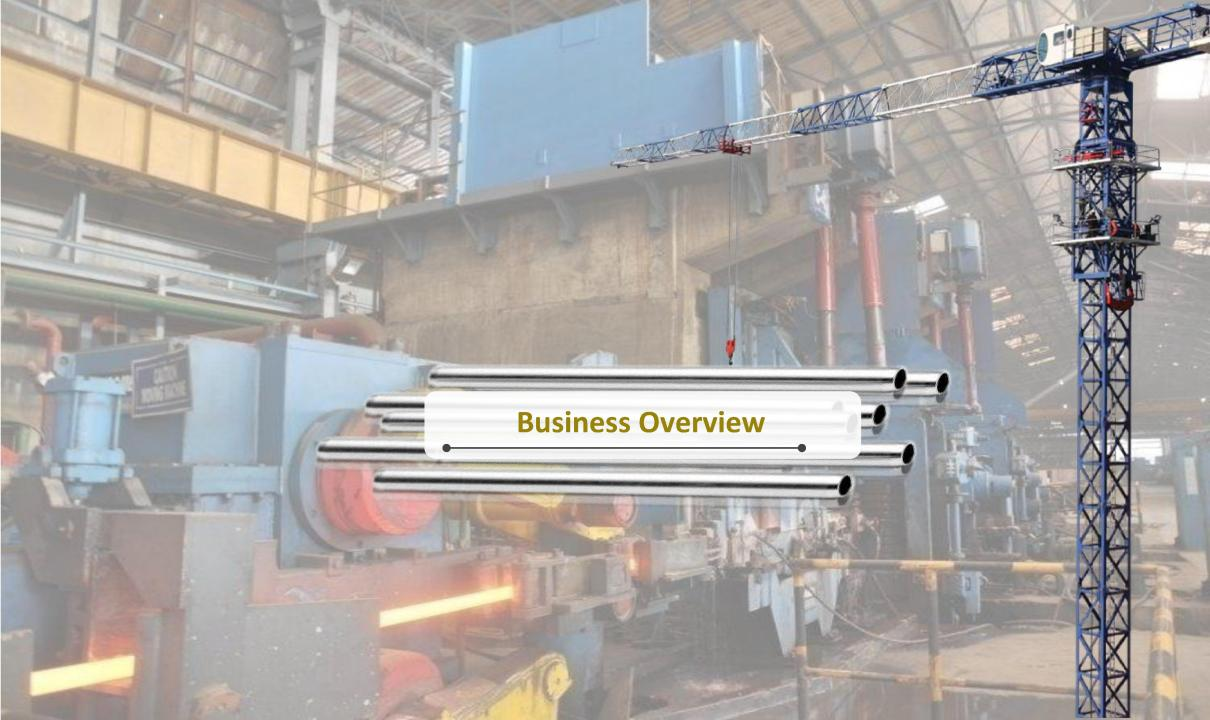
# Ms. Shubhra Bhattacharya Independent Director

- Bachelor's degree in Mathematics and MBA from Xavier's Labor Relations Institute
- More than 25 years of experience in Human Resource Management



# Mr. Raghav Chandra Independent Director

- B.Sc (Hons.); M.Sc in Mathematics; Master's in Public Administration, Harvard
   University & Various professional career trainings from Cambridge University, SIPA
   Columbia University, USA, IIM Ahmedabad
- Additional Secretary & Financial Advisor various Ministries; Chairman NHAI; CMD Indian Highway Management Co. Ltd.; Principal Secretary- Urban Development, MP; Commissioner and CEO - MP Housing Board; MD- MP SIDC; Chairman SEZ Indore



## Wide Range of Rolled & Bright Bars Products



### **Hot Rolled Bars**



Diameter Size : Increased from 25-70MM in 2012 to 16-120 MM

### **Bright Bars**



Size : 14.66 to 78 mm (Peeled), 18 to 55.25 mm (Drawn)

## **Diverse applications of our products**

 $\bullet \diamond \bullet$ 



**Axle Gears** 

**Stabilizer Bar** 

**Knuckle Spindle** 

**Piston** 


**Connecting Rod** 

Camshaft

**Center Velocity Joint** 

Crankshaft

**Differential Gears** 



**Transmission Gear** 

**Drive-Shaft** 

Tie-Rod

Bearings

**Companion-flange** 

**Axle Shaft** 

**Piston-Pin** 

**Steering-Yoke** 

**Steering Shaft** 

## **State-of-art Manufacturing facilities**













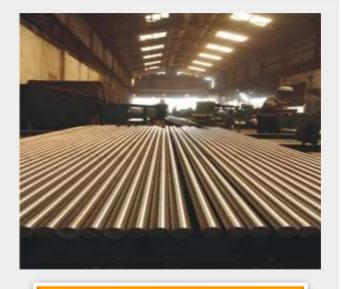
#### **Steel Melting Shop**

- Annual Capacity: 2,00,000 TPA
- 30 MT Ultra High Power (UHP) Eccentric Bottom Tapping (EBT Type)
- Fully automated continuous feeding system for DRI & other raw materials
- Automatic lance manipulator for oxygen and coke injection
- Electrode regulation system Melt Controller
- CELOX for active oxygen measurement (Electronite)



#### **Rolling Mill**

- Annual Capacity: 2,00,000 TPA
- Rolling Mill installed in 2013-14
- Mill with complete automation
- 33 TPH "Walking" Hearth Type Reheating Furnace
- Reversible 2 high shift able stand with Bar Manipulator
- 10 Continuous Stands in Horizontal & Vertical configuration
- Online Dimensional Measurements
- Rack Type Cooling bed designed for better straightness & Hardness levels
- Abrasive Cutter



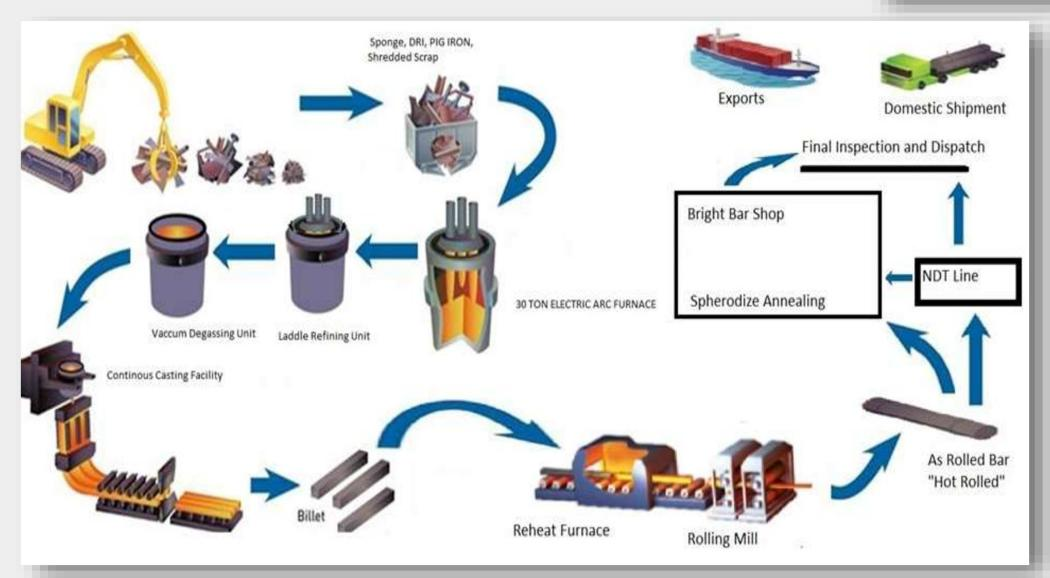
#### **Bright Bars**

- Annual Capacity: 36,000 TPA
- Bar Peeling & Centreless Grinding
  - Straightening
  - Peeling
  - Cold drawing
  - Polishing
  - Centreless grinding
  - Full length bar Magnetic Particle Inspection
  - High Speed Band Saws
    - Circular Saw Cut to Length Steel

### **Process Flow**







## **In-House Steel Melting Shop**





#### **Electric Arc Furnace**

Two Ladle Refining Furnace







## **Continuous Casting Machine**





## Vacuum Degassing



## **Rolling Mill & Bright Bars**





## **Rolling Mill**



Reheating Furnace





## **Bright Bar Shop**



Spherodizing & Annealing Machines

**Bright Bar Shop** 



## **Automatic Line of Bar Inspection - NDT Line**







Straightness : 2mm / meter



Chamfering

Bar ends free from Burr



#### **MFLT**

Acceptance Criteria: 0.2x10mm



**UST** 

Acceptance Criteria: SDH - 0.8x10mm, FBH - 0.8 & 1.2mm





## **Best in class R&D Facility**






- Spectrometer: ARL 4460:1454 for Chemical Analysis. Can check 32 different elements
- CS 230 : Analyzer for Carbon & Sulfur content in steel
- **LECO gas analyzer** TC 600 H<sub>2</sub>, N<sub>2</sub>, O<sub>2</sub> Analyzer
- Mobile Spectro and XRF for Mix up Testing of Bars
- Mechanical and Metallurgical Testing Lab
  - Rockwell Hardness Tester
  - Impact Testing Machine (Material Toughness)
- Metallurgical Microscope with Image Analyzer
  - Carl Zeis microscope with maximum magnification of 1000x
  - Olympus microscope with maximum magnification of 2000x
- RADLAB-1 GAMMA RAY Spectrometer
  - For Testing Steel Samples for Radiological Content
  - Can identify different types of Isotopes present in Steel Sample and show Results in Bq/gm
  - Samples Radiological content can be certified with 300 Second scan in RadLab
     "Well"
- XRF Spectrometer Higher range & All input/ output material can be checked and chemically analysed













## **Strategically located Warehousing Facilities**





- One Owned Warehouse
  - Bilaspur Haryana
- Five Leased Warehouses in India
  - Bangalore
  - Chennai
  - Rudrapur
  - Pune
  - Aurangabad

## **Key Strengths**





State of Art Manufacturing Facilities and advanced R&D Capabilities  • Well equipped with latest upgraded Technology Machines	01
Diversified Product offerings	
<ul> <li>Manufactures diverse range of products with wide applications across sectors</li> </ul>	
<ul> <li>Further expanding product offerings to increase wallet share with existing customers and adding new clients</li> </ul>	
Clients	02
Rich Management Experience	
<ul><li>Dynamic &amp; rich experience in special steel sector</li></ul>	
<ul> <li>Diverse team with right mix of operational &amp; technical expertise along with dedicated and skilled</li> </ul>	
employee base	03
Quality Standards & Assurance	
<ul> <li>Adherence to quality standards across all stages of manufacturing</li> </ul>	
<ul> <li>Checked for dimensional accuracy &amp; temper at every stage</li> </ul>	
<ul> <li>Well equipped modern testing facilities to check for physical, mechanical &amp; chemical properties</li> </ul>	04
Brand Image	
<ul> <li>Continuous brand building exercise by providing excellent services to satisfy our</li> </ul>	
customers	
	05

## 200+ Reputed & Long term customers....





#### Cars











#### **Two Wheelers**











#### **HCL/LCVs**









DAIMLER

### **Auto Components**











#### **Tractors**











### **Off Highway Vehicles**

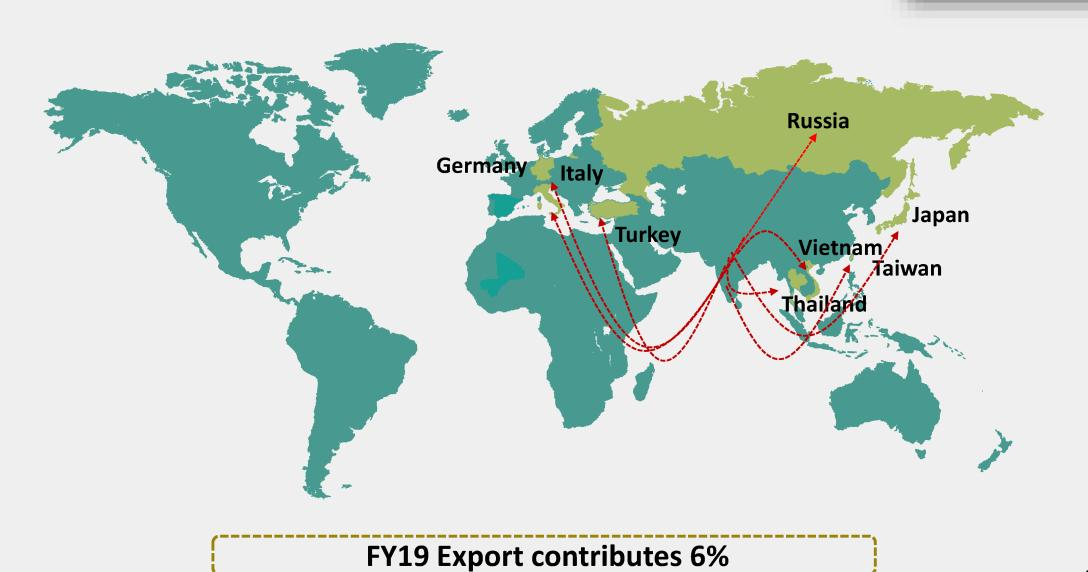






## ... Across Globe with Customer Base







## **Investing in Our Real Assets**





## Vardhman Leadership Development Program Park Plaza, Ludhiana -16<sup>th</sup> to 20<sup>th</sup> January 2019







#### **Centre for Creative Leadership**

- CCL US based Organisation –
   offers leadership programs
   across 160 countries, FT top10
   in executive education with
   500K alumni over 50 years
- Customized leadership training for 12 senior management

#### 'Manav Vikas Kendra'

- Training programs –
   functional, attitudinal, skill
   development, quality –
   across all levels of employees
- Specialized & customized programs

#### 'EKLAVYA - B.Sc. to B. Tech.'

- New Initiative undertaken
- Formalized training programs that focus on technical knowledge, enhance skill sets and productive efficiencies of personnel

## **Way Ahead**







- Increase melting capacity to 2,40,000 TPA and Rolling Capacity to 2,20,000 TPA by FY21
- Target of achieving full capacity utilization, quality improvement, cost reduction & product mix enrichment in consultation with Aichi Steel
   Corporation

#### **Joint Venture & Technical Alliance**

- In down stream value added products
- Build strong technical alliance with global player
- Explore value added products like high alloy steel through ingot casting route over time

### **De-risking Business**

 Explore avenues – increase high margin products, enter into new geographies, change in customer mix and expand into new industry applications

### **Thank You**







534392





REUTERS :

**VARM.BO** 

## For further information, please contact:

**Investor Relations Advisors:** Company:

**Vardhman Special Steels Limited Bridge Investor Relations Pvt. Ltd.** 

Mr. Sanjeev Singla Mr. Amit Sharma

sanjeevsingla@vardhman.com amit@bridge-ir.com 022 26873003

www.vardhmansteel.com Mr. Smit Shah

> smit@bridge-ir.com 022 26873003

www.bridge-ir.com