

PRICOL LIMITED

Passion to Excel

109, Race Course, Coimbatore-641 018, India

+91 422 433 6000

pricol.com

CIN: L34200TZ2011PLC022194

★ CUSTOMERS ★ EMPLOYEES ★ SHAREHOLDERS ★ SUPPLIERS

PL/SEC/TGT/2023-2024/029 Thursday, 11th May 2023

Listing Department	Corporate Relationship Department
National Stock Exchange of India Limited	BSE Limited
"Exchange Plaza', C-1, Block G	1st Floor, New Trading Ring
Bandra-Kurla Complex,	Rotunda Building, P J Towers,
Bandra (E), Mumbai - 400051	Dalal Street, Fort, Mumbai 400 001
Script Code: PRICOLLTD	Script Code: 540293

Dear Sir,

Sub: INVESTOR PRESENTATION

Pursuant to Regulation 30(6) of SEBI (Listing Obligations and Disclosure Requirements) Regulations, 2015, we herewith submit the presentation to be used for the **Investor Conference call** on the audited financial results for the quarter and year ended 31st March 2023, **to be held today (11th May 2023) at 04:00 PM (IST)**.

This is for your information and records.

Thanking you

Yours faithfully, For Pricol Limited

T.G.Thamizhanban Company Secretary ICSI M.No: F7897

Encl: As above











Q4 - FY23 | Earnings Presentation 11-May-2023

Disclaimer

The contents of this presentation are for informational purposes only and for the reader's personal non-commercial use. The contents are intended but not guaranteed to be correct compete or absolutely, accurate. This presentation also contains forward-looking statements based on the currently held beliefs and assumptions of the Management of the Company, which are expressed in good faith and in their opinion are reasonable.

Forward looking statements involve known and unknown risks, contingencies, uncertainties, market conditions and other factors which may cause the actual results, financial condition, performance or achievements of the Company or industry results to differ materially from the results, financial condition, performance or achievements expressed or implied by such forward-looking statements. The Company disclaims any obligation or liability to any person for any loss or damage caused by errors or omissions whether arising from negligence, accident or any other cause.

Recipients of this presentation are not to construe its contents or any prior or subsequent communications from or with the Company or its representatives as investment advice. In addition, this presentation does not purport to be all inclusive or to contain all the information that may be required to make a full analysis of the Company and of the relevance and adequacy of the information and should make such other investigations as they deem necessary.



Corporate Profile



Pricol Limited commenced operations in 1974 with headquarters in Coimbatore, India.



3 International Office in Tokyo, Singapore & Dubai





9 Manufacturing Locations 8 Manufacturing Plants in India 1 Subsidiary Plant in Indonesia



2 Technology Centres at Coimbatore ~ 4.5% spend on total revenue for R&D



Leading Industry Certifications IATF 16949:2016, ISO 14001:2015, ISO 45001:2018. (Obtained ISO 9001 in the year 1993)







Product Vertical

A. Driver Information and Connected Vehicle Solutions

Connected Vehicle Solutions









E-Cockpit

TFT Clusters

Instrument Cluster













Heads Up Display (HUD)

Telematics (End-to-End Solution with Cloud & Cyber Security)



Sensors





Reed Type Fuel Level Sensor

TFR Type Fuel Level Sensor

Battery Management System (BMS)



Low



Mid



B. Actuation, Control and Fluid Management Systems

Fuel Pump Module








Oil Pumps





Variable Displacement Oil Pumps

Disc Brake





Water Pumps







Electrical Coolant Pumps





Wiping Systems





Electrical Oil Pump



Cabin Tilting System



E-Purge Valve



Fuel Feed Pump





Our Major Customers

TWO / THREE WHEELERS





































COMMERCIAL WHEELERS















INDUSTRIAL & OTHERS

















FOUR WHEELERS















TRACTORS

























OFF ROAD VEHICLE

















Recent Partnership

Key Partnerships



Sibros' connected all-in-one platform will complement Pricol's suite of products on Driver Information Systems (DIS) and **Telematics** to offer **end-to-end solutions** to the OEMs. The cloud-based platform of Sibros, combined with the next generation products of Pricol, will enable features such as OTA software and firmware updates, vehicle data insights for analytics, diagnostics and troubleshooting for the OEMs to make the best use of the connected solutions.



Entered into an International licensing agreement with BMS PowerSafe, a part of Startec Group to manufacture and sell **Battery Management System (BMS)** for Indian Market. In this partnership, Pricol will be licensing the product and process technology of BMS from Partner and will be manufacturing complete BMS in-house. This partnership has opened up a new arena for Pricol to add a pure play EV product in our portfolio. The company is recognized as the top 3 pure players of BMS suppliers in Europe.



Pricol in partnership with PSG Institutions has launched a **Center of Excellence (CoE)** to develop high efficiency **micro motors and Robotics and artificial Intelligence** based processes and equipment. With Pricol's strong foot print in product domain and customer connect and PSG Institutions' expertise in first principle fundamentals, the CoE will certainly benefit the community at large to come out with world class new technology products and processes



Pricol is partnered with CGI studio for **Human Machine Interface (HMI) Solutions** Candera will, help in HMI solutions with shorter lead time, cost effective solutions – all made possible by having a single HMI tool to support Next Generation Display Systems to be built on various Product Platforms which is indigenously developed by Pricol.



Key Highlights



AWARD FROM CII FOR BUSINESS INNOVATION

Pricol has been recognized with the "Business Innovation" Award by the Confederation of Indian Industries (CII) Tamil Nadu for the various innovations done on Driver Information and Connected vehicle solutions.





AWARD FROM HONDA MOTORCYCLE AND SCOOTER INDIA

Award received from Honda Motorcycle and Scooters India "Best Delivery Management"

at Annual Supplier Conference.



Select New Product Launches

Q4 FY23 Product Launch (DICVS)



(DOST)

Ashok Leyland



Bajaj

(Pulsar NS 125)



Bajaj

(Pulsar NS 160)



Switch Mobility

(E-LCV)



Switch Mobility

(E-BUS)



Force Motors

(Urbania)



Q4 FY23 Product Launch (ACFMS)

Domestic



TATA Motors
(E-BUS)



Fuel Pump Module

Bajaj - KTM

(Duke)

Exports



Oil Pump Assy. FPT Powertrain Technologies



Oil Pump Assy.

Ducati



Financials

Key Financial Highlights (Consolidated)

Q4-FY23 Financial Performance

Revenue from Operations	EBITDA	EBITDA Margin
INR 5,097 Mn	INR 623 Mn	12.23 %
PAT	PAT Margin	EPS
INR 298 Mn	5.85%	INR 2.45

FY23 Financial Performance

Revenue from Operations	EBITDA *	EBITDA Margin
INR 19,028 Mn	INR 2,358 Mn	12.39 %
PAT*	PAT Margin	EPS
INR 1,149Mn	6.04%	INR 10.23

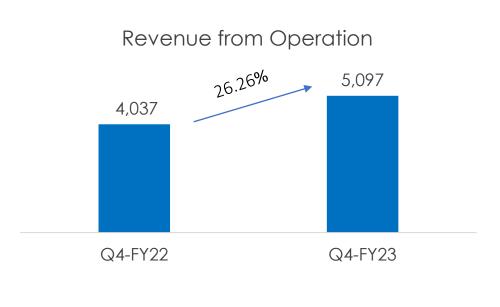
^{*}Excluding exceptional items of INR 97.50 Mn

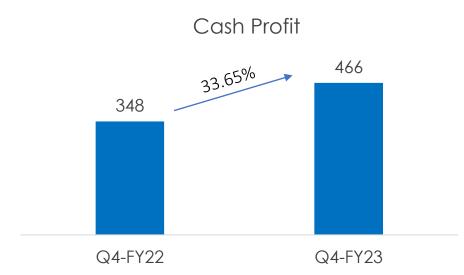
Q4-FY23 Business Highlights

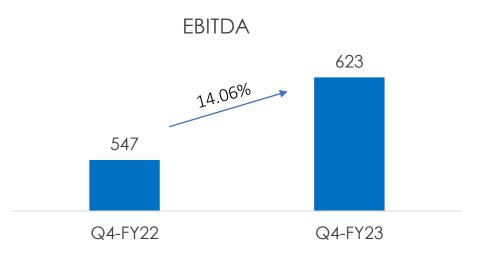
- Production capacity enhancement in Tool room, Plastic Component Manufacturing Shop and SMT (Surface Mount Technology) for PCB assembly line by adding new machines.
- Award from CII as "Trendsetters in Business Innovation" for the various innovations done on Driver Information and Connected Vehicle Solutions.
- Award from Honda Motorcycle and Scooter India (HMSI) for Best Delivery Management at their Annual Supplier Conference.

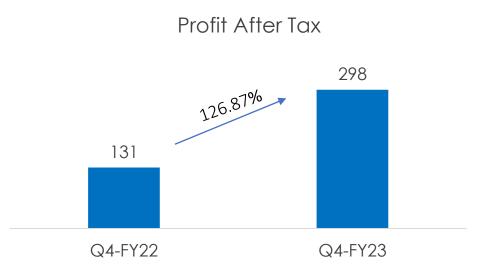


Quarterly Financial Performance (Consolidated)

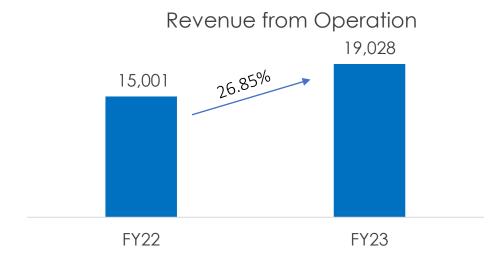


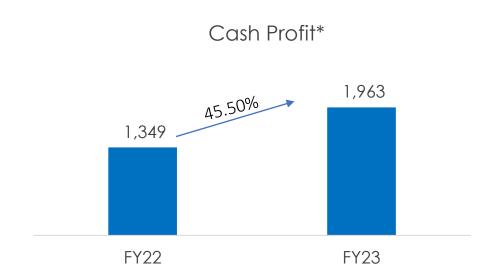


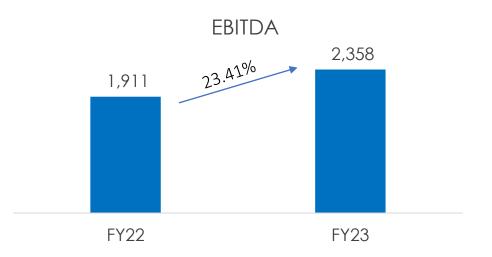




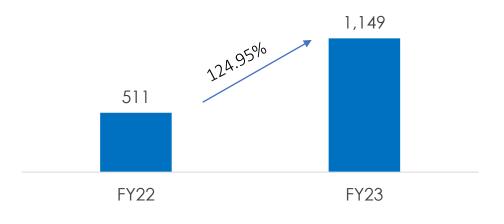








Profit After Tax





Quarterly Income Statement (Consolidated)

Particulars (INR Mn)	Q4 FY22 (Restated)	Q4 FY23	
Revenue from Operations	4,036.88	5,096.86	
Other Operational Revenue	106.18	137.99	
Other Revenue	14.95	18.87	
Total Income	4,158.01	5,253.71	
Total Expenses	3,633.95	4,620.74	
Depreciation and amortisation expenses	198.99	172.45	
Finance costs	52.47	48.60	
PBT before exceptional Item	272.61	411.92	
Exceptional Item	_	-	
PBT	272.61	411.92	
Tax	141.24	113.89	
PAT	131.37	298.03	
Other Comprehensive Income (After Tax)	18.12	-4.73	
Total Comprehensive Income	149.49	293.30	
EPS (INR)	1.08	2.45	



Particulars (INR Mn)	FY22 (Restated)	FY23	
Revenue from Operations	15,000.69	19,028.31	
Other Operational Revenue	446.24	557.30	
Other Revenue	88.21	45.85	
Total Income	15,535.14	19,631.46	
Total Expenses	13,641.13	17,300.86	
Depreciation and amortisation expenses	818.39	779.08	
Finance costs	272.82	182.83	
PBT before exceptional Item	802.79	1,368.70	
Exceptional Item	_	97.50	
PBT	802.79	1,466.20	
Tax	291.86	219.35	
PAT	510.94	1,246.85	
Other Comprehensive Income (After Tax)	19.49	34.15	
Total Comprehensive Income	530.43	1,281.00	
EPS (INR)	4.19	10.23	



Historical Income Statement (Consolidated)

Particulars (INR Mn)	FY20	FY21	FY22 (Restated)	FY23
Revenue from Operations	11,781.48	13,589.42	15,000.69	19,028.31
Other Operational Revenue	612.81	541.72	446.24	557.30
Other Revenue	148.65	78.40	88.21	45.85
Total Income	12,542.93	14,209.53	15,535.14	19,631.46
Total Expenses	11,540.42	12,351.97	13,641.13	17,300.86
Depreciation and amortisation expenses	959.36	941.90	818.39	779.08
Finance costs	338.17	430.71	272.82	182.83
PBT before exceptional Item	(295.02)	484.95	802.79	1,368.70
Exceptional Item	-	-	-	97.50
PBT	(295.02)	484.95	802.79	1,466.20
Tax	(35.62)	326.66	291.86	219.35
PAT	(259.40)	158.29	510.94	1,246.85
Discontinued operations	(728.14)	256.69	-	_
Other Comprehensive Income (After Tax)	49.76	19.49	19.49	34.15
Total Comprehensive Income	(937.78)	434.47	530.43	1,281.00
EPS (INR)	(2.49)	1.45	4.19	10.23

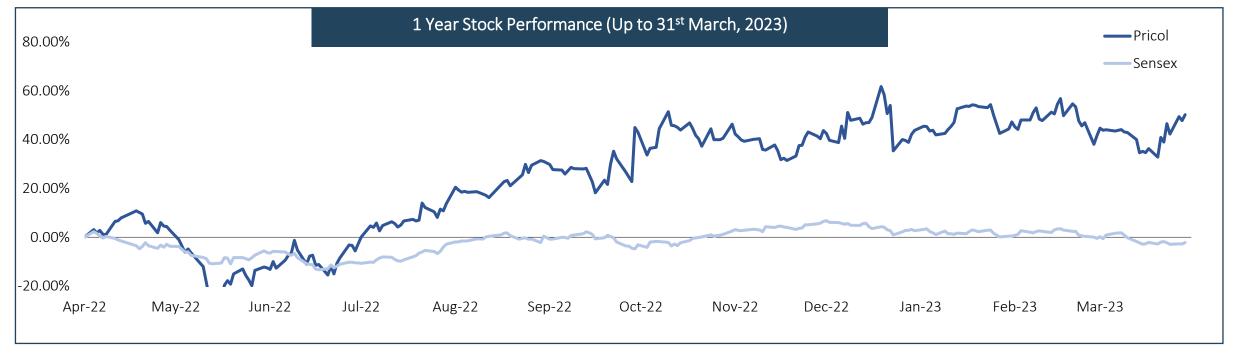


Equity and Liabilities (INR Mn)	FY21	FY22 (Restated)	FY23
Shareholders Fund			
Share Capital	121.88	121.88	121.88
Other Equity	5,126.31	5,639.94	6,920.95
Total Equity	5,248.20	5,761.82	7,042.83
Non Current Liabilities			
Long Term borrowings	1,996.80	931.10	267.58
Lease Liabilities	250.31	189.98	135.80
Other Financial Liabilities	90.10	49.07	8.10
Long term provisions	122.08	123.54	148.65
Deferred tax liabilities (Net)	573.57	563.17	410.68
Other Non-Current Liabilities	-	-	12.79
Total Non-Current Liabilities	3,032.86	1,856.86	983.59
Current Liabilities			
Short Term Borrowings	482.76	349.54	624.44
Lease Liability	55.74	63.57	75.46
Trade payables	2,818.02	2,699.45	2,826.30
Other Financial Liabilities	507.97	959.70	1,059.19
Other Current Liabilities	143.67	178.51	246.22
Short Term Provisions	55.96	104.56	111.13
Current Tax Liabilities	17.32	13.56	26.27
Total Current Liabilities	4,081.43	4,368.87	4,969.02
Liabilities in relation to Non-		_	67.20
Current Assets held for sale			
Total	12,362.49	11,987.55	13,062.63

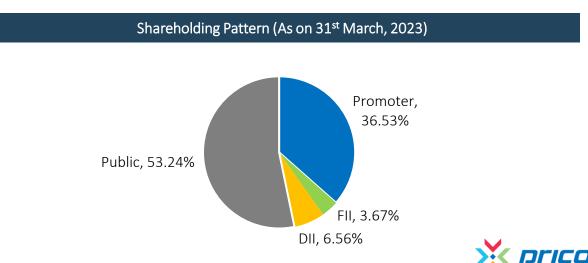
Assets (INR Mn)	FY21 FY22 (Restated)		FY23
Non Current Assets			
Fixed Assets			
Property, Plant & Equipment	3,746.68	3,743.54	3,958.63
Right of use assets	459.14	391.69	344.64
Capital work in progress	197.57	84.40	139.86
Investment Property	150.35	153.88	69.50
Goodwill	894.06	794.72	695.38
Other Intangible assets	1,168.30	1,034.38	902.95
Intangible Assets under Development	-	-	6.25
Investments	_	-	12.00
Other Financial Assets	80.44	67.31	73.25
Other Non Current Assets	350.18	218.50	232.14
Deferred Tax Assets	12.98	6.33	3.46
Total Non-Current Assets	7,059.70	6,494.76	6,438.05
Current Assets			
Inventories	2,431.58	2,364.73	2,716.79
Trade Receivables	1,878.78	2,389.21	2,677.37
Cash and Cash Equivalents	382.05	225.86	559.97
Other Bank Balances	365.40	281.09	279.42
Investments	8.02	21.30	36.39
Other Financial Assets	9.47	8.15	3.00
Other Current Assets	227.49	202.46	155.95
Total Current Assets	5,302.79	5,492.79	6,428.89
Non- Current Asset held for sale	_	-	195.69
Total	12,362.49	11,987.55	13,062.63



Capital Market Data



Price Data (As on 31st March, 2023)	INR
Face Value	1.0
Closing Value	207.2
High Price/Low Price (NSE)	219.25/88.9
Total Volume (Mn)	1.164
Equity Shareholder Outstanding (Mn)	121.9
Market Cap (Mn)	239.09





Investor Relations

Valorem Advisors

Email: pricol@valoremadvisors.com

Tel: +91-22-4903-9500

Company Secretary & Compliance Officer

Details: Mr. T.G Thamizhanban Pricol Limited

Email: <u>cs@pricol.co.in</u>

Tel: +91 42-2433-6238