

IMFA Building Bhubaneswar -751010 Odisha, India

Corporate Identity No. L271010R1961PLC000428

TEL +91 674 3051000 +91 674 2580100 FAX +91 674 2580020 +91 674 2580145

mail@imfa.in

www.imfa.in

25th October, 2018

The Listing Department
National Stock Exchange of India Ltd.
Exchange Plaza
Plot No.C/1, G. Block
Bandra-Kurla Complex
Bandra (E)
Mumbai-400051

Stock Symbol & Series: IMFA, EQ

Floor 25, P.J. Towers Dalal Street , Fort Mumbai-400001

(Corporate Services)

BSE Limited

Stock Code: 533047

The Deputy General Manager

Dear Sir,

Further to our letter dated 16^{th} October 2018, the investor call was held today at 3.00 PM and the investor presentation is enclosed herewith which may kindly be taken on record.

Thanking you,

Yours faithfully

For INDIAN METALS & FERRO ALLOYS LIMITED

(PREM KHANDELWAL)
CFO & COMPANY SECRETARY

Encl: As above

IMFA Investor Update Q2 FY19

October 23, 2018



Contents

Company Overview

Performance Highlights

Financial Summary for Q2 FY19

Financial Highlights

Performance Snapshot



Company Overview

- Founded by Dr Bansidhar Panda in 1961
- Leading fully integrated producer of ferro alloys
 - 187 MVA installed furnace capacity (Therubali & Choudwar)
 - •258 MW captive power generation capacity (Choudwar)
 - 3 MW captive solar power generation capacity (Therubali)
 - Own chrome ore mines (Sukinda & Mahagiri)

 Integrated Management System comprising quality, environment and occupational health & safety certification

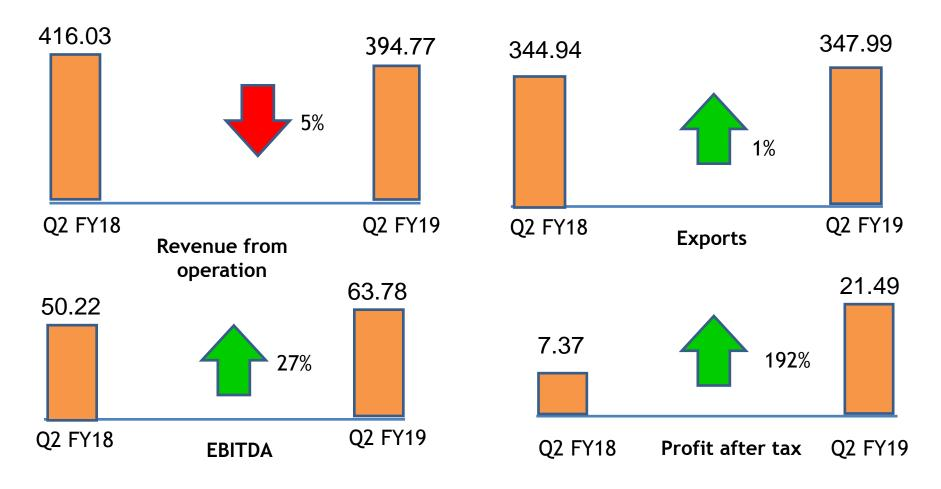


Performance Highlights for Q2 FY19 vs Q2 FY18

- Net Profit of Rs 21.49 crores vs Rs 7.37 crores
- •Revenue of Rs 394.77 crores vs Rs 416.03 crores
- Exports of Rs 347.99 crores vs Rs 344.94 crores
- •Ferro Chrome production of 47,021 tonnes vs 58,413 tonnes
- Power generation of 223 million units vs 254 million units

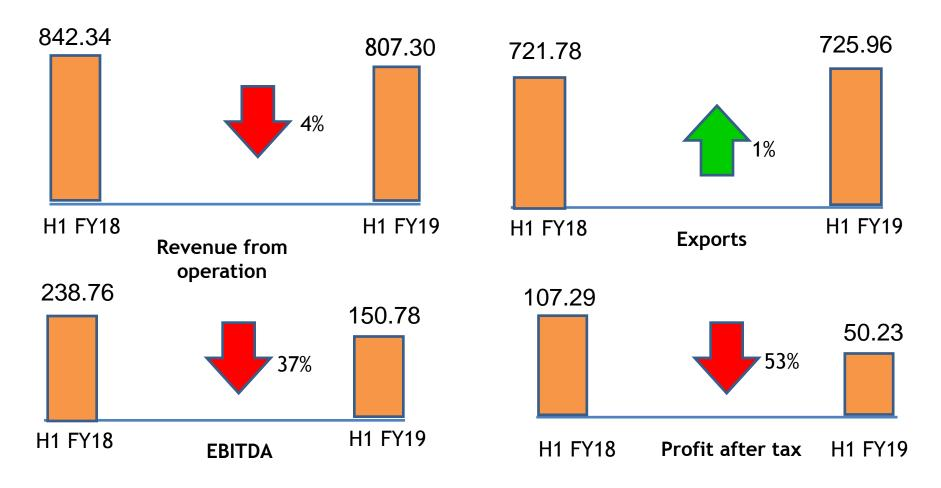


Financial Summary for Q2 FY19 & Q2 FY18



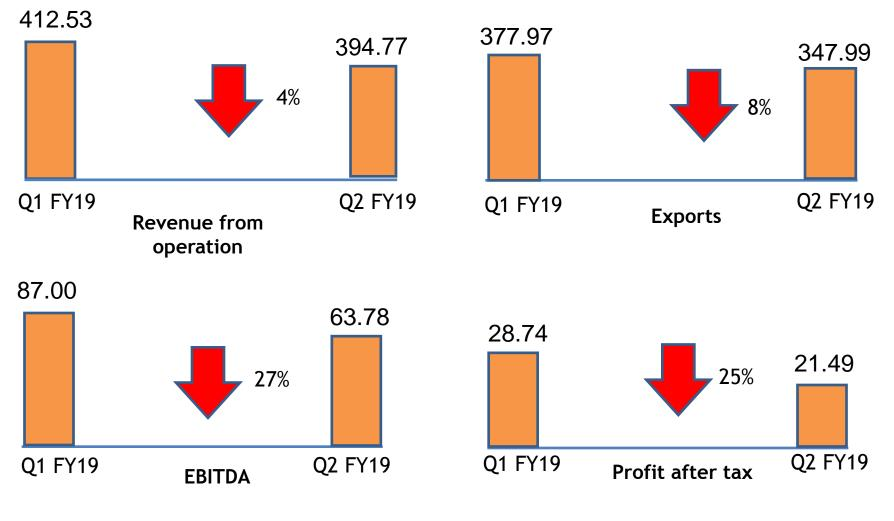


Financial Summary for H1 FY19 & H1 FY18





Financial Summary for Q2 FY19 & Q1 FY19





Rs. in crore

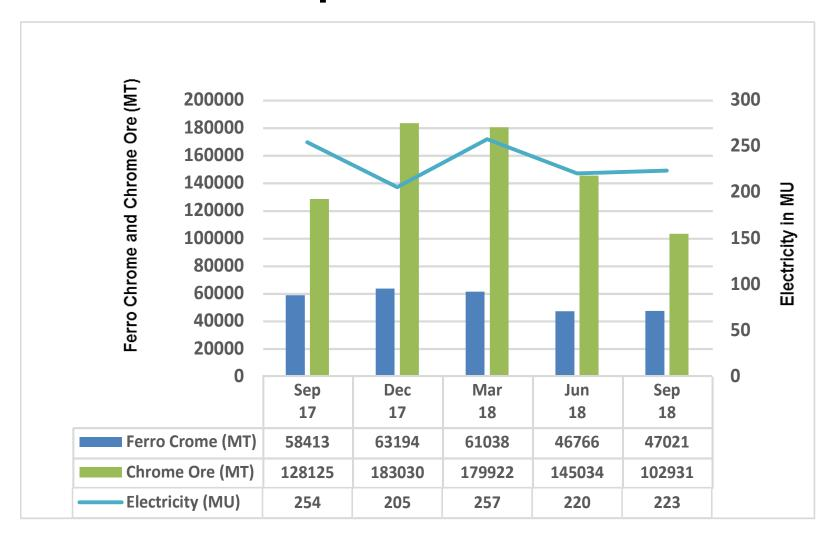
Financial Highlights—over past 5 quarters

Rs. in crore

Particulars	Q2FY19	Q1FY19	Q4FY18	Q3FY18	Q2FY18
Total Income	398.60	415.58	451.73	490.44	424.04
EBITDA	63.78	87.00	62.68	159.95	50.22
EBITDA Margin(%)	16.00	20.93	13.88	32.61	11.84
EBIT	39.87	63.61	36.60	134.80	25.99
EBIT Margin(%)	10.00	15.31	8.10	27.49	6.13
PAT	21.49	28.74	4.90	74.74	7.37
PAT Margin(%)	5.39	6.92	1.08	15.24	1.74
EPS (in Rs)	7.97	10.65	1.81	27.71	2.73



Performance Snapshot





Contact Details

Prem Khandelwal

CFO & Company Secretary, IMFA Ltd +91-99372 97021

pkhandelwal@imfa.in

Suman Das Sarma

+91-98200 51946

sumandas.sarma@ketchumsampark.com

