

By Online submission

Sec/17-18/48 Date: 25-05-2017

To,
The General Manager,
Department of Corporate Services
BSE Ltd.

1st Floor, New Trading Ring, Rotunda Building, P.J. Tower, Dalal Street, Fort, Mumbai- 400 001.

BSE Code: 524370

To,
The General Manager,
National Stock Exchange of India Ltd.,
Exchange Plaza,
Plot no. C/1, G Block,
Bandra-Kurla Complex
Bandra (E), Mumbai - 400 051.

NSE Code: BODALCHEM

Dear Sir/ Madam,

SUB: Q4 AND FULL YEAR FY2017 EARNING PRESENTATION.

Ref: Regulation 30, Schedule III part A of SEBI (Listing obligation and Disclosure Requirements) Regulation, 2015

With reference to above captioned subject, we herewith enclose Q4 and full year FY2017 earning presentation.

This is for your information and record please.

Thanking You, Yours faithfully,

For, BODAL CHEMICALS LTD.

Ashutosh B. Bhat Company Secret

Encl: a/a



Coming out with flying colours



Q4 and Full Year FY2017 Earnings Presentation

May 25, 2017

Why Bodal Chemicals



Global Leadership Position



Competitive Advantages



Financial Discipline



Strong Growth Engine



Formula for Success

- 5% market share globally (Dye Intermediates)
- 20% market share in India (Dye Intermediates)
- Produce the largest variety of Dye Intermediates
- Most integrated Dyestuff player in India
- Captive power plant and steam generation
- Reduced logistics cost and protection from raw material price volatility from in house sourcing of inputs
- Export to over 45 countries
- Net Debt to Equity of 0.38x & Net Debt/LTM EBITDA of 0.59x
- High margin products such as Speciality Chemicals and Liquid Dyestuff expected to diversify revenue streams

Poised to enter a new growth trajectory

Performance Highlights



FY2017 Vs. FY2016*

Total Sales

Rs. 12,363 mn

Growth: 35.9%

EBITDA

Rs. 2,375 mn

Margin: 19.2%

Domestic Sales

Rs. 8,745 mn

Growth: 46.8%

PAT

Rs. 1,286 mn

Margin: 10.4%

Management Commentary

"We are pleased to report a strong operational performance with significant improvement in profitability for the full year FY2017. This robust growth was driven by better price realization in certain Dye Intermediaries products coupled with increase in domestic demand and better product mix. Our consolidated PAT margins during the year improved by over 95 basis points. This improvement is a testimony to the management's relentless focus on enhancing utilization level and operational efficiencies.

In line with our strategy to consolidate Bodal Chemicals' position in the local and global markets of dyestuff and dyes intermediates, we acquired 70% stake in dye intermediates manufacturer SPS Processors Pvt. Ltd. in March 2017. This acquisition coupled with our other ongoing business initiatives for diversification and capacity expansion is expected to drive growth in the near to medium term."

- Mr. Ankit S Patel, Executive Director

Robust operational and financial performance

^{*} Consolidated numbers for full year FY2017 and FY2016

Financial Performance



	Standalone				Consolidated			
	Q4		у-о-у	Q3	q-o-q	Full Year		у-о-у
(Rs. million)	FY2017	FY2016	Growth (%)	FY2017	Growth (%)	FY2017	FY2016	Growth (%)
Total Income from Operations	2,905.3	2,055.3	41.4%	2,756.9	5.4%	12,363.0	9,099.2	35.9%
EBITDA	592.3	443.1	33.7%	572.2	3.5%	2,374.8	1,685.2	40.9%
Margin (%)	20.4%	21.6%		20.8%		19.2%	18.5%	
Net Profit	321.5	225.9	42.3%	315.6	1.9%	1,285.8	859.9	49.5%
Margin (%)	11.1%	11.0%		11.4%		10.4%	9.4%	
Earnings Per Share (EPS)	2.95	2.07	<i>4</i> 2.5%	2.89	2.1%	11.79	7.88	49.6%

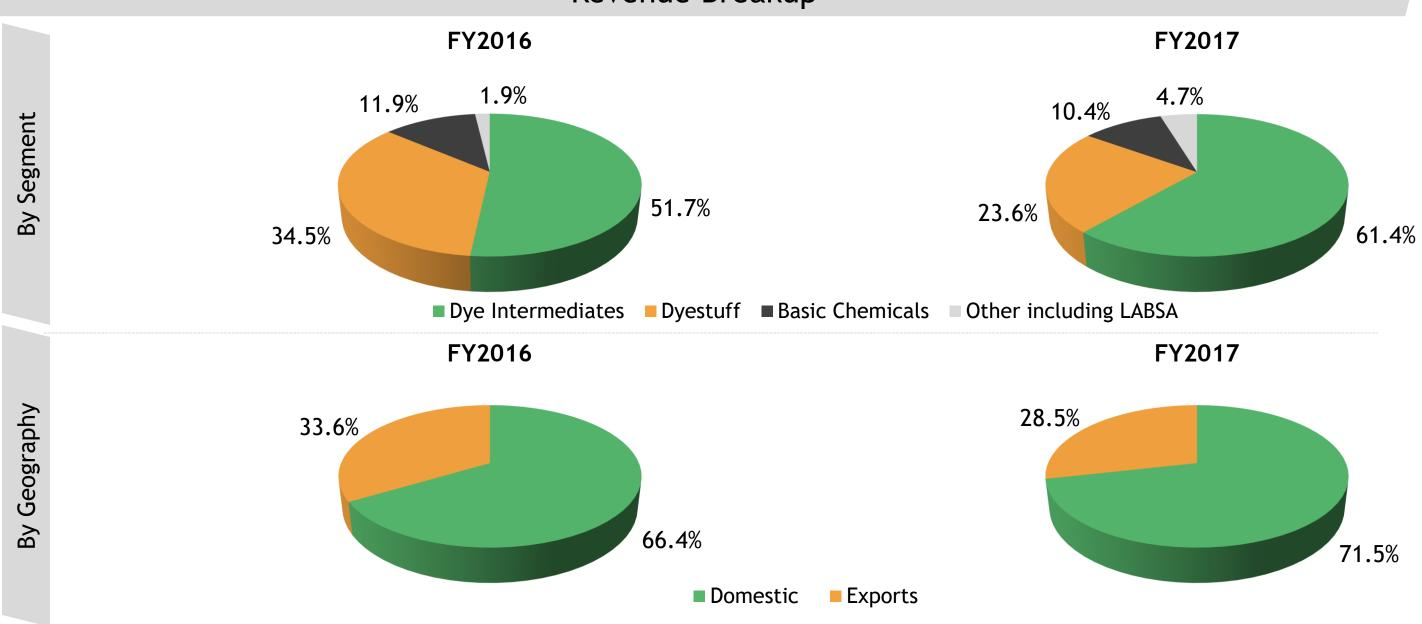
- Robust growth in total income in FY2017 supported by better price realization for certain Dye Intermediaries products coupled with improvement in demand in the domestic market and better product mix
- Profitability for the full year was benefitted from better operational efficiency along with reduction in finance cost, which aided margins improvement

Improving profitability supported by increasing domestic demand

Segmental Financial Performance



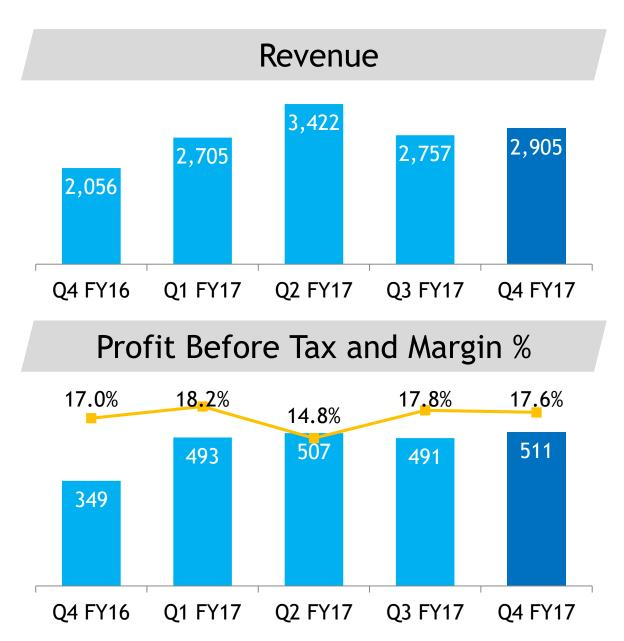


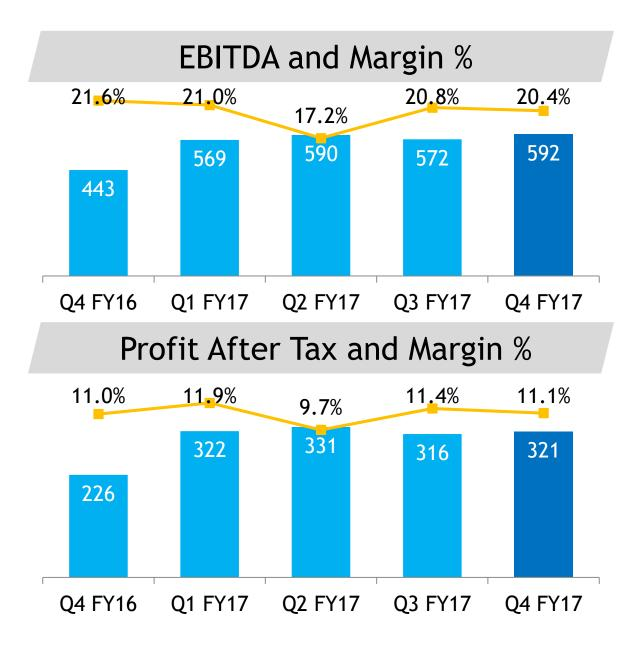


Well diversified revenue

From Strength to Strength







Note: Figures in Rs. million

A strong underlying business underpins our financial performance

Coming out with flying colours

Q4 and Full Year FY2017 Earnings Presentation

Result of Financial Discipline



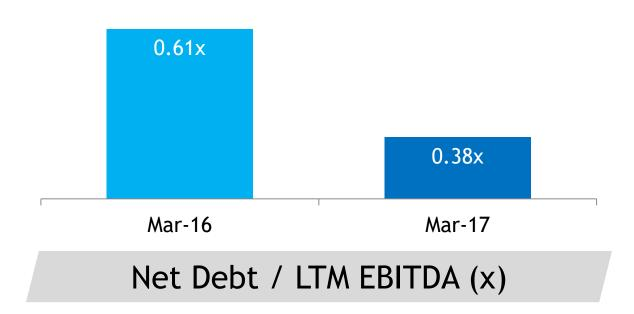
Leverage Analysis

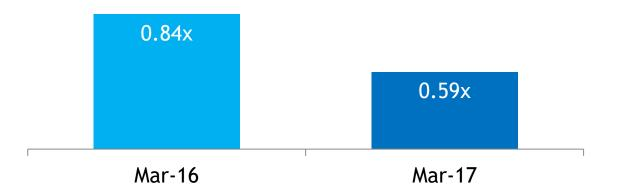
Particulars (Rs. million)	31-Mar-17	31-Mar-16
Short Term Borrowings	1,411	1,422
Long Term Borrowings	79	7
Current Portion of Long Term Borrowings	19	-
Total Debt	1,509	1,429
Less: Cash & Cash Equivalents	145	5
Net Debt / (Net Cash)	1,364	1,424
Net Worth	3,593	2,346

Credit Ratings

Bank Facility	Credit Rating
Long Term Bank Facilities	CARE A
Short Term Bank Facilities	CARE A1



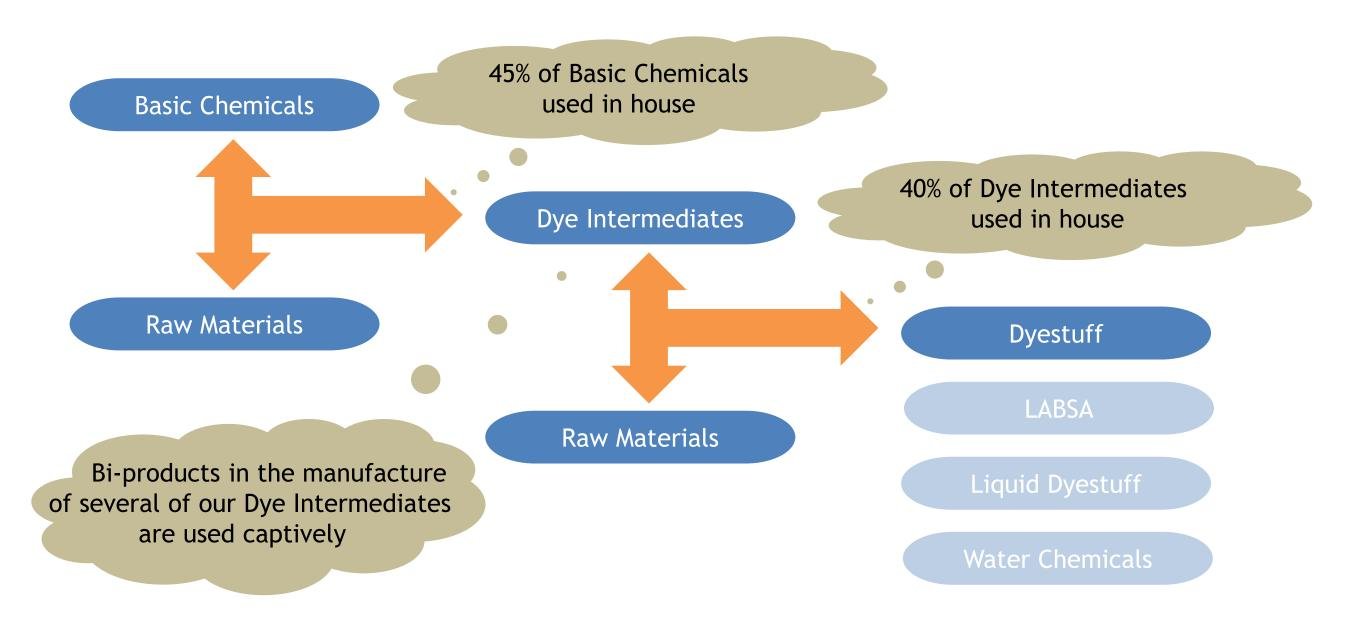




Sound financial health complements a strong business model

What's Unique About Our Business

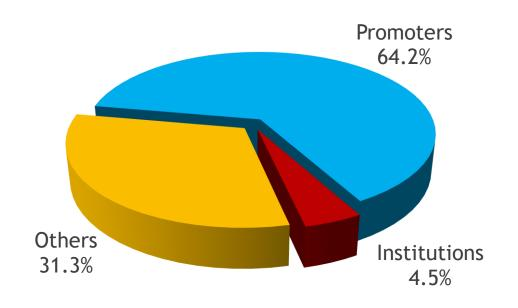




The level of integration is what sets us apart

Shareholding Pattern





Market Data					
Market Cap. (Rs. mn) (25-May-17)	17,026.2				
Outstanding Shares (mn)	109.1				
Bloomberg Ticker	BODL:IN				
Reuters Ticker	BODA.NS				
BSE Ticker	524370				
NSE Ticker	BODALCHEM				

Shareholders	Mar-16	Jun-16	Sep-16	Dec-16	Mar-17
Promoter	69.21%	67.35%	65.55%	65.55%	64.17%
Institutions	0.29%	1.21%	5.30%	4.56%	4.52%
Others	30.50%	31.44%	29.15%	29.89%	31.31%
Total	100.0%	100.0%	100.0%	100.0%	100%

Increasing public shareholder base

Board of Directors



Mr. Suresh J. Patel
Chairman & Managing Director

Mr. Bhavin S. Patel Executive Director

Mr. Ankit S. Patel Executive Director

Mr. Surendra N. Shah Independent Director

Mr. Bipin R. Patel Independent Director

Mr. Nalin Kumar Independent Director

Ms. Neha Huddar Independent Director

Core Management Team



Mr. Suresh J. Patel
Chairman & Managing Director

Mr. Bhavin S. Patel Executive Director

Mr. Ankit S. Patel Executive Director

Mr. Prasad H. Pujari Head - Sulphur Products Division

Mr. Mayur B. Padhya Chief Financial Officer Mr. V. K. Shashidharan Vice President - Technical

Mr. Bansibhai Patel

President - Production & Technical

Mr. Rakeshbhai R. Patel

President - Production & Technical

Mr. N. K. Tiwari
Senior Consultant (Indirect Tax)



Ajay Tambhale / Bijay Sharma
Churchgate Partners
+91 22 6169 5988
Bodal@churchgatepartners.com

+91 79 2583 5437

mayur@bodal.com