



CIN - L31501HR1973PLC007543 2nd Floor, Padma Tower-1, Rajendra Place, New Delhi-110 008 Ph.: +91-11-25810093-96, 47108000 Fax : +91-11-25789560 E-mail : cs@surya.in Website : www.surya.co.in

SRL/NK/2018-19/49 14<sup>th</sup> December, 2018

BSE Limited Corporate Relationship Department 2<sup>nd</sup> Floor, New Trading Wing Rotunda Building, P J Towers Dalal Street MUMBAI – 400 001. Scrip Code : 500336 National Stock Exchange of India Ltd. Exchange Plaza, 5<sup>th</sup> Floor Plot No.C/1, G Block Bandra – Kurla Complex Bandra (E) MUMBAI – 400 051. Scrip Code : SURYAROSNI

#### Sub: INVESTOR PRESENTATION.

Dear Sir/ Madam,

Please find enclosed herewith the copy of latest edition of Investor presentation of the Company.

This is for your information.

Thanking you.

Yours faithfully, for SURYA ROSHNI LIMITED

B B SINGAL SR. VP & COMPANY SECRETARY











#### SURYA ROSHNI LIMITED

Investor Presentation December 2018 Contents





The International Tube and Pipe Trade Fair, Germany, April 2018



Light India 2018, New Delhi

#### Surya Roshni – A corporate with a strong foundation

**SURYA** 

# Established in 1973, SURYA spearheaded the technological revolution

- Evolved as one of the fully integrated
   Steel Pipes & Strips and Lighting &
   Consumer Durables conglomerate
- Strong Brand and wide spread
   Distribution Network
- # 1 in India for manufacturing of ERWGI Pipes
- Largest exporter of ERW Pipes.
- # 2 in India for Lighting products

#### 50 +

Exports across countries globally

**100 %** Backward integrated

5 years +

Association with over 50% of lighting distributors

#### 2,500 +

Distributors

#### 2,50,000

Retail/Dealer outlets

#### FY 2017-18

#### Rs 50,118 million, 20% YoY 个

**Revenues from operations** 

Rs 3,486 million, 11% YoY 个
EBITDA

Rs 1,080 million, 25% YoY 个

PAT






EBITDA: Earnings before Interest Taxes Depreciation and Amortization PAT: Profit After Taxes ROCE: Returns of Capital Employed ROE: Returns on Equity Financial figures are as per the financial year ended 2017-18

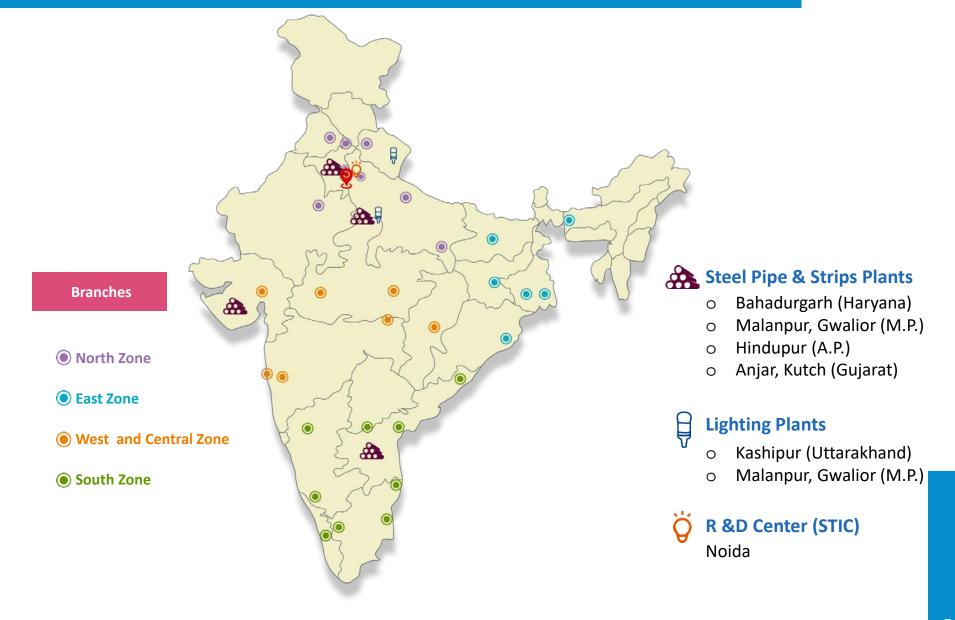
#### **Business Segment**



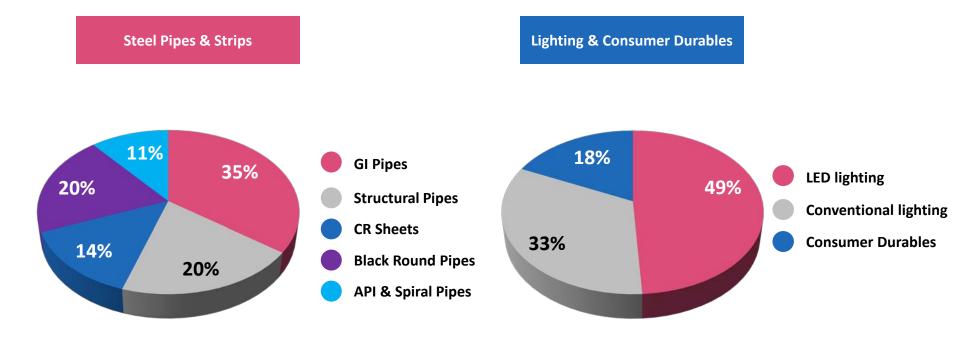




#### With a PAN India Manufacturing Presence

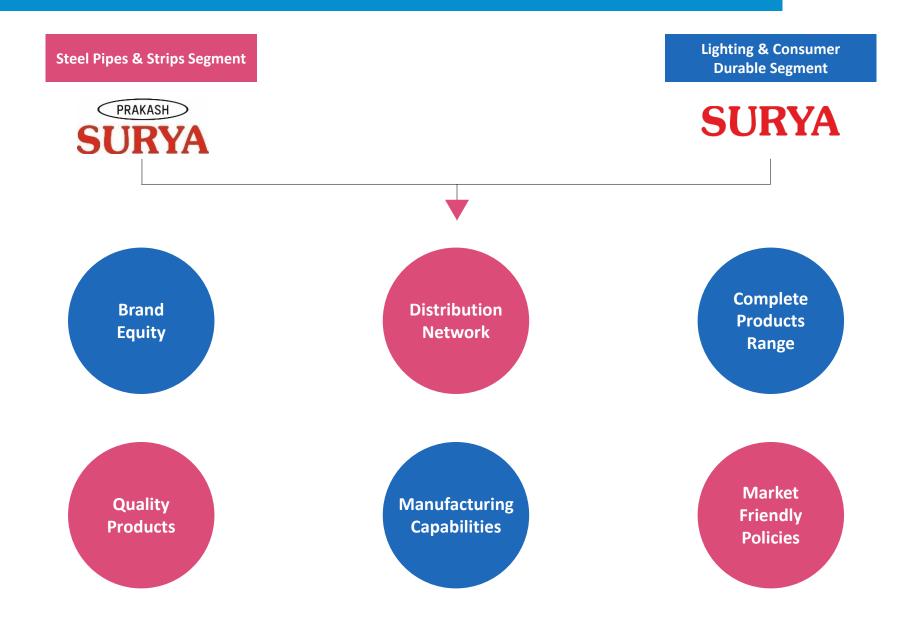






Particulars (Rs. in million)	Steel Pipes Segment	Lighting Segment	Total
Revenue	36,168	13,950	50,118
% Share	72%	28%	100%

#### **Competitively Positioned**







## Steel Pipes & Strips

**Extensive Applications** 

#### **Steel Pipes & Strips Business – leading by quality**



Position and Brand	Company is the largest exporter of ERW Pipes and largest manufacturer of India under <b>Brand "PRAKASH SURYA"</b>					
Particulars	2016	-17	2017-18			
Turnover (Net of Taxes) (Rs. in million)	26,049		35,545 (CAGR 3 Year @ 14%)			
Value increase (in %)	13%		36%			
Volume Growth (in %)	7%		20	)%		
Plant Locations	Bahadurgarh (Haryana)	Gwalior (M.P.)	Anjar (Gujarat)	Hindupur (A.P)		
Year of Establishment	1973	2010	2010	2017		
Products	ERW Steel pipes (GI, Bla	ERW Steel pipes (GI, Black, Hollow section), Spiral, API, 3LPE coated & CR shee				
Exports	More than 50 countries	More than 50 countries (UAE, Australia, Egypt, EU, Canada, US etc.)				
Marketing Network	Over 250 Dealers and 21,000 Retailers (B2C - 70%)					
Raw materials Suppliers	SAIL, JSW, Hindustan Zinc, Tata Steel, Essar Steel					
	Posco, Angang, Sngang, Zaporzhstal, Hyundai, Benxi, Anchan					
	Particulars		Capacity (p.a)			
Production Capacity	ERW Pipes (including GI - 2,50,000 MT)		900,000 MT			
	Spiral (including offline – 1,40,000 MT)		200,000 MT			
	CR Sheets		115,000 MT			
	3 LPE Coating		External; 1,850,000 sq mtr, Internal; 1,100,000 sq. mtr.			

GI

Q

Q

Ģ

pipelines

**GP** Pipes

**Steel Pipes Cold Rolled API & 3 LPE Coated Black Hollow Section CR Strips / Sheets** and Spiral Pipes **Applications Applications Applications Applications Applications** Construction Engineering & **Q** Oil Pipelines Auto Components Irrigation, Agriculture • Casing and tubing Works Architectural **Vatural Gas** Q Motor Stamping **Oil Well Casing** Furniture and Hot Water/Gas Fabrication Structures Q ♀ Plumbing, Water ♥ Airport, Metros, **City Gas Distribution** Fittings Fencing **\_** Powder Coating **Water Pipelines -Domestic** Railways Green Houses **Urban** Mains, Sewerage, Sign Boards Appliances Industrial water Drums and Barrels Fire Fighting Industrial Development Application Lines and Plant **G** Cycle Rims ♥ Scaffoldings Telecom Towers Piping Umbrella Tubes & Solar Structure Rips

 € Engineering Applications

#### **ERW and Spiral Manufacturing Unit**

- Established in 2010, spread across 92 Acres to target export markets. Merged with company w.e.f April 2016
- Proximity to major Kandla and Mundra Ports gives strategic advantage in Exports and Imports
- Executing IOCL orders of API pipes of Rs. 314 crore, already completed Rs. 225 crore
- Executing City Gas Distribution pipelines orders of Rs. 97 crore




#### **3LPE Coating Manufacturing Unit**

- Commenced commercial production on November 5, 2018.
- Track record established, obtained accreditations, certifications of ISO 9001,14001 & 18001
- Strengthen presence in Oil & Gas Sector and Large Dia
   Water pipe lines
- Higher capacity utilisation of the Spiral/API facilities
- Saving in coating cost, eligible for State Industrial Incentives



- Established in March, 2017 for ERW (GI, Black, Section) pipes. Strategic initiative in order to decentralize the manufacturing unit nearer to the market place, will work in such direction in future.
- Expanded capacities to 1,50,000 M.T in November 2017. Full benefits of the expanded capacities is yielding strong growth in the current financial year.
- Proximity to premium market of South India savings in logistic cost.
- Eligible for Tax incentives under VAT / GST (for 7 years) and rebate in Electricity Charge (for 5 years) under A.P.
  State Policy





## Strategically located facilities – Bahadurgarh (NCR-Delhi) and Gwalior (M.P.)



#### Bahadurgarh (NCR – Delhi)

- ERW pipe plant established in 1973
- Cold rolled plant established in 1991
- Spread across 55 acres
- Manufactures ERW pipes (GI, Black, Section)
- ♥ Manufactures API Pipes and CR sheets.
- Serves NCR and North Indian market
- Close proximity to Metro Station and large residential city and 3 kms before KMP express highway, continuous thrust on efficiency and cost reduction



#### Gwalior (M.P)

- Established in 2010 for ERW pipes (GI, black section)
- Spread across 51 acres
- Centrally located, serving UP, MP, Rajasthan and Chhattisgarh markets
- Eligible for state industrial incentives upto 2025
- Ample Infrastructure facilities for future expansions

#### **Demand drivers – robust future growth**

- The NSP 2017 targets Steel capacities to 300 Million Metric Tonnes (MMT) by 2030 against present 128 MMT
- 15% value addition made compulsory for projects above Rs. 50 crore for level playing
- City Gas projects, New Oil and Gas pipe lines, exploration of new gas fields and the Unified Gas pricing policy
- Infrastructure development, Affordable housing, Smart city and Urban development
- Water diversion from Rivers and Canals to the dry interior areas
- Demonetisation, GST and E-way Bills formalizing the economy.
- Sector Se



Surya with its strategic manufacturing plant locations, huge infrastructure and Pan India presence is well positioned to grab this opportunity



#### **SURYA**



Jewel of the Creek



# FIFA-2022, Qatar



Ras Abu Aboud Stadium



#### Lusail Iconic Stadium

#### Al Habtoor City



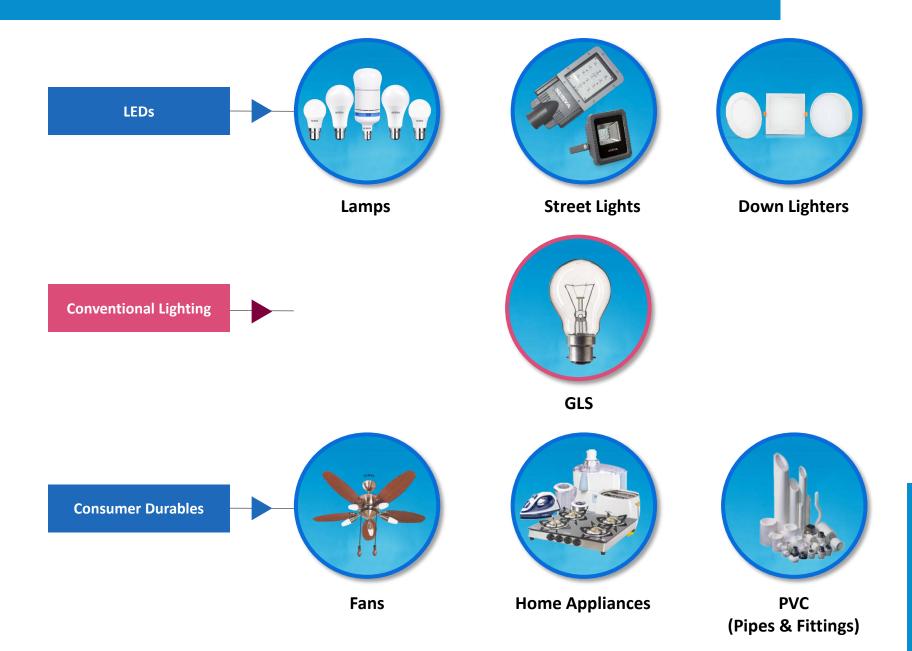


## Lighting & Consumer Durables


## Lighting & Consumer Durables Segment – leading by technology and Product innovation

Position and Brand	2nd La	JRYA"			
Particulars	2016-17		2017-18		
Turnover (Net of Taxes) (Rs. in million)	12,822		13,833 (CAGR 1	12%)	
LED Growth (%)	77%		45%		
Plant / R&D Locations	Kashipur (Uttarakhar		Gwalior (M.P)	Noida NCR	
Year of Establishment	1984		1992	2012	
Products	Manufacturing of LED lights (Lamps, Street Lights, Down-lighters, Panels, Luminaires, etc Conventional lights (GLS, FTL, CFL, HID) and Fan & Home Appliances. Company ranked as 6th in the Fans Industry.				
Exports	To more then 40 Countries including Middle East and U.K (GE, Osram & Tungsrum)				
	Over 2,500 Dealers and 2,50,000 Countrywide Retailers on PAN India				
Marketing Network	, , , , , , , , , , , , , , , , , , ,	iu 2,50,000 counti y wiu	ie Relatiers off <b>PAIN IIIula</b>	1	
Marketing Network Raw materials Suppliers		· · · ·	an Nationstar, Dongguar		
		· · · ·			

#### **Offering vast range of Fast Moving Electrical Goods**



#### State-of-the-art manufacturing facilities – Kashipur (U.K.) and **SURYA** Gwalior (M.P)



Kashipur

 Manufacturing LED lights (Lamps, Street Lights, Downlighters and fittings) & Conventional Lights (GLS, T5, HID Lamps), filaments, PCBs & Drivers

> **R&D – To drive the change towards Smart Lighting** Surya Technology & Innovation Centre (STIC) - duly approved by DSIR and NABL at Noida was established in 2011 with focus on development of LED products.



Gwalior

 Lighting Glass Plant for manufacturing of LED lights (lamps, street lights, decorative lighting) and conventional lights (GLS, CFL, FTL), Caps, PCBs, Drivers, etc.



#### Lighting Business – at a glance

#### The inevitable changes over the past 2 years

- Phasing out of CFL and FTL
- Exponential growth in LED Lighting
- Price correction in LED Lighting getting stabilize
- Number of light points per household increased

- India's 2nd largest lighting products company
- Completely backward integrated lighting company
- Cost effective and energy efficient products
- Launched Premium LED Lighting range of LED Bulbs, Down-lighters, Battens, Lamps, Street Lights,

Flood Lights and decorative luminaires

- Currently 6.20 million Street Lights have been replaced in which Surya contributed 1.52 million • under SLNP by EESL; the Street Light segment is going to play a very important role in giving a very high surge to LED business in India
- Railways also started replacing lighting at platforms, staff quarters and trains with LED lights; 0 similarly Airport Authority also installing LED Lighting in most off the Airport project

80 %

Expected share of LEDs FY 20 (CAGR of 20%)





#### **Fan and Home Appliances Business**



- Entered into the Fan business in FY 2014
- Gained No. 6 slot in the Fan market in a short span of time
- Provides wide categories of premium decorative and colourful range of ceiling, table, pedestal, wall mounting fans and exhaust fans
- Launched Anti Dust and other new designs of energy efficient fans

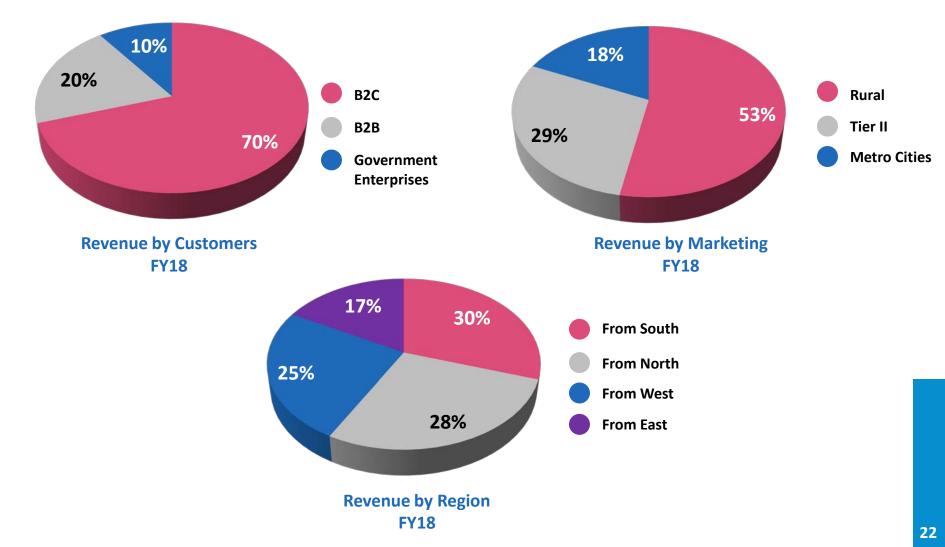


- Ventured into Domestic Kitchen Appliances business in FY 2015
- Provides feature rich, contemporary range of
  - Electrical Heating Appliances like, Water Heaters
  - Domestic Appliances like Room Heaters, Dry Irons, Steam Irons and
  - Immersion Heater
  - Kitchen Appliances
- ♥ Launched recently range of Glass cooktop

#### **Distribution Strength – PAN India reach**



- ♀ Leader in various states such as AP, Telangana MP, Chhattisgarh, Uttar Pradesh and Jharkhand
- Second in Karnataka, Delhi, Maharashtra, Bihar, Rajasthan and Uttaranchal, among others







#### **Growth factors:**

- Market reach, Retail network and Brand Equity
- ♀ Increasing preference of luminaires against Lighting multi-fold value-addition
- Futuristic Intelligent Lighting
- ♥ 75% of organised market is dominated by 7 players including Surya
- Product basket with all types of Lighting and Electrical equipment

#### **Government initiatives (Focus on Energy Efficiency & Go-Green):**

- Aims to change all the street lights to LED (approx. 14 Million) under SLNP and lighting of commercial buildings from conventional to LED's
- 'Bijli Har Ghar Yojana' (Saubhagya) to electrify 40 million families in rural and Urban areas
- ♀ Affordable LED (770 million) for all through EESL (UJALA)





# Financials

#### **Financial Highlights-Company as a whole**



(INR in million)

ŀ	lalf Year Endeo (Un-audited)	ł	Particulars Year Ended (Audited)		Particulars			%
Sept 17	Sept 18	% Growth		31.03.17	31.03.18	Growth		
22731	26653	17%	Revenue from Operations	41810	50118	20%		
21925	26653	22%	Revenue (net of taxes)	38835	49312	27%		
1526	1594	4%	EBITDA	3139	3486	11%		
1009	1055	5%	PBDT	2012	2434	21%		
577	624	8%	РВТ	1176	1561	33%		
400	457	14%	РАТ	863	1080	25%		
7.35	8.39	14%	EPS	15.86	19.86	25%		
9898	10781	9%	Net Worth	9509	10473	10%		
	·		Fixed Assets (WDV)	11163	10938			
			Capital Employed	20218	21447			
			Debt	10709	10974			
			ROCE (in %)	11.68	12.54			
			ROE (in %)	9.63	10.81			

#### (INR in million)

	lalf Year Ende (Un-audited)		Particulars	Year Ended (Audited)		
Sept-17	Sept-18	% Growth		31.03.17	31.03.18	% Growth
16169	19943	23%	Revenue from Operations	28356	36234	28%
15481	19943	29%	Revenue (net of taxes)	26049	35545	36%
914	992	9%	EBITDA	1765	2102	18%
546	585	7%	PBDT	1001	1310	31%
216	263	22%	РВТ	370	644	74%
140	168	20%	PAT	277	455	61%
6028	6606	10%	Net Worth	5566	6390	15%
			Fixed Assets (WDV)	8781	8669	
			Capital Employed	12959	14140	
			Debt	7393	7750	
			ROCE (in %)	9.01	10.60	
			ROE (in %)	5.21	7.62	

(INR in million)

	Ialf Year Ende (Un-audited)		Particulars	Year Ended (Audited)		
Sept-17	Sept-18	% Growth		31.03.17	31.03.18	% Growth
6580	6719	2%	Revenue from Operations	13491	13950	3%
6463	6719	4%	Revenue (net of taxes)	12822	13833	8%
612	602	(2%)	EBITDA	1374	1384	1%
463	470	2%	PBDT	1011	1124	11%
361	361		РВТ	806	917	14%
260	289	11%	PAT	586	625	7%
3870	4175	8%	Net Worth	3943	4083	4%
			Fixed Assets (WDV)	2382	2269	
			Capital Employed	7259	7307	
			Debt	3316	3224	
			ROCE (in %)	16.42	16.19	
			ROE (in %)	15.81	15.57	

#### **SURYA**

Performance

**Evaluation** 

(INR in million)

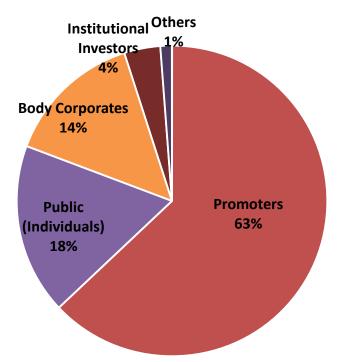
2015       30708       28571       2268       1090       1178       618	2016 31965 29642 2442 964 1478 868	2017 34128 31455 2306 877 1429 869	2017         (Merged)         41810         38835         3139         1127         2012         1176	2018 50118 49312 3486 1052 2434	CAGR 18% 20% 15% 27%
28571 2268 <b>1090</b> 1178	29642 2442 <b>964</b> 1478	31455 2306 <b>877</b> 1429	38835 3139 <b>1127</b> 2012	49312 3486 1052 2434	20% 15% 27%
2268 <b>1090</b> 1178	2442 964 1478	2306 <b>877</b> 1429	3139 <b>1127</b> 2012	3486 1052 2434	15% 27%
<b>1090</b> 1178	<b>964</b> 1478	<b>877</b> 1429	<b>1127</b> 2012	1052 2434	27%
1178	1478	1429	2012	2434	
618	868	869	1176	4564	
		005	11/0	1561	36%
541	631	662	863	1080	26%
12.34	14.40	15.11	15.86	19.86	
6350	6915	7494	9509	10473	
9476	8950	8861	10709	10974	
10.65%	11.58%	11.06%	11.68%	12.54%	
8.86%	9.61%	9.40%	9.63%	10.81%	
A-	Α-	Α	A+	A+	
-	12.34 6350 9476 10.65% 8.86% A- Product	12.34       14.40         6350       6915         9476       8950         10.65%       11.58%         8.86%       9.61%         A-       A-	12.34       14.40       15.11         6350       6915       7494         9476       8950       8861         10.65%       11.58%       11.06%         8.86%       9.61%       9.40%         A-       A-       A         Product       Product       Product	12.34       14.40       15.11       15.86         6350       6915       7494       9509         9476       8950       8861       10709         10.65%       11.58%       11.06%       11.68%         8.86%       9.61%       9.40%       9.63%         A-       A       A+         Product	12.34       14.40       15.11       15.86       19.86         6350       6915       7494       9509       10473         9476       8950       8861       10709       10974         10.65%       11.58%       11.06%       11.68%       12.54%         8.86%       9.61%       9.40%       9.63%       10.81%         A-       A       A+       A+

Payback

Profitabile

Growth

#### Shareholding Pattern as at 30.09.2018



Total No. of Shareholders – 23092

Bankers : SBI, HDFC, BOB, CANARA, PNB, IDBI, DCB & EXIM

#### Strategic thrust and priorities

- Constant thrust on Value added and Quality products in both the divisions
- The commencement of commercial production of **3LPE coating pipes** unit will provide higher capacity utilization for API and Spiral pipes.
- Maximize utilization of existing manufacturing facilities, operational efficiency by modernization, debottlenecking and adopting state-of-the-art technology and Capex rationalisation
- Increasing spent on advertisement and publicity; Increase reach in metros and launching of premium categories of quality products
- Move up the value chain by penetration in LED Street Light, Batten, Down Lighters, other LED Fitting, new applications and target niche opportunities in Smart Lighting
- Strengthen engagements with marquee customers through accreditation, improvement on cost effective product mix and delivery on time. Project approvals across product categories
- To grab opportunities arisen by demonetization, GST and E-Way Bills
- Strengthen capital efficiency through channel financing arrangement for dealers (without recourse), Working Capital Management and thrust on ROCE and ROE improvement

#### **Chairman & Board of Directors**





**Shri J.P. Agarwal** is an Executive Chairman of the Company. Sh. Agarwal through his skills & driving force have created Surya as one of the most reputed, trusted and successful Company having two business verticals viz. Steel Pipe & Strips and Lighting & Consumer Durables .



**Raju Bista, Managing Director** – Aged about 32 years & an MBA has been the growth engine which yielded profitable growth for the Company. Under his dynamic leadership, Company has successfully forayed into the fans and home appliances segment. His discipline, dedication, visionary power and relentless efforts has helped in achieving the overall development of the Company. He is also the President of ELCOMA.



**Urmil Agarwal, Director** - Woman director of the Company, having sound business acumen & understanding of both the businesses of the Company.



**Vinay Surya** - Whole-time Director of the Company possess vast experience of over 20 years in Marketing, Export, Commercial, Financial & Operational field. He has done an M.B.A. from Swinburn University, Australia.

#### **Board of Directors**

#### **SURYA**



**T.S. Bhattacharya**, an Ex-MD of SBI has an illustrious professional career of 44 years.



**S K Awasthi** - Ex-Managing Director of PNB Capital.



Shri Ravinder Kumar Narang -Ex-Chairman of IOCL with vast experience in the field of Operations, Project Development & Marketing Network.



**S S Khurana** - Ex-Chairman of Railway Board and Ex-officio Principal Secretary to Government of India.



**K.K. Narula** - Ex-Chief General Manager from SBI Chandigarh (LHO). He is also the Chairman of the Audit Committee.



Shivani Singla, working as GM at IDBI Bank Limited and has done her Masters Management Studies from BITS, Pilani



Sunil Sikka, a post graduate in Management (FMS Delhi) and an Ex-President of Havells (India) Limited & ELCOMA. During his tenure, he led multiple initiatives to accelerate growth in marketing of consumer electrical and lighting in India



Kaustubh N Karmarkar Whole time Director, with vast experience of over 20 years in the field of Management & Human Resources and Planning

#### **Key Managerial Personnel's (KMPs)**

#### **SURYA**



R.N. Maloo Executive Director & Group CFO

A qualified CA with 32 years experience in Corporate Affairs, Finance, Commercial & Taxation. He held CFO positions at RSWM, PDL, Welspun Corporation etc. and also in CA practice as partner with M/s Kalani & Co, Jaipur.



Tarun Baldua CEO – Steel Operations A qualified Chartered Accountant with 32 years of experience in Commercial, Operations and Administration of various businesses across industries.



Ramanjit Singh CEO – Lighting Operations

A qualified MBA-operation with 31 years of experience in Operational and served on the post of Sr. Director at Philips India. He led multiple initiatives to accelerate innovation & growth in lighting industry.



B.B. Singal Sr. V. P. & Company Secretary

A qualified CA, Company Secretary and Cost Accountant having a rich experience of over 23 years in Secretarial Function, Corporate Laws, Accounts, Direct Tax & Investor Relationship.

#### **Clients & Customers**

#### **SURYA**



















A Navratna Company

$\frown$
दिल्ली मेट्रो रेल कॉरपोरेशन लिग्नि
<b>Delhi Metro Rail Corporation Lir</b>



INDRAPRASTHA GAS LIMITED











































This presentation does not constitute an offer from Surya Roshni Limited to any party and the information contained herein will not form the basis of any contract. Neither Surya Roshni Limited nor any of its shareholders, directors, employees, agents or representatives makes any warranty or representation as to the accuracy or completeness of the information contained herein.

This Presentation contains forward-looking statements about the business, financial performance, skills, and prospects of the Company. Statements about the plans, intentions, expectations, beliefs, estimates, predictions or similar expressions for future are forward-looking statements, which should be viewed in context of many risk issues and events that could cause the actual performance to be different from that contemplated in this Investor Presentation but not limited to, the impact of changes in oil, steel prices worldwide, exchange rates, technological obsolescence and domestic, economic & political conditions. We cannot assure that outcome of this forward looking statements will be realized. The Company disclaims any duty to update the information given in the presentation.

# Thank You Surya Roshni Limited

**Regd. Office** 

Prakash Nagar, Sankhol Bahadurgarh Distt. Jhajjar, Haryana: 124 507 CIN: L31501HR1973PLC007543

**Corporate Office** 

Padma Tower - 1, Rajendra Place, New Delhi - 110008 (INDIA) Ph: +91-11 47108000 Fax no: +91-11 25789560

> Website www.surya.co.in

Contact Detail Sushil Singhal: +91 9871179555 Tarun Goel: +91 9810248348