

## **HFCL** Limited

(formerly Himachal Futuristic Communications Ltd.) 8, Commercial Complex, Masjid Moth, Greater Kailash - II, New Delhi - 110048, India Tel : (+91 11) 3520 9400, 3520 9500 Fax : (+91 11) 3520 9525 Web : www.hfcl.com Email :

#### secretarial@hfcl.com

January 15, 2021

The BSE Ltd.	The National Stock Exchange of India Ltd.
1 <sup>st</sup> Floor, New Trading Wing, Rotunda Building	Exchange Plaza, 5 <sup>th</sup> Floor, C – 1, Block G
Phiroze Jeejeebhoy Towers, Dalal Street, Fort	Bandra – Kurla Complex, Bandra (E)
Mumbai – 400001	Mumbai – 400051
corp.relations@bseindia.com	<u>cmlist@nse.co.in</u>
Security Code No.: 500183	Security Code No.: HFCL

## RE: Disclosures under Regulation 30 of the Securities and Exchange Board of India (Listing Obligations and Disclosure Requirements) Regulations, 2015 ("SEBI Listing Regulations").

### Subject: Earnings' Presentation.

Dear Sir(s)/ Madam,

This is further to our earlier intimation dated January 14, 2021.

In terms of Regulation 30 read with Para A of Part A of Schedule III to the SEBI Listing Regulations, we hereby submit a copy of the **Earnings' Presentation** on, *inter-alia*, the **Un-audited Financial Results of the Company for the 3<sup>rd</sup> Quarter and Nine months ended December 31, 2020 of the Financial Year 2020-21**, both on **Standalone and Consolidated** basis, to be discussed during the **Earnings' Call** scheduled to be held today, **i.e. on January 15, 2021 at 04:00 p.m.** 

It may be noted that the Board of Directors of the Company has, considered and approved the aforesaid Financial Results of the Company, in its meeting held on January 14, 2021.

You are requested to take the above information on records and disseminate the same on your respective websites.

Thanking you. Yours faithfully, For **HFCL Limited** *(Formerly Himachal Futuristic Communications Limited)* 

(Manoj Baid) Senior Vice-President (Corporate) & Company Secretary

**Encl:** Earnings' Presentation.





## **HFCL LIMITED**

EARNINGS PRESENTATION

9M / Q3-FY21

## Company Overview



- HFCL Limited (formerly known as Himachal Futuristic Communications Limited) is a Leading Technology Enterprise connecting the world with fully integrated communication network solutions and specialized services.
- The Company manufactures Optical Fiber, Optical Fiber Cables (OFC) and high end transmission and access equipment catering to different verticals and customers like telecom service providers, railways, defence and security & surveillance projects.
- The Company's in-House Centre for Excellence in Research located at Gurugram and Bengaluru along with invested R&D Houses and other collaborators at different locations in India and Abroad, innovate futuristic range of technology products and solutions with talented human intelligence.
- HFCL has fully integrated world class manufacturing facilities at five locations across India to produce wide range of cost competitive new technology products and solutions with proven edge over its peers.
- The Company exports to customers across the world to more than 50 countries.



# **Portfolio of Products**



### **OPTICAL FIBER CABLES**

- Aerial Cables
- Armoured / Unarmoured Cables
- FTTx Cables
- Duct / Micro Ducts
- Micro Module Cable
- ADSS Cables
- Ribbon Cables
- Premises Distribution Cables
- CPRI Cables

### PASSIVE INTERCONNECT SOLUTIONS

- Cable Assemblies
- Indoor/Outdoor Cabinets
- Splitter Modules
- Joint Closure
- FTTH & Aerial cable assemblies
- EWIS for Defence and Aerospace Automotive

### **OPTICAL FIBER**

- G652D
- G657A1
- G657A2 (Under approval stage)



## **TELECOM PRODUCTS**

- Wi-Fi Network Products
- Microwave Radios
- Cloud-based Management Platform
- Telecom Power Systems
- Switches

### UNDER DEVELOPMENT

- Routers
- Intelligent Antenna Systems



- High Capacity Radio Relay
- Electronic Fuses

## **UNDER DEVELOPMENT / TESTING**

- Software Defined Radios
- Ground Surveillance radar
- Electro Optic Devices : Long range and Thermal weapon sights

## Portfolio of Network Solutions





### **TELECOMMUNICATION NETWORK**

- OFC Network
- FTTx Network
- Mobile Network
- Broadband Access & Wi-Fi Network
- Radio backhaul Network



### RAILWAY COMMUNICATION NETWORK

- Turnkey solution for Mainline Railway Telecom Network
- Turnkey solution for Metro Railway Telecom Network
- Integration of Signalling & Telecom Network



### **DEFENCE COMMUNICATION NETWORK**

- OFC Network
- Optical Transport Network
- Fiber Monitoring & Management System
- Microwave Radio Network
- Routing Network



### **BORDER & PERIMETRIC SECURITY SYSTEM**

- Perimeter Security System for critical Infrastructure
- Smart Border Management System
- Command & Control Centre

## Manufacturing Facilities





OFC Manufacturing Verna, Goa Capacity: 8m fkm



Telecom Equipment Manufacturing Solan, Himachal Pradesh



OFC Manufacturing Chennai, Tamil Nadu Capacity: 10.5m fkm FTTH Cable Manufacturing Capacity: 2.4L cable km/annum



FRP Rods, IFGR, ARP Manufacturing Hosur, Tamil Nadu Capacity: FRP Thermal - UV 7,66,800 kms/ IGFR - 22.50 MT/ARP 1,80,000 kms



Optical Fiber Manufacturing Hyderabad, Telangana Capacity: Optical fiber - 6.4m fkm



FTTH Cable Manufacturing Hyderabad, Telangana Capacity: 3.6L cable km/annum

# Centre for Excellence in Research



#### EMPOWERING INNOVATION, INTRODUCING NEW TECHNOLOGIES



**Team :** Large pool of technocrats with proven track record having International experience and business know-how

**Expertise** : Design & Development including System Engineering and Product design, Hardware & Software development, Mechanical design and providing end to end solution for Telecom, Defence, Railways and Security & Surveillance.

#### **OPTICAL FIBER CABLES –**



### Developed :

- Micromodule Cable 12F-576F.
- Steel Armored Micromodule Cable
- Ribbon Cable upto 2004F
- Higher Fiber Count Ribbon Unitube Cable
- Air blown cable, compatible for extreme low temp
- Minidrop cable
- Indoor drop cable upto 24F
- 8F- Quad cable Riser cable
- Indoor- Outdoor Micro module cable 12F-144F
- Aerial safety cable 6F-48F
- High tensile unitube cable pulling 12F

#### Under Development :

- Small Diameter Micro cable 12F-576F
- Aerial cables having 20% lower weight 12F-144F
- Small Diameter
  Minicable upto -12F
- IBR cables (1728F-3456F)
- Micromodule cable 864F
- Reduced Diameter flat ribbon cables 432F

#### STRATEGY



Co-innovate with other R&D Houses

Promote In-house R&D & Innovation

- In-organic growth by acquiring R&D Houses at early stage
- Vision to develop products which can be sold globally and can be bench marked with other leading global manufacturers
- Focus on developing cost effective next generation products and solutions with own IPR

### **TELECOM PRODUCTS**



#### **Developed**:

- Wi-Fi Network Products
  - Microwave Radios
- Cloud Based Management
  Platform
- Switches

### **DEFENCE PRODUCTS**



### Developed :

- High Capacity Radio Relay
- Electronic Fuses

#### Under Development : • Routers

- Intelligent Systems
- Antenna

#### **Under Development :**

- Software Defined Radios
- Ground Surveillance radar
- Electro Optic Devices : Long range and Thermal weapon sights

## Globally benchmarked, Next Generation Wi-Fi Technology products and solutions

- IO platform brings efficiency and intelligence to connectivity and assist global citizens to use the most advanced Wi-Fi technology products & solutions while keeping a sharp focus on security and safety
- Fully designed, developed and manufactured in India with full IPR ownership residing with the Company
- Ready to meet the enormous global and Indian Wi-Fi network capacity demand
- IO products and solutions are globally benchmarked with Next-Gen international standards yet offer modularity and flexibility for customization to suit different deployment scenarios
- Major Global Certifications in place
- Already making breakthrough with tens of thousands of deployments in prestigious telecom operators, ISPs and rural Internet service networks







Unlicensed Band Radios

**Wi-Fi Access Points** 



## **Key Customers**





## **Global Customers**





#### EUROPE

- Ireland
- Georgia
- Cyprus
- Latvia
- Lithuania
- Croatia
- Czech Republic
- Macedonia
- France
- Turkey

- Hungary
- Poland
- UKItaly
- Slovenia
- Sioverila
- Spain
- Switzerland
- Albania
- Greece
- Ukraine

### AMERICAS

- Brazil
- Canada
- Mexico
- Peru
- Argentina
- Costa Rica
- Elsalvador

#### AUSTRALIA, ASIA

- Bangladesh
- Bhutan
- Burma (Myanmar) Malaysia
- Nepal
  - Thailand
  - Philippines
- Singapore
- Sri Lanka
- Iran

- Kuwait
- Cyprus
- Mauritius
- Egypt
- Oman
- Qatar
- UAE
- Saudi Arabia
- Israel

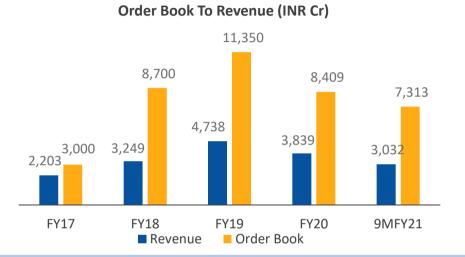
#### **AFRICA**

• Kenya

- Nigeria
- South Africa
- Rwanda
- Tanzania
- Uganda
- Zimbabwe
- Sierra Leone
- Zambia
- Somalia
- Morocco
- Seychelles

## Current Order Book of ~INR 7,313 Cr provides visibility





## Total Order book of ~INR 7,313 Cr as on 31st December, 2020

Prestigious orders for supply and services spread across all business verticals - telecom, defence, railways, security & surveillance ~2.0 times
 FY20 revenue
 Strong Earning
 Visibility

O&M Contracts worth ~INR 1,546 Cr Ensuring high margin revenues YoY

# Industry Opportunities

### TELECOM



- **5G, M2M, IoT** shall require extensive fiberisation making the networks more denser and deeper where about 70%-80% towers shall be required to be fiberised
- FTTH shall become dominant for broadband dream
- Govt. Initiatives like Digital India, BharatNet, Defence Communication, PM-WANI (Wi-Fi), Railways (DFC), Smart Cities etc. will propel demand for communication infra. New Digital Communication Policy sets aggressive targets

### RAILWAYS



- Legacy Signaling and Telecom Systems need an overhaul
- New rail lines shall also deploy next generation telecom and signaling systems
- Indian Railways would spend huge amount over the next few years

### DEFENCE



- Government has set the goal to reduce Imports from 65% to 30%
- Defence Procurement Procedure has been amended to encourage participation by domestic players
- Defence export target of INR 35,000 crores by 2025
- Policy measures will lead indigenous manufacturing of Electronic Fuses, Electro Optical Devices, Radar, Electronic Warfare and communication equipment etc.

### **SECURITY & SURVEILLANCE**



- The global drive for security and surveillance, predominantly by Government and law enforcement agencies has increased the setup of surveillance infrastructure.
- Various types of Cameras, Radar, UVDS, Access control system, VMS and Video analytics are vital components of any perimeter security solutions which are integrated with command & control system.
- HFCL provides customized and diversified solutions spanning across hardware and software, in line with MAKE IN INDIA initiative.
- The Company is all set to leverage its experience of already executed surveillance projects, in-house product development and strong system integration capabilities to enhance its value proposition in the surveillance sector.

## Value Proposition



### Agile Portfolio of Products and Solutions Offers agile portfolio of products and

solutions

### **Healthy Order Pipeline**

Order book of INR 7,313 Cr provides earning visibility and comprises of INR 1,546 Cr high margin O&M Contracts

### **Global & Diverse Customer Base**

Diverse Customer Base across geographies and all verticals of operations ensure sustainable growth

### World Class Manufacturing Facilities

State of the Art Manufacturing Facilities capable to deliver latest technology products and solutions

#### **New Business Initiatives**

Developing new products for Telecom and Defence. Promising opportunities in Railways, Security & Surveillance.

### Leadership

Established leader in providing fully integrated solutions in building Communication Networks for Public, Defence, Railways and other sectors

#### **Research & Development**

Strong Team of R&D professionals continues to accelerate and bring in cost competitive new technology solutions with significant margins

### **Comfortable Debt Equity**

Comfortable D/E of 0.43x with credit rating of A-

### **Massive Business Opportunity**

Stands benefitted with massive business opportunity across all its business verticals

## Strategic Partnerships

Long standing association with marquee customers

## **Growth Strategy**



## Produce Technology Solutions with competitive capabilities for diverse and expanded Customer Base

## Guided towards creating Shareholders' Value with strong Fundamentals for sustained Growth

- Our Centre for Excellence in Research along with Invested R&D Houses and Collaborators at different locations in India and Abroad are working on development of new age technologies.
- We can leverage on State of the Art Manufacturing and network solution capabilities with proven track record to provide end to end solutions covering all aspects of value chain for any network solution
- We have worldwide customers and focus on expanding exports





HIFCL-GROUP

Financial Overview

9M / Q3-FY21





### Increase profits in absolute value

- Focusing on indigenously developed products with own IPRs, ensuring better margins
- Choose high margin orders
- Cost efficiency measure to continue

Grow with Increased Returns & Create Shareholders' Value



## **Continue with Low Gearing & Effective Working Capital Management**

- Contain the gearing at reasonably low level
- Effective management of Working Capital



### **Improve Returns & Ratios**

- Accelerate generation of Free Cash Flow
- Continue to enhance RoCE
- Expand EPS and other Return ratios

# Q3-FY21 Key Highlights - Consolidated



- Received prestigious order worth ~ INR 678.5 crs from Larsen & Toubro
- Commenced production of optical fiber cables for fiber-tohome (FTTH) applications from our Hyderabad facility.
- Launched Wi-Fi IO system and delivered 1 lakh units' shipment of Wi-Fi products within first full year of production commencement.
- Capacity utilization increased at all manufacturing locations.
- Accelerated innovation for ensuring sustainable growth

### Q3-FY21 Financial Highlights (Consolidated)

Total Income	EBITDA	EBIDTA Margins
INR 12,815 Mn	INR 1,769 Mn	13.80 %
48.6 % YoY	70.0 % YoY	173 Bps YoY
PAT	PAT Margins	Diluted EPS
INR 851 Mn	6.64 %	0.64 INR
86.2 % YoY	134 Bps YoY	77.8 % YoY

## Q3-FY21 Consolidated Income Statement



Particulars (INR Mn)	Q3-FY21	Q2-FY21	Change Q-o-Q	Q3-FY20	Change Y-o-Y
Revenue from Operations	12,775	10,543	21.2%	8,535	49.7%
Other Income	40	42		88	
Total Income	12,815	10,585	21.1%	8,623	48.6%
Total Expenses	11,046	9,207		7,582	
EBITDA	1,769	1,378	28.4%	1,041	70.0%
EBITDA Margin (%)	13.80%	13.02%	78Bps	1 <b>2.07</b> %	173Bps
Depreciation	176	166		99	
Finance Cost	446	428		240	
Share of net profits of JV's accounted using equity method	_	-		(3)	
Exceptional Items	7	29		-	
РВТ	1,140	755	51.0%	699	63.1%
PBT Margin (%)	8.90%	7.13%	177Bps	8.11%	79Bps
Тах	289	222		242	
Profit after Tax	851	533	59.7%	457	86.7%
PAT Margin (%)	6.64%	5.04%	160Bps	5.30%	134Bps
Other Comprehensive Income	10	11		(2)	
Total Comprehensive Income	861	544	58.3%	455	89.2%
EPS (Diluted INR)	0.64	0.40	60.0%	0.36	77.8%

# 9M-FY21 Key Highlights - Consolidated



- Received prestigious order worth ~ INR 678.5 crs from Larsen & Toubro in addition to various multiple orders.
- Commenced production of optical fiber cables for fiber-tohome (FTTH) applications from our Hyderabad facility.
- Launched Wi-Fi IO system and delivered 1 lakh units' shipment of Wi-Fi products within first full year of production commencement.
- Cost optimization measures initiated.
- With relaxation in Covid guidelines the Capacity utilization increased gradually at all manufacturing locations.
- Order book and demand remained intact.
- Accelerated innovation for ensuring sustainable growth.

### 9M-FY21 Financial Highlights (Consolidated)

Total Income	EBITDA	EBIDTA Margins
INR 30,437 Mn	INR 3,978 Mn	13.07 %
(4.7) % YoY	(9.5) % YoY	(70)Bps YoY
PAT	PAT Margins	Diluted EPS
INR 1,598 Mn	5.25 %	1.21 INR
(30.1) % YoY	(191)Bps YoY	(29.7) % YoY

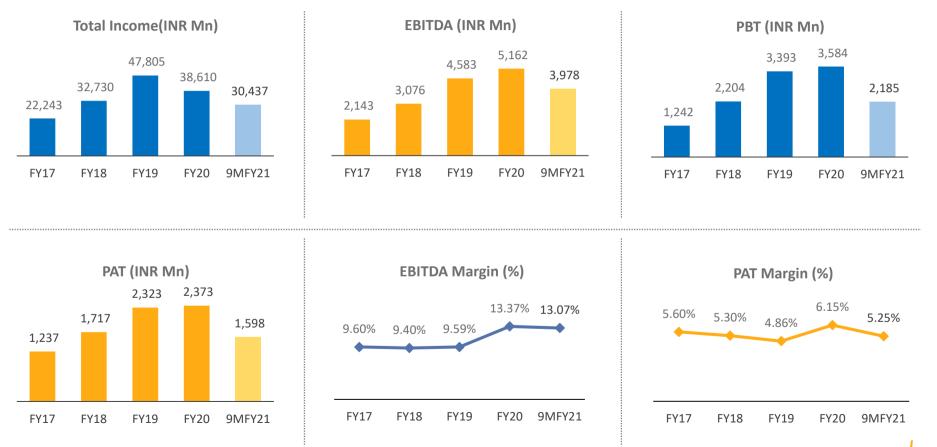
## 9M-FY21 Consolidated Income Statement



Particulars (INR Mn)	9M-FY21	9M-FY20	Change Y-o-Y
Revenue from Operations	30,316	31,756	(4.5)%
Other Income	121	172	
Total Income	30,437	31,928	(4.7)%
Total Expenses	26,459	27,530	
EBITDA	3,978	4,398	(9.5)%
EBITDA Margin (%)	13.07%	13.77%	(70)Bps
Depreciation	502	271	
Finance Cost	1250	815	
Share of net profits of JV's accounted using equity method	-	(11)	
Exceptional Items	41	-	
РВТ	2,185	3,301	(33.8)%
PBT Margin (%)	7.18%	10.34%	(316)Bps
Тах	587	1016	
Profit after Tax	1,598	2,285	(30.2)%
PAT Margin (%)	5.25%	7.16%	(191)Bps
Other Comprehensive Income	33	-	
Total Comprehensive Income	1,631	2,285	(28.7)%
EPS (Diluted INR)	1.21	1.72	(29.7)%

## 9M-FY21 Performance Metrics – Consolidated





## Historical Consolidated Income Statement



Particulars (INR Mn)	FY20	FY19	FY18
Revenue from Operations	38,389	47,378	32,485
Other Income	221	427	245
Total Income	38,610	47,805	32,730
Total Expenses	33,448	43,222	29,654
EBITDA	5,162	4,583	3,076
EBITDA Margin (%)	13.37%	9.59%	9.40%
Depreciation	420	270	232
Finance Cost	1,148	919	636
Share of net profits of JV's accounted using equity method	(10)	(1)	14
Exceptional Items	-	-	(18)
PBT	3,584	3,393	2,204
PBT Margin (%)	9.28%	7.10%	6.73%
Тах	1,211	1,070	487
Profit after Tax	2,373	2,323	1,717
PAT Margin (%)	6.15%	4.86%	5.25%
Other Comprehensive Income	10	45	12
Total Comprehensive Income	2,383	2,368	1,729
EPS (Diluted INR)	1.76	1.75	1.35

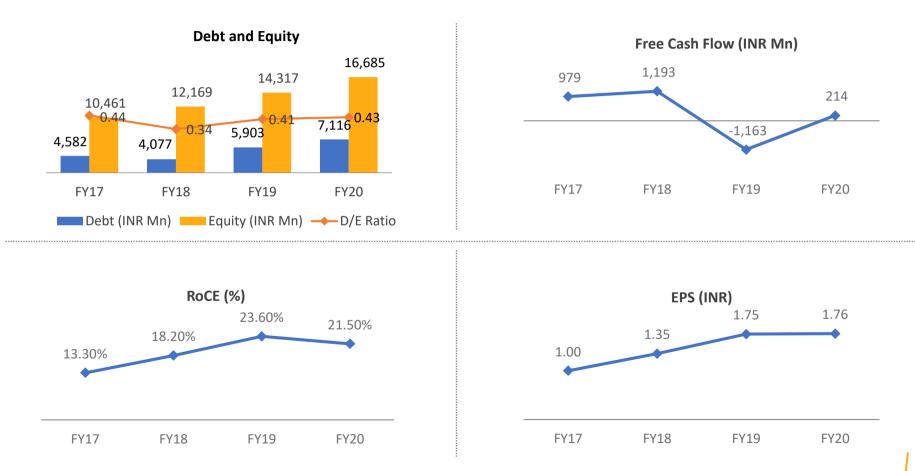
## Historical Consolidated Balance Sheet



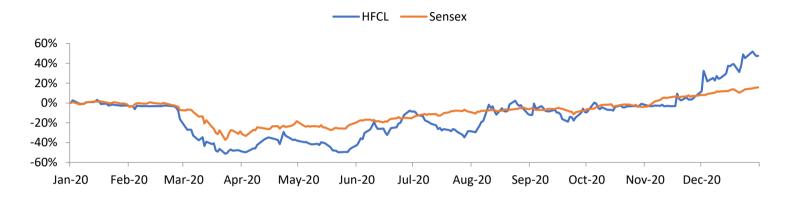
Equities & Liabilities (INR Mn)	H1-FY21	FY20	FY19	FY18	Assets (INR Mn)	H1-FY21	FY20	FY19	FY18
(A) Share Capital	1,284	1,284	1,274	1,239	(A) Property plant & Equipment	4,170	4,369	2,022	1,657
(B) Other Equity	16,164	15,401	13,143	10,548	(B) Capital Work in Progress	253	151	640	17
Non Controlling Interest	25	_	-100	(221)	(C)Right-of-use-Assets	226	201		
Total -Shareholder Funds	17,473	16,685	14,317	11,566	(D) Goodwill	262	262	259	259
			,e;	,	(E) Other Intangible Assets	197	208	103	44
Non Current Liabilities					(F) Intangible Assets under development	189	187	215	82
(A) Financial Liabilities					(G) Investment in Associates/ JV	-		55	56
(i) Borrowings	1,900	2,010	1,344	1,413	(H) Financial Assets				
	,	,	1,344	1,413	(i) Investment	637	557	517	461
(ii) Lease Liabilities	217	169	22		(ii) Trade receivables	2,559	1,199	905	518
(iii) Financial guarantee Obligations	-	0	22	4	(iii) Loans	65	-	-	-
(B) Provisions	302	319	248	231	(iv) Others	220	380	362	133
Total - Non – Current Liabilities	2,419	2,498	1,614	1,648	(I) Deferred Tax (Net)	63	122	799	1,187
					(J) Other Non Current Assets	69	43	405	22
Current Liabilities					Total - Non – Current Assets	8,910	7,679	6,282	4,436
Financial Liabilities					Current Assets			0.045	0.400
(i) Borrowings	6,099	4,676	4,187	2,011	(A) Inventories	3,629	3,437	2,645	2,136
(ii) Lease Liabilities	27	50			(B) Financial Assets		25	24	26
(iii) Trade Payables	10,144	8,152	8,645	5,626	(i) Investment	66	25	24	36
(iv) Other Financial Liabilities	4,848	5,271	2,398	4,372	(ii) Trade Receivables	19,143 247	16,098 164	14,724 175	11,823 666
(B) Current Tax Liabilities	150	-	_	-	(iii) Cash & Cash Equivalents (iv) Bank balances other than above	247	1,754	1.418	655
(C) Other Current Liabilities	558	519	1,212	636	(v) Loans	120	1,754	1,418	98
(D) Contract Liabilities	311	332	495	-	(vi) Others-Advances	4,809	5,575	5.280	4,393
(E) Provisions	138	107	74	27	(C) Current Tax Assets (Net)	847	975	595	964
Total – Current Liabilities	22,275	19,107	17,011	12,672	(D) Contract Assets	154	182	33	504
	22,275	15,107	17,011	12,072	(E) Other Current Assets	2,020	2,251	1,626	679
GRAND TOTAL - EQUITIES & LIABILITES	42,167	38,290	32,942	25,886	Total – Current Assets	33,256	30,611	26,660	21,450
GRAND TOTAL - EQUITES & LIADILITES	42,107	50,290	52,942	23,880	GRAND TOTAL – ASSETS	42,167	38,290	32,942	25,886

## FY20 Performance Metrics – Consolidated



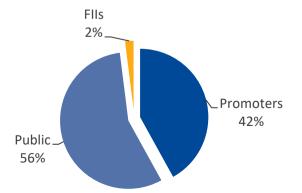






Price Data (As On 31 <sup>st</sup> December, 2020)				
Face value (INR)	1.0			
Market Price (INR)	25.75			
52 Week H/L (INR)	27.25/8.15			
Market Cap (INR Mn)	33,073.0			
Equity Shares Outstanding (Mn)	1,284.4			
1 Year Avg. Daily trading volume ('000)	5,590.9			

Shareholding - (As on 31<sup>st</sup> December, 2020)



## Disclaimer



#### HFCL Limited

No representation or warranty, express or implied, is made as to, and no reliance should be placed on, the fairness, accuracy, completeness or correctness of the information or opinions contained in this presentation. Such information and opinions are in all events not current after the date of this presentation. Certain statements made in this presentation may not be based on historical information or facts and may be "forward looking statements" based on the currently held beliefs and assumptions of the management of HFCL Limited, which are expressed in good faith and in their opinion reasonable, including those relating to the Company's general business plans and strategy, its future financial condition and growth prospects and future developments in its industry and its competitive and regulatory environment. Forward-looking statements involve known and unknown risks, uncertainties and other factors, which may cause the actual results, financial condition, performance or achievements of the Company or industry results to differ materially from the results, financial condition, performance or achievements expressed or implied by such forward-looking statements, including future changes or developments in the Company's business, its competitive environment and political, economic, legal and social conditions. Further, past performance is not necessarily indicative of future results. Given these risks, uncertainties and other factors, viewers of this presentation are cautioned not to place undue reliance on these forward-looking statements. The Company disclaims any obligation to update these forward-looking statements to reflect future events or developments.

This presentation is for general information purposes only, without regard to any specific objectives, financial situations or informational needs of any particular person. This presentation does not constitute an offer or invitation to purchase or subscribe for any securities in any jurisdiction, including the United States. No part of it should form the basis of or be relied upon in connection with any investment decision or any contract or commitment to purchase or subscribe for any securities. None of our securities may be offered or sold in the United States, without registration under the U.S. Securities Act of 1933, as amended, or pursuant to an exemption from registration there from.

This presentation is confidential and may not be copied or disseminated, in whole or in part, and in any manner.

#### Valorem Advisors Disclaimer:

Valorem Advisors is an Independent Investor Relations Management Service company. This Presentation has been prepared by Valorem Advisors based on information and data which the Company considers reliable, but Valorem Advisors and the Company makes no representation or warranty, express or implied, whatsoever, and no reliance shall be placed on, the truth, accuracy, completeness, fairness and reasonableness of the contents of this Presentation. This Presentation may not be all inclusive and may not contain all of the information that you may consider material. Any liability in respect of the contents of, or any omission from, this Presentation is expressly excluded.

Valorem Advisors also hereby certifies that the directors or employees of Valorem Advisors do not own any stock in personal or company capacity of the Company under review.

#### For further details, please feel free to contact our Investor Relations Representatives:



Mr. Anuj Sonpal Valorem Advisors Tel: +91-22-4903 9500 Email: hfcl@valoremadvisors.com



Mr. Manoj Baid / Mr. Amit Agarwal HFCL Limited Tel: +91-11-35209530 Email: <u>ir@hfcl.com</u>