

PENNAR INDUSTRIES LIMITED
Q3 FY20 RESULT PRESENTATION

February 2020



Manna Man

I I B B I Y



This presentation and the accompanying slides (the "Presentation") have been prepared by Pennar Industries Limited ("Pennar" or the "Company") solely for information purposes and do not constitute an offer to sell or, recommendation or solicitation of an offer to subscribe for or purchase any securities and nothing contained herein shall form the basis of any contract or commitment whatsoever.

The information contained in this Presentation should be considered in the context of the circumstances prevailing at the time and has not been, and will not be, updated to reflect material developments which may occur after the date of the Presentation. The information set out herein may be subject to updating, completion, revision, verification and amendment and such information may change materially. This presentation is based on the economic, regulatory, market and other conditions as in effect on the date hereof. It should be understood that subsequent developments may affect the information contained in this presentation, which neither the Company nor its affiliates, advisors or representatives are under an obligation to update, revise or affirm.

You acknowledge and agree that the Company and/or its affiliated companies and/or their respective employees and/or agents have no responsibility or liability (express or implied) whatsoever and howsoever arising (including, without limitation for any claim, proceedings, action, suits, losses, expenses, damages or costs) which may be brought against or suffered by any person as a result of acting in reliance upon the whole or any part of the contents of this Presentation and neither the Company, its affiliated companies nor their respective employees or agents accepts any liability for any error, omission or misstatement, negligent or otherwise, in this Presentation and any liability in respect of the Presentation or any inaccuracy therein or omission therefrom which might otherwise arise is hereby expressly disclaimed.

Certain statements contained in this Presentation may be statements of the Company's beliefs, plans and expectations about the future and other forward looking statements that are based on management's current expectations or beliefs as well as a number of assumptions about the Company's operations and factors beyond the Company's control or third party sources and involve known and unknown risks and uncertainties that could cause actual results to differ materially from those contemplated by the relevant forward looking statements. Forward looking statements contained in this Presentation regarding past trends or activities should not be taken as a representation that such trends or activities will continue in the future. There is no obligation to update or revise any forward looking statements, whether as a result of new information, future events or otherwise. You should not place undue reliance on forward looking statements, which speak only as of the date of this Presentation.

# **Discussion Summary**

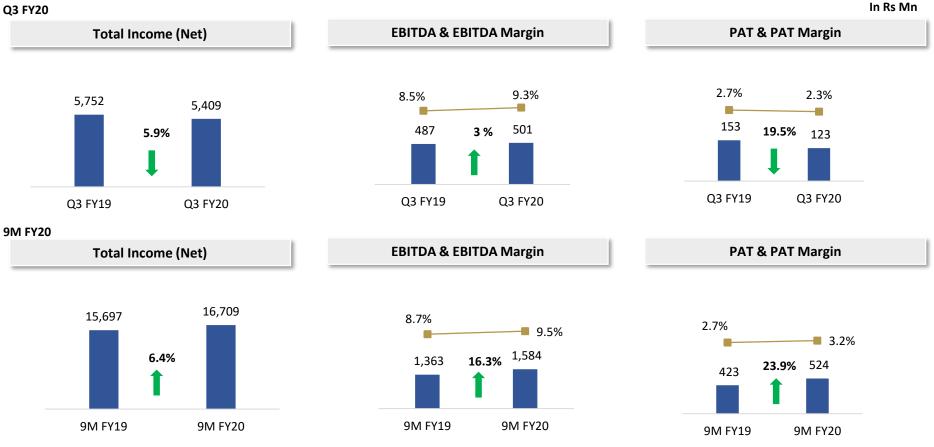
### Results Update

Company Overview

# Q3 & 9M FY20: Key Highlights



Q3 FY20





Order book position as on December 31st , 2019

- Robust order book position
  - PEBS Division Rs 4,550 Mn
  - Water Treatment solution Rs 780 Mn
  - Railways division Rs 2,700 Mn



Particulars (Rs. in Mn)	Q3 FY20	Q3 FY19	ΥοΥ%	9M FY20	9M FY19	<b>ΥοΥ%</b>	FY19
Revenue From Operations (Net of Taxes)	5,374	5,676	-5.3%	16,552	15,480	6.9%	21,331
Other Income	35	76	-53.3%	157	217	-27.4%	267
Total Income	5,409	5,752	-5.9%	16,709	15,697	6.4%	21,599
COGS	3,227	3,470	-7.0%	9,928	9,662	2.7%	13,155
Gross Profit	2,182	2,282	-4.4%	6,781	6,035	12.4%	8,443
Gross Margin %	40.3%	39.7%	67bps	40.6%	38.4%	214 bps	39.1%
Employee Expenses	454	403	12.8%	1,306	1,158	12.8%	1,529
Other Expenses	1,227	1,392	-11.9%	3,891	3,514	10.7%	4,915
EBITDA	501	487	3.0%	1,584	1,363	16.3%	1,999
EBITDA Margin %	9.3%	8.5%	81 bps	9.5%	8.7%	80 bps	9.3%
Depreciation	114	76	50.6%	313	208	51.0%	279
Finance Cost	226	194	16.6%	652	525	24.1%	752
РВТ	161	217	-25.6%	619	630	-1.7%	968
Tax expense	39	65	-40.0%	95	207	-53.9%	302
PAT Before MI	123	152	-19.5%	524	423	23.9%	666
PAT Margin %	2.3%	2.7%	-39 bps	3.2%	2.7%	42 bps	3.1%



#### Acquisition - One works BIM Technologies Private Limited

- The board of director in today's meeting approved the acquisition of Oneworks BIM Technologies Private Limited (Oneworks).
- Oneworks is engaged in supporting clients through the technical processes of Building Information Modelling Management and Data Collection
- The services include developing, modelling, converting and mapping of buildings with seamless integration of building data in a 3D model and the major clients are from engineering and construction sectors
- The expected date of acquisition is 17th February 2020

# **Discussion Summary**

Quarterly Results Update

Company Overview





# Strong Track Record: Consistent Growth & Improving Profitability



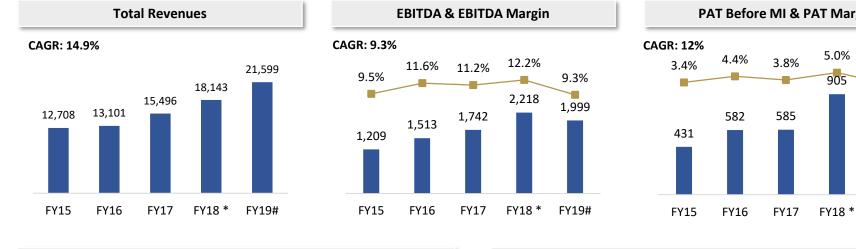
3.1%

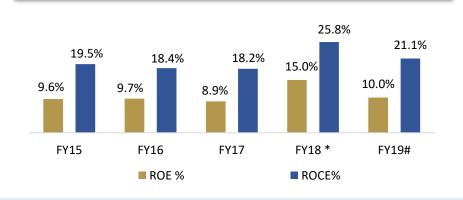
667

FY19#

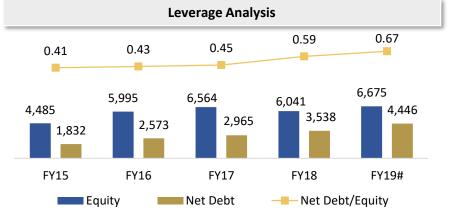
In Rs Mn

FY14-16 Figures are as per the I-GAAP, FY17-19 Figures are as per IND-AS





**Return Ratios** 



PAT Before MI & PAT Margin

\* adjusted to exclude exceptional and non-recurring items

## **Robust Manufacturing Facilities & Pan India Sales Network**





Location	Products
<b>Patancheru</b> , Andhra Pradesh	Press Components, Profiles, ESP / Building Products, Sheet Piles / Solar, Railway Components, CRSS, Fabrication
<b>Chennai</b> , Tamil Nadu	Coaches, Auto Profiles, Components / Hydraulics, Building Products
<b>lsnapur</b> , Andhra Pradesh	CRSS, ERW / CDW Tubes, Profiles, Solar
<b>Velchal</b> , Telangana	Strip Galvanizing, Hot Dip Galvanizing
<b>Tarapur</b> , Maharashtra	Solar, Building Products, Auto Profiles, ESP
<b>Sadashivpet</b> , Telangana	Pre-Engineered Building Systems
<b>Mallapur</b> , Hyderabad	Fuel Additives, Water Treatment Chemicals & Solutions

### **Experienced Leadership & Management Team**





Nrupender Rao Executive Chairman



Aditya N. Rao Vice Chairman & Managing Director



**P. V. Rao** Joint Managing Director



K. Chakravarthy Business head, Enviro



Dayasagar Rao Operations



Y Narasimha Rao Business Head, Steel Products



M. Bhoopal Reddy Business Head, Tubes



Shiva Kumar K Business Head, Industrial Components

## **Board of Directors – Strong Corporate Governance**





**Nrupender Rao** Executive Chairman



Aditya N. Rao Vice Chairman, Managing Director



P. V. Rao Joint Managing Director



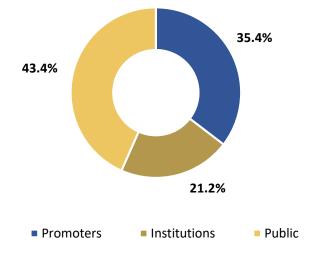
K Lavanya Kumar Executive Director

	Name	Designation	Description
	Eric James Brown	Non-Executive Director	<ul> <li>President and CEO of Pennar Global, Inc.</li> <li>30+ years of experience</li> </ul>
, Charles	Vishal Sood	Non-Executive Director	<ul> <li>Managing Director at SAIF partners</li> <li>Earlier worked with Kotak, SSKI and SBI Capital Markets</li> </ul>
E.	Chandrasekhar Sripada	Non-Executive Independent Director	<ul> <li>40+ years corporate career in HRM across Public, Private and Multi-National Companies</li> <li>MBA, MA &amp; PhD</li> </ul>
	B Kamalaker Rao	Non-Executive Independent Director	<ul> <li>Serving as Director on Boards of several Government and Public Sector Undertakings</li> <li>Distinguished member of the AP Legislative Council and a Senior Spokesperson for his political party</li> </ul>
	Manish Sabharwal	Non-Executive Independent Director	<ul> <li>Member of the Prime Ministers Council on Skill Development and has served on the Planning Commission steering committee on labour and employment for the Eleventh five year plan (2007-12)</li> <li>He is a member of the CII core group on labour reforms</li> </ul>
	Varun Chawla	Non-Executive Independent Director	<ul> <li>9+ years of Investment Banking experience</li> <li>He was one of the founders of myguesthouse.com, acquired by Make My Trip.</li> </ul>
	Bharati Jacob	Non-Executive Independent Director	<ul> <li>Extensive experience in venture investing, marketing and financial services.</li> <li>Masters degrees from The Wharton School of University Pennsylvania and XLRI Jamshedpur</li> </ul>

## **Shareholding Structure**



#### Shareholding Pattern – 31<sup>st</sup> December 2019



#### Key Shareholders – 31<sup>st</sup> December 2019

#### FPI

Saif India IV FI Holdings Limited		
Mutual Fund		
Franklin India Smaller Companies Fund	5.73%	
Ashmore India Opportunities Fund	0.98%	
DSP Midcap Fund	2.71%	
Aditya Birla Sun Life	1.22%	



# **Thanking You**



Sunil Kuram Vice President

Email ID: sunil.kuram@pennarindia.com



Manasi Bodas / Mehul Mehta IR Consultant Contact No: 9821043510 / 9820280325 Email ID: pennar@dickensonworld.com