Godrej Consumer Products Ltd. Regd. Office: Godrej One, 4th Floor, Pirojshanagar, Eastern Express Highway, Vikhroli (E), Mumbai 400 079, India. Tel.: +91-22-2518 8010/8020/8030

Fax: +91-22-2518 8040 Website: www.godrejcp.com CIN: L24246MH2000PLC129806

May 9, 2018

Scrip Code: 532424

BSE Ltd
Corporate Relations Department
1st Floor, Rotunda Bldg., P.J. Towers, Dalal Street,
Mumbai 400 023.

The National Stock Exchange of India Ltd Exchange Plaza, 4th Floor, Bandra-Kurla Complex, Mumbai 400 050

Dear Sirs,

Sub: Analyst Meet Presentation

We enclose herewith a presentation for the Analyst meet today.

Yours Faithfully,
For Godrej Consumer Products Ltd

Ramesh Iyer

Dy Company Secretary





THE BUSINESS OF BUSINESS IS GOODNESS

OUR PURPOSE

Bringing the goodness of health and beauty to consumers of **emerging markets**

Our Values



PERFORMANCE RECAP

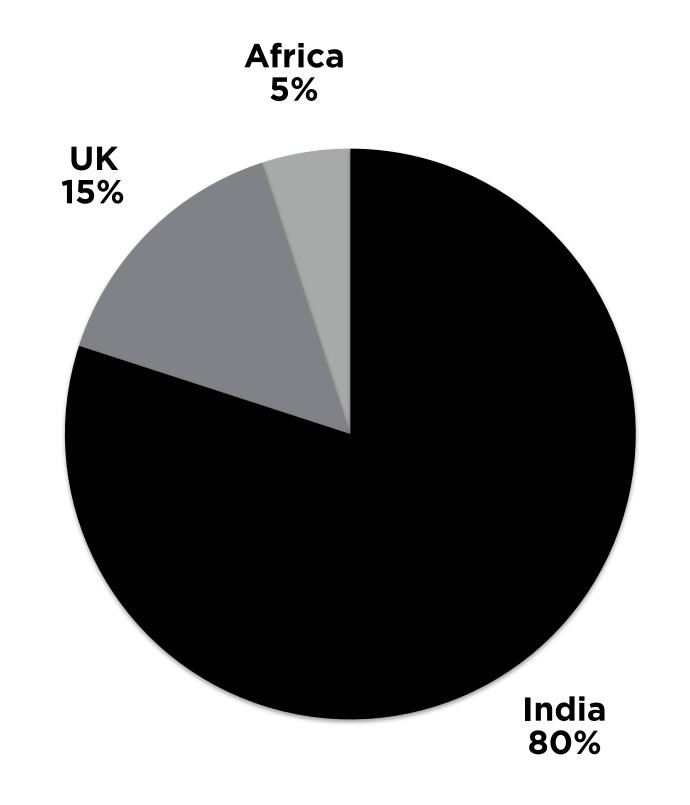
DEEP DIVE - INDIA

PERFORMANCE RECAP

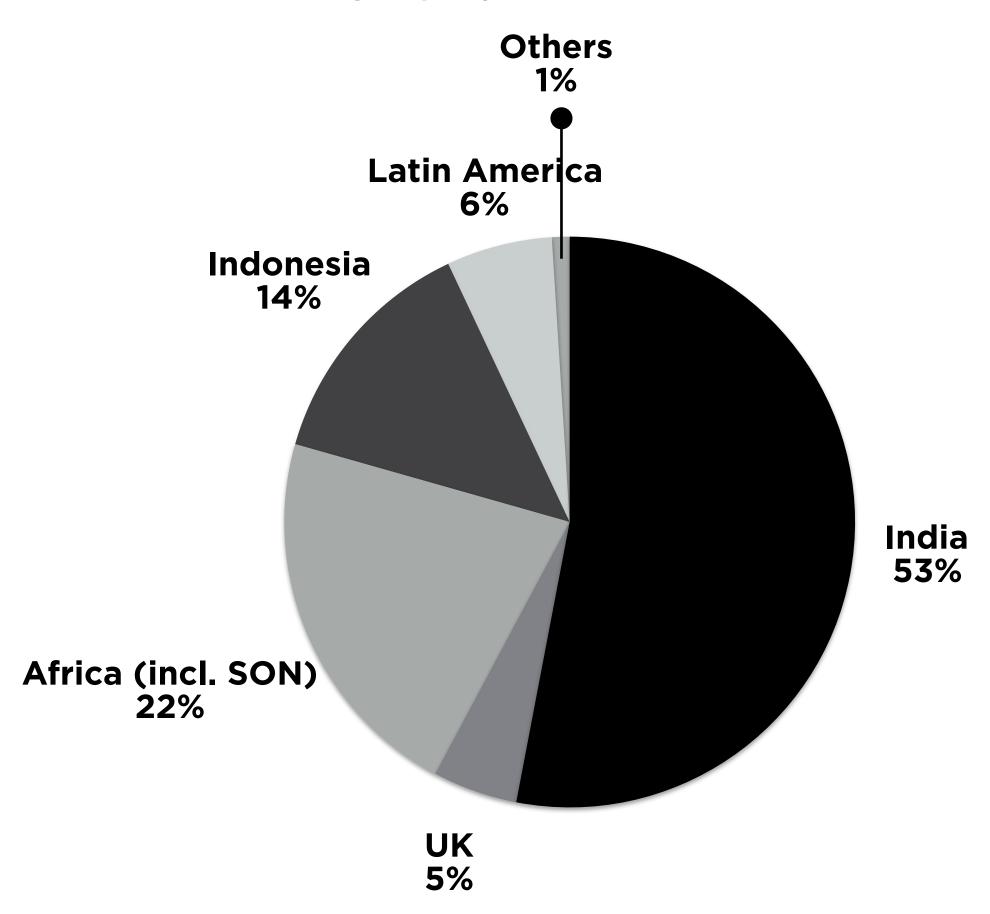


Broad emerging markets portfolio

Geography Salience (FY08)



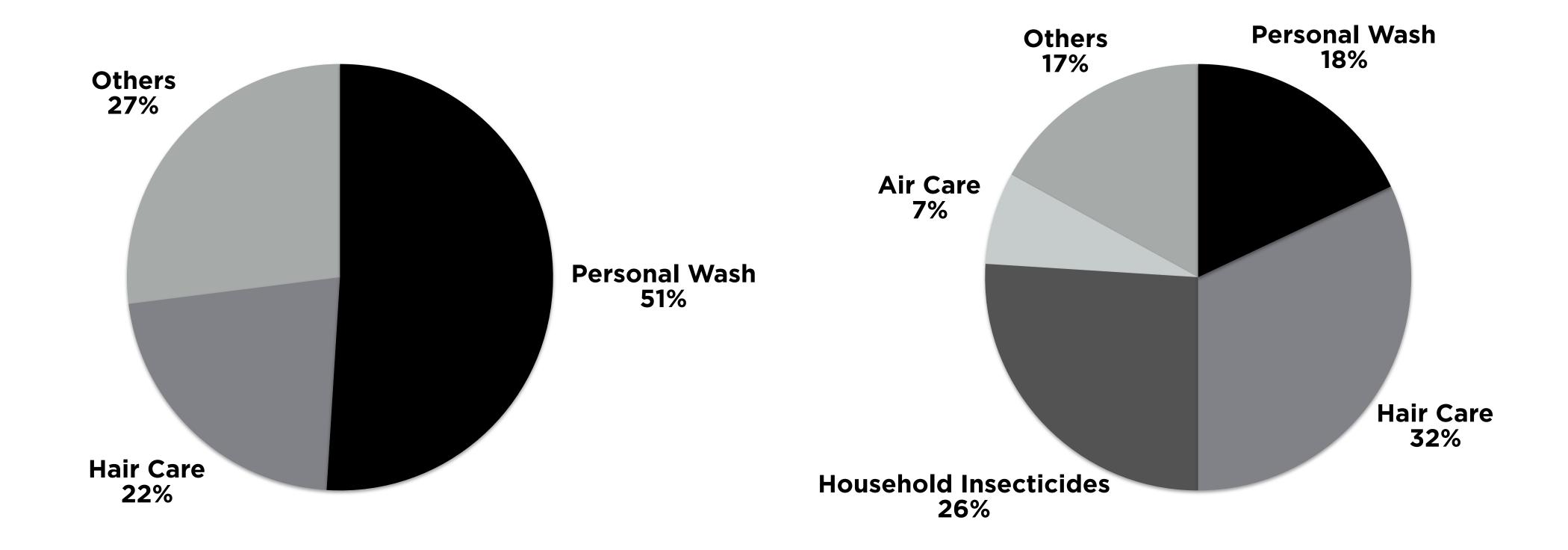
Geography Salience (FY18)



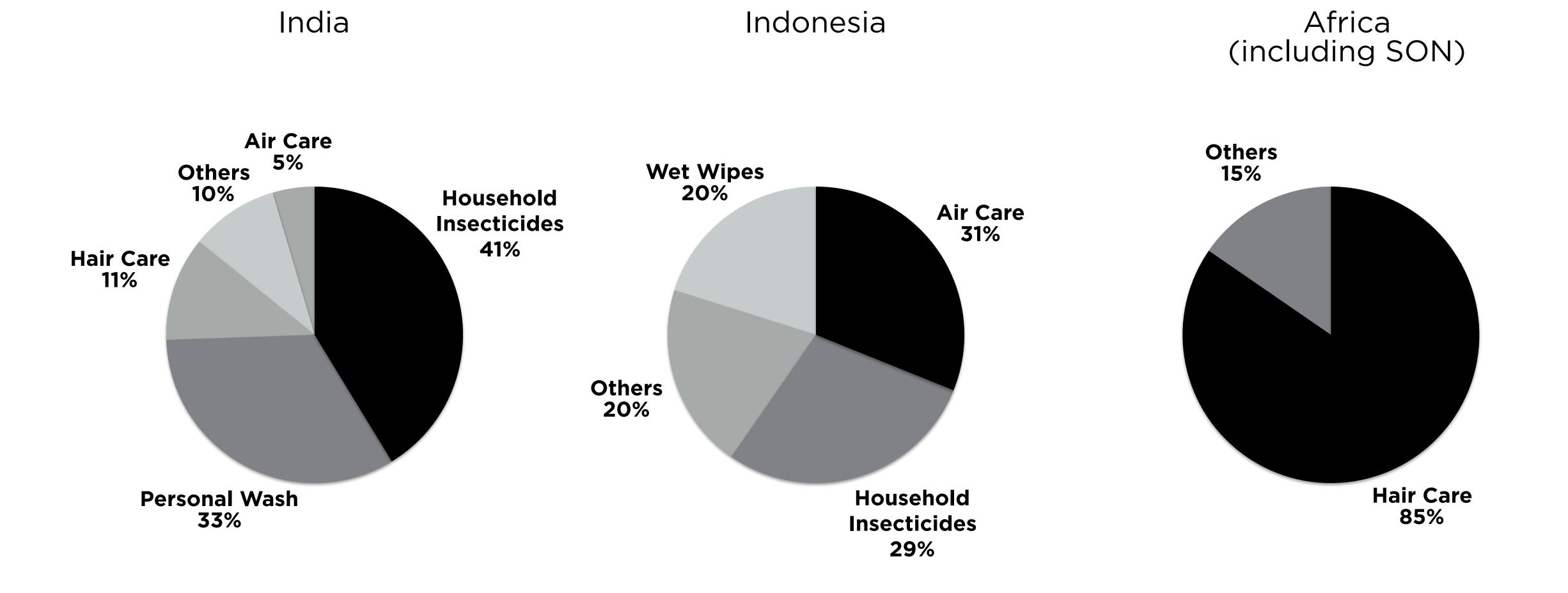
Focused approach to category choices

Category Salience (FY08)

Category Salience (FY18)



Diversified category portfolio within geographies



A portfolio of power brands









TOP 10 BRANDS CONTRIBUTION TO REVENUE

₹ 500 - 1,000 Cr







~70%

₹ 250 - 500 Cr



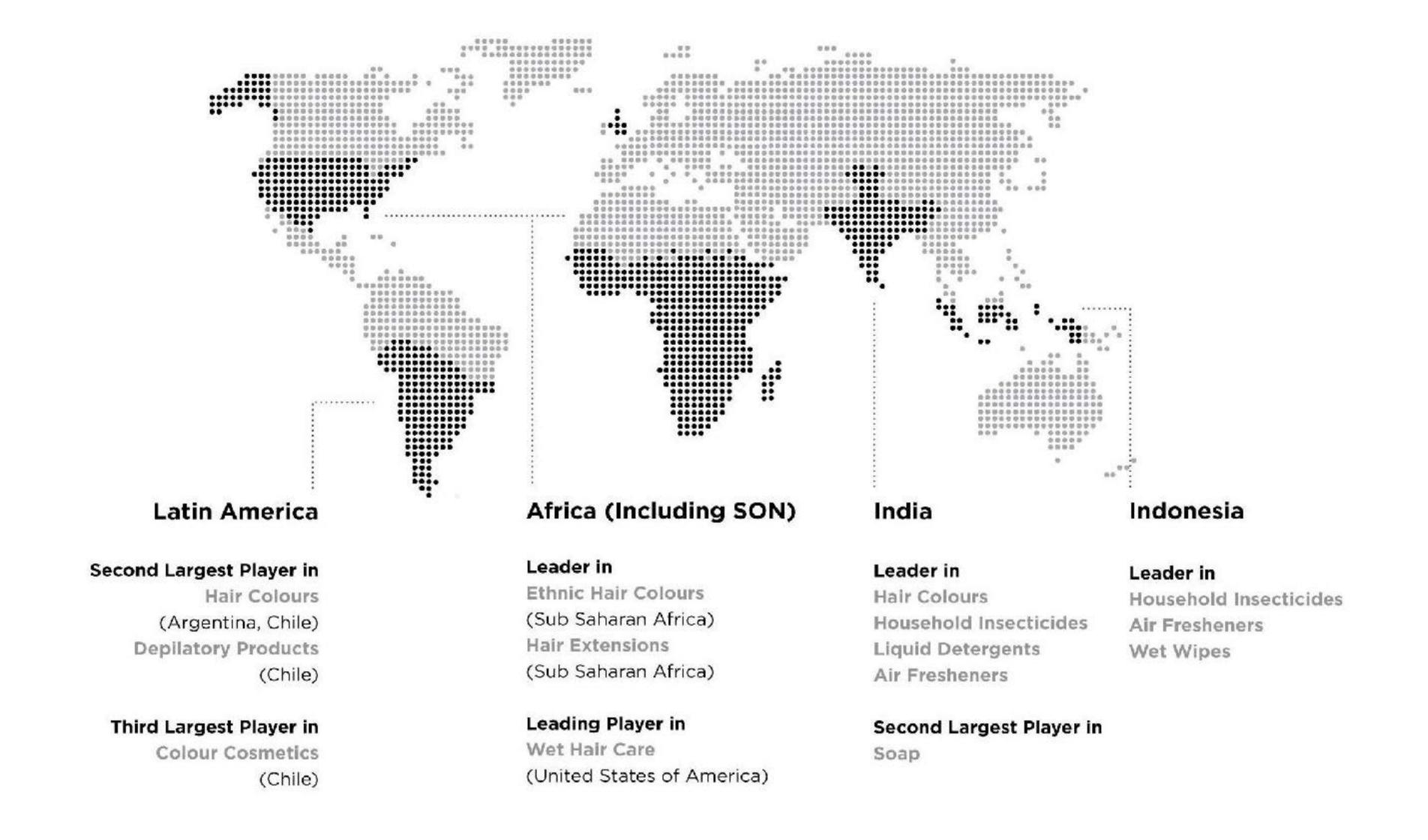




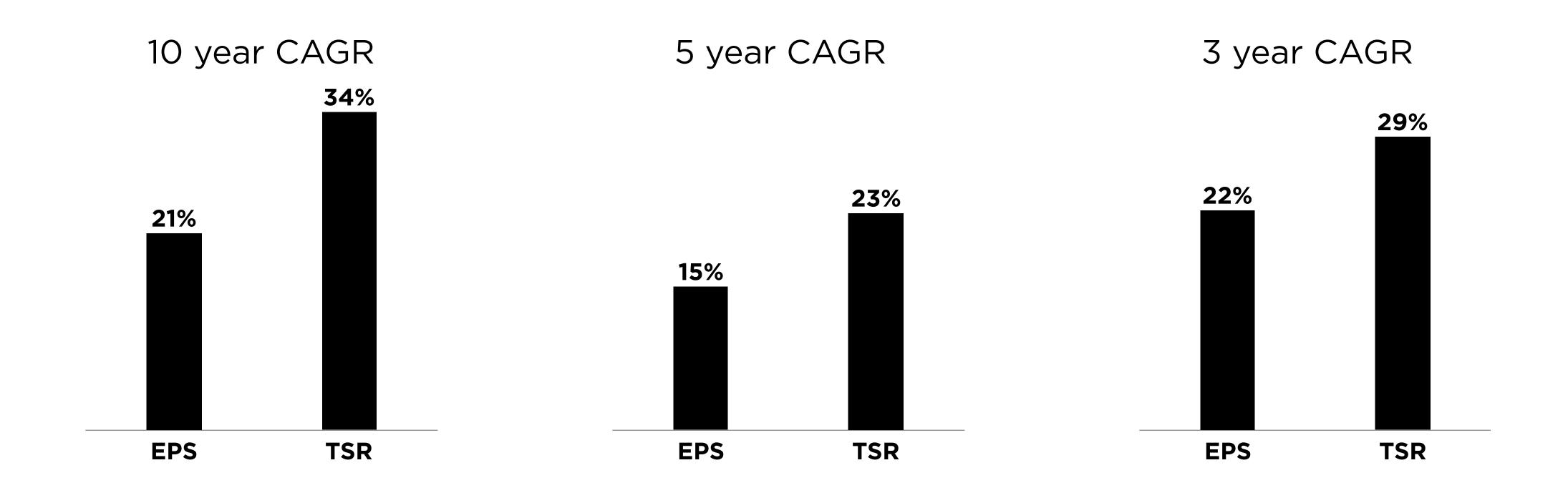




Leading market positions in key categories



Sustained track record of value creation over time



	FY17	FY18
Dividend Payout ratio (including DDT)	47%	50%

PERFORMANCE RECAP

WINNING TODAY READY FOR TOMORROW

LIVE OUR PURPOSE AND VALUES DO OUR PART FOR A MORE NCLUSIVE AND SUSTAINABLE WORLD

PERFORMANCE RECAP

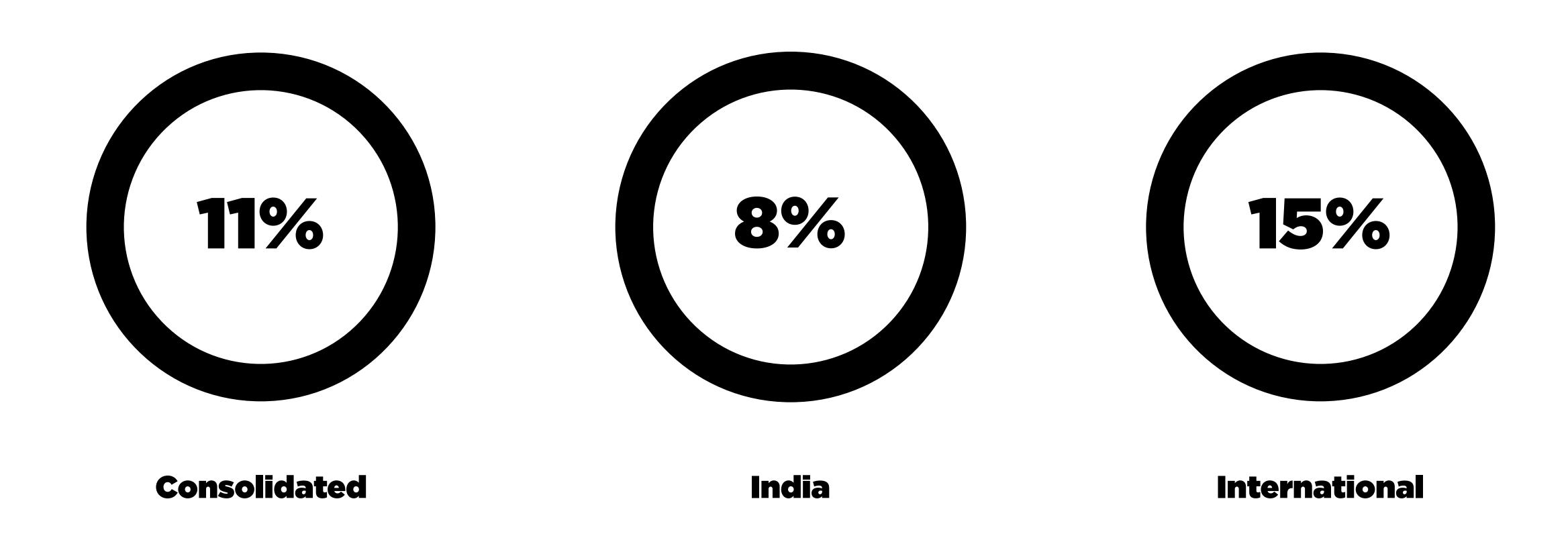
WINNING TODAY

READY FOR TOMORROW

LIVE OUR PURPOSE AND VALUES DO OUR PART FOR A MORE INCLUSIVE AND SUSTAINABLE WORLD

Navigated headwinds well and delivered competitive growth

3 year comparable constant currency CAGR

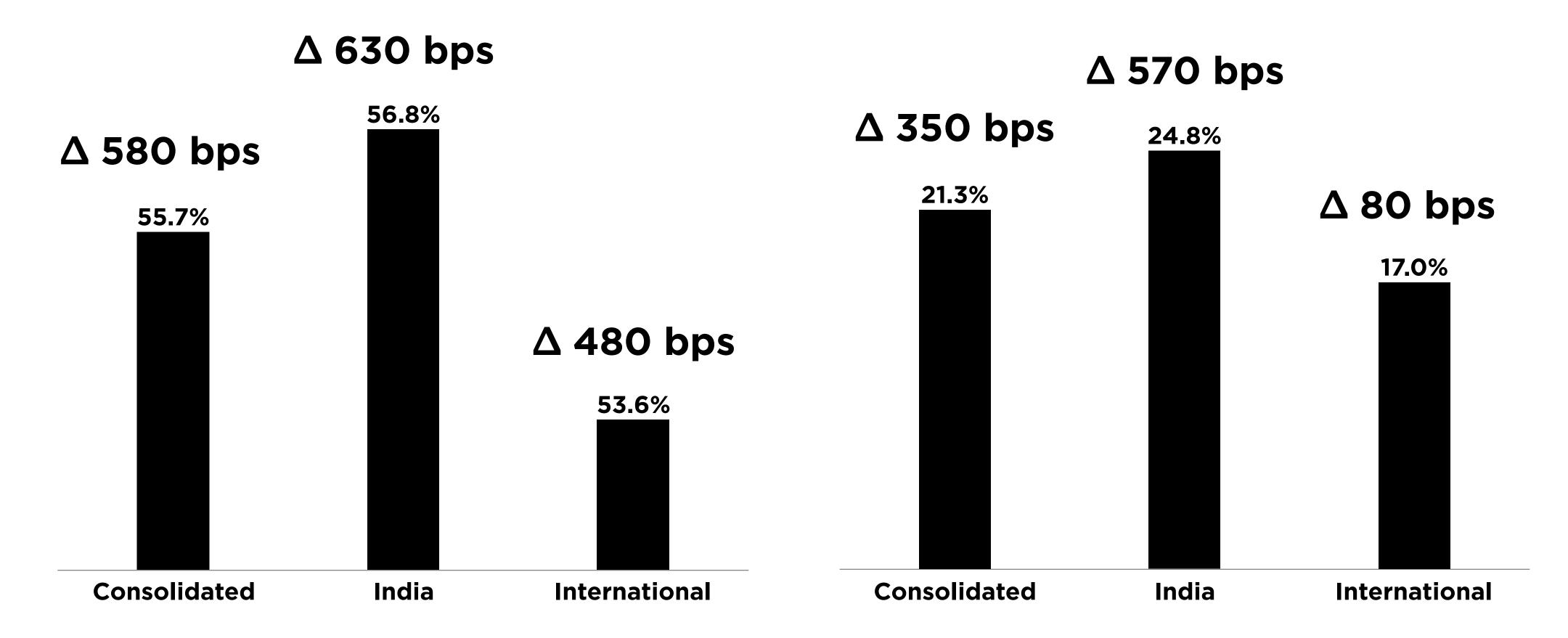


Note: Adjusted for GST

Robust margin expansion

FY18 Gross Margin - 3 year expansion

FY18 EBITDA Margin - 3 year expansion



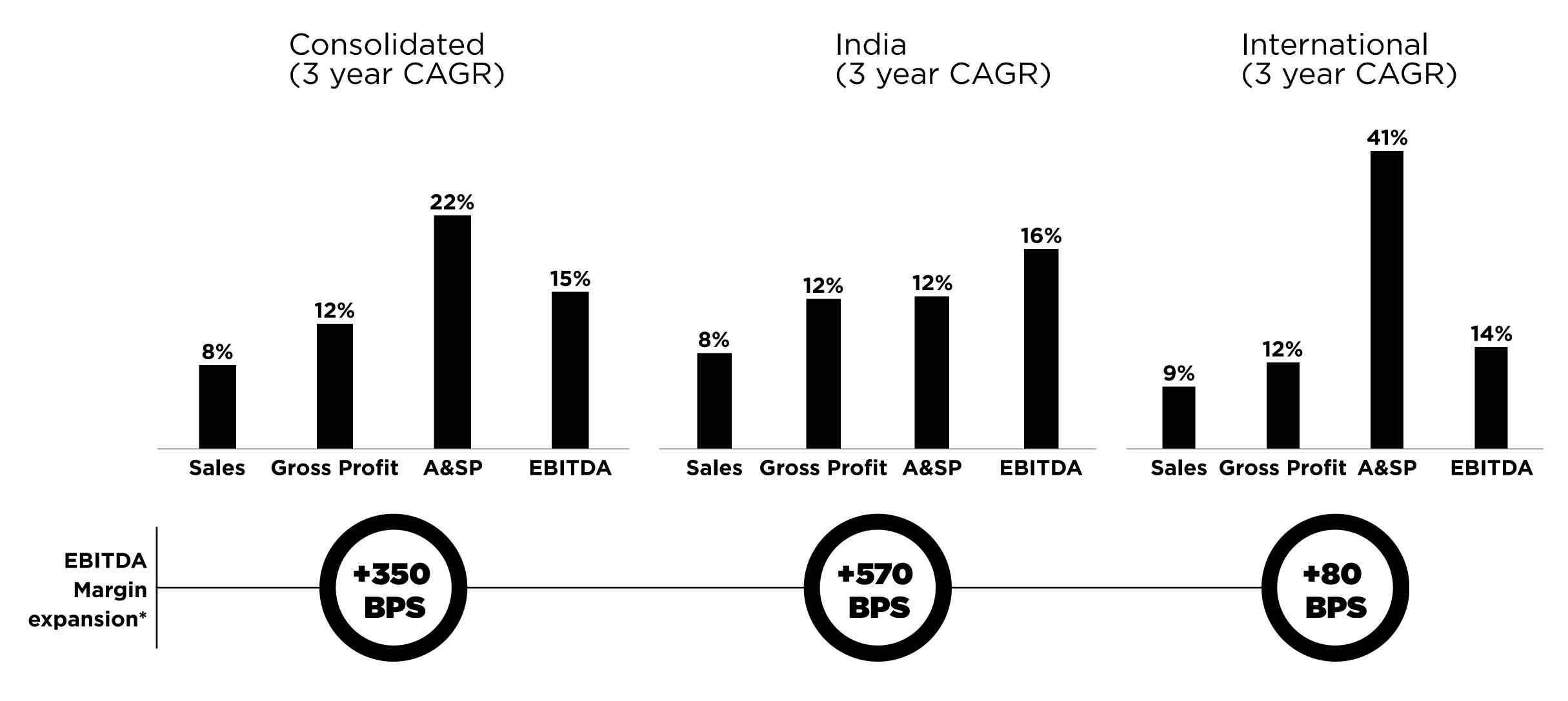
Note: Adjusted for GST

Strengthened brand positions across key markets and categories



> 3/4 of portfolio comprises category leaders Gained market share in ~70% of portfolio in the last 2 years

Expanded margins and invested for growth



Note: Adjusted for GST

Relentless focus on cost savings initiatives boost margins

Project Pl (India)

Started FY 15

Project Iceberg (Argentina)

Started FY 15

₹ 647 Cr

Aggregate savings till date

Project Pl (Indonesia)

Started FY 17

Project Symphony (Chile)

Started FY 17

Project Pl (Kenya)

Started FY 17

OUR GROWTH DRIVERS

INVESTING
SIGNIFICANTLY IN
BRAND BUILDING


ACCELERATING INNOVATION AND RENOVATION

ENHANCING OUR GO-TO-MARKET MODEL MAKING OUR SUPPLY CHAIN BEST-IN-CLASS

BUILDING AN INSPIRING PLACE TO WORK



A&SP 22% (3 year CAGR)



Effective brand investments - A Case Study



Sharper product positioning

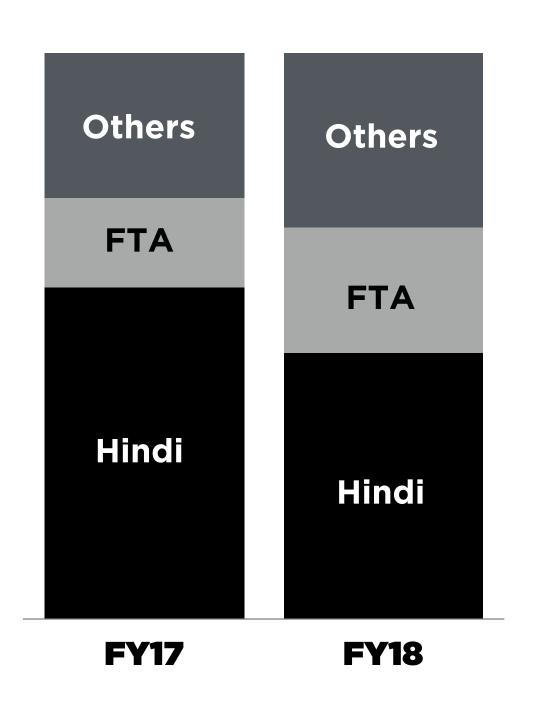
Smart mix deployment



Winning micro battles



Effective digital activation



(No.1)

20%+

Sales growth (FY18)

150 bps

Exit market share gain (March 18)

210 bps

Penetration gain (FY18)



Differentiated, unique products



Unique approach to innovation






Investments in technology and skills



Investments in technology and skills



Democratising categories











Differentiated innovations - A Case Study

AFFORDABLE

Price per night at 2/3 of coil

NO SMOKE

Unique gel solution

REGISTERED DESIGN

EFFECTIVE

More efficacious than coil

CONVENIENT

Simple plug and use





14% CAGR

Direct coverage in 3 years

1.2 million

Total direct coverage

5.8 million

Total reach

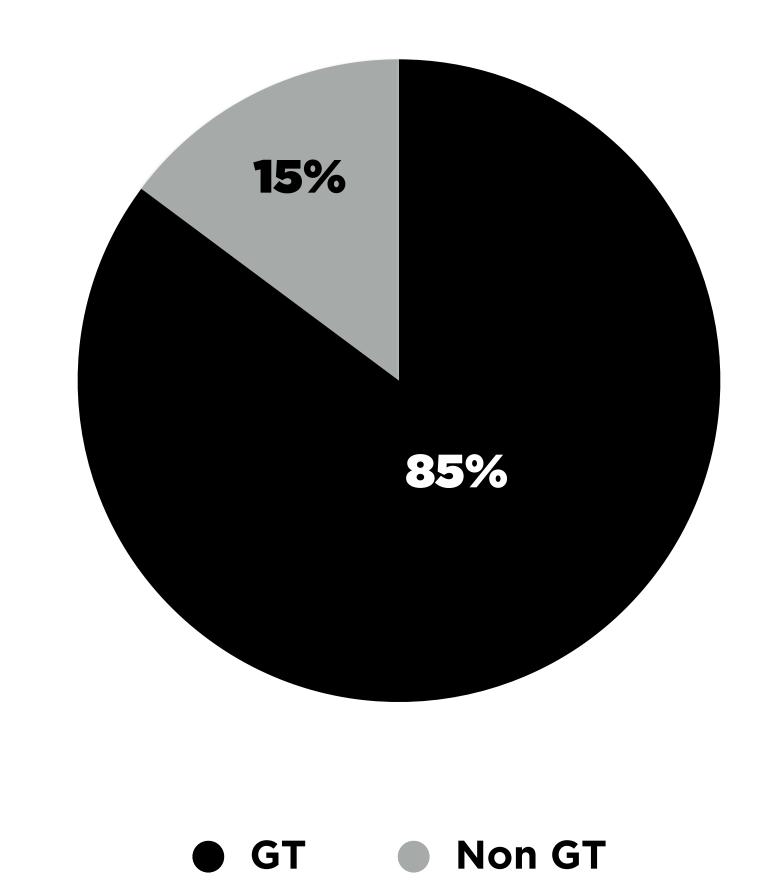
20% CAGR

Rural direct coverage in 3 years

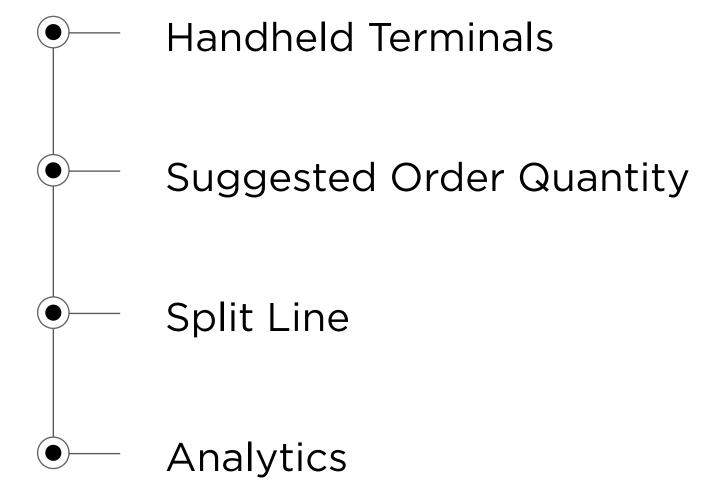
55,000+

Villages covered directly

India



Leveraging Technology





Strategic sourcing

Agile fulfilment

Manufacturing excellence

Distribution **Effectiveness**

Complexity reduction

Shop floor employee engagement

Significant improvement in fill rates

98%India

99%

Indonesia

90%

Africa (Including SON) 96%

Latin America







Ranked #1 FMCG company in India in 2017

Amongst the top 25 places to work in Asia 2018

Recognised among the top 10 places to work in Manufacturing Sector in 2018 Workplaces

Ranked on the Great Place to Work -Best in UK 2018 list



Ranked among the Best Employers in India in 2017



Awarded as a Top Employer of 2017 in South Africa

PERFORMANCE RECAP

WINNING TODAY

READY FOR TOMORROW

LIVE OUR PURPOSE AND VALUES DO OUR PART FOR A MORE INCLUSIVE AND SUSTAINABLE WORLD

OUR BUILDING BLOCKS FOR THE FUTURE

CREATING
NEW GROWTH
ENGINES

REINVENTING MARKETING FOR THE DIGITAL AGE FURTHER ENHANCING OUR GO-TO-MARKET MODEL ADOPTING NEXT GEN AUTOMATION IN SUPPLY CHAIN RAISING
THE BAR ON
ORGANISATIONAL
CAPABILITIES

STRENGTHENING KEY BALANCE SHEET METRICS



Premiumisation







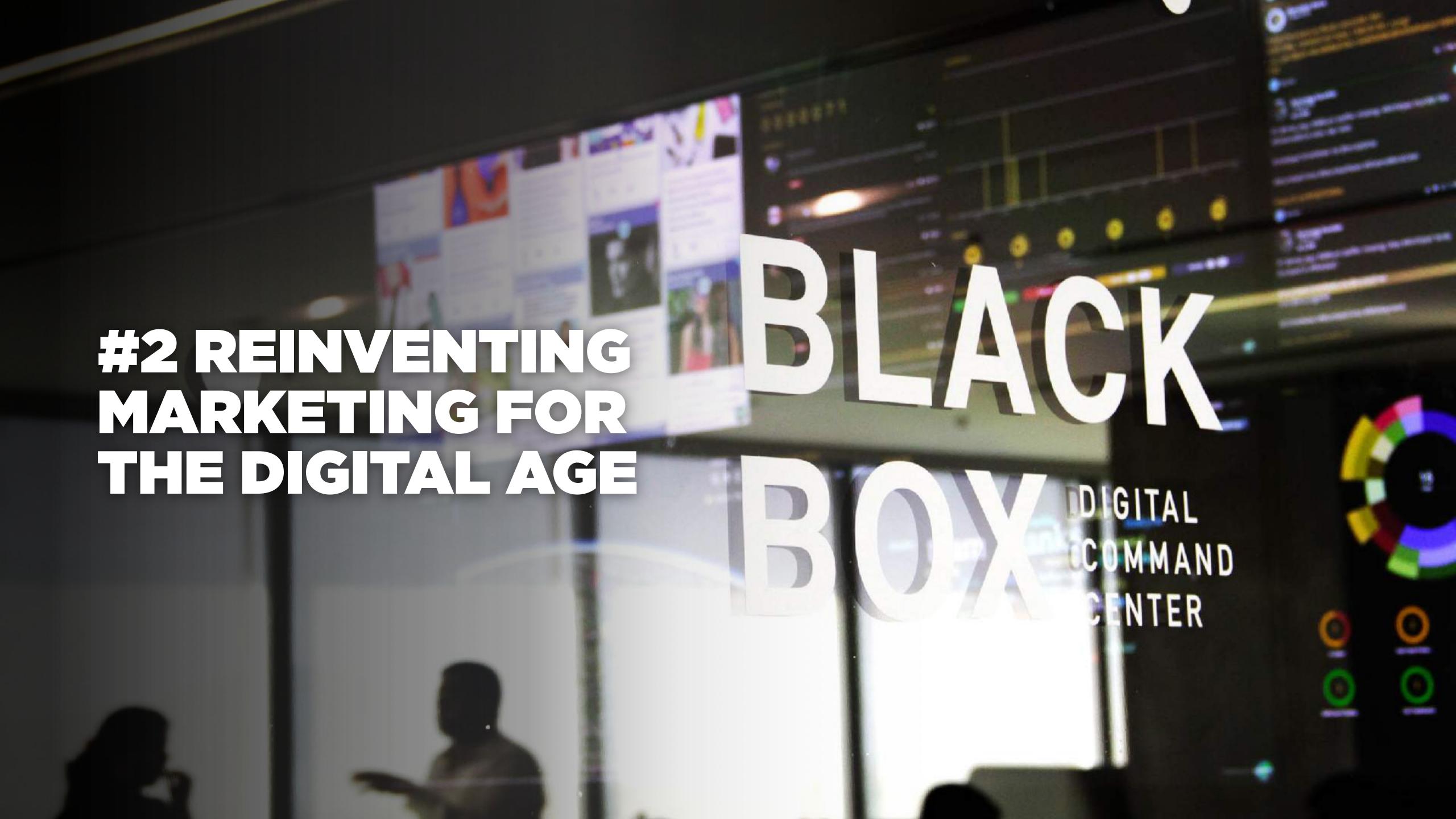
New Categories





New Channels





Investing in Digital

Strategic partnerships

2.5x growth

In absolute reach y-y

298 million

Consumers reached

2x growth

In engagement with consumers y-y

4x growth

In video views y-y

3.5x increase

In digital spends over FY 16













Developing next gen Marketing capabilities

Brand playbooks for analytics-led decision making

Digital
Command
Centre

Consumer Marketing Intelligence

Black **Hair Hub**







Internet of Things

Smart Automation and Robotics

Industry 4.0



Talent and capability development

Improved workforce diversity

Agility and empowerment

Analytics-based decision making

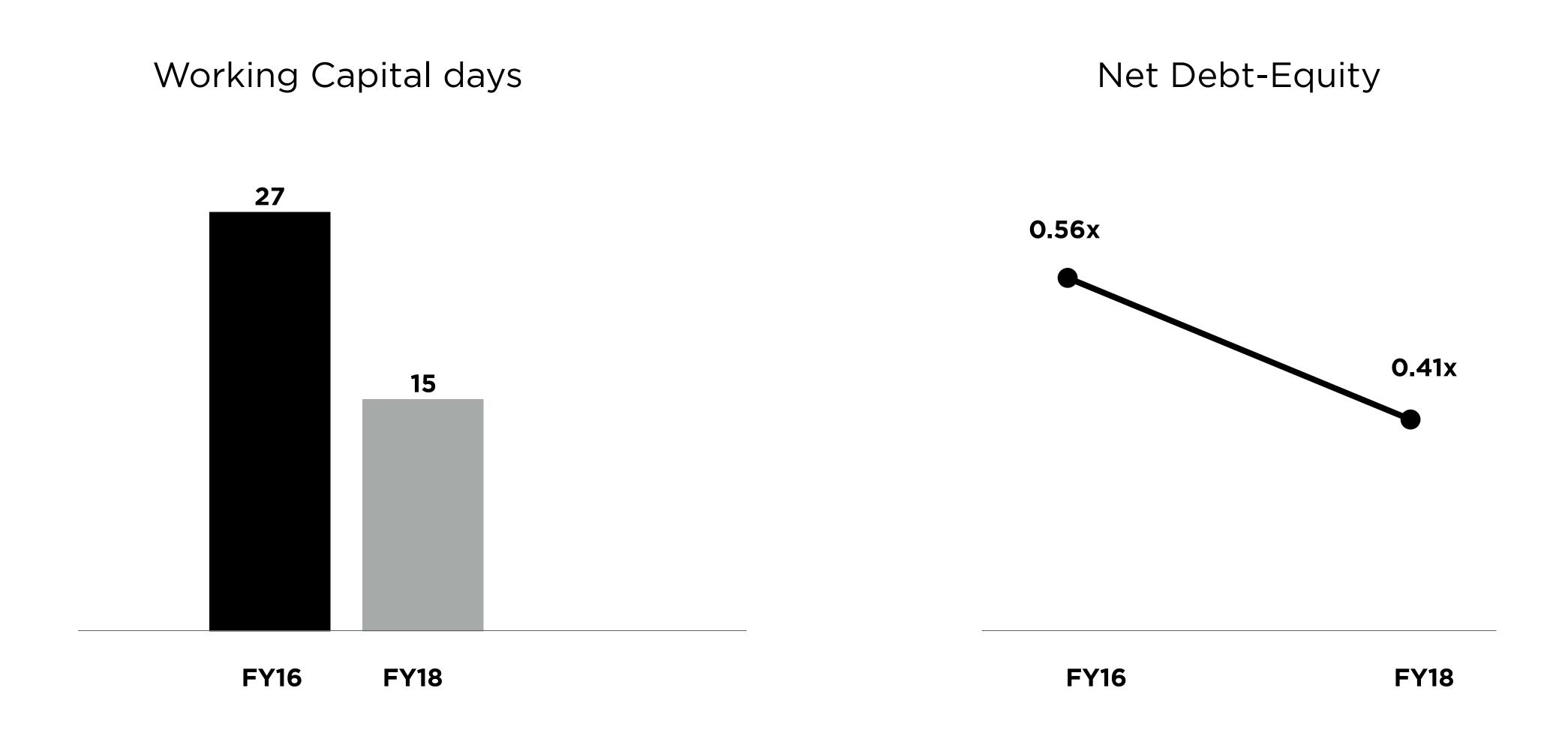


Working Capital management Focus on cash flow generation

Prudent capital investments

Improving **ROCE**

Significant reduction in Working Capital and Gearing Ratio



WINNING TODAY

READY FOR TOMORROW

LIVE OUR PURPOSE AND VALUES DO OUR PART FOR A MORE INCLUSIVE AND SUSTAINABLE WORLD



Godrej Group Good & Green goals

ENSURING EMPLOYABILITY

Train 1 million youth in skills that will enhance their earning potential


GREENER INDIA

Achieve zero waste to landfill, carbon neutrality and a positive water balance, while reducing specific energy consumption and increasing the use of renewable energy

PRODUCT INNOVATION

Generate a third of our portfolio revenues from 'good' and/or 'green' products

EMPLOYABILITY
BRIGHTER GIVING





RURAL ELECTRIFICATION

WATERSHED AND WASTE MANAGEMENT





GCPL Greener India performance

2020 Goal	FY18 vs FY17	FY18 vs FY11 (base year)
30% reduction in SEC	2.5%	-25%
Water positive	-5%	-19.6%
Carbon neutral	-6.2%	-39.6%
Zero waste to landfill	-99.5%	-99.8%
Increase renewable energy to 30%	30% of total energy is from renewables as on 31 March 2018	

OUTLOOK FOR FY19

Indonesia

- Up the ante on innovation
- Transform Go-To-Market approach
- Retool marketing with rejuvenated marketing campaigns
- Continue cost optimisation
- Build high performance culture and strong employer brand
- Aim to deliver double-digit sales growth



Africa

- Relaunch Darling brand
- Significantly scale up Wet Hair Care
- Enhance Go-To-Market and salon engagement
- Increase engagement and advocacy through the Black Hair Hub
- Drive supply chain effectiveness
- Improve margins and ROCE



India

- Drive superior growth in core
- Accelerate innovation led growth
- Continue to drive profitable growth
- Enhance Go-To-Market platform
- Continue to invest in Future Now capabilities



PERFORMANCE RECAP

DEEP DIVE - INDIA

DEEP DIVE - INDIA

WINNING TODAY READY FOR TOMORROW

PURPOSE AND VALUES

DO OUR PART FOR A MORE

NCLUSIVE AND SUSTAINABLE WORLD

WINNING TODAY

READY FOR TOMORROW

PURPOSE AND VALUES DO OUR PART FOR A MORE INCLUSIVE AND SUSTAINABLE WORLD

Hyper VUCA environment

GDP slowdown - 8.1% (FY16) to 6.2% (FY18*)

FY15 & FY16 Successive droughts

FY17 Demonetisation



FY18 Goods & Services Tax





Ready Or Not, Here Comes GST

Leap Towards 'One Nation

mentiple standerstreet between the other standards.

india sunt har brooken. Now, at the mishight of JANN Jure, JALY, breaken and decreases; stand to have groot slenger. The sanshing of inspection (in § Eq. is last). - lateratelle dissimilieri, ser mess. Int.

Rates for fertilisers, tractor parts cut

when the constraint of the con

Cars, SUVs, most 2-wheelers to cost

less; hybrids, bigger bikes now dearer

the missing point of white situation can will also be marginally chapter. For diameter, the piece of Methodolo CL 5355-SUV will discuss the piece of the piece of

HernMoto's silker and seconers are Kinly togethern by 5%. Hondu Motorcycle will also put prices, with the popular Johns Assume

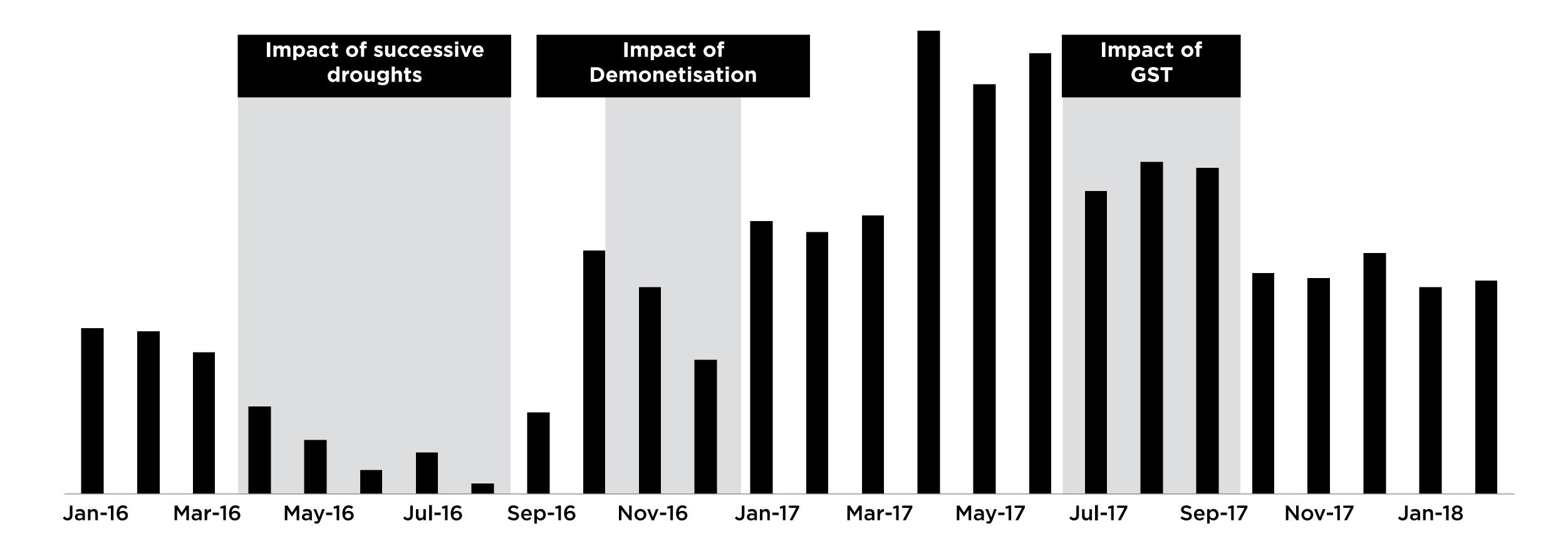
which has so much poor per-ple, yes ease's hour the inner Last-minute clearance sales

atout have been a rare win

URBIDA "CHEEK HERE" MOCHAPHARINA SA-government sell launch Khari Hida' camp

HPC category growth was adversely impacted

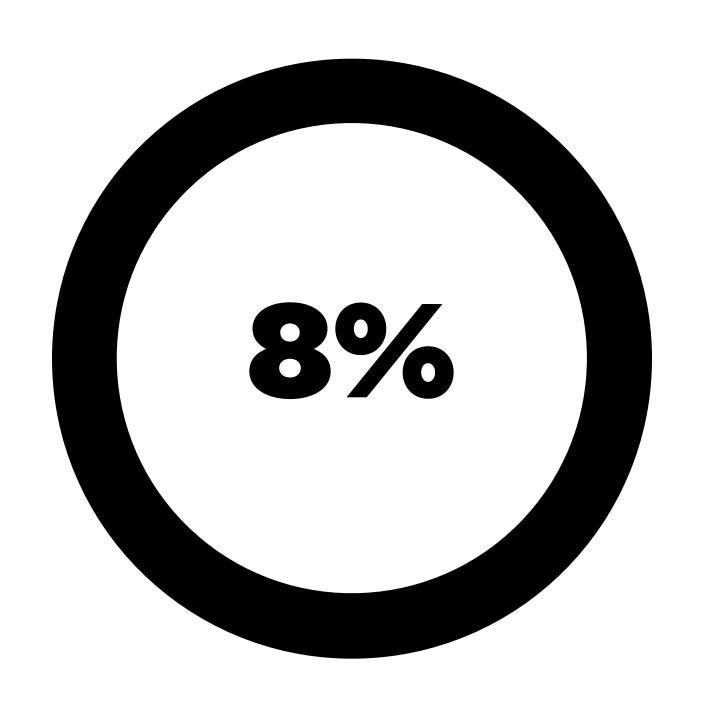
HPC growth %

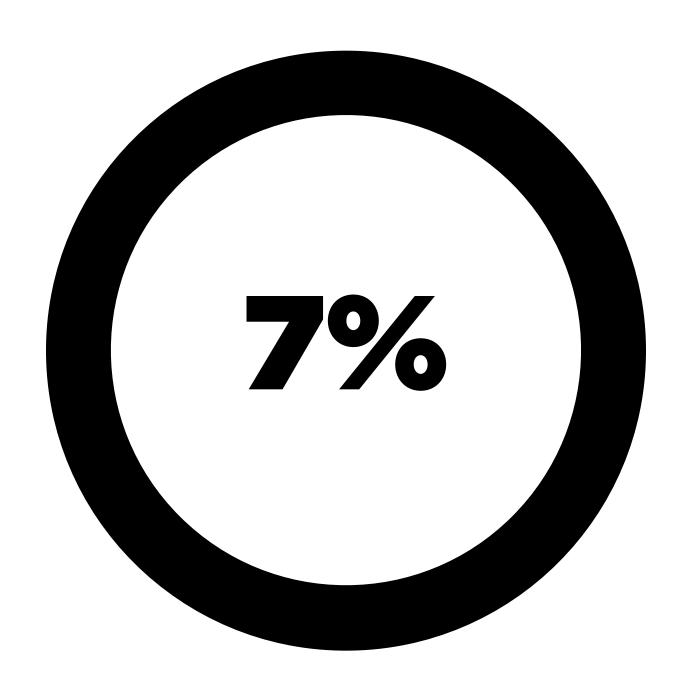


Despite the challenges, we delivered best-in-class, volume-led growth...

3 year Sales CAGR

3 year Volume CAGR



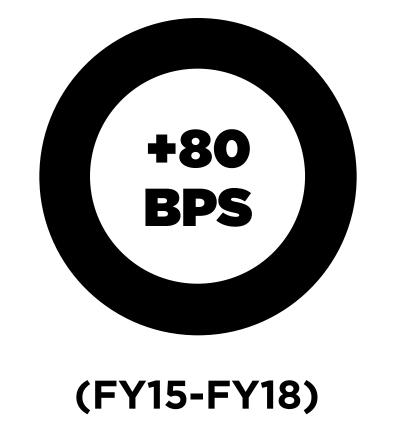


...and increased our market share

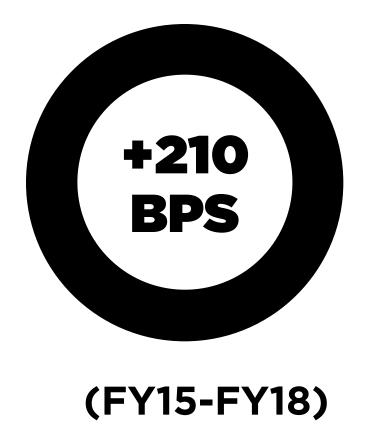












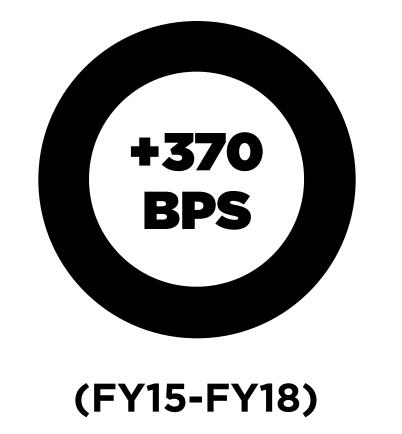
We continued to improve penetration across categories...



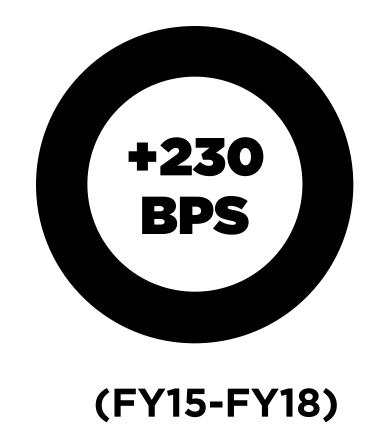


(FY15-FY18)









...but there is still a long way to go



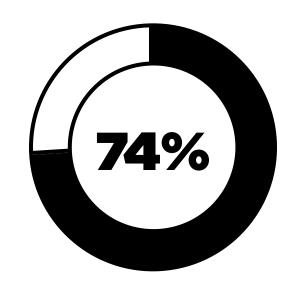




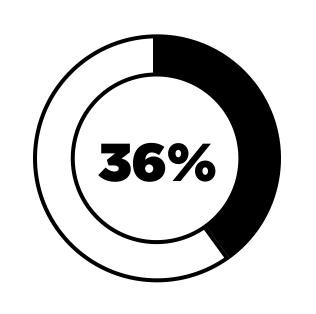
51% PENETRATION

4496 PENETRATION

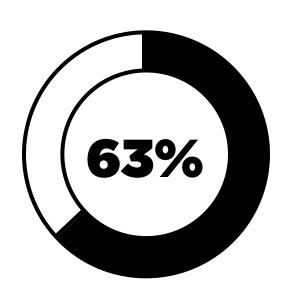




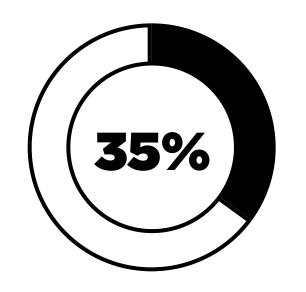




RURAL PENETRATION



URBAN PENETRATION



RURAL PENETRATION

OUR GROWTH DRIVERS

INVESTING IN BRAND BUILDING AND INNOVATION

ENHANCING OUR GO-TO-MARKET MODEL BUILDING FUTURE NOW CAPABILITIES

DRIVING ROBUST MARGIN EXPANSION



We disrupted markets with innovative products



35%+ CAGR

FY14 onwards

0 to 15%

Urban Penetration



50%

Sales growth In FY18 **10 ppt**

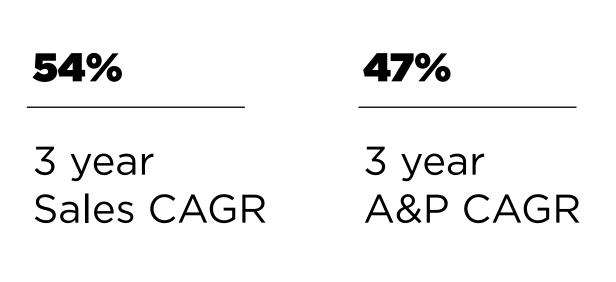
Increase in market share in FY18

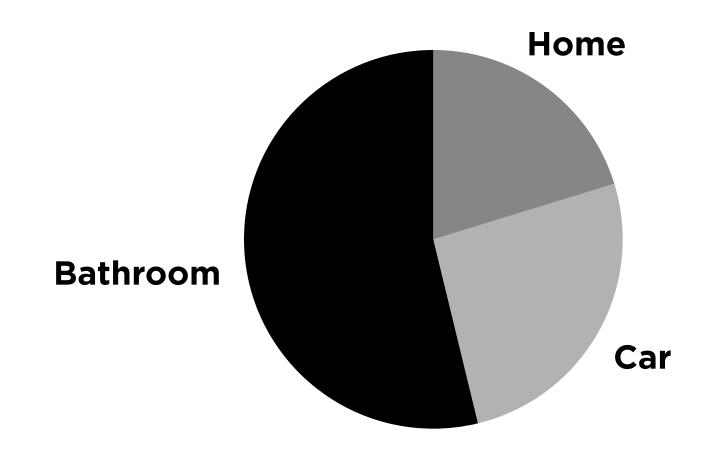
We built Air Fresheners as a fourth core, organically

Robust sales growth and brand investments

Balanced Portfolio

Digital Investments







#1	680 bps
Air Care	Market Share gain in FY18

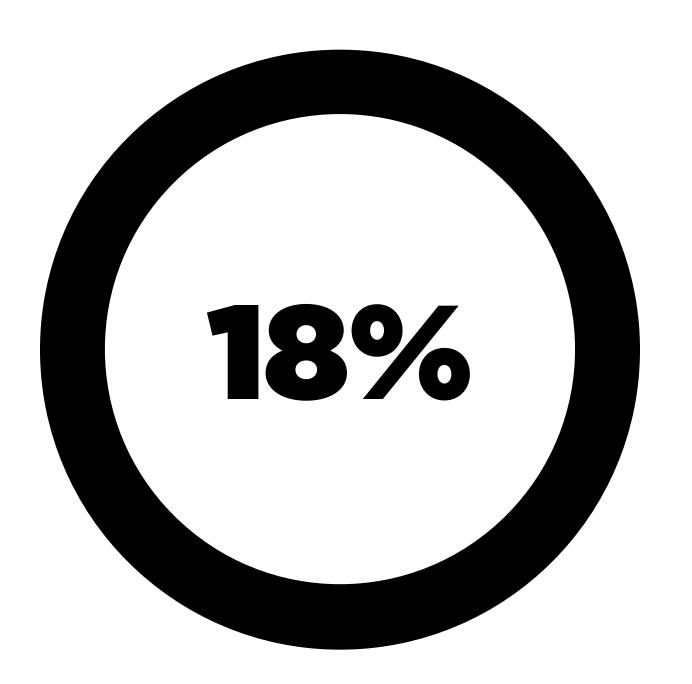
50m+	9.5m+
Video views	Engagements
on digital in	on social
FY18	media in FY18

We made effective brand investments with improving returns

A&P (3 year CAGR)





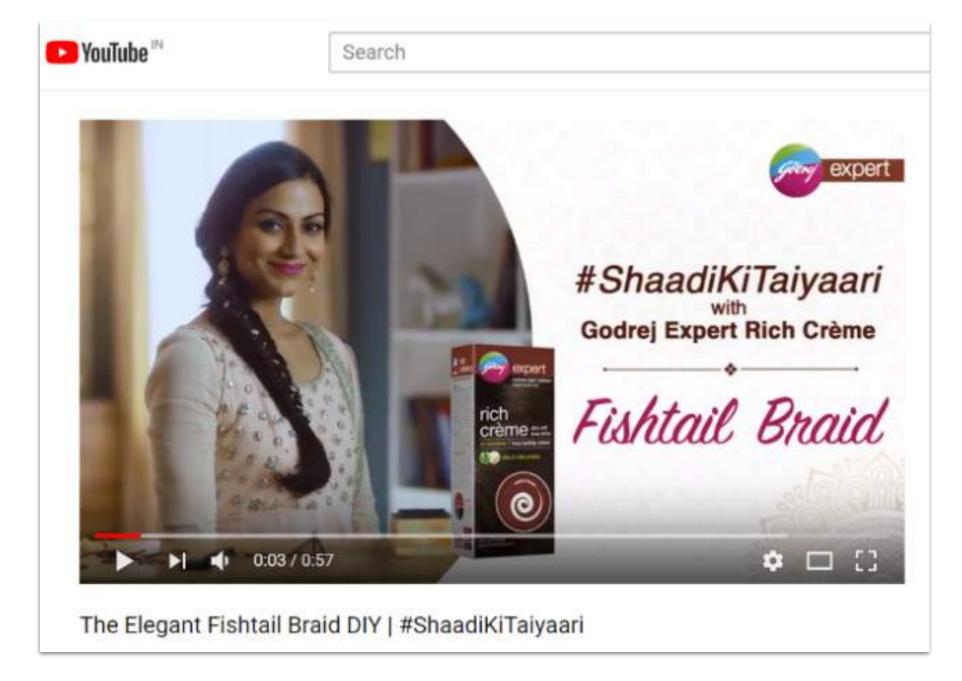


We are leveraging digital

HIT Track the Bite app



Customised Content



Digital Videos



1.4X

protekt - Higher impressions vs category in a year



Our shopper visibility programme is very impactful





Significant increase in offtakes

Higher footfallconversion

'One Rural' continues to drive growth



+700 BPS

Rural growth vs urban in General Trade in FY18

15%

Increase in village direct coverage in FY18

27%

Increase in media spends on Rural in FY18

We scaled up alternate channels





Modern Trade 25% CAGR

FY15-FY18

e-commerce

2X

FY17-FY18

1%

Salience to sales



#3 BUILDING FUTURE NOW CAPABILITIES



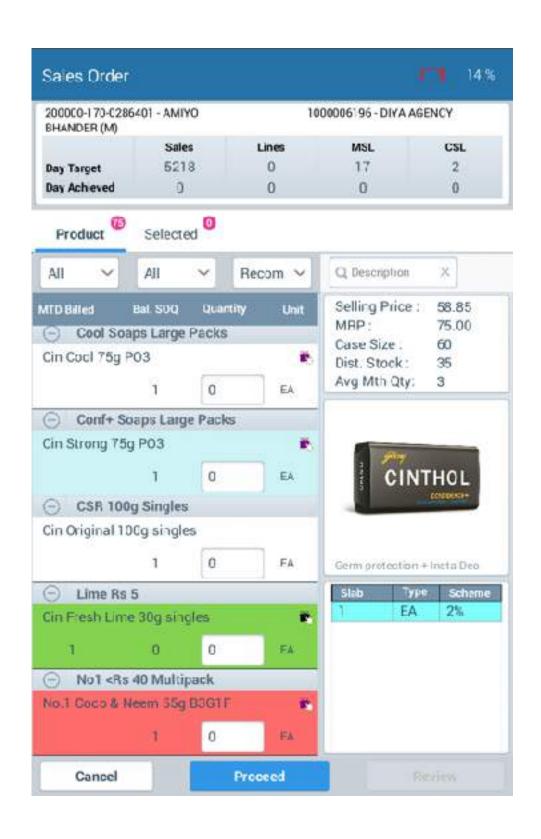
Ajna - Ramping up analytics-based decision making



ORGANISATION, PEOPLE AND CULTURE

Ajna - Ramping up analytics-based decision making

Suggested Order Quantity



35% +

Increase in NPD assortment

46 towns

SOQ Rollout

Revenue Growth Management



Annualised impact on revenue growth through select price increases in Soaps and Household Insecticides

Enhancing digital capabilities

DIGITAL COMMAND CENTER

- Engage in social conversations with consumers
- Create customised content

STRATEGY ROADMAP

 From seasonal campaigns to strong brand platforms (always-on content)

CAMPAIGNS

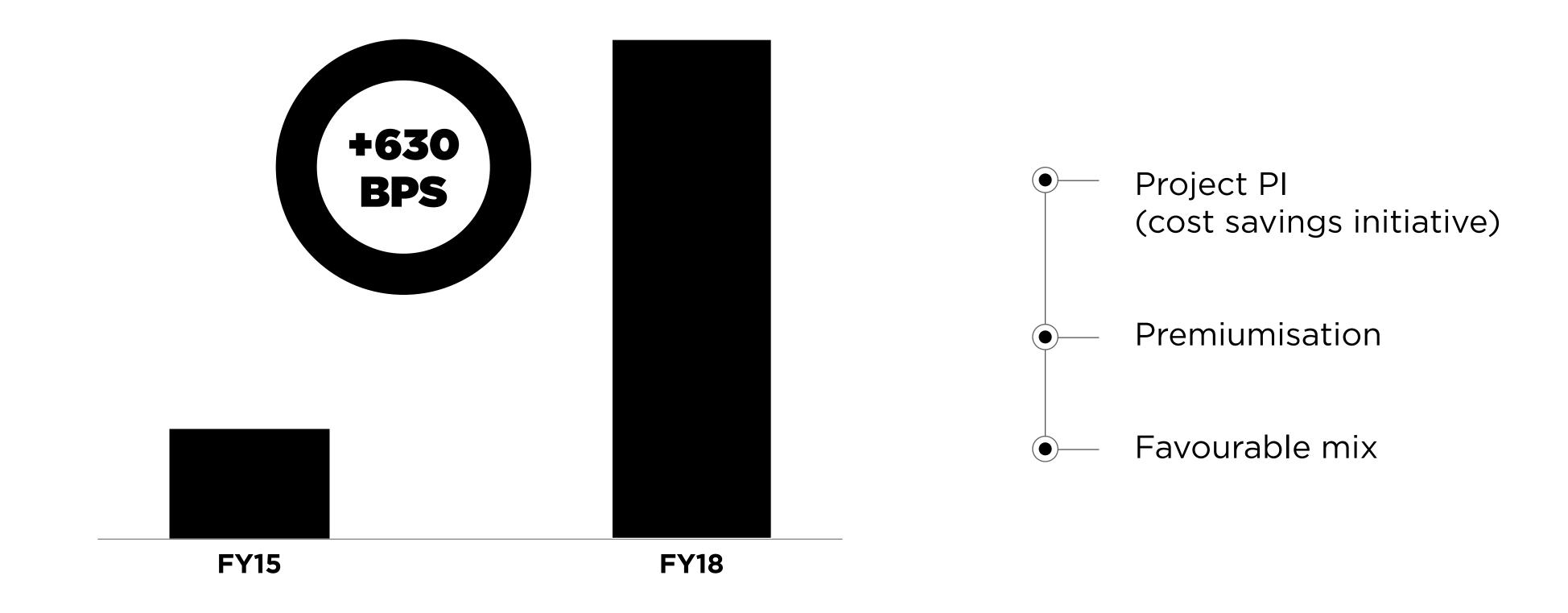
- 346 million brand engagements
- 298 million consumers reached

LOCALISED ACTIVATIONS

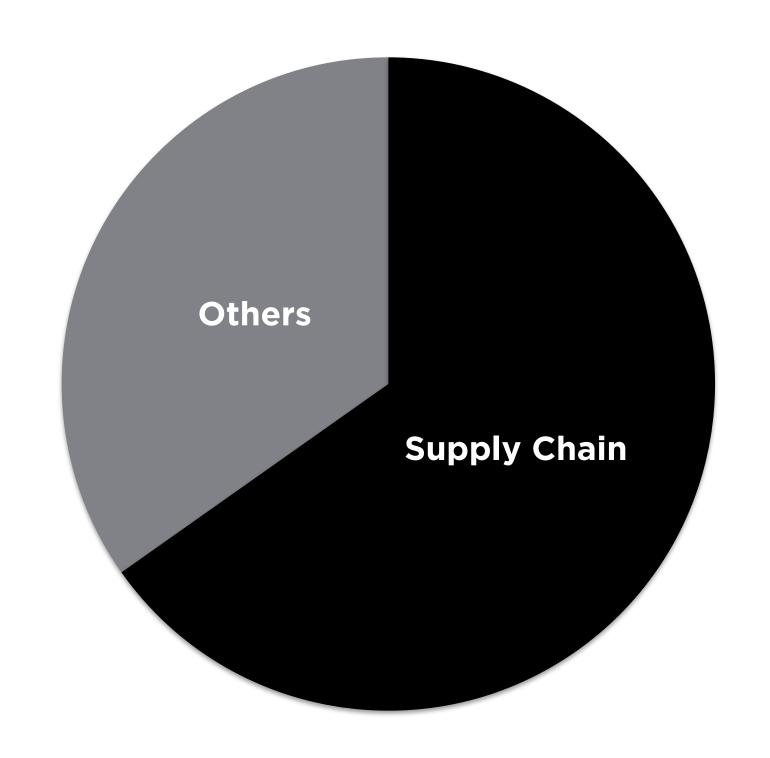
Geo-analytics for hyper-local activations



We recorded robust Gross Margin expansion



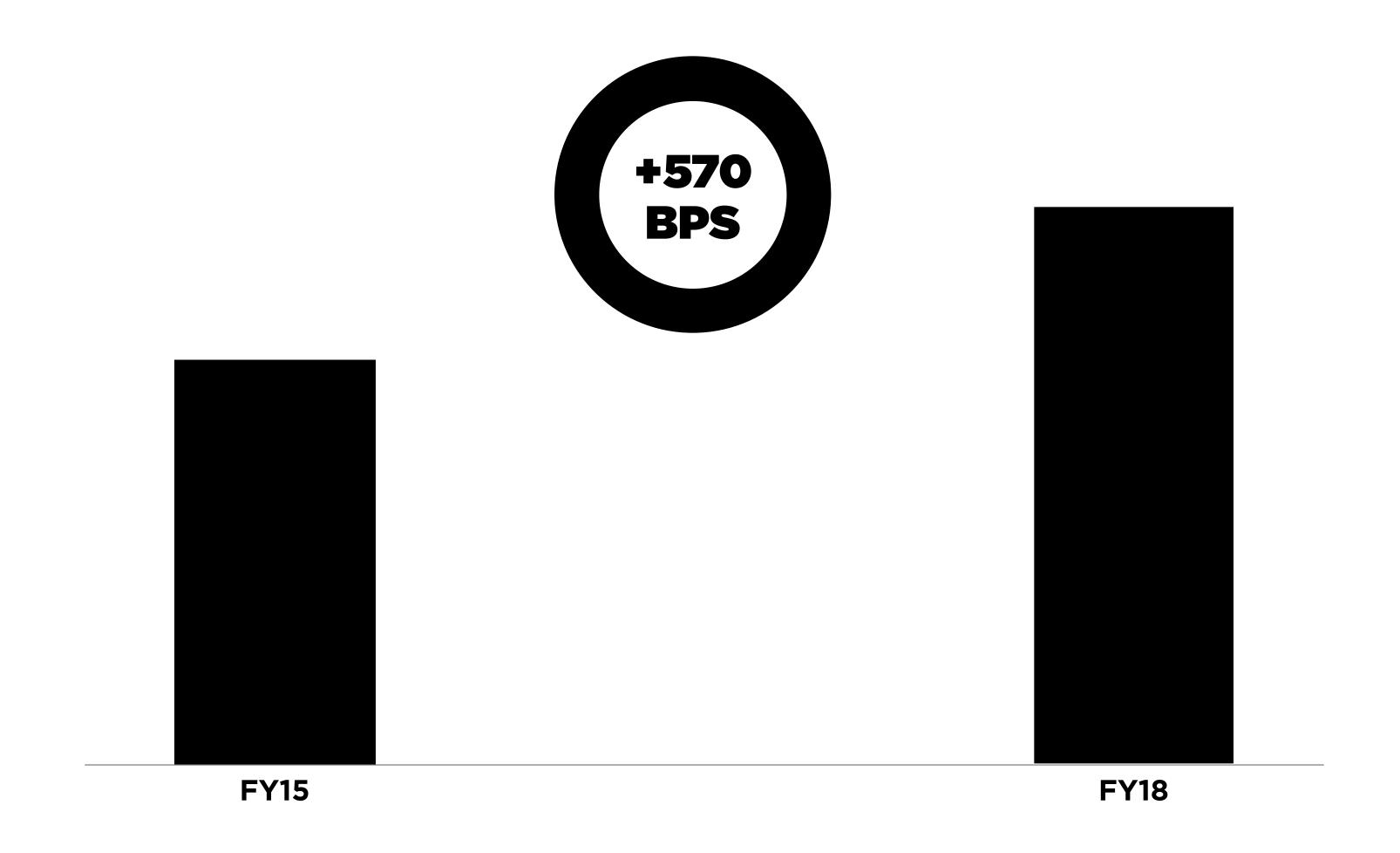
Our cost savings initiatives continue to aid margin expansion





Project PI savings (FY18)

We achieved our highest ever EBITDA margin

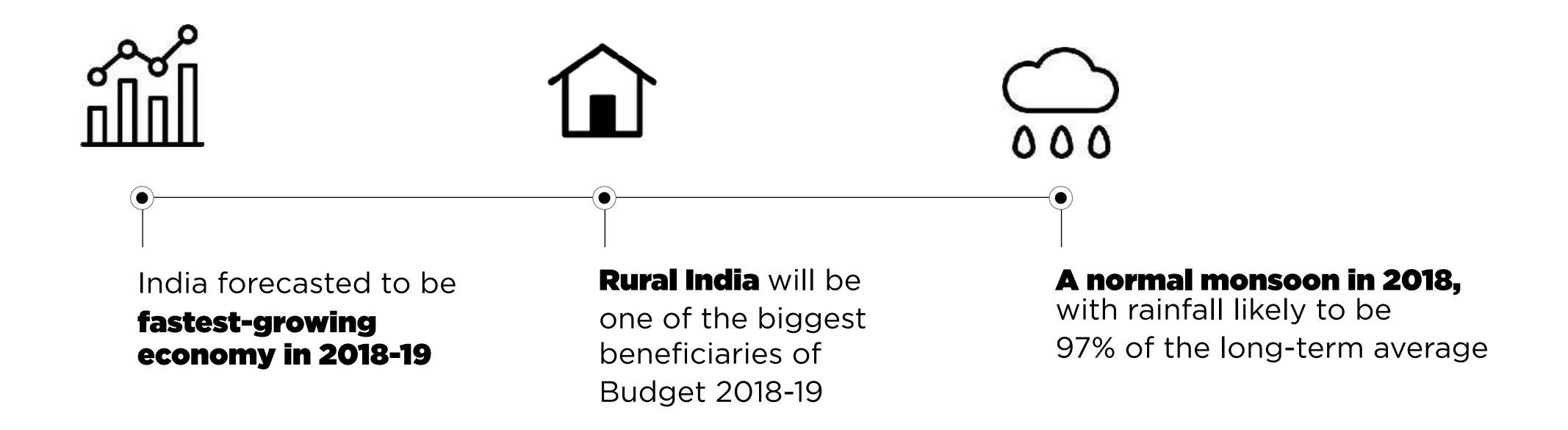


WINNING TODAY

READY FOR TOMORROW

PURPOSE AND VALUES DO OUR PART FOR A MORE NCLUSIVE AND SUSTAINABLE WORLD

Outlook for HPC growth remains positive



Key emerging trends

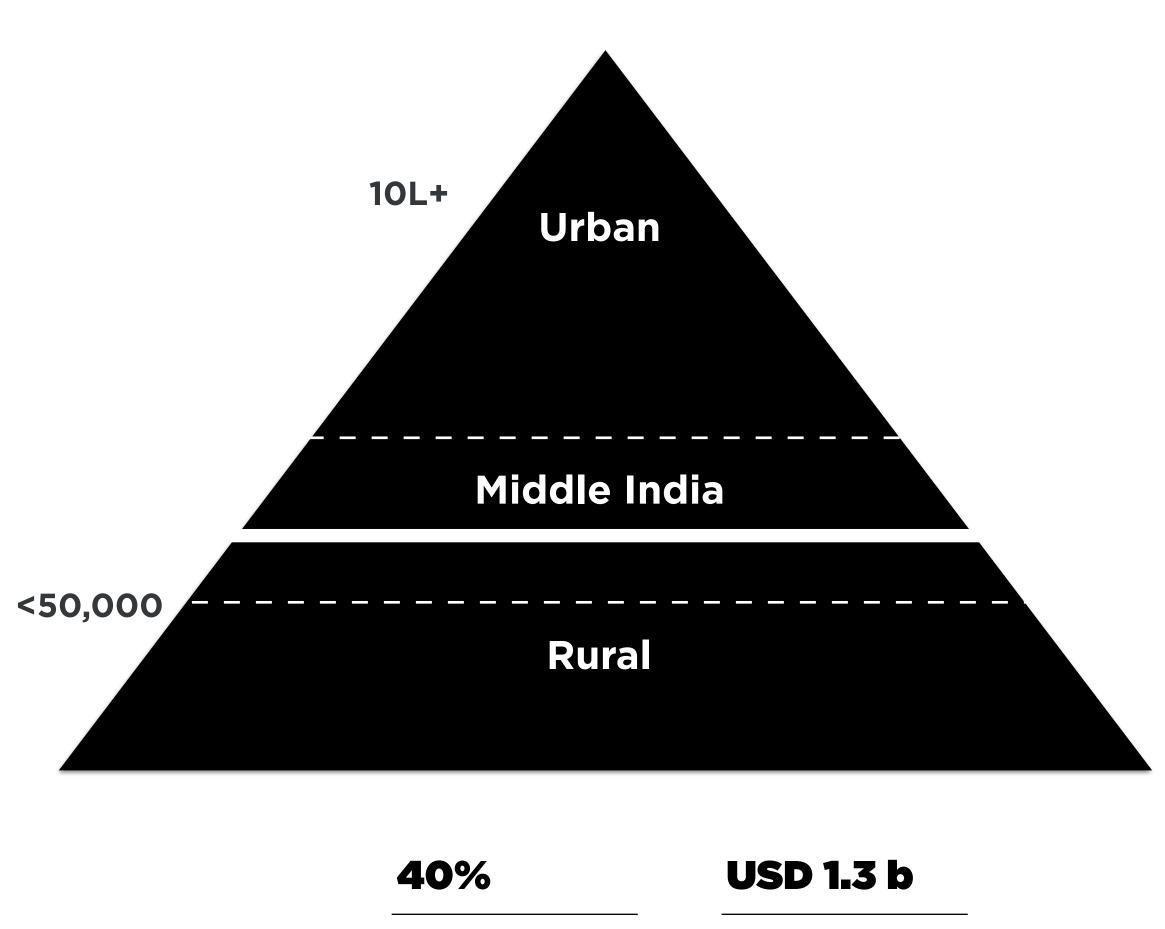
Middle India and Rural to drive growth

Digital and e-commerce democratising the playing field

Emerging speciality categories to grow faster

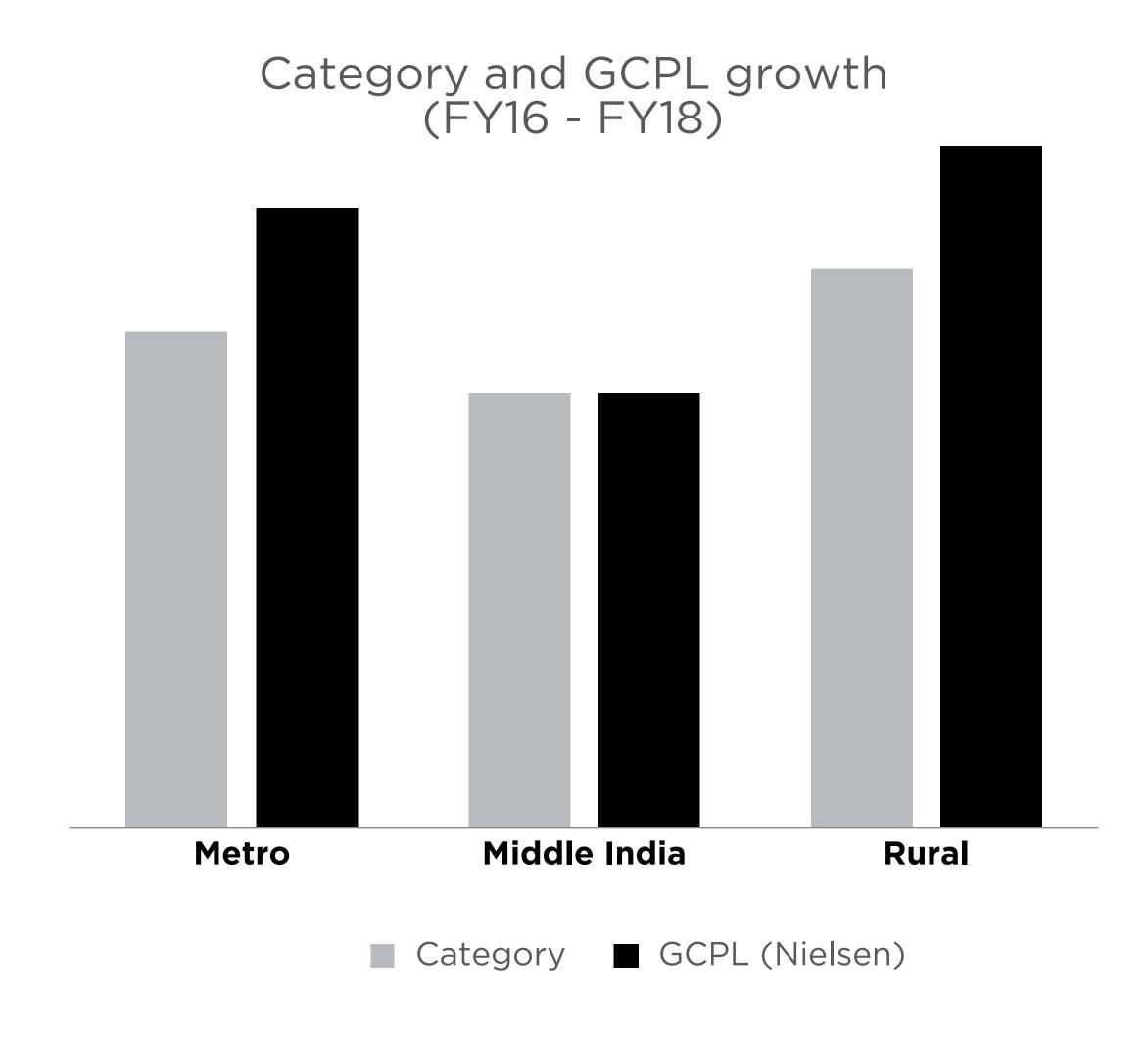
Natural continues to be the buzz word

Middle India and Rural to drive growth



Middle India

contribution



Digital and e-commerce democratising the playing field



40%

FMCG spend likely to be digitally influenced by 2020




Emerging speciality categories to grow faster

HOUSEHOLD GROWTH

- \bigcirc Hand Wash growth = 10x Skin Cleansing growth
- \bigcirc Face Wash growth = 7x Skin Cleansing growth
- \bullet Liquid Detergents growth = 7x Laundry growth
- \bullet Fabric Softeners growth = 10x Fabric Conditioners growth
- \bullet Crème growth = 5x Basic Powders growth

Emerging speciality categories to grow faster

UNIVERSAL ACCEPTANCE OF SPECIALISED OFFERINGS




'Natural' continues to be the buzz word

SIZE OF THE NATURAL SEGMENT IN PERSONAL CARE

CONTRIBUTION TO PERSONAL CARE (%)

NATURAL



41%

DIMENSIONS OF NATURALS

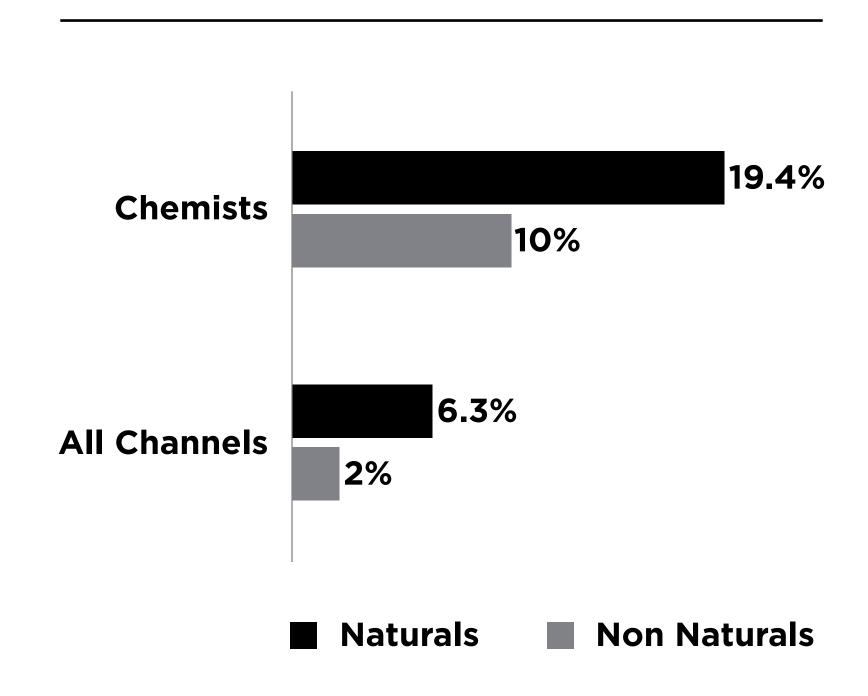
Ayurvedic - Mythic Indian ingredients with medicinal and beauty properties

Natural ingredients - Accessible natural ingredients

Herbals - Traditional herbal ingredients scientifically transformed

Organic - Any natural ingredient sourced in an ethical, natural manner

GROWTH IN CHANNEL



OUR PRIORITIES FOR FY19

DRIVE SUPERIOR GROWTH IN CORE

ACCELERATE INNOVATION LED GROWTH

CONTINUE TO DRIVE PROFITABLE GROWTH ENHANCE GO-TO-MARKET PLATFORM

CONTINUE TO INVEST IN FUTURE NOW CAPABILITIES

#1 DRIVE
SUPERIOR
GROWTH
IN CORE



Reimagine Household Insecticides

DRIVE PENETRATION

PREMIUMISE BY UP-TRADING COIL USERS

BUILD OUT OF HOME (PERSONAL REPELLENTS) CATEGORY

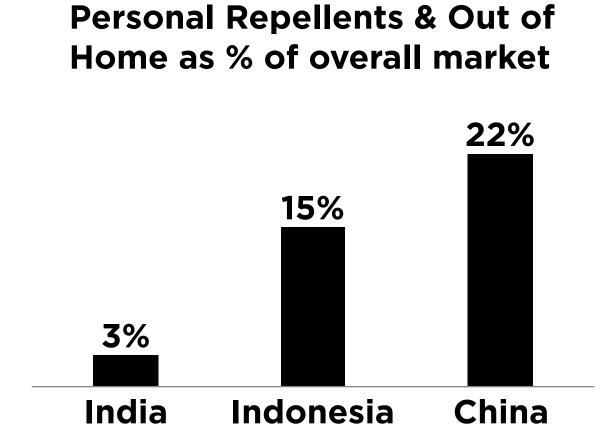
FAST TRACK GROWTH IN NON-MOSQUITO PORTFOLIO

• 1 in 3 Rural and 3 in 4 Urban households use Household Insecticides

Rural Penetration:
Liquid vaporiser - **9%**Coils - **28%**

Coils comprise 1/3 of category salience
 Profitability:

 Coils - 1x
 Aerosols - 3x
 Liquid Vapourisers - 4x



9% salience of of non-mosquito market to overall category
8% household penetration of non-

mosquito insecticides

Mass market innovations to drive penetration

Scale up Goodknight PowerChip and higher efficacy liquid vapouriser

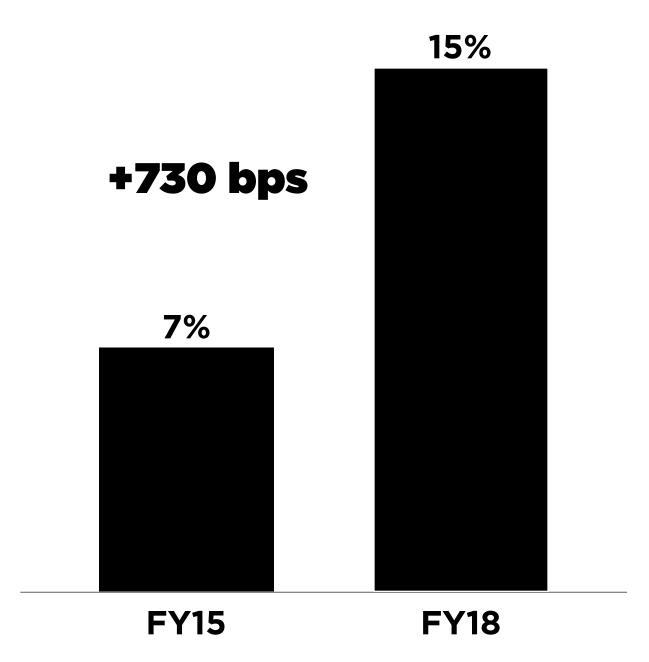
Focus on sampling and trial generation SKUs; increase distribution and awareness

Scale up affordable solutions to increase penetration

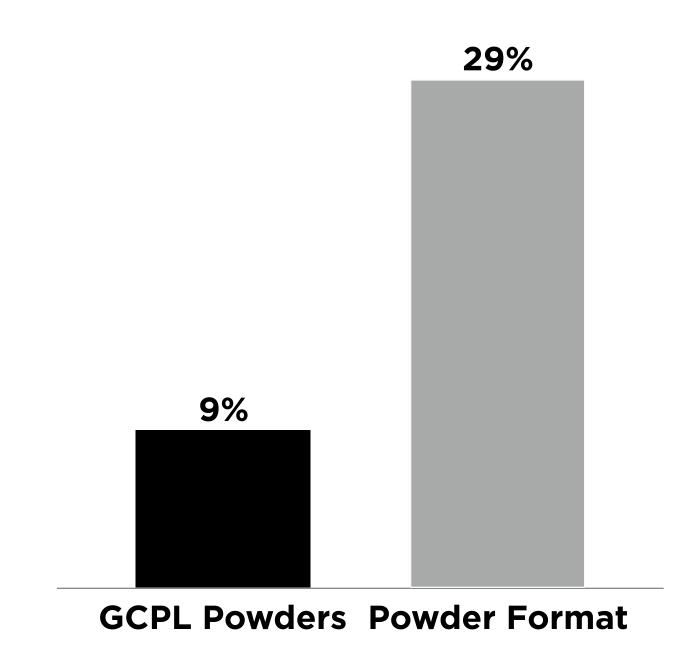
Drive penetration in Hair Colours

Drive penetration of crème format

Customer recruitment and penetration through powders



Godrej Expert Rich Crème penetration (Urban)



Powder Penetration (Rural)

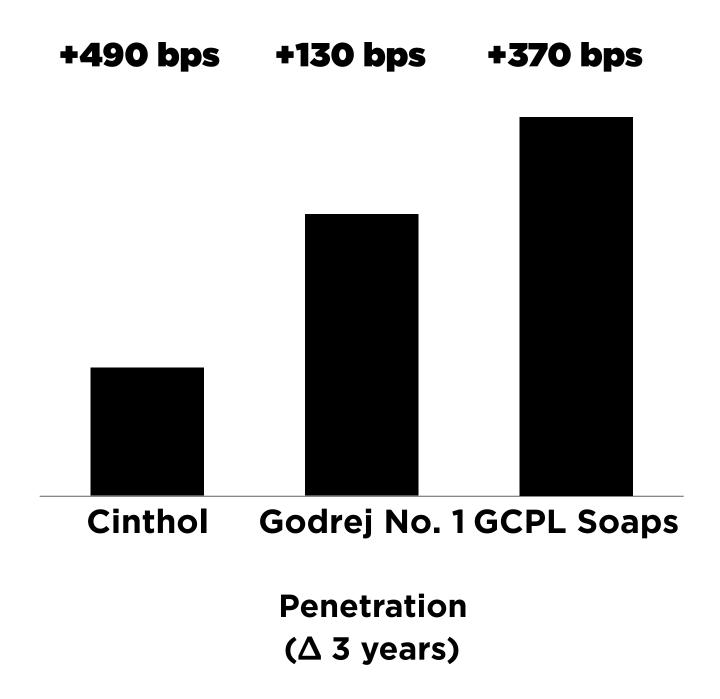
Mass market innovation to drive recruitment and penetration in Hair Colours

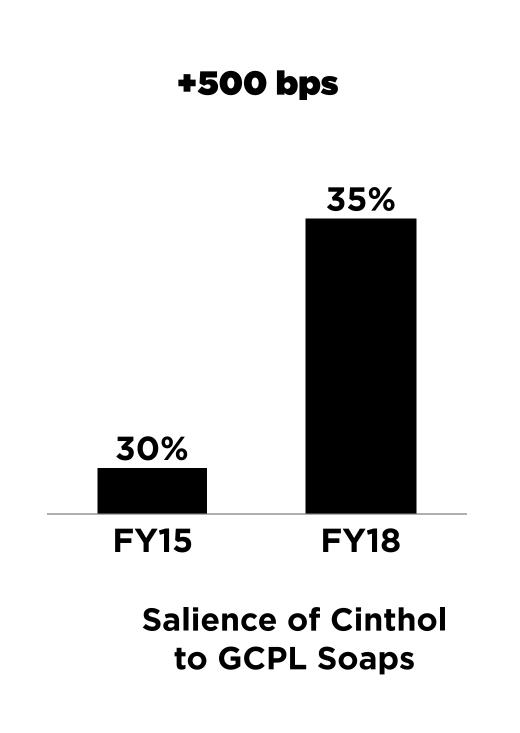
Continue strong momentum and premiumise Soaps

Drive penetration for Cinthol and Godrej No. 1

Strengthen value added portfolio of Cinthol

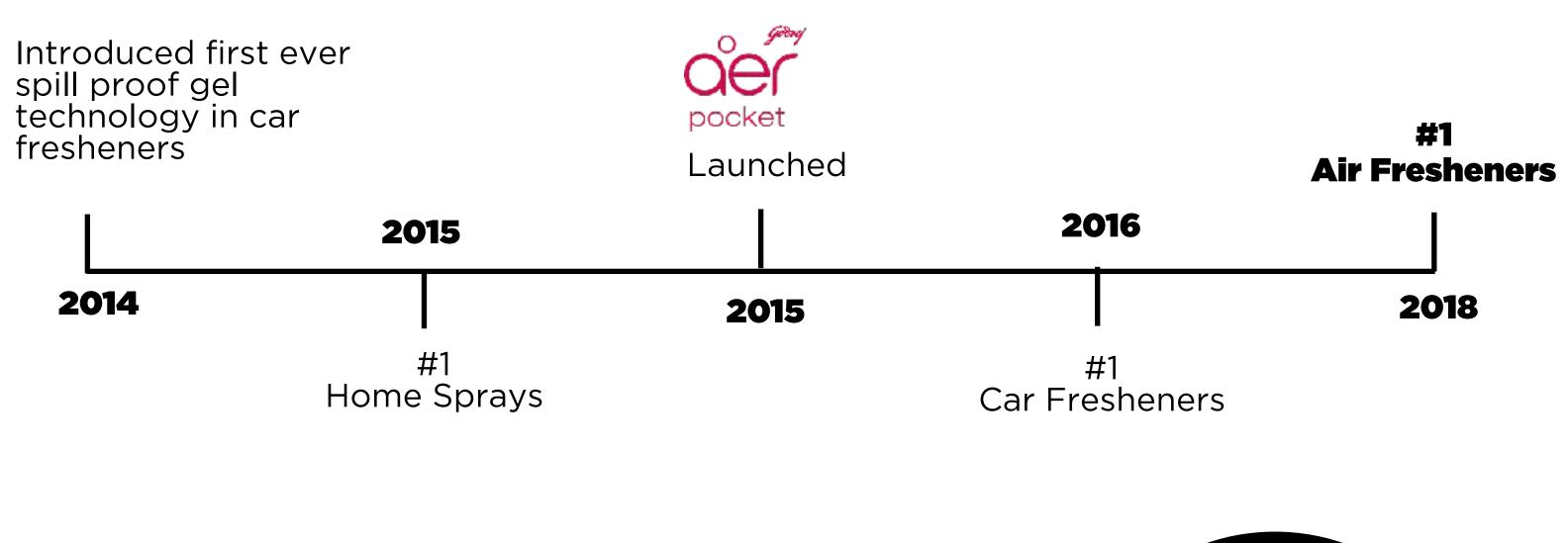
Expand to new geographies

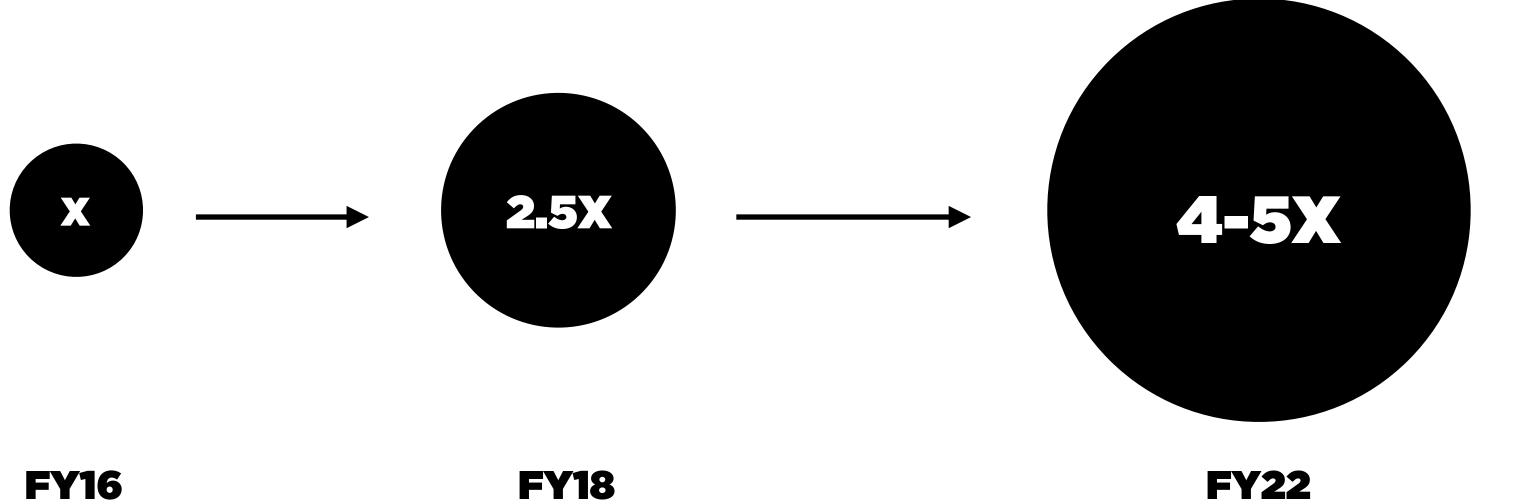




Select new
 markets in East
 and South India

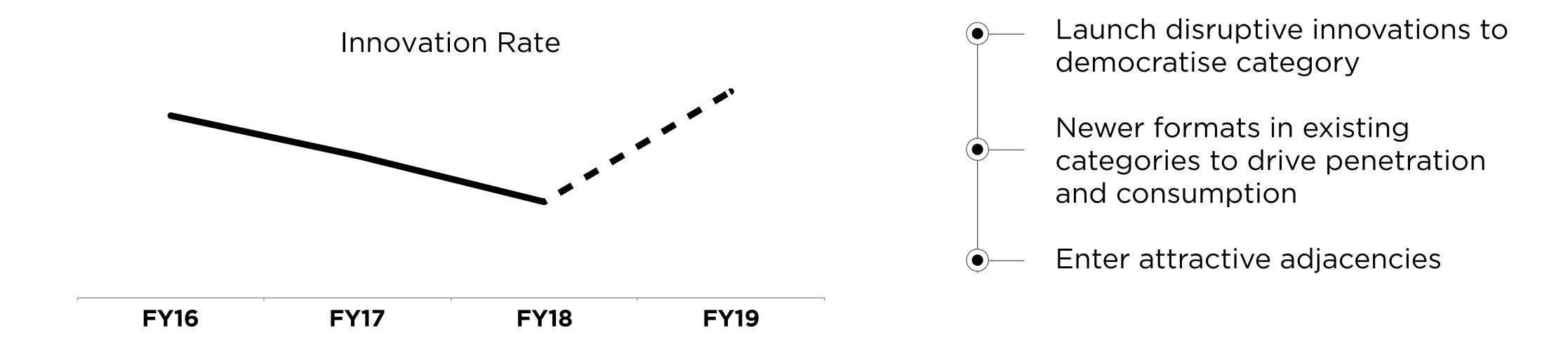
Significantly scale up Air Care







Highest ever number of new launches planned in FY19; targeting 1/4 growth from it



Sub-optimal market conditions delayed new product launches in FY17 and FY18

#3 CONTINUE
TO DRIVE
PROFITABLE
GROWTH



Sustain historic high EBITDA margins

Revenue Growth Management Trade
Promotion
Management

Media spends optimisation

Cost saving programmes



Build on Go-To-Market approach



Middle India - micro planning to tap the huge opportunity

SPECIFIC BRANDS AND FORMATS FOR EACH STATE

HIGH IMPACT TARGETED BRAND INVESTMENTS

FOCUSED INVESTMENTS IN SALES INFRASTRUCTURE



Continue to scale up 'One Rural'

District level mapping of share and potential

Focus on districts with low share

Increase direct village coverage Higher number of direct sales touch-points

Double sales from e-commerce

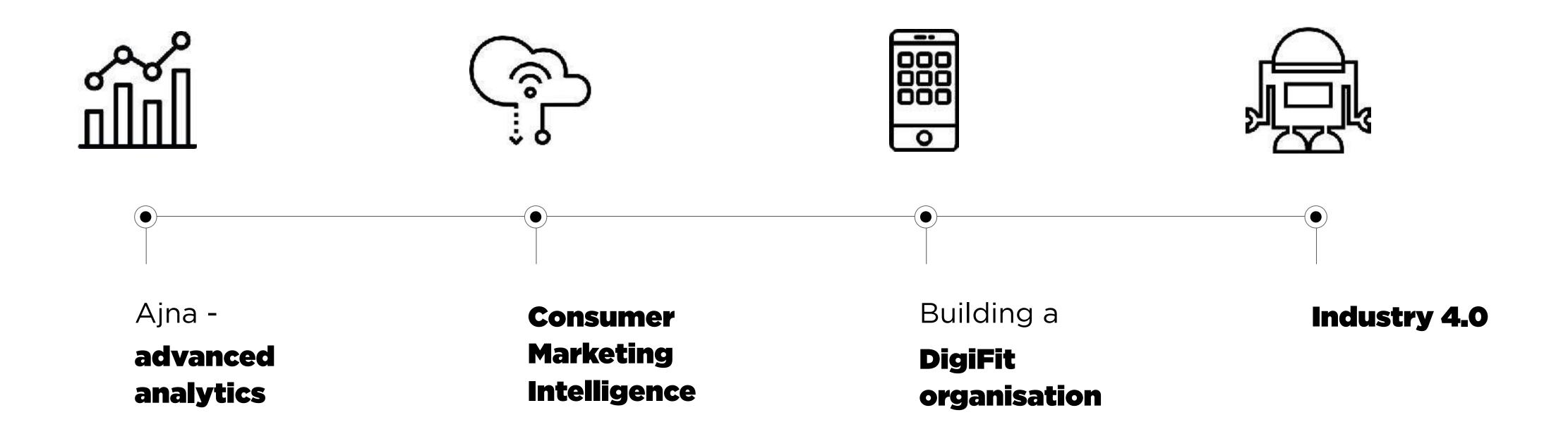


Scale up
right-to-win
brands

Explore
opportunities
in white spaces
through pilots

Reinvent NPD cycle with fail fast model





OUR PRIORITIES FOR FY19

DRIVE SUPERIOR GROWTH IN CORE

ACCELERATE INNOVATION LED GROWTH

CONTINUE TO DRIVE PROFITABLE GROWTH ENHANCE GO-TO-MARKET PLATFORM

CONTINUE TO INVEST IN FUTURE NOW CAPABILITIES

THANK YOU

Disclaimer

Some of the statements in this communication may be forward looking statements within the meaning of applicable laws and regulations. Actual results might differ substantially from those expressed or implied. Important developments that could affect the Company's operations include changes in the industry structure, significant changes in political and economic environment in India and overseas, tax laws, import duties, litigation and labour relations.