

Ref:: SD:75/76/11/12::2024-25 08.05.2024

The Vice President
BSE Ltd.
BSE Ltd.
Listing Department
Phiroze Jeejeebhoy Towers
Dalal Street
EXCHANGE PLAZA
MUMBAI - 400 001
Bandra-Kurla Complex, Bandra [E]
MUMBAI - 400 051
Scrip Code: 532483
Scrip Code: CANBK

Sub: Outcome of Board Meeting - Audited Financial Results (Standalone & Consolidated) for the Fourth Quarter / Financial Year ended 31.03.2024 and Recommendation of Dividend.

#### Ref: 1. Regulation 33, 52 and other applicable provisions of SEBI (LODR) Regulations, 2015

2. Prior Intimation SD:53/54/11/12::2024-25 dated 25.04.2024

This is to inform that the Board of Directors of the Bank at its meeting held today 08.05.2024 (Wednesday) inter alia has considered and approved the following:

- 1. Audited Financial Results (Standalone and Consolidated) for the Fourth Quarter / Year ended 31.03.2024.
- 2. Recommended Dividend of Rs.16.10/- per equity share (i.e., 161%) of face value of Rs.10/- each to the shareholders for the year 2023-24, subject to the approval of Shareholders at the ensuing Annual General Meeting of the Bank.

A copy of the Audited Financial Results (Standalone & Consolidated) is enclosed along with the Report of the Auditors.

Further, we are enclosing the following:

- Declaration on Audit Report with unmodified opinion [Reg. 33(3) of SEBI LODR Regulations]
- NIL Statement of Deviation/variation in utilization of proceeds of issue of equity shares and Non-Convertible Debt Securities for the Quarter ended 31.03.2024.
- Disclosure of Related Party Transactions on consolidated basis, for the Half-Year ended 31.03.2024 [Regulation 23(9) of the SEBI (LODR) Regulations, 2015].
- Security Cover Certificate as on 31.03.2024. [Regulation 54 and 56 of the SEBI (LODR) Regulations, 2015]
- Statement of Cash Flow for the year ended 31.03.2024 [Regulation 33(3) of the SEBI (LODR) Regulations, 2015]

The meeting of the Board of Directors commenced at 10.30 a.m. and concluded at 1.30 p.m. The Financial Results are also available in the Bank's website (<a href="www.canarabank.com">www.canarabank.com</a>). This is for your information and records.

Yours faithfully,

### SANTOSH KUMAR BARIK COMPANY SECRETARY

**Public** 

+91 80 22248831

+91 80 22100250



## STANDALONE FINANCIAL RESULTS FOR THE QUARTER AND YEAR ENDED 31ST MARCH 2024

			LABTED ENDER		YEAR E	(₹.in Crore)
SI.			(REVIEWED)	(AUDITED)	(AUDITED)	(AUDITED)
lo.	PARTICULARS	(AUDITED) 31-03-2024	31-12-2023	31-03-2023	31-03-2024	31-03-2023
4		28,807.35	28,038.83	23,909.80	1,08,687.93	84,424.78
1	INTEREST EARNED (a)+(b)+(c)+(d)	20,863.69	19,893.56	17,537.70	78,188.44	61,356.58
	(a) Interest/discount on advances/bills		5,775.05	5,263.55	22,672.52	19,532.08
	(b) Income on Investments	5,901.92	5,775.05	3,203.33		
	(c) Interest on balances with Reserve Bank of India & Other Inter-Bank Funds	1,012.03	968.04	981.28	4,246.08	2,950.20
	(d) Others	1,029.71	1,402.18	127.27	3,580.89	585.92
2	Other Income	5,217.83	4,295.10	4,775.17	18,966.44	18,762.20
3	TOTAL INCOME (1+2)	34,025.18	32,333.93	28,684.97	1,27,654.37	1,03,186.98
4	Interest Expended	19,227.15	18,621.73	15,293.01	72,121.99	52,989.49
5	Operating Expenses (i)+(ii)	7,410.57	6,906.67	6,139.72	26,119.79	22,481.48
-	(i) Employees Cost	4,458.41	4,533.33	3,726.45	16,434.18	13,743.83
	(ii) Other Operating Expenses ( All items exceeding 10% of the total expenditure excluding interest expenditure may be shown separately)	2,952.16	2,373.34	2,413.27	9,685.61	8,737.65
6	TOTAL EXPENSES ((4+5) excluding Provisions & Contingencies)	26637.72	25,528.40	21,432.73	98,241.78	75,470.97
7	Operating Profit before Provisions and Contingencies (3-6)	7,387.46	6,805.53	7,252.24	29,412.59	27,716.01
8	Provisions (Other than Tax) and Contingencies	2,481.82	1,898.91	3,094.95	9,707.61	13,543.01
-	of which provisions for Non-performing assets	2,279.89	2,106.89	2,399.24	9,005.22	9,737.55
9	Exceptional items	-	_	-	-	-
10	Profit (+) / Loss (-) from Ordinary Activities before tax	4,905.64	4,906.62	4,157.29	19,704.98	14,173.00
11	(7-8-9) Tax expense	1,148.41	1,250.50	982.55	5,150.65	3,569.24
12	Net Profit (+) / Loss (-) from Ordinary Activities after tax (10-11)	3757.23	3,656.12	3,174.74	14,554.33	10,603.7
13	Extraordinary items (net of tax expense)	-	7.54			[ (LETT)
14	Net Profit (+) / Loss (-) for the period (12-13)	3757.23	3,656.12	3,174.74	14,554.33	10,603.7
15	Paid up Equity Share Capital (Face Value of each		1,814.13	1,814.13	1,814.13	1,814.1
	share-Rs.10/-)	1,814.13	1,014.13	1,014.13		
16	Reserves excluding Revaluation Reserves				76,036.15	64,318.0
17	Analytical Ratios			华州 哲学于1		
	(i) Percentage of shares held by Government of India	62.93%	62.93%		62.93%	62.93
	(ii) Capital Adequacy Ratio - Basel III	16.28%	15.78%			16.68
	(a) Common Equity Tier I Ratio	11.58%	11.28%	11.59%	11.58%	11.59
	(b) Additional Tier 1 Ratio	2.37%			2.37%	2.19
_	(iii) Earnings per Share (EPS)					
	a) Basic and diluted EPS before Extraordinary items (net of tax expense) for the period, for the year to date and for the previous year (Quarter numbers are not anualised)	20.71	20.15	17.50	80.23	58.4
	b) Basic and diluted EPS after Extraordinary items (net of tax expense) for the period, for the year to date and for the previous year (Quarter numbers are not anualised)	20.71	20.15	17.50	80.23	58.4
	(iv) NPA Ratios				Carlotte Carlotte Carlotte	10.150
	(a) Amount of Gross Non Performing Assets	40,604.57		46,159.51	40,604.57	46,159.5
_	(b) Amount of Net Non Performing Assets	11,822.83				14,349.3
	(c) Percentage of Gross Non Performing Assets	4.23%				5.35
-	(d) Percentage of Net Non Performing Assets	1.27%	1.32%	1.73%		1.73
	(v) Return on Assets (Annualised)	1.03%				0.81
	(vi) Debt Equity Ratio	0.57		0.51		0.
	(vii) Total Debts to Total Assets Ratio	3.86%			3.86%	4.32
	(viii) Capital Redemption Reservel Debenture Redemption Reserve			NOT APPLICA		
_	(ix) Outstanding Redeemable Preference Shares			NOT APPLIC	ABLE	<b>建筑市场等中国</b>
		21.71%	21.05%	Name and Address of the Owner, where the Parket of the Owner, where the Owner, which is the Owner, where the Owner, which is the Owner	dlam 4,23.04%	Val26.86
	(x) Operating Margin (%)	11.04%		1.2V		1 11
	(xi) Net Profit Margin (%)	71,828.80				80 195.3
	(xii) Net Worth					



STANDALONE SEGMENT REPORTING FOR THE QUARTER AND YEAR ENDED 31ST MARCH 2024

(₹. in crore)

				Т	YEAR E	UDED.
		QU	ARTER ENDED			
USIN	ESS SEGMENTS	(AUDITED)	(REVIEWED)	(AUDITED)	(AUDITED)	(AUDITED)
		31-03-2024	31-12-2023	31-03-2023	31-03-2024	31-03-2023
(1)	Segment Revenue				04.000.54	24 072 70
а	Treasury Operations	6,791.53	6,100.38	5,123.54	24,628.54	21,972.70 48,303.28
b	Retail Banking Operations	16,165.11	15,650.69	13,691.04	60,866.82	0.15
	i) Digital Banking	0.63	0.44 15,650.25	0.11 13,690.93	60,885.27	48,303.13
	ii) Other Retail Banking	16,164.48 11,068.54	10,582.86	9,870.39	42,159.01	32,911.00
С	Wholesale Banking Operations	11,000.04	10,302.00	-	-	
d	Life Insurance Operation					
е	Other Banking Operation					-
f	Unallocated	04.005.40	32,333.93	28,684.97	1,27,654.37	1.03,186.9
	Total	34,025.18	32,333.93	20,004.37	1,27,004.07	-
	Less: Inter Segment Revenue		32,333.93	28,684.97	1,27,654.37	1,03,186.9
	Income from operations	34,025.18	32,333.33	20,004.57	1,27,004.07	1,00,10011
(2)	Segment Results	1 010 00	4 040 76	863.58	4,659.01	4,632.9
а	Treasury Operations	1,310.23	1,210.76	3,407.21	16,454.35	11,558.0
b	Retail Banking Operations	4,450.96	3,994.77			(2.6
	i) Digital Banking	(1.02)	(1.10)	(1.26)	(4.31)	11,560.7
	ii) Other Retail Banking	4,451.98	3,995.87	3,408.47	16,458.66	
С	Wholesale Banking Operations	(855.55)	(298.91)	(113.50)	(1408.38)	(2017.9
d	Life Insurance Operation	-	•			
е	Other Banking Operations	-			19,704.98	14,173.0
	Total	4,905.64	4,906.62	4,157.29	19,704.96	14,173.0
	Unallocated Income/Expenses (including	- 1	-	-	-	-
	Provisions and contingencies)		1,000,00	4,157.29	19,704.98	14,173.
	Total Profit Before tax	4,905.64	4,906.62	982.55	5,150.65	3,569.
	Income tax	1148.41	1,250.50	100000000000000000000000000000000000000	14,554.33	10,603.
	Net Profit/(Loss)	3,757.23	3,656.12	3,174.74	14,554.33	10,003.
(3)	Segment Assets				4 00 077 75	3,70,108.
а	Treasury Operations	4,08,277.75	403736.62	3,70,108.00	4,08,277.75	
b	Retail Banking Operations	5,28,695.36	5,04,920.02	4,41,612.80	5,28,695.36	4,41,612.
	i) Digital Banking	23.43	13.57	3.44	23.43	3.
	ii) Other Retail Banking	5,28,671.93	5,04,906.45	4,41,609.36	5,28,671.93	4,41,609.
С	Wholesale Banking Operations	5,20,333.99	5,22,878.95	4,81,284.78	5,20,333.99	4,81,284.
d	Life Insurance Operation	•	-		2:	
e	Other Banking Operations	-	(*)			
f	Unallocated	34,233.62	37,549.91	52,726.67	34,233.62	52,726.
÷	Total Assets	14,91,540.72	14,69,085.50	13,45,732.25	14,91,540.72	13,45,732.
(4)	Segment Liabilities					
a	Treasury Operations	3,79,860.28	3,69,124.40	3,40,422.87	3,79,860.28	3,40,422.
b	Retail Banking Operations	4,76,773.55	4,62,114.07	4,15,293.01	4,76,773.55	4,15,293.
<b>D</b>	i) Digital Banking	17.89	13.89		17.89	6
_	ii) Other Retail Banking	4,76,755.66	4,62,100.18		4,76,755.66	4,15,286
_	Wholesale Banking Operations	5,15,776.21	5,22,784.71	4,79,259.30	5,15,776.21	4,79,259
c		0,10,110.21	-			
d	Life Insurance Operation	-				
е	Other Banking Operations	32,176.08	30,682.50	37,149.88	32,176.08	37,149
f	Unallocated	14,04,586.12	13,84,705.68			
	Total Liabilities	14,04,560.12	13,04,703.00	12,72,120,00	11,01,000.112	,
(5)	Capital Employed	00 447 47	34,612.22	29,685.13	28,417.47	29,685
а	Treasury Operations	28,417.47	42,805.95			
b	Retail Banking Operations	51,921.81				
	i) Digital Banking	5.54	(0.32		,	
	ii) Other Retail Banking	51,916.27	42,806.27			
С	Wholesale Banking Operations	4,557.78	94.24		4,557.76	2023
d	Life Insurance Operation		-	-0		_
е	Other Banking Operations	•		45 570 70	2.057.54	15,576
f	Unallocated	2,057.54	6,867.41			
	Total Capital Employed	86,954.60	84,379.82	73,607.19	86,954.60	73,007
					VEAD	ENDED
			QUARTER END			ENDED
	GEOGRAPHICAL SEGMENTS	(AUDITED)	(REVIEWED) 31-12-2023	(AUDITED) 31-03-2023	(AUDITED) 31-03-2024	31-03-202
141	Bevenue	31-03-2024	31-12-2023	31-33-2023	0,00-2024	1.0020
(1)		32,344.65	30,751.37	7 27,252.17	1,21,217.24	99,353
a	Domestic	1,680.53				
b	International					
	Total	34,025.18	32,333.9	20,004.9	1,27,004.01	1,00,100
(2)		10 70 171 11	12 52 040 1	6 12 20 625 5	3 13,79,471.64	12,28,635
а	Domestic	13,79,471.64				
b	International	1,12,069.08				CONTRACTOR CONTRACTOR
	Total	14,91,540.72	14,69,085.5	0 13,45,732.2	14,91,540.7	13,45,732

Notes on Segment Reporting:
As per RBI guidelines and in compliance with the applicable Accounting Standards, the Bank has classified "Treasury Operations",
As per RBI guidelines and in compliance with the applicable Accounting Standards, the Bank has classified "Treasury Operations" as "Retail Banking Operations", "Wholesale Banking Operations", "Life Insurance Operations" and "Other Banking Operations" as secondary/geographic segments for the purpose of compliance with AS-17 on Segment Reporting Issued by ICAI.

\*As per RBI Circular DOR.AUT.REC.12/22.01.001/2022-23 dated April 7, 2022 on establishment of Digital Banking Units (DBUs), the RBI has prescribed reporting of Digital Banking Segment as a sub-segment of Retail Banking Segment under Accounting Standard -17 "Segment Accounting". During the year ended March 31, 2023, the Bank has commenced operations at six DBUs and the segment information disclosed above is related to the said DBUs.

- Segment revenue represents revenue from external customers.
- Segment revenue represents evenue from the segment has been allocated proportionate to the assets of the segment.

  Figures of the previous period have been regrouped/reclassified wherever considered necessary to conform to current perior classification.















### CONSOLIDATED FINANCIAL RESULTS FOR THE QUARTER AND YEAR ENDED 31ST MARCH 2024

	CONSOLIDATED FINANCIAL RESULTS I		RTER ENDED		(₹. in Crore) YEAR ENDED		
SI.		(AUDITED)	(REVIEWED)	(AUDITED)	(AUDITED)	(AUDITED)	
No.	PARTICULARS	31-03-2024	31-12-2023	31-03-2023	31-03-2024	31-03-2023	
1	INTEREST EARNER (a)+(b)+(c)+(d)	29,286.12	28,492.24	24,304.22	1,10,518.76	85,884.72	
	INTEREST EARNED (a)+(b)+(c)+(d)	20,877.10	19,888.78	17,565.04	78,205.67	61,371.79	
	(a) Interest/discount on advances/bills	6,383.35	6,232.77	5,661.50	24,517.19	21,003.66	
	(b) Income on Investments (c) Interest on balances with Reserve Bank of India &	1,032.28	943.97	983.99	4,249.46	2,961.62	
	Other Inter-Bank Funds	993.39	1,426.72	93.69	3,546.44	547.65	
_	(d) Others	8,098.02	7,137.94	7,469.82	28,646.18	25,325.04	
2	Other Income	37,384.14	35,630.18	31,774.04	1,39,164.94	1,11,209.76	
3	TOTAL INCOME (1+2)	19.226.09	18,620.26	15,291.84	72,117.59	52,990.06	
4	Interest Expended	10,714.31	10,102.30	9,155.86	37,336.86	30,245.42	
5	Operating Expenses (i)+(ii)			3,841.10	17,112.27	14,292.75	
	(i) Employees Cost	4,649.75	4,695.54	3,041.10	17,112.27	14,202.70	
	(ii) Other Operating Expenses (All items exceeding 10% of the total expenditure excluding interest expenditure may be shown separately)	6,064.56	5,406.76	5,314.76	20,224.59	15,952.67	
6	TOTAL EXPENSES ((4+5) excluding Provisions & Contingencies)	29,940.40	28,722.56	24,447.70	1,09,454.45	83,235.48	
7	Operating Profit before Provisions and Contingencies (3-6)	7,443.74	6,907.62	7,326.34	29,710.49	27,974.28	
8	Provisions (Other than Tax) and Contingencies	2,483.68	1,899.03	3,097.61	9,710.93	13,547.62	
	of which provisions for Non-performing assets	2,282.11	2,106.89	2,402.07	9,007.35	9,739.16	
9	Exceptional items		-	-	-		
10	Profit (+) / Loss (-) from Ordinary Activities before tax (7-8-9)	4,960.06	5,008.59	4,228.73	19,999.56	14,426.66	
11	Tax expense	1,166.85	1,270.33	995.89	5,217.20	3,618.86	
12	Net Profit (+) / Loss (-) from Ordinary Activities after tax (10-11)	3,793.21	3,738.26	3,232.84	14,782.36	10,807.80	
13	Extraordinary items (net of tax expense)	-	12		-		
14	Net Profit (+) / Loss (-) for the period (12-13)	3,793.21	3,738.26	3,232.84	14,782.36	10,807.80	
15	Add: Share of Earnings in Associates	197.49	88.29	130.81	618.56	536.79	
16	Less: Minority Interest	38.94	36.34	27.14	122.35	89.84	
17	Net Profit (+) / Loss(-) after Minority Interest (14+15-16)	3,951.76	3,790.21	3,336.51	15,278.57	11,254.75	
18	Paid up Equity Share Capital (Face Value of each share-Rs.10/-)	1,814.13	1,814.13	1,814.13	1,814.13	1,814.13	
19	Reserves excluding Revaluation Reserves				81,200.60	68,750.39	
20	Analytical Ratios						
	(i) Percentage of shares held by Government of India	62.93%	62.93%		62.93%	62.93%	
	(ii) Capital Adequacy Ratio - Basel III	16.33%	15.83%		16.33%	16.73%	
	(a) Common Equity Tier I Ratio	11.65%	11.33%	11.65%	11.65%	11.65%	
	(b) Additional Tier 1 Ratio	2.36%	2.10%	2.19%	2.36%	2.19%	
_	(iii) Earnings per Share (EPS)						
	a) Basic and diluted EPS before Extraordinary items (net of tax expense) for the period, for the year to date and for the previous year (Quarter numbers are not anualised)	21.78	20.89	18.39	84.22	62.04	
	b) Basic and diluted EPS after Extraordinary items (net of tax expense) for the period, for the year to date and for the previous year (Quarter numbers are not anualised)	21.78	20.89	18.39	84.22	62.04	
	(iv) NPA Ratios					10 - 10 -	
	(a) Amount of Gross Non Performing Assets	40,657.18	41,776.52			46,213.5	
	(b) Amount of Net Non Performing Assets	11,831.26	12,183.43			14,356.10	
	(c) Percentage of Gross Non Performing Assets	4.23%				5.35%	
	(d) Percentage of Net Non Performing Assets	1.27%				1.73%	
	(v) Return on Assets (Annualised)	1.05%	1.01%	1.02%	1.03%	0.85%	













## केनरा बैंक Canara Bank 🕸

(Head Office : Bengaluru - 2)
CONSOLIDATED SEGMENT REPORTING FOR THE QUARTER AND YEAR ENDED 31ST MARCH 2024

		Q	UARTER ENDED		YEAR EN	
	BUSINESS SEGMENTS	(AUDITED)	(REVIEWED)	(AUDITED)	(AUDITED)	(AUDITED)
		31-03-2024	31-12-2023	31-03-2023	31-03-2024	31-03-2023
(1)	Segment Revenue					04 070 7
а	Treasury Operations	6,791.53	6,100.38	5,123.55	24,628.54	21,972.7
b	Retail Banking Operations	16,421.08	15,605.49	14,232.94	60,870.89	48,055.0
	i) Digital Banking	0.63	0.44	0.11	1.55 60,869.34	0.1 48,054.9
	ii) Other Retail Banking	16,420.45	15,605.05 10,553.50	14,232.83 10,227.23	42,161.81	32,741.8
С	Wholesale Banking Operations	11,246.54	3,370.81	2,190.32	11,503.70	8,440.0
d	Life Insurance Operation	2,924.99	3,370.81	2,190.32	11,303.70	- 0,440.0
е	Other Banking Operation	-			-	-
f	Unallocated	-		24 774 04	1,39,164.94	1,11,209.7
	Total	37,384.14	35,630.18	31,774.04	1,39,104.54	1,11,203.7
	Less: Inter Segment Revenue	-	-	04.774.04	1,39,164.94	1,11,209.7
	Income from operations	37,384.14	35,630.18	31,774.04	1,39,164.94	1,11,209.7
(2)	Segment Results				4 050 00	4.000.0
а	Treasury Operations	1,310.22	1,210.76	863.59	4,659.00	4,632.9
b	Retail Banking Operations	4,492.03	4,058.29	3,426.21	16,652.59	11,649.5
	i) Digital Banking	(1.02)	(1.10)	(1.26)	(4.31)	(2.6
	ii) Other Retail Banking	4,493.05	4,059.39	3,427.47	16,656.90	11,652.1
С	Wholesale Banking Operations	(865.28)	(303.20)	(99.40)	(1425.35)	(1955.6
d	Life Insurance Operation	23.09	42.74	38.33	113.32	99.8
e	Other Banking Operations		1.5		-	
	Total	4,960.06	5,008.59	4,228.73	19,999.56	14,426.
	Unallocated Income/Expenses					
	(including Provisions and	-	9	-	-	-
	contingencies)					
_	Total Profit Before tax	4,960.06	5,008.59	4,228.73	19,999.56	14,426.
	Income tax	1,166.85	1,270.33	995.89	5,217.20	3,618.
	Net Profit/(Loss)	3,793.21	3,738.26	3,232.84	14,782.36	10,807.
	ADD: Share of Earnings in	107.40	88.29	130.81	618,56	536.
	Associates	197.49	88.29	130.61		
	Less: Minority Interest	38.94	36.34	27.14	122.35	89.8
	Consolidated Profit (+) / Loss(-)	0.054.70	0.700.04	2 220 54	15,278.57	11,254
	after Minority Interest	3,951.76	3,790.21	3,336.51	15,276.57	11,204.
(3)	Segment Assets					
a	Treasury Operations	4,08,277.75	4,03,736.62	3,70,108.00	4,08,277.75	3,70,108
b	Retail Banking Operations	5,28,695.36	5,04,920.02	4,41,612.80	5,28,695.36	4,41,612.
	i) Digital Banking	23.43	13.57	3.44	23.43	3
-	ii) Other Retail Banking	5,28,671.93	5,04,906.45	4,41,609.36	5,28,671.93	4,41,609
_	Wholesale Banking Operations	5,20,333.99	5,22,878.95	4,81,284.78	5,20,333.99	4,81,284
C		38,750.83	36,458.98	31,309.95	38,750.83	31,309
d	Life Insurance Operation	30,730.03	50,450.00	- 1,000.00	-	
е	Other Banking Operations	00.050.74	41,956.61	56,714.03	38,959.71	56,714
f	Unallocated	38,959.71			15,35,017.64	13,81,029
	Total Assets	15,35,017.64	15,09,951.18	13,81,029.56	15,55,017.04	13,01,023
(4)	Segment Liabilities				0.70.000.00	0.40.400
а	Treasury Operations	3,79,860.28	3,69,124.40	3,40,422.87	3,79,860.28	3,40,422
b	Retail Banking Operations	4,76,773.55	4,62,114.07	4,15,293.01	4,76,773.55	4,15,293
	i) Digital Banking	17.89	13.89	6.51	17.89	6
	ii) Other Retail Banking	4,76,755.66	4,62,100.18	4,15,286.50	4,76,755.66	4,15,286
С	Wholesale Banking Operations	5,15,776.21	5,22,784.71	4,79,259.30	5,15,776.21	4,79,259
d	Life Insurance Operation	37,331.95	35,057.32	29,956.89	37,331.95	29,956
e	Other Banking Operations	-			J. T. 11	
f	Unallocated	32,141.97	30,620.20	37,139.95	32,141.97	37,139
-	Total Liabilities	14,41,883.96		13,02,072.02	14,41,883.96	13,02,072
150		14,41,000.50	14,10,100.10	, ,	.,,	,,-
(5)	Capital Employed	00 447 47	34,612.22	29.685.13	28,417.47	29,685
a	Treasury Operations	28,417.47		26,319.79	51,921.81	26,319
b	Retail Banking Operations	51,921.81				20,318
	i) Digital Banking	5.54	(0.32)	(3.07)	5.54	
	ii) Other Retail Banking	51,916.27		26,322.86	51,916.27	26,322
С	Wholesale Banking Operations	4,557.78		2,025.48		2,025
d	Life Insurance Operation	1,418.88	1,401.66	1,353.06	1,418.88	1,353
е	Other Banking Operations	-	-	-		10.5-
f	Unallocated	6,817.74		19,574.08		
	Total Capital Employed	93,133.68				
			QUARTER ENDE			ENDED
	GEOGRAPHICAL SEGMENTS	(AUDITED)	(REVIEWED)	(AUDITED)	(AUDITED)	(AUDITED
		31-03-2024	31-12-2023	31-03-2023	31-03-2024	31-03-202
(1)	Revenue					
a	Domestic	35,695.38	34,040.05	30,332.09		
b	International	1,688.76	1,590.13	1,441.95	6,468.09	
	Total	37,384.14			1,39,164.94	1,11,20
(2)						
_	Domestic	14,22,643.35	13,93,768.98	12,63,546.93	14,22,643.35	12,63,54
a		1,12,374.29				
b	International					

As per RBI guidelines and in compliance with the applicable Accounting Standards, the Bank has classified "Treasury Operations", "Retail Banking Operations", "Wholesale Banking Operations", "Life Insurance Operations" and "Other Banking Operations" as primary business segments and "Domestic" and "International" as secondary/geographic segments for the purpose of compliance with AS-17 on Segment Reporting issued by ICAI.

As per RBI Circular DOR.AUT.REC.12/22.01.001/2022-23 dated April 7, 2022 on establishment of Digital Banking Units (DBUs), the RBI has prescribed reporting of Digital Banking Segment as a sub-segment of Retail Banking Segment under Accounting Standard -17 "Segment Accounting". During the year ended March 31, 2023, the Bank has commenced operations at six DBUs and the segment information disclosed above is related to the said DBUs.

2 Segment revenue represents revenue from external customers.

3 Capital employed for each segment, has been allocated proportionate to the assets of the segment.

4 Figures of the previous period have been regrouped/reclassified wherever considered necessary to contour to current period classification.



Vg

(FRN

0046105)





STATEMENT OF ASSETS AND LIABILITIES					
· · · · · · · · · · · · · · · · · · ·				(₹. in crore)	
PARTICULARS	Stand	alone	Conso	lidated	
	As on	As on	As on	As on	
	31.03.2024	31.03.2023	31.03.2024	31.03.2023	
	(AUDITED)	(AUDITED)	(AUDITED)	(AUDITED)	
CAPITAL AND LIABILITIES					
CAPITAL	1814.13	1814.13	1814.13	1814.13	
RESERVES AND SURPLUS	85140.46	71793.05	90319.10	76239.62	
MINORITY INTEREST		-	1000.43	903.79	
DEPOSITS	1312366.61	1179218.61	1312242.47	1179086.48	
BORROWINGS	57592.28	58089.79	57537.56	58073.17	
OTHER LIABILITIES AND PROVISIONS	34627.24	34816.67	72103.95	64912.37	
TOTAL	1491540.72	1345732.25	1535017.64	1381029.56	
ASSETS		La	-		
CASH & BALANCES WITH RESERVE BANK OF INDIA	71068.18	54988.45	71134.88	55045.29	
BALANCES WITH BANKS AND MONEY AT CALL AND SHORT NOTICE	79691.54	86434.75	80029.81	86657.53	
INVESTMENTS	357454.42	319038.45	399207.00	352892.65	
ADVANCES	931612.83	830672.55	931786.58	830929.18	
FIXED ASSETS	12228.17	10230.67	12330.96	10333.96	
OTHER ASSETS	39485.58	44367.38	40528.41	45170.95	
TOTAL	1491540.72	1345732.25	1535017.64	1381029.56	















# Notes forming part of Standalone and Consolidated Financial Results for the quarter and year ended 31.03.2024.

- 1. The above financial results have been reviewed by the Audit Committee of the Board and approved by the Board of Directors in their respective meetings held on 08.05.2024. The results have been audited by the Statutory Central Auditors of the Bank and in compliance with the guidelines issued by the Reserve Bank of India and as per the requirements of SEBI (Listing Obligations and Disclosure Requirements) Regulations, 2015 as amended.
- 2. The above financial results for the quarter and year ended 31.03.2024 have been arrived at after considering Provision for Standard Assets (including Covid-19 related Provisions), Non-performing Assets, Restructured Assets, Stressed Sector Accounts, Unhedged Foreign Currency Exposure, Income tax, Deferred tax, Depreciation on Investments and Fixed Assets, Employee Benefits, Other necessary Provisions and Contingencies as per RBI's specific directions, judicial pronouncements and applicable Accounting Standards issued by the Institute of Chartered Accountants of India.

The Bank has applied its significant accounting policies in the preparation of these financial results that are consistent with those followed in the previous annual financial statements for the year ended on 31.03.2023.

- 3. The consolidated financial results are prepared in accordance with Accounting Standard 21 on "Accounting for Consolidated Financial Statements", Accounting Standard 23 on "Accounting for Investment in Associates", using equity method for associates and proportionate method for subsidiaries and Accounting Standard 27 on "Financial Reporting of Interest in Joint Ventures" issued by the Institute of Chartered Accountants of India and guidelines issued by the RBI.
- 4. In accordance with SEBI regulations, for the purpose of consolidated financial results for quarter and year ended 31.03.2024, minimum eighty percent (80%) of each of consolidated revenue, assets and profits have been subjected to audit.
- 5. The Consolidated Financial Statement (CFS) of the Group comprises the results of the following 8 (Eight) Subsidiaries, 5 (Five) Associates including 4 (Four) Regional Rural Bank (RRBs).

SI No	Name of Company	Type of Incorporation	Country of Incorporation	Percentage of Ownership Interest
1	Canbank Venture Capital Fund Ltd	Subsidiary	India	100%















SI No	Name of Company	Type of Incorporation	Country of Incorporation	Percentage of Ownership Interest
2	Canbank Financial Services Ltd	Subsidiary	India	100%
3	Canara Bank Securities Ltd	Subsidiary	India	100%
4	Canbank Factors Ltd	Subsidiary	India	70%
5	Canbank Computer Services Ltd	Subsidiary	India	69.14%
6	Canara Robeco Asset Management Company Ltd	Subsidiary	India	51%
7	Canara HSBC Life Insurance Company Ltd	Subsidiary	India	51%
8	Canara Bank (Tanzania) Ltd	Subsidiary	Tanzania	100%
9	Canfin Homes Ltd	Associate	India	29.99%
10	Karnataka Gramin Bank	Associate	India	35%
11	Kerala Gramin Bank	Associate	India	35%
12	Andhra Pragati Grameena Bank	Associate	India	35%
13	Karnataka Vikas Grameena Bank	Associate	India	35%

Higher Education Financing Agency (HEFA) is a joint venture of MHRD, Government of India (90.91%) and Canara Bank (9.09%) for financing towards creation of capital assets in premier educational institutions in India. HEFA is registered under Section 8 (Not-for-profit) under the Companies Act 2013 as a Union Govt company and as Non–deposit taking NBFC with RBI.

Since there is no right over the profits of Section 8 Company and considering the long term restrictions over transfer of funds by HEFA, the financials of the HEFA has not been considered in Consolidated Financial Statements of the Bank.

6. In accordance with RBI circular no. DBR.No.BP. BC.18/21.04.048/2018-19 dated 01.01.2019,DOR.No.BP.BC.34/21.4.048/2019-20 dated 11.02.2020 and DOR.No. BP.BC/4/ 21.04.048/ 2020-21 dated 06.08.2020, on "Relief for MSME borrowers either exempted or registered under Goods and Service Tax (GST)", the details of MSME Restructured Accounts as on 31.03.2024 is as under:

Number of Accounts Restructured	Amount as on 31.03.2024 (₹. in crore)
21405	1251.78













- 7. As per RBI Letters No DBR.No.BP.15199/21.04.048/2016-17 and DBR. No.BP.BC. 1941/21.04.048/2017-18 dated June 23,2017 and August 28, 2017 respectively, for the accounts covered under the provisions of Insolvency and Bankruptcy Code (IBC), the Bank is holding total provision of ₹ 5779.74 crore (100% of total outstanding of ₹ 5779.74 crore) as on 31.03.2024.
- 8. Based on the available financial statements and the declaration from borrowers, the Bank has estimated the liability towards Unhedged Foreign Currency Exposure to their constituents in terms of RBI Circular DOR.MRG.REC.76/00-00-007/2022-23 dated 11.10.2022 and holds a provision of ₹6.60 Crore as on 31.03.2024.
- 9. In terms of RBI circular no. DOR.AUT.REC.12|22.01.001 /2022-23 dated April 7, 2022 on establishment of Digital Banking Units (DBUs) and reporting of Digital Banking Segment as a sub-segment of Retail Banking Segment under Accounting Standard 17 "Segment Reporting", Bank has reported Digital Banking Segment as a sub-segment of Retail Banking Segment.
- 10. Details of Priority Sector Lending Certificate (PSLC) purchased and sold are as under:

Particulars	<b>Units</b> (in numbers)	Commission Paid/Earne (₹ in crore)	
PSLC-Purchased			
During Q4	<b>9</b>	-	
Cumulative FY 2023-24	-	-	
PSLC-Sold			
During Q4	2800	4.76	
Cumulative FY 2023-24	322800	1557.31	

- 11. Provision Coverage Ratio of the Bank as on 31.03.2024 is 89.10% on standalone basis.
- 12. In accordance with the RBI guidelines, the Banks are required to make consolidated Pillar 3 disclosures including Leverage Ratio, Liquidity Coverage Ratio and Net Stable Funding Ratio (NSFR) under the Basel III framework. These disclosures will be made available at the following link at our Bank's website"www.canarabank.com".

"https://canarabank.com/User\_page.aspx?menulevel=5&menuid=5&CatID=7".

These disclosures have not been subjected to audit by the auditors.

13. Details of loans transferred /acquired during the year ended 31.03.2024 under the RBI Master Direction on transfer of loan exposures dated 24.09.2021 are given below: -











- a) Bank has not transferred/acquired any Loans not in default during the year ended 31.03.2024.
- b) The Bank has not acquired any Stressed Loans (NPAs)/ Special Mentioned Accounts (SMA) during the year ended 31.03.2024.
- c) Details of Stressed Loans (NPAs) transferred during the year ended 31.03.2024

(₹ in Crore)

Particulars	To ARCs	To permitted Transferees	To Other Transferees (Please Specify)
No of Accounts	12		
Aggregate principal outstanding of loans transferred	2850.31		
Weighted average residual tenor of the loans transferred	-	-	-
Net book value of the loans transferred (at the time of transfer)	2850.31		-
Aggregate consideration	915.97		
Additional consideration realized in respect of accounts transferred in earlier years	-		

d) Distribution of the SRs held by the Bank across the various categories of Recovery Ratings assigned to such SRs by the credit rating agencies as on 31.03.2024 is given as under:

Recovery Rating Band	Book Cost (₹. in crore)
RR1	143.08
RR1+	0.01
RR2	45.05
RR3	20.89
RR4	-
RR5	172.42
NR	726.34
Rating Withdrawn	-
Total	1107.79

e) Quantum of excess provision reversed to the P & L account on account of sale of stressed loans: ₹371.67 Cr















14. As per the RBI Circular DBR. No. BP. BC. 45/21.04.048/2018-19 dated 07.06.2019 on prudential framework for Resolution of Stressed Assets, Bank holds an additional provision of ₹832.11 crores in 10 accounts as detailed below.

(₹ in crore)

Amount of loans impacted by RBI Circular (a)	Amount of loans to be classified as NPA (b)	Amount of loans as on 31.03.2024 out of (b) classified as NPA (c)	Provision held as on 31.03.2023 (d)	Additional provision/ (Reversal) made during year ended 31.03.2024 (e)	Provision held as on 31.03.2024 (f)
4352.02	4352.02	4352.02	1413.64	-581.53	832.11

- 15. During the year ended 31.03.2024, Bank has issued Basel III Compliant Additional Tier I Bonds aggregating to ₹3403 Crore through private placement and redeemed of ₹2500 Crore Basel III Compliant Tier II Bonds due to maturity.
- 16. The current tax expenses and deferred tax expenses are determined in accordance with the provisions of the Income Tax Act, 1961 and as per the Accounting Standard 22-"Accounting for Taxes on Income" issued by the Institute of Chartered Accountants of India respectively after taking into account taxes paid at the foreign offices, which are based on the tax laws of respective jurisdictions.
- 17. As per RBI Master Direction No RBI/DOR/2021-22/83 DOR.ACC.REC.No.45/21.04.018/2021-22 dated 30.08.2021 (updated as on 25.10.2023) on financial statements -Presentation and Disclosures, divergence in the asset classification and provisioning, Banks should disclose divergences, if either or both of the following conditions are satisfied:
  - (a) the additional provisioning for NPAs assessed by RBI as part of its supervisory process exceeds five per cent of the reported profit before provisions and contingencies for the reference period, and
  - (b) the additional Gross NPAs identified by RBI as part of its supervisory process exceed five percent of the published incremental Gross NPAs for the reference period.

(Revised from 10 per cent for disclosures required to be made in the financial statements up to the year ended 31.03.2024 to 5 per cent for disclosures required to be made in the financial statements for the year ended 31.03.2024 and onwards)

Divergences are within threshold limits in the Bank as specified above. Hence, no disclosure is required with respect to RBI's annual supervisory process for FY 2022-23.











18. Details of resolution plan implemented under Resolution Framework for Covid 19 related stress as per RBI Circular dated 06.08.2020 (RF 1.0) and 05.05.2021(RF 2.0) as on 31.03.2024 are given below.

	E 40	Of (A),	Of (A)	Of (A)	(₹. in crore) Exposure to
Type of Borrower	Exposure to accounts classified as Standard consequent to implementation of resolution plan – Position as at the end of the previous half-year (A)	aggregate debt that slipped into NPA during the half-year	amount written off during the half- year	amount paid by the borrowers during the half-year	accounts classified as Standard consequent to implementation of resolution plan – Position as at the end of this half-year
Personal Loan	8350.07	285.20	4.82	1103.89	7462.08
Corporate Persons*	2280.90	-	-	63.86	2343.82
MSMEs	3693.13	477.74	3.07	725.67	2675.04
Others	980.03	66.33	0.22	207.74	764.92
Total	15304.13	829.27	8.11	2101.16	13245.86

- \* As defined in Section 3(7) of the Insolvency and Bankruptcy Code 2016.
- 19. There were 3 borrower accounts having an aggregate exposure of ₹14.59 crore, where resolution plans had been implemented under RBI's Resolution Framework 1.0 dated August 6, 2020 and as modified under RBI's Resolution Framework 2.0 dated May 5, 2021.
- 20. Other income includes profit/loss on sale of assets, profit/loss on revaluation of investments (net), earnings from foreign exchange and derivative transactions, recoveries from accounts previously written off, dividend income etc.
- 21. During the year ended 31.03.2024, the Reserve Bank of India has levied / imposed a penalty of ₹ 3.24 Crore & the same was paid to RBI.
- 22. Pursuant to RBI circular RBI/2023-24/90 DOR.STR.REC.58/21.04.048/2023-24 dated 19.12.2023 in respect of Investment in Alternate Investment Fund (AIF), a provision of ₹11.57 Crores has been made during the quarter/year ended 31.03.2024.
















23. As per RBI guidelines, DOR.ACC.REC.No.91/21.04.018/2022-23 dated December 13,2022, the details of the item under Schedule 14 i.e. Other Income exceeding 1% of the total Assets/ Total income is as under:

For year ended 31.03.2024	Item under the Subhead/ Head	₹. in Crore	%
Any Item under the subhead "Miscellaneous Income under the	Write Back in Technical Written Off Accounts	5767.64	4.52%
head "Schedule14- Other Income"	Other Misc Income (mainly PSLC Comm)	3947.33	3.09%
exceeds one percent of the total income.	Service Charges	3055.48	2.39%
total moome.	Commission on Card Services	1578.06	1.24%

24 Number of Investors' complaints received and disposed-off during the quarter ended 31.03.2024.

i)	Pending at the beginning of the quarter	NIL
ii)	Received during the quarter	85
iii)	Resolved during the quarter	85
iv)	Lying unresolved at the end of the quarter	NIL

25. Figures for the corresponding periods have been regrouped/reclassified wherever considered necessary. The figures of the last quarter in each of the financial years are the balancing figures between audited figures in respect of the full financial year and the published year to date figures up to the end of the third quarter of the respective financial year.















26. The Board of Directors has recommended a dividend of ₹16.10 per equity share with face value of ₹10 (20.07% of Net Profit) for the year ended on 31.03.2024 subject to requisite approvals.

SHEIKH MOHD. WASEEM DIVISIONAL MANAGER

DEEPAK KUMAR JENA DIVISIONAL MANAGER

DEEPESH DEVCHAND DEDHIA ASST GENERAL MANAGER

AMIT MITTAL
DEPUTY GENERAL MANAGER

S K MAJUMDAR CHIEF GENERAL MANAGER & GCFO

BHAVENDRA KUMAR EXECUTIVE DIRECTOR HARDEEP SINGH AHLUWALIA EXECUTIVE DIRECTOR ASHOK CHANDRA EXECUTIVE DIRECTOR

DEBASHISH MUKHERJEE EXECUTIVE DIRECTOR

K. SATYANARAYANA RAJU MANAGING DIRECTOR & CHIEF EXECUTIVE OFFICER

> VIJAY SRIRANGAN CHAIRMAN

PARSHANT KUMAR GOYAL DIRECTOR R KESAVAN DIRECTOR NALINI PADMANABHAN DIRECTOR

DIBAKAR PRASAD HARICHANDAN DIRECTOR BIMAL PRASAD SHARMA DIRECTOR



KARUNAKARA SHETTY DIRECTOR

ABHA SINGH YADUVANSHI **DIRECTOR** 

For P A & ASSOCIATES

CHARTERED ACCOUNTANTS

FRN: 313085E

ASSOC

(S S PODDAR) **PARTNER** 

MEMBERSHIP NO: 051113

(FRN

004610S

red Acco

Place: Bengaluru Date: 08.05.2024

For ARUN K AGARWAL & ASSOCIATES **CHARTERED ACCOUNTANTS** 

FRN: 003917N

For SARATH & ASSOCIATES

CHARTERED ACCOUNTANTS

FRN: 005120S

(ARUN KUMAR AGARWAL)FRN : PARTNER (003917

PARTNER (003917N)
MEMBERSHIP NO:082899

(VEGUNTA SAI ROOP KUMAR)

**PARTNER** 

MEMBERSHIP NO:213734

FRN: 0051205

For K VENKATACHALAM AIYER & CO CHARTERED ACCOUNTANTS

FRN: 004610S

GOPALAKRISHNAN)

**PARTNER** 

MEMBERSHIP NO: 018159

For RODI DABIR & CO CHARTERED ACCOUNTANTS

FRN: 108846W

(FRN 108846W

Dabir

(DILIP RODI)

PARTNER

MEMBERSHIP NO:035810



#### HEAD OFFICE, BANGALORE-02

#### STANDALONE CASH FLOW STATEMENT FOR THE YEAR ENDED 31st MARCH 2024

	(Rs in Crore)	
Particulars	31-03-2024	31-03-2023
CARLET OW FROM OREDATING ACTIVITIES	(AUDITED)	(AUDITED)
CASH FLOW FROM OPERATING ACTIVITIES  NET PROFIT AFTER TAX	14,554.33	10,603.76
ADD: PROVISION FOR TAX (INCL PROVISION FOR DEFERRED TAX)	5,150.65	3,569.24
NET PROFIT BEFORE TAX	19,704.98	14,173.00
ADJUSTMENTS FOR:		
Depreciation	868.93	992.96
(Profit)/Loss on revaluation of Investments	(501.75)	(979.75)
Provision for Diminution in Fair Value and NPAs	8,879.84	9,470.08
Provision for Standard assets including unhedged foreign currency provision	206.47	335.89
Interest on Tier I and Tier II bonds	2,560.52	2,435.97
Provision for contingencies and others	(289.63)	935.33
(Profit) / Loss on sale of Fixed Assets	(16.31)	(308.80)
Income from Investment in subsidiaries, JVs, etc	(94.92)	(69.07)
Provision for investment depreciation/ (appreciation) & NPI	910.92	2,801.72
SUB TOTAL	12,524.07	15,614.33
ADJUSTMENTS FOR:	/00 TTO 0 ()	(00.075.05)
(Increase)/ Decrease in Investments	(38,779.84)	(38,875.25)
(Increase)/ Decrease in Advances	(1,09,820.10)	(1,36,540.81)
Increase/ (Decrease) in Borrowings	(1,400.51) 1,33,148.01	7,754.83 92,809.35
Increase/ (Decrease) in Deposits (Increase)/ Decrease in Other Assets	2,556.26	4,154.30
Increase/ (Decrease) in Other Liabilities and Provisions	(850.03) (15,146.21)	4,373.53 (66,324.05)
	(15,146.21)	(66,324.03)
LESS: NET INCOME TAX (PAID) / REFUND	(2,828.72)	(4,139.65)
NET CASH GENERATED FROM OPERATING ACTIVITIES (A)	14,254.12	(40,676.37)
CASH FLOW FROM INVESTING ACTIVITIES		
Income from investment in subsidiaries and/or JVs	94.91	69.08
Investment in JVs, Subsidiaries, etc	(45.73)	27.74
Net inflow/ outflow from sale/ purchase of fixed assets	(1,132.31)	(486.40)
NET CASH GENERATED FROM INVESTING ACTIVITIES (B)	(1,083.13)	(389.58)
CASH FLOW FROM FINANCING ACTIVITIES		
Payment of interest on Tier I and Tier II bonds	(2,560.52)	(2,435.97)
Fresh issue of bonds including sub-ordinated debts	3,403.00	6,000.00
Redemption of bonds including sub-ordinated debts	(2,500.00)	(1,950.00)
Payment of Dividend of Previous Year	(2,176.95)	(1,179.18)
NET CASH GENERATED FROM FINANCING ACTIVITIES (C)	(3,834.47)	434.85
NET CASH GENERATED FROM FINANCING ACTIVITIES (C)	(3,034.47)	434.00
NET INCREASE/ (DECREASE) IN CASH AND CASH EQUIVALENTS (A+B+C)	9,336.52	(40,631.10
OPENING CASH AND CASH EQUIVALENTS	1,41,423.20	1,82,054.30
I was made and the second seco		
CLOSING CASH AND CASH EQUIVALENTS	1,50,759.72	1,41,423.20



<sup>1.</sup> The Cash Flow Statement has been prepared under the Indirect Method (AS-3) and figures has been re-grouped wherever considered necessary














2.Cash and Cash equivalents includes Cash on hand, Balance with RBI & Other Banks and Money at Call and Short Notice: 31-03-2024 31-03-2023 Components of Cash & Cash Equivalents (Audited) (Audited) 54,988.45 71,068.18 Cash & Balance with RBI 86,434.75 79,691.54 Balances with Banks and Money at Call and Short Notice 1,50,759.72 1,41,423.20

SHEIKH MOHD. WASEEM DIVISIONAL MANAGER

DEEPAK KUMAR JEN DIVISIONAL MANAGER

DEEPESH DEVCHAND DEDHIA ASST GENERAL MANAGER

AMIT MITTAL DEPUTY GENERAL MANAGER

S K MAJUMDAR CHIEF GENERAL MANAGER GCFO

BHAVENDRA KUMAR EXECUTIVE DIRECTOR HARDEEP SINGH AHLUWALIA EXECUTIVE DIRECTOR

EXECUTIVE DIRECTOR

DEBASHISH MUKHERJEE EXECUTIVE DIRECTOR

K. SATYANARAYANA RAJU MANAGING DIRECTOR & CHIEF EXECUTIVE OFFICER

> VIJAY SRIRANGAN CHAIRMAN

PARSHANT KUMAR GOYAL DIRECTOR

R KESAVAN DIRECTOR

NALINI PADMANABHAN DIRECTOR

DIBAKAR PRASAD HARICHANDAN

DIRECTOR

KARUNAKARA SHETT DIRECTOR

BIMAL PRASAD SHARMA DIRECTOR

> ABHA SINGH YADUVANSHI DIRECTOR

For P A & ASSOCIATES

CHARTERED ACCOUNTANTS

FRN: 313085E

For ARUN K AGARWAL & ASSOCIATES
CHARTERED ACCOUNTANTS FRN: 003917N

For SARATH & ASSOCIATES CHARTERED ACCOUNTANTS

FRN: 005120S

(S S PODDAR) PARTNER MEMBERSHIP NO: 051113 (ARUN KUMAR AGARWAL) **PARTNER** MEMBERSHIP NO: 082899

(VEGUNTA SAI ROOPKUMAR) MEMBERSHIP NO: 213734

For RODI DABIR & CO CHARTERED ACCOUNTANTS

FRN: 108846W

(DILIP RODI) PARTNER MEMBERSHIP NO: 035810

(A GOPALAKRISHNAN) PARTNER

For K VENKATACHALAM AIYER & CO

CHARTERED ACCOUNTANTS

FRN: 004610S

MEMBERSHIP NO: 018159

Place: Bengaluru Date: 08.05.2024

313085E

& JAWA FRN: 003917

FRN: 0051205

chalam A (FRN 004610S

red Accour

(FRN 108846W ed Accour

Dabir



## HEAD OFFICE, BANGALORE-02 CONSOLIDATED CASH FLOW STATEMENT FOR THE YEAR ENDED 31ST MARCH 2024

	(Rs in Crore)	04.00.0000
Particulars	31-03-2024	31-03-2023 (AUDITED)
ALCULET CHIEDOM OPERATING ACTIVITIES	(AUDITED)	(AODITED)
CASH FLOW FROM OPERATING ACTIVITIES	15,278.57	11,254.75
NET PROFIT AFTER TAX ADD: PROVISION FOR TAX (INCL PROVISION FOR DEFERRED TAX)	5,217.20	3,618.86
NET PROFIT BEFORE TAX	20,495.77	14,873.61
ADJUSTMENTS FOR:		
Depreciation	901.73	1,020.96
(Profit)/Loss on revaluation of Investments	(2,779.39)	(401.50)
Provision for Diminution in Fair Value and NPAs	8,881.98	9,471.70
Provision for Standard assets including unhedged foreign currency provision	207.64	338.87
Interest on Tier I and Tier II bonds	2,560.52	2,425.46
Provision for contingencies and others	(289.63)	935.33
(Profit) / Loss on sale of Investment	(1,918.59)	(1,437.18
(Profit) / Loss on sale of Fixed Assets	(16.31)	(308.80
Provision for investment depreciation/ (appreciation) & NPI	949.92	2,801.72
SUB TOTAL	8,497.87	14,846.56
ADJUSTMENTS FOR:		/// 000 70
(Increase)/ Decrease in Investments	(41,976.88)	(41,930.78
(Increase)/ Decrease in Advances	(1,09,739.38)	(1,36,536.83
Increase/ (Decrease) in Borrowings	(1,438.61)	7,738.2
Increase/ (Decrease) in Deposits	1,33,155.99	92,745.5
(Increase)/ Decrease in Other Assets	2,316.14	4,018.5
Increase/ (Decrease) in Other Liabilities and Provisions	6,529.76	8,385.4 79.1
Increase/ (Decrease) in Minority Interest	96.65 (11,056.33)	(65,500.77
LESS: NET INCOME TAX (PAID) / REFUND	(2,890.81)	(4,197.27
		(00.077.07
NET CASH GENERATED FROM OPERATING ACTIVITIES (A)	15,046.50	(39,977.87
CASH FLOW FROM INVESTING ACTIVITIES		
OAGITI EGIV I ROM INVEGTINO AGTIVITED	2.25	
(Increase)/Decrease in Investment in Subsidiaries/Associates/JVs	(589.41)	(577.67
Increase / (Decrease) in Other Reserves	94.56	(46.68
Net inflow/ outflow from sale/ purchase of fixed assets	(1,253.15)	(613.45
NET CASH GENERATED FROM INVESTING ACTIVITIES (B)	(1,748.00)	(1,237.80
CASH FLOW FROM FINANCING ACTIVITIES		
	(2,176.95)	(1,179.1
Payment of Dividend	(2,560.52)	(2,425.4)
Payment of interest on Tier I and Tier II bonds	A 100	
Fresh issue of bonds including sub-ordinated debts	3,403.00	6,000.0
Redemption of bonds including sub-ordinated debts	(2,500.00)	(1,950.0
NET CASH GENERATED FROM FINANCING ACTIVITIES (C)	(3,834.47)	445.3
Net Cash Flows on Account Of Excahnge Fluctuation (D)	(2.16)	81.7
NET INCREASE/ (DECREASE) IN CASH AND CASH EQUIVALENTS (A+B+C+D)	9,461.87	(40,688.6
OPENING CASH AND CASH EQUIVALENTS	1,41,702.82	1,82,391.4
CLOSING CASH AND CASH EQUIVALENTS	1,51,164.69	1,41,702.













NOTES TO CASH FLOW STATEMENT:		
The Cash Flow Statement has been prepared under the Indirect Method	(AS-3) and figures has been re-grouped wherever	considered necessary
2.Cash and Cash equivalents includes Cash on hand, Balance with RBI & C	Other Banks and Money at Call and Short Notice:	
	31-03-2024	31-03-2023
Components of Cash & Cash Equivalents	(Audited)	(Audited
Cash & Balance with RBI	71,134.88	
Balances with Banks and Money at Call and Short Notice	80,029.81	86,657.53
Total	1,51,164.69	1,41,702.82
Total		

SHEIKH MOHD. WASEEM DIVISIONAL MANAGER

DEEPAK KUMAR JENA DIVISIONAL MANAGER

DEEPESH DEVCHAND DEDHIA ASST GENERAL MANAGER

AMIT MITTAL DEPUTY GENERAL MANAGER S K MAJUMDAR

CHIEF GENERAL MANAGER & GCFO

BHAVENDRA KUMAR EXECUTIVE DIRECTOR

HARDEEP SINGH AHLUWALIA EXECUTIVE DIRECTOR

EXECUTIVE DIRECTOR

DEBASHISH MUKHERJEE EXECUTIVE DIRECTOR

K. SATYANARAYANA RAJU MANAGING DIRECTOR & CHIEF EXECUTIVE OFFICER

> VIJAY SRIRANGAN CHAIRMAN

PARSHANT KUMAR GOYAL DIRECTOR

R KESAVAN DIRECTOR

NALINI PADMANABHAN DIRECTOR

BIMAL PRASAD SHARMA

DIRECTOR

DIBAKAR PRASAD HARICHANDAN

DIRECTOR

KARUNAKARA SHETTY DIRECTOR

For P A & ASSOCIATES

CHARTERED ACCOUNTANTS

FRN: 313085E

(DINESH AGRAWAL)

PARTNER

MEMBERSHIP NO: 055955

For ARUN K AGARWAL & ASSOCIATES CHARTERED ACCOUNTANTS

FRN: 003917N

(ARUN KUMAR AGARWAL) PARTNER MEMBERSHIP NO: 082899

For SARATH & ASSOCIATES CHARTERED ACCOUNTANTS FRN: 005120S

ABHA SINGH YADUVANSE

DIRECTOR

(VEGUNTA SAL ROOPKUMAR) PARTNER MEMBERSHIP NO: 213734

For K VENKATACHALAM AIYER & CO CHARTERED ACCOUNTANTS FRN: 004610S

(A GOPALAKRISHNAN) **PARTNER** MEMBERSHIP NO: 018159

FRN: 108846W

For RODI DABIR & CO

CHARTERED ACCOUNTANTS

(DILIP RODI) PARTNER MEMBERSHIP NO: 035810

Place: Bengaluru Date: 08.05.2024

> FRN: 313085E

& JAWA 003917N





ed Accoun



RODI DABIR & CO CHARTERED ACCOUNTANTS

#### Independent Auditors' Report

To,

The Board of Directors Canara Bank, Bengaluru.

#### **Opinion**

1. We have audited the accompanying standalone financial results of Canara Bank (the "Bank") for the quarter and year ended March 31, 2024 ("the statement"), attached herewith, being submitted by the Bank pursuant to the requirement of Regulation 33 & Regulation 52 of the SEBI (Listing Obligations and Disclosure Requirements) Regulations, 2015, as amended ('Listing Regulations'), except for the disclosures relating to Pillar 3 disclosure as at March 31, 2024, including "leverage ratio" and "liquidity coverage ratio" under Basel III Capital Regulations as have been disclosed on the Bank's website and in respect of which a link has been provided in the financial results and have not been audited by us.

The Statement includes returns for the year ended on that date of:

- i) The Head Office, 20 Branches, 1 Integrated Treasury Wing audited by us.
- ii) 2672 domestic branches audited by statutory branch auditors.
- iii) 4 Foreign branches audited by respective local auditors.

The branches audited by us and those audited by other auditors have been selected by the Bank in accordance with the guidelines issued to the Bank by the Reserve Bank of India. Also incorporated in the Balance Sheet, the Profit and Loss Account and Statement of Cash Flows are the returns from 6912 domestic branches which have not been subjected to audit. These unaudited branches account for 26.85% of advances, 51.90% of deposits, 29.08% of interest income and 49.74% of interest expenses.

2. In our opinion and to the best of our information and according to the explanations given to us, the statement:











#### RODI DABIR & CO CHARTERED ACCOUNTANTS

- i. is presented in accordance with the requirements of Regulation 33 & Regulation 52 of the Listing Regulation 63(2) in this regard except for the disclosures relating to Pillar 3 disclosure as at March 31, 2024, including leverage ratio, net stable funding ratio and liquidity coverage ratio under Basel III Capital Regulations as have been disclosed on the Bank's website and in respect of which a link has been provided in the financial results and have not been audited by us; and
- ii. give a true and fair view in conformity with the recognition and measurement principles laid down in the applicable accounting standards, relevant provisions of Banking Regulation Act, 1949, circulars, guidelines and directions issued by RBI and other accounting principles generally accepted in India of the standalone net profit and other financial information for the quarter and year ended March 31, 2024.

#### **Basis for Opinion**

3. We conducted our audit in accordance with the Standards on Auditing (SAs) issued by the Institute of Chartered Accountants of India ("the ICAI"). Our responsibilities under those Standards are further described in the Auditor's Responsibilities for the Audit of the Standalone Financial Results section of our report. We are independent of the Bank in accordance with the Code of Ethics issued by the ICAI together with the ethical requirements that are relevant to our audit of the standalone financial results, and we have fulfilled our other ethical responsibilities in accordance with these requirements and the Code of Ethics. We believe that the audit evidence we have obtained is sufficient and appropriate to provide a basis for our opinion.











RODI DABIR & CO CHARTERED ACCOUNTANTS

### Board of Directors' Responsibility for the Standalone Financial Results

- 4. The statement has been compiled from the related audited Annual Standalone Financial Statements and approved by the Board of Directors. The Bank's Board of Directors are responsible for the preparation of these standalone Financial Results that give a true and fair view of the net profit and other financial information of the Bank in accordance with the relevant Accounting Standards, issued by the ICAI, the relevant provisions of the Banking Regulation Act, 1949, the circulars, guidelines and directions issued by the Reserve Bank of India (RBI) from time to time ('RBI Guidelines') and other accounting principles generally accepted in India and in compliance with Regulation 33 & Regulation 52 of the Listing Regulations. This responsibility also includes maintenance of adequate accounting records in accordance with the provisions of the Banking Regulation Act, 1949 for safeguarding of the assets of the Bank and for preventing and detecting frauds and other irregularities; selection and application of appropriate accounting policies; making judgments and estimates that are reasonable and prudent; and design, implementation and maintenance of adequate internal financial controls that were operating effectively for ensuring the accuracy and completeness of the accounting records, relevant to the preparation and presentation of the standalone financial results that give a true and fair view and are free from material misstatement, whether due to fraud or error.
- 5. In preparing the standalone financial results, the Board of Directors are responsible for assessing the Bank's ability to continue as a going concern, disclosing, as applicable, matters related to going concern and using the going concern basis of accounting unless the Board of Directors either intends to liquidate the Bank or to cease operations, or has no realistic alternative but to do so.
- 6. The Board of Directors are also responsible for overseeing the Bank's financial reporting process.

### Auditor's Responsibilities for the Audit of the Standalone Financial Results

7. Our objectives are to obtain reasonable assurance about whether the standalone statement as a whole is free from material misstatement, whether due to fraud or error, and to issue an auditor's report that includes our opinion. Reasonable assurance is a high level of assurance,











#### RODI DABIR & CO CHARTERED ACCOUNTANTS

but is not a guarantee that an audit conducted in accordance with SAs will always detect a material misstatement when it exists. Misstatements can arise from fraud or error and are considered material if, individually or in the aggregate, they could reasonably be expected to influence the economic decisions of users taken on the basis of these standalone financial results. As part of an audit in accordance with SAs, we exercise professional judgment and maintain professional scepticism throughout the audit. We also:

- i. Identify and assess the risks of material misstatement of the standalone financial results, whether due to fraud or error, design and perform audit procedures responsive to those risks, and obtain audit evidence that is sufficient and appropriate to provide a basis for our opinion. The risk of not detecting a material misstatement resulting from fraud is higher than for one resulting from error, as fraud may involve collusion, forgery, intentional omissions, misrepresentations, or the override of internal control.
- ii. Obtain an understanding of internal control relevant to the audit in order to design audit procedures that are appropriate in the circumstances.
- iii. Evaluate the appropriateness of accounting policies used and the reasonableness of accounting estimates and related disclosures made by the Board of Directors.
- iv. Conclude on the appropriateness of the Board of Directors' use of the going concern basis of accounting and, based on the audit evidence obtained, whether a material uncertainty exists related to events or conditions that may cast significant doubt on the Bank's ability to continue as a going concern. If we conclude that a material uncertainty exists, we are required to draw attention in our auditor's report to the related disclosures in the standalone financial results or, if such disclosures are inadequate, to modify our opinion. Our conclusions are based on the audit evidence obtained up to the date of our auditor's report. However, future events or conditions may cause the Bank to cease to continue as a going concern.
- v. Evaluate the overall presentation, structure and content of the standalone financial results, including the disclosures, and whether the standalone financial results represent the underlying transactions and events in a manner that achieves fair presentation.

Materiality is the magnitude of misstatements in the financial statements that, individually or in aggregate, makes it probable that the economic decisions of a reasonably knowledgeable user of the financial statements may be influenced. We consider quantitative materiality and qualitative factors in (I) planning the scope of our









(FAT

108846W)

Accour

#### RODI DABIR & CO CHARTERED ACCOUNTANTS

audit work and in evaluating the results of our work; and (II) to evaluate the effect of any identified misstatements in the financial statements.

- 8. We communicate with those charged with governance regarding, among other matters, the planned scope and timing of the audit and significant audit findings, including any significant deficiencies in internal control that we identify during our audit.
- 9. We also provide those charged with governance with a statement that we have complied with relevant ethical requirements regarding independence, and to communicate with them all relationships and other matters that may reasonably be thought to bear on our independence, and where applicable, related safeguards.

#### Other Matters

- 10. These standalone financial results incorporate the relevant returns of 20 branches, Integrated Treasury Wing audited by us and 2776 branches (including 4 foreign branches) audited by the other auditors specially appointed for this purpose. These branches audited by other auditors cover 39.95 % of advances, 44.80% of deposits and 45.60% of Nonperforming assets as on March 31, 2024 and 40.43% of revenue for the financial year ended March 31, 2024. The financial statements and relevant returns of these branches audited by the Bank's Statutory Branch Auditors whose reports have been furnished to us by the management of the Bank and our opinion so far as it relates to the amounts and disclosure included in respect of branches, is based solely on the reports of such Branch Auditors.
- 11. In conduct of our audit, we have taken note of the unaudited returns in respect of 6912 branches certified by the respective branch's management. These unaudited branches cover 26.85 % of advances, 51.90% of deposits, 16.21% of Non-performing assets as on March 31, 2024 and 30.76% of revenue for the year ended March 31, 2024.
- 12. We report that the figures for the quarter ended March 31, 2024, represent the balancing figures between the audited figures in respect of the financial year ended March 31, 2024, and the published year-to-date figures up to December 31, 2023 which were previously subjected to limited review by us as required under listing regulations.











#### **RODI DABIR & CO CHARTERED ACCOUNTANTS**

13. The standalone financial results of the bank for the quarter and year ended March 31, 2023, included in this statement, were audited by five joint auditors of the bank, two of whom were predecessor audit firms, and they had expressed an unmodified opinion on standalone financial results vide their report dated May 08, 2023.

Our opinion is not modified in respect of these matters.

For P. A. & ASSOCIATES CHARTERED ACCOUNTANTS

FRN: 313085E

(S.S.PODDAR) PARTNER\* 313085E

MEMBERSHIP NO: 051113 UDIN:24051113BKHJJN9353 For ARUN K AGARWAL & ASSOCIATES **CHARTERED ACCOUNTANTS** 

FRN: 003917N

(ARUN KUMAR AGARWAL)

PARTNER

chalam A

(FRN 004610S

MEMBERSHIP NO: 082899 003917 UDIN: 24082899BKFQGT6774

For SARATH & ASSOCIATES **CHARTERED ACCOUNTANTS** 

FRN: 005120S

(VEGUNTA SAI ROOP KUMAR) 0051

PARTNER 📜

MEMBERSHIP NO: 213734 UDIN:24213734BKCAKF4495

For K VENKATACHALAM AIYER & CO **CHARTERED ACCOUNTANTS** 

ERN:

FRN: 004610S

GOPALAKRISHNAN)

**PARTNER** 

MEMBERSHIP NO: 018159 UDIN:24018159BKGFOF9735

Place of Signature: Bengaluru Date of Report: 08.05.2024

For RODI DABIR & CO **CHARTERED ACCOUNTANTS** FRN: 108846W

FRN:

(DILIP RODI)

**PARTNER** 

MEMBERSHIP NO: 035810 UDIN:24035810BKHSMO1045

(FRN

RODI DABIR & CO
CHARTERED ACCOUNTANTS

Independent Auditors' Report on Consolidated Financial Results for Quarter and Year ended 31st March 2024 of Canara Bank pursuant to the Regulation 33 and Regulation 52 of the SEBI (Listing Obligations and Disclosure Requirements) Regulations, 2015, as amended

To The Board of Directors, Canara Bank, Bengaluru

Report on the Audit of the Consolidated Financial Results

#### **Opinion**

- 1. We have audited the accompanying statement of consolidated financial results of Canara Bank ("the Parent"/"the Bank"), its subsidiaries (the Parent and its subsidiaries together referred to as "the Group"), and its share of the net profit after tax of its associates for the quarter and year ended 31st March, 2024 ("the Statement") attached herewith, being submitted by the Parent pursuant to the requirements of Regulation 33 & Regulation 52 of the SEBI (Listing Obligations and Disclosure Requirements) Regulations, 2015 as amended ("the Listing Regulations"). The disclosures relating to Pillar 3 disclosure as at 31st March, 2024, including Leverage Ratio, Liquidity Coverage Ratio and Net Stable Funding Ratio under Basel III Capital Regulations as have been disclosed on the Bank's website and in respect of which a link has been provided in the Statement, have not been audited by us.
- 2. In our opinion and to the best of our information and according to the explanations given to us, and based on the consideration of the reports of the other auditors on separate audited financial statements of subsidiaries and associates, the aforesaid financial Results:
  - a. include the financial results of the following entities:

Name of the Entity	Relationship
Canara Bank	Parent
Canbank Financial Services Limited	Subsidiary
Canbank Factors Limited	Subsidiary
Canara Robeco Asset Management Company Limited	Subsidiary
Canbank Computer Services Limited	Subsidiary
Canara Bank Securities Limited	Subsidiary
(formerly GILT Securities Trading Corpn. Ltd.)  Canara HSBC Life Insurance Company Limited (formerly Canara HSBC Oriental Bank of Commerce Life Insurance Company Ltd.)	Subsidiary
Canbank Venture Capital Fund Limited	Subsidiary
Canara Bank (Tanzania) Limited	Subsidiary
Canfin Homes Limited	Associate
Karnataka Gramin Bank	Associate
Kerala Gramin Bank	Associate
Andhra Pragathi Grameena Bank	Associate
	Associate











#### RODI DABIR & CO CHARTERED ACCOUNTANTS

- b. are presented in accordance with the requirements of Regulation 33 & Regulation 52 of the Listing Regulations except for the disclosures relating to consolidated Pillar 3 disclosure as at 31st March, 2024, including Leverage Ratio, Liquidity Coverage Ratio and Net Stable Funding Ratio under Basel III Capital Regulations as have been disclosed on the Bank's website and in respect of which a link has been provided in the consolidated Financial Results and have not been audited by us; and
- c. give a true and fair view, in conformity with the recognition and measurement principles laid down in the applicable accounting standards, relevant provisions of Banking Regulation Act 1949, Circulars, Guidelines and directions issued by Reserve Bank of India from time to time (RBI Guidelines) and other accounting principles generally accepted in India, of the consolidated net profit and other financial information of the Group and its associates for the quarter and year ended 31<sup>st</sup> March, 2024.

#### **Basis for Opinion**

3. We conducted our audit in accordance with the Standards on Auditing (SAs) issued by the Institute of Chartered Accountants of India. Our responsibilities under those Standards are further described in the 'Auditor's Responsibilities for the Audit of the consolidated financial Results' section of our report. We are independent of the Group and its associates in accordance with the Code of Ethics issued by the Institute of Chartered Accountants of India together with the ethical requirements that are relevant to our audit of the consolidated financial Result, and we have fulfilled our other ethical responsibilities in accordance with these requirements and the Code of Ethics. We believe that the audit evidence obtained by us and other auditors in terms of their reports referred to in "Other Matter" paragraph below, is sufficient and appropriate to provide a basis for our audit opinion.

#### Board of Directors' Responsibility for the Consolidated Financial Results:

These Consolidated Financial Results has been compiled from the related audited Annual Consolidated Financial Statements. The Bank's Board of Directors are responsible for the preparation of these Consolidated Financial Statements that give a true and fair view of the financial position and financial performance and other financial information of the Group including its associates in accordance with the recognition and measurement principles laid down in Accounting Standards issued by the Institute of Chartered Accountants of India, the relevant provisions of the Banking Regulation Act, 1949, the circulars, guidelines and directions issued by the Reserve Bank of India (RBI) from time to time, judicial pronouncements and other accounting principles generally accepted in India and in compliance with Regulation 33 & Regulation 52 of the Listing Regulations. The respective Board of Directors of the entities included in the Group and of its associates are responsible for maintenance of adequate accounting records in accordance with the provisions of the Banking Regulations Act, 1949 for safeguarding of the assets of the Group and for preventing and detecting frauds and other irregularities; selection and application of appropriate accounting policies; making judgments and estimates that are reasonable and prudent; and design, implementation and maintenance of adequate internal financial controls that were operating effectively for ensuring the accuracy and completeness of the accounting records, relevant to the preparation and presentation of the Consolidated Financial Results that give a true and fair view and are free from material misstatement, whether due to fraud or error.











## ARUN K AGARWAL & ASSOCIATES CHARTERED ACCOUNTANTS

SARATH & ASSOCIATES CHARTERED ACCOUNTANTS

### K VENKATACHALAM AIYER & CO CHARTERED ACCOUNTANTS

#### RODI DABIR & CO CHARTERED ACCOUNTANTS

- 5. In preparing the consolidated financial Statement, the respective Board of Directors of the entities included in the Group and of its associates are responsible for assessing the ability of the Group and of its associates to continue as a going concern, disclosing, as applicable, matters related to going concern and using the going concern basis of accounting unless the Board of Directors either intends to liquidate the Group and of its associates or to cease operations, or has no realistic alternative but to do so.
- 6. The respective Board of Directors of the entities included in the Group and of its associates are responsible for overseeing the financial reporting process of the Group and of its associates.

### Auditors' Responsibilities for the Audit of the Consolidated Financial Results

7. Our objectives are to obtain reasonable assurance about whether the Consolidated Financial Results as a whole are free from material misstatement, whether due to fraud or error, and to issue an auditor's report that includes our opinion. Reasonable assurance is a high level of assurance, but is not a guarantee that an audit conducted in accordance with SAs will always detect a material misstatement when it exists. Misstatements can arise from fraud or error and are considered material if, individually or in the aggregate, they could reasonably be expected to influence the economic decisions of users taken on the basis of these Consolidated Financial Results.

As part of an audit in accordance with SAs, we exercise professional judgment and maintain professional scepticism throughout the audit. We also:

- i. Identify and assess the risks of material misstatement of the Consolidated Financial Results, whether due to fraud or error, design and perform audit procedures responsive to those risks, and obtain audit evidence that is sufficient and appropriate to provide a basis for our opinion. The risk of not detecting a material misstatement resulting from fraud is higher than for one resulting from error, as fraud may involve collusion, forgery, intentional omissions, misrepresentations, or the override of internal control.
- ii. Obtain an understanding of internal control relevant to the audit in order to design audit procedures that are appropriate in the circumstances.
- iii. Evaluate the appropriateness of accounting policies used and the reasonableness of accounting estimates and related disclosures made by the Board of Directors.
- iv. Conclude on the appropriateness of the Board of Directors' use of the going concern basis of accounting and, based on the audit evidence obtained, whether a material uncertainty exists related to events or conditions that may cast significant doubt on the ability of the Group and its associates to continue as a going concern. If we conclude that a material uncertainty exists, we are required to draw attention in our auditor's report to the related disclosures in the Consolidated Financial Results or, if such disclosures are inadequate, to modify our opinion. Our conclusions are based on the audit evidence obtained up to the date of our auditor's report. However, future events or conditions may cause the Group and its associates to cease to continue as a going concern.

v. Evaluate the overall presentation, structure and content of the Consolidated Financial Results, including the disclosures, and whether the Consolidated Financial Results represent the underlying transactions and events in a manner that achieves fair presentation.









108846W

#### RODI DABIR & CO CHARTERED ACCOUNTANTS

vi. Obtain sufficient appropriate audit evidence regarding the Consolidated Financial Results/Financial Information of the entities within the Group and its associates to express an opinion on the Consolidated Financial Results. We are responsible for the direction, supervision and performance of the audit of financial information of such entities included in the Consolidated Financial Results of which we are the independent auditors. For the other entities included in the Consolidated Financial Statements, which have been audited by other auditors, such other auditors remain responsible for the direction, supervision and performance of the audits carried out by them. We remain solely responsible for our audit opinion.

Materiality is the magnitude of misstatements in the consolidated financial statements that, individually or in aggregate, makes it probable that the economic decisions of a reasonably knowledgeable user of the Consolidated Financial Results may be influenced. We consider quantitative materiality and qualitative factors in (i) planning the scope of our audit work and in evaluating the results of our work; and (ii) to evaluate the effect of any identified misstatements in the consolidated financial statements.

- 8. We communicate with those charged with governance regarding, amongst other matters, the planned scope and timing of the audit and significant audit findings, including any significant deficiencies in internal control that we identify during our audit.
- 9. We also provide those charged with governance with a statement that we have complied with relevant ethical requirements regarding independence, and to communicate with them all relationships and other matters that may reasonably be thought to bear on our independence, and where applicable, related safeguards.
- 10. We also performed procedures in accordance with the circular issued by the SEBI under Regulation 33(8) of the Listing Regulations, as amended, to the extent applicable.

#### Other Matters

00397

- 11. The consolidated financial results includes audited financial results/statements and other financial information, in respect of:
  - a. Eight (08) subsidiaries whose financial results/statements reflect total assets of Rs. 43,476.92 crores as at 31<sup>st</sup> March, 2024, total revenues of Rs. 3,358.96 crores and Rs. 11,510.57 crores, and total net profit after tax of Rs. 35.98 crores and Rs. 228.03 crores for the quarter and year ended 31<sup>st</sup> March, 2024 respectively as considered in the Statement.
  - b. One (01) associate whose financial results/statement reflect Group's share of Net Profit after Tax of Rs. 62.69 crores and Rs.225.13 crores for the quarter and year ended 31<sup>st</sup> March, 2024 respectively, as considered in the Statement.

Their respective independent Auditors have audited the same and these independent auditors' reports on financial statements/results of these entities have been furnished to us by the management and our opinion on the consolidated financial results, in so far as it relates to the amounts and disclosures included in respect of these entities, is based solely on the report of such auditors and the procedures performed by us are as stated in paragraph above.

004610S)

108846W)

#### RODI DABIR & CO CHARTERED ACCOUNTANTS

The consolidated financial results also includes unaudited financial results/statements and other financial information, in respect of Four (04) associates, which include Group's share in net profit/ (Loss) after tax of Rs. 134.80 crores and Rs. 393.42 crores for the quarter and year ended 31<sup>st</sup> March, 2024 respectively, as considered in the Statement.

These financial statements are unaudited and have been furnished to us by the Management and our opinion on the consolidated financial results, in so far as it relates to the amounts and disclosures included in respect of these associates and our report in so far as it relates to the aforesaid associates, is based solely on such unaudited financial statements/financial information. In our opinion and according to the information and explanations given to us by the Management, these financial statements are not material to the Group.

Our opinion on the consolidated financial results is not modified in respect of the above matters with respect to our reliance on the work done and the reports of the other auditors and the financial statements / financial information certified by the Management.

- 12. The auditors of Canara HSBC Life Insurance Company Ltd (formerly Canara HSBC Oriental Bank of Commerce Life Insurance Company Ltd.), a subsidiary, have reported that the actuarial valuation of liabilities for life policies in force is the responsibility of the Company's Appointed Actuary (the Appointed Actuary). The actuarial valuation of these liabilities as at 31st March, 2024 for policies in force and policies in respect of which premium has been discontinued but liability exists as at that date has been duly certified by the Appointed Actuary. The Appointed Actuary has certified to the company that the assumptions for such valuations are in accordance with the guidelines and norms issued by the Insurance Regulatory and Development Authority of India (IRDAI) and the Institute of Actuaries of India in concurrence with the IRDAI. Further, the concerned Component Auditor has reported that they had relied upon the Appointed Actuary's certificate in this regard and their opinion in so far as it relates to the actuarial valuation is based solely on the certificate of the Appointed Actuary. Our opinion is not modified in respect of this matter.
- 13. The auditors of Canbank Venture Capital Fund Limited, a subsidiary, have reported under 'Emphasis of Matter' para of their Audit Report that, as a matter of practice the company files Return of Income in respect of accrued income from investment based on Form No 64 and 64C issued by the venture capital funds. Although the company does not recognize the accrued income from venture capital funds in the books of accounts as brought out in note no 2(C) of notes to accounts, the company is declaring the same in their Return of Income and paying taxes thereon. Our opinion is not modified in respect of this matter.
- 14. The auditors of Canbank Financial Services Limited, a subsidiary, have reported under 'Material uncertainty relating to Going Concern' para of their Audit Report that the Company had prepared its financial statements on a going concern basis notwithstanding the fact that the Company is not carrying out the primary NBFC activities stipulated by RBI and the Company is also trying to dispose off its financial assets. The Auditor further reported that in the preparation of the financial statements, the management has made an assessment on its working capital sufficiency with the support of a cash projection. The management has concluded that the Company shall have sufficient working capital to finance their operations and the management believes that no material uncertainty exists over the ability of the Company to continue on a going concern basis. Accordingly, the financial statements do not include any adjustments relating to the recoverability and classification of recorded asset amounts or to the amounts and classification of liabilities that may be necessary if the Company is unable to continue as a going concern. The Auditor had not modified his opinion in respect of the matter. Our opinion is not modified in this regard.

004610S)

108846W)

#### **ARUN K AGARWAL & ASSOCIATES** CHARTERED ACCOUNTANTS

**SARATH & ASSOCIATES** CHARTERED ACCOUNTANTS

### K VENKATACHALAM AIYER & CO **CHARTERED ACCOUNTANTS**

#### **RODI DABIR & CO** CHARTERED ACCOUNTANTS

15. Figures for the quarter ended 31st March, 2024 represent the balancing figures between the audited figures in respect of the financial year ended 31st March, 2024 and the published unaudited year-to-date figures up to 31st December, 2023 which were subjected to limited review by us.

Our opinion on the consolidated financial results is not modified in respect of above matter.

16. The consolidated financial results of the bank for the quarter and year ended 31st March 2023, included in this statement, were audited by five joint auditors of the bank, two of whom were predecessor audit firms, and they had expressed an unmodified opinion on standalone financial results vide their report dated May 08, 2023.

For P A & ASSOCIATES

CHARTERED ACCOUNTANTS FRN: 313085E

DINESH AGRAWAL PARTNER MEMBERSHIP NO: 055955 N UDIN: 24055955BKAMHD7089<sup>085</sup>E

For ARUN K AGARWAL & ASSOCIATES CHARTERED ACCOUNTANTS FRN: 003917N

ARUN KUMAR AGARWAL PARTNER MEMBERSHIP NO: 08289917 UDIN:24082899BKFQGU8321

For SARATH & ASSOCIATES

CHARTERED ACCOUNTANTS FRN: 05120S

VEGUNTA SAI ROOPKUMAR **PARTNER** 

MEMBERSHIP NO: 2137345 1205 UDIN:24213734BKCAKG2972

Dabir

108846W

For K VENKATACHALAM AIYER & CO CHARTERED ACCOUNTANTS

FRN: 004610S

(A GOPALAKRISHNAN)

**MEMBERSHIP NO: 018159** 

UDIN:24018159BKGFOG7162

08.05.2024

Date of Report:

Place of Signature: Bengaluru

(FRN **PARTNER** 004610S

Accoun

(DILIP RODI) **PARTNER** 

UDIN:24035810BKHSMP6329

**MEMBERSHIP NO: 035810** 

For RODI DABIR & CO

CHARTERED ACCOUNTANTS

FRN: 108846W

To
The Debenture Trustees / Stock Exchanges

## <u>Certificate with reference to Security Cover/ Covenants in respect of Listed Unsecured</u> Debt Securities for the Quarter ended 31.03.2024

Ref: Regulation 54(2) read with regulation 56 (1) (d) of SEBI (LODR) Regulation, 2015 (as amended from time to time) & SEBI/HO/MIRSD/MIRSD\_CRADT/CIR/P/2022/67 dated 19.05.2022

Based on examination of books of accounts and other relevant records/documents, we hereby certify that

a) The listed entity has vide its Board Resolution and information memorandum/ offer document and under various Debenture Trust Deeds, has issued the following listed unsecured debt securities:

ISIN	Private Placement/ Public Issue	Secured/Unsecured	Sanctioned Amount (in Cr)
INE476A08043	Private placement	Unsecured	900.00
INE476A08118	Private placement	Unsecured	120.00
INE476A08159	Private placement	Unsecured	1,000.00
INE476A08035	Private placement	Unsecured	1,500.00
INE476A08076	Private placement	Unsecured	3,000.00
INE667A08021	Private placement	Unsecured	400.00
INE476A08050	Private placement	Unsecured	3,000.00

INE476A08167	Private placement	Unsecured	2,000.00	
INE476A08175	Private placement	Unsecured	2,000.00	
INE476A08084	Private placement	Unsecured	1,012.00	
INE476A08183	2,000.00			
INE667A08039	Private placement	Unsecured	1,000.00	
INE476A08092	Private placement	Unsecured	169.10	
INE476A08126	Private placement	Unsecured	1,500.00	
INE667A08013	7A08013 Private placement Unsecured			
INE476A08134	Private placement	Unsecured	1,500.00	
INE667A08047	Private placement	Unsecured	750.00	
INE476A08142	Private placement	Unsecured	2,500.00	
INE476A09264	Private placement	Unsecured	1,500.00	
INE476A08100	Private placement	Unsecured	1,635.00	
INE476A08191	Private placement Unsecured		5,000.00	
INE476A08209	Private placement	Unsecured	5,000.00	
INE476A08217	Private placement	Unsecured	1,403.00	



INE476A08225	Private placement	Unsecured	2,000.00
	Grand Total		41,639.10

## b) Security Cover for listed unsecured debt securities:

As per Annexure attached.

Column P	<b>Unsecured Bonds</b>					Please refer	Annexure I for	Calculation of Security	for Unsecured Bonds	÷
Column O	nis certificate	Total Value(=K+L+M+ N)							*	
Column N	s covered by th	Carrying value/book value for pari passu charge assets where market value is not ascertainable or applicable (For Eg. Balance, DSRA market value is not applicable)	Relating to Column F					_		
Column M	nose items	Market Value for Pari passu charge Assets	Relating				-		<b>s</b>	
Column L	Related to only those items covered by this certificate	Carrying book value for exclusive charge assets where market value is ascertainable or applicable or applicable for Eg. Balanck Balanck DSRA market value is not					25.			ASSO.
Column K	<u>α</u>	Market Value for Assets charged on Exclusive basis								
Column	(Total									
Column	Eliminati on (amount in negative )	debt amount considere d more than once (due to exclusive plus pari passu charge)				1			Z	
Column Hvi	Assets not offered as Securit y						×	-		
Column Gv	Pari- Passu Charge	Other assets on which there is pari-Passu charge (excludin g items covered	ln column F)	Book Value						
Column Fiv	Pari- Passu Charge	Assets shared by pari pari passu debt holder (includes debt for which this certificate is issued & other debt	With pari- passu charge)	Book Value		h.				
Column Eiii	Pari- Passu Charge	Debt for which this certifics te being issued		Yes/ No					-	
Column	Exclus ive Charg e	Other Secured Debt		Book Value						
Column C i	Exclusi ve Charge	Debt for which this certifica te being issued		Book Value						
Column B		Description of asset for which this certificate relate	×		*					N.
Column A	Particulars				ASSETS	Property, Plant and	Capital Work-in-	Right of Use Assets		

\* 313 885E \*

							,	E	i	ř		
Goodwill										-		
Intangible Assets												
Intangible Assets under Development					35							
Investments												
Loans												
Inventories				-								
Trade Receivable s								-				
Cash and Cash Equivalents								4.				
Bank Balances other than Cash and Cash Equivalents												
Others												-
Total	4											-
LIABILITIES	-			,								
Debt securities to which this certificate pertains			V			NI	L			ı		
Other debt sharing pari- passu charge with above debt	not to										E500	
Other Debt										1.7	550CIA	
Subordinated debt										× (3	FRN: 13085E *	

Borrowings			Ĩ								,	(4)	
Bank	Δ.			4									
Debt Securities									-				
Others		] [				11							
Trade payables						8							
Lease Liabilities						(8)				e.			
Provisions													
Others												c	
Total					v		-	N	IIL				,
Cover on Book Value						-					1		
Value Cover on													
Value		Exclusiv e Security Cover Ratio			Pari- Passu Security Cover Ratio		,						

The second secon



- i This column shall include book value of assets having exclusive charge and outstanding book value of debt for which this certificate is issued.
- ii This column shall include book value of assets having exclusive charge and outstanding book value of all corresponding debt other than column C.
- iii This column shall include debt for which this certificate is issued having any pari passu charge Mention Yes, else No.
- iv This column shall include a) book value of assets having pari-passu charge b) outstanding book value of debt for which this certificate is issued and c). other debt sharing pari-passu charge along with debt for which certificate is issued.
- v This column shall include book value of all other assets having pari passu charge and outstanding book value of corresponding debt.
- vi This column shall include all those assets which are not charged and shall include all unsecured borrowings including subordinated debt and shall include only those assets which are paid-for.
- In order to match the liability amount with financials, it is necessary to eliminate the debt which has been counted more than once (included under exclusive charge column as also under pari passu). On the assets side, there shall not be elimination as there is no overlap.
- Assets which are considered at Market Value like Land, Building, Residential/ Commercial Real Estate to be stated at Market Value. Other assets having charge to be stated at book value/Carrying Value.
- \*The market value shall be calculated as per the total value of assets mentioned in Column O.

#### Annexure - I

# Calculation of Security / Asset Cover for listed unsecured debt securities

- i. The financial information as on 31-03-2024 has been extracted from the books of accounts for the period ended 31-03-2024 and other relevant records of the listed entity;
- ii. The assets of the listed entity provide coverage of ..... times of the interest and principal amount, which is in accordance with the terms of issue/ debenture trust deed (calculation as per statement of asset cover ratio for the Secured debt securities table I): **Not Applicable**
- iii. The total assets of the listed entity provide coverage of 2.53 times of the principal, which is in accordance with the terms of issue (calculation as per statement of asset coverage ratio available for the unsecured debt securities table II) (as per requirement of Regulation 54 read with Regulation 56(1)(d) of LODR Regulations).

Table -I:

	Table -1.		
Sr. No.	Particulars		Amount
i.	Total assets available for secured Debt Securities' – (secured by either pari-	A	NA
	passu or exclusive charge on assets)		
	Property Plant & Equipment (Fixed assets) - movable/immovable property etc.		NA
÷	Loans /advances given (net of provisions, NPAs and sell down portfolio), Debt Securities, other credit extended etc		NA
	Receivables including interest accrued on Term loan/ Debt Securities etc		NA
	Investment(s)		NA
	Cash and cash equivalents and other current/ Non-current assets		NA
ii.	Total borrowing through issue of secured Debt Securities (secured by either	В	NA
	Debt Securities (Provide details as per table below)		
	IND - AS adjustment for effective Interest rate on secured Debt Securities		
	Interest accrued/payable on secured Debt Securities		
iii.	Asset Coverage Ratio	A/B	NA
	(100% or higher as per the terms of offer document/information	A.S	SOCIA

# ISIN wise details

Rs. In Crore

					IX	s. in Crore	
Sl.	ISIN ~	Facility	Type of charge	Sanctioned Amount	Outstanding Amount As on 31-12-23	Cover Required	Assets Required
1	INE476A08043	BASEL III TIER II	N.A	900.00	900.00	Nil	Nil
2	INE476A08118	BASEL III AT I	N.A	120.00	120.00	Nil	Nil
3	INE476A08159	BASEL III AT I	N.A	1,000.00	1,000.00	Nil	Nil
4	INE476A08035	BASEL III AT I	N.A	1,500.00	1,500.00	Nil	Nil
5	INE476A08076	BASEL III TIER II	N.A	3,000.00	3,000.00	Nil	Nil
6	INE667A08021	BASEL III TIER II	N.A	400.00	400.00	Nil	Nil
7	INE476A08050	BASEL III TIER II	N.A	3,000.00	3,000.00	Nil	Nil
8	INE476A08167	BASEL III AT I	N.A	2,000.00	2,000.00	Nil	Nil
9	INE476A08175	BASEL III TIER II	N.A	2,000.00	2,000.00	Nil	Nil
10	INE476A08084	BASEL III AT I 2020-21	N.A	1,012.00	1,012.00	Nil	Nil
11	INE476A08183	BASEL III TIER I	N.A	2,000.00	2,000.00	Nil	Nil
12	INE667A08039	BASEL III TIER II	N.A	1,000.00	1,000.00	Nil	Nil
13	INE476A08092	BASEL III AT I	N.A	169.10	169.10	Nil	Nil
14	INE476A08126	BASEL III AT I	N.A	1,500.00	1,500.00	Nil	Nil
15	INE667A08013	BASEL III TIER II	N.A	750.00	750.00	Nil	Nil
16	INE476A08134	BASEL III AT I	N.A	1,500.00	1,500.00	Nil	Nil

17	INE667A08047	BASEL III TIER II	N.A	750.00	750.00	Nil	Nil
18	INE476A08142	BASEL III TIER II	N.A	2,500.00	2,500.00	Nil	Nil
19	INE476A09264	BASEL III TIER II	N.A	1,500.00	1,500.00	Nil	Nil
20	INE476A08100	BASEL III AT I	N.A	1,635.00	1,635.00	Nil	Nil
21	INE476A08191	LTB 2023-1	N.A	5,000.00	5,000.00	Nil	Nil
22	INE476A08209	LTB 2023-2	N.A	5,000.00	5,000.00	Nil	Nil
23	INE476A08217	BASEL III AT I	N.A	1,403.00	1,403.00	Nil	Nil
24	INE476A08225	BASEL III AT I	N.A	2,000.00	2,000.00	Nil	Nil
	(	Grand Total		41639.10	41639.10		v



# Table-II

S.N.	Particulars		Amount (Rs. Crore)	In
i.	Net assets of the listed entity available for unsecured lenders (Property Plant & Equipment (excluding intangible assets and prepaid expenses) + Investments + Cash & Bank Balances + Other current/ Non-current assets excluding deferred tax assets (-) Total assets available for secured lenders/creditors on pari passu/exclusive charge basis under the above heads (-) unsecured current/ non-current liabilities (-) interest accrued/payable on unsecured borrowings)		1,11,278.	91
ii.	Total Borrowings (unsecured)	В		
	☐ Term loan			
	☐ Non-convertible Debt Securities			
	□ CC/ OD Limits			
	☐ Other Borrowings		44,014.13	5
	□ IND - AS adjustment for effective Interest rate on unsecured borrowings		4)	
iii.	Assets Coverage Ratio	(A/B)	2	53
	(100% or higher as per the terms of Offer Document/Information			
	Memorandum/ Debenture Trust Deed)			



c) Compliance of all the covenants / terms of the issue in respect of listed debt securities Information under SEBI (LISTING OBLIGATION & DISCLOSURE REQUIREMENTS) Regulation, 2015 in terms of the provision of regulation 56(1)(d) as amended from time to time – Covenant Compliance Certificate as on 31-03-2024

We have examined the compliances made by the Bank in respect of the covenants / terms of the issue of the listed debt securities and certify that the covenants/terms of the issue have been complied by the Bank.

Based on the examination of the books of accounts and other relevant records/documents, we hereby certify that:

We certify that the company has complied with all the covenant/terms of the issue mentioned in the offer document/ Information Memorandum and/or Debenture Trust Deed for the above mentioned Nonconvertible debt securities.

Further, please find below list of the covenant which the company has failed to comply for the quarter:

Covenant	Document reference	Date of breach	Cure period (if any)
	N	IL	

Sign & Stamp of Statutory Auditor

For P A & ASSOCIATES
Chartered Accountants

F.R. No. - 313085E

CA BRAJA NANDA DASH

PARTNER

M. No. – 062142

UDIN:24062142BKAONT2295

Place: BENGALURU Date: 08-05-2024



# **DECLARATION OF AUDIT REPORT WITH UNMODIFIED OPINION**

We hereby declare that Auditors Report on Standalone Annual Financial Statements of the Bank for the Financial Year ended 31st March, 2024 contains unmodified opinion.

S K MAJUMDAR

CGM & GROUP CHIEF FINANCIAL OFFICER

Sanlow lo teapper

K SATYANARAYANA RAJU **MANAGING DIRECTOR & CEO** 

For P A & ASSOCIATES CHARTERED ACCOUNTANTS

FRN: 313085E

FRN: 3085F

(S S PODDAR) PARTNER MEMBERSHIP NO: 051113 For ARUN K AGARWAL & ASSOCIATES CHARTERED ACCOUNTANTS

FRN: 003917N

(ARUN KUMAR AGARWAL

FRN

0039171

PARTNER MEMBERSHIP NO:082899

For SARATH & ASSOCIATES CHARTERED ACCOUNTANTS

FRN: 005120S

(VEGUNTA SAI ROOP KUMAR) **PARTNER** 

MEMBERSHIP NO:213734

For K VENKATACHALAM AIYER & CO CHARTERED ACCOUNTANTS

FRN: 004610S

(A GOPALAKRISHNAN)

PARTNER

MEMBERSHIP NO: 018159

Place: Bengaluru Date: 08.05.2024

For RODI DABIR & CO CHARTERED ACCOUNTANTS

FRN: 108846W

(DILIP RODI) PARTNER

MEMBERSHIP NO:035810



# **DECLARATION OF AUDIT REPORT WITH UNMODIFIED OPINION**

We hereby declare that Auditors Report on Consolidated Annual Financial Statements of the Bank for the Financial Year ended 31st March, 2024 contains unmodified opinion.

S K MAJUMDAR

CGM & GROUP CHIEF FINANCIAL OFFICER

ASSO

FRN:

313085F

K SATYANARAYANA RAJU MANAGING DIRECTOR & CEO

For P A & ASSOCIATES CHARTERED ACCOUNTANTS

FRN: 313085E

(DINESH AGRAWAL)
PARTNER

**MEMBERSHIP NO: 055955** 

For ARUN K AGARWAL & ASSOCIATES CHARTERED ACCOUNTANTS

FRN: 003917N

ARUN KUMAR AGARWAL) PARTNER

ERN

003917

MEMBERSHIP NO:082899

For SARATH & ASSOCIATES CHARTERED ACCOUNTANTS

FRN: 005120S

(VEGUNTA SAI ROOP KUMAR PARTNER

MEMBERSHIP NO:213734

FRN: 0051205

For K VENKATACHALAM AIYER & CO CHARTERED ACCOUNTANTS

FRN: 004610S

(A GOPALAKRISHNAN)

**PARTNER** 

MEMBERSHIP NO: 018159

halam

046108

(DILIP RODI) PARTNER

MEMBERSHIP NO:035810

For RODI DABIR & CO

**CHARTERED ACCOUNTANTS** 

FRN: 108846W

\* (FRN 108846W) \*

Place: Bengaluru Date: 08.05.2024



	STANDALONE FINANCIAL RESULTS F				(₹.in Crore) YEAR ENDED		
SI.			JARTER ENDED			(AUDITED)	
	PARTICULARS	(AUDITED)	(REVIEWED)	(AUDITED) 31-03-2023	(AUDITED) 31-03-2024	31-03-2023	
		31-03-2024	31-12-2023	23,909.80	1,08,687.93	84,424.78	
1	INTEREST EARNED (a)+(b)+(c)+(d)	28,807.35	28,038.83	17,537.70	78,188.44	61,356.58	
	(a) Interest/discount on advances/bills	20,863.69	19,893.56	5,263.55	22,672.52	19,532.08	
	(b) Income on Investments	5,901.92	5,775.05				
	(c) Interest on balances with Reserve Bank of India & Other Inter-Bank Funds	1,012.03	968.04	981.28 127.27	4,246.08 3,580.89	2,950.20 585.92	
	(d) Others	1,029.71	1,402.18	4,775.17	18,966.44	18,762.20	
2	Other Income	5,217.83	4,295.10	28,684.97	1,27,654.37	1,03,186.98	
3	TOTAL INCOME (1+2)	34,025.18	32,333.93		72,121.99	52,989.49	
4	Interest Expended	19,227.15	18,621.73	15,293.01	26,119.79	22,481.48	
5	Operating Expenses (i)+(ii)	7,410.57	6,906.67	6,139.72	16,434.18	13,743.83	
	(i) Employees Cost	4,458.41	4,533.33	3,726.45	10,434.10	13,743.00	
	(ii) Other Operating Expenses ( All items exceeding 10% of the total expenditure excluding interest expenditure may be shown separately)	2,952.16	2,373.34	2,413.27	9,685.61	8,737.65	
6	TOTAL EXPENSES ((4+5) excluding Provisions & Contingencies)	26637.72	25,528.40	21,432.73	98,241.78	75,470.97	
7	Operating Profit before Provisions and Contingencies (3-6)	7,387.46	6,805.53	7,252.24	29,412.59	27,716.01	
8	Provisions (Other than Tax) and Contingencies	2,481.82	1,898.91	3,094.95	9,707.61	13,543.01	
_	of which provisions for Non-performing assets	2,279.89	2,106.89	2,399.24	9,005.22	9,737.55	
9	Exceptional items	-	_	-	<b>발</b> 7		
10	Profit (+) / Loss (-) from Ordinary Activities before tax		4 000 00	4 457 20	19,704.98	14,173.00	
	(7-8-9)	<b>4,905.64</b> 1,148.41	<b>4,906.62</b> 1,250.50	<b>4,157.29</b> 982.55	5,150.65	3,569.24	
11	Tax expense	1,140.41					
12	tax (10-11)	3757.23	3,656.12	3,174.74	14,554.33	10,603.7	
13	Extraordinary items (net of tax expense)	-	0.050.40	3,174.74	14,554.33	10,603.7	
14	Net Profit (+) / Loss (-) for the period (12-13)	3757.23	3,656.12				
15	share-Rs.10/-)	1,814.13	1,814.13	1,814.13	1,814.13 <b>76,036.15</b>	1,814.13 <b>64,318.0</b>	
16	Nego: 100					AND EDITOR	
17				00.000/	62.93%	62.93	
	(i) Percentage of shares held by Government of India	62.93%	62.93%				
	(ii) Capital Adequacy Ratio - Basel III	16.28%	15.78%		The state of the s	16.68	
==	(a) Common Equity Tier I Ratio	11.58%	11.28%	11.59%		11.59	
	(b) Additional Tier 1 Ratio	2.37%	2.10%	2.19%	2.37%	2.19	
	(iii) Earnings per Share (EPS)						
	a) Basic and diluted EPS before Extraordinary items (net of tax expense) for the period, for the year to date and for the previous year (Quarter numbers are not anualised)	20.71	20.15	17.50	80.23	58.4	
	b) Basic and diluted EPS after Extraordinary items (net of tax expense) for the period, for the year to date and for the previous year (Quarter numbers are not anualised)	20.71	20.15	17.50	80.23	58.4	
	(iv) NPA Ratios		البحر المحروب	MOINE AND	40.004.55	46 450 5	
-	(a) Amount of Gross Non Performing Assets	40,604.57			40,604.57	46,159.5	
	(b) Amount of Net Non Performing Assets	11,822.83				14,349.3 5.35	
	(c) Percentage of Gross Non Performing Assets	4.239					
	(d) Percentage of Net Non Performing Assets	1.279				1000000	
	(v) Return on Assets (Annualised)	1.03%		The state of the s		100	
_	(vi) Debt Equity Ratio	0.5					
-	(vii) Total Debts to Total Assets Ratio	3.86%	6.02%	6 4.32%	3.86%	4.3	
	(viii) Capital Redemption Reserve/ Debenture Redemption Reserve			NOT APPLIC	THE TOP I		
-	(ix) Outstanding Redeemable Preference Shares			NOT APPLIC		1 2 100 00	
	(x) Operating Margin (%)	21.719		1 1 70	Man 4.23.04%		
-	(xi) Net Profit Margin (%)	11.049					
		71,828.80	70,893,01	00 107 2	74 0000		

FRN: 0051205

FRN: 003917N

FRN:

3)8085E

Barrered Account

rered Accoun



STANDALONE SEGMENT REPORTING FOR THE QUARTER AND YEAR ENDED 31ST MARCH 2024

(₹. in crore)

						(C. III CI OIE
		QU	ARTER ENDED		YEAR E	
USINE	ESS SEGMENTS	(AUDITED)	(REVIEWED)	(AUDITED)	(AUDITED)	(AUDITED)
		31-03-2024	31-12-2023	31-03-2023	31-03-2024	31-03-2023
(1)	Segment Revenue				We have to some	
	Treasury Operations	6,791.53	6,100.38	5,123.54	24,628.54	21,972.70
b	Retail Banking Operations	16,165.11	15,650.69	13,691.04	60,866.82	48,303.28
	i) Digital Banking	0.63	0.44	0.11	1.55	0.15
	ii) Other Retail Banking	16,164.48	15,650.25	13,690.93	60,885.27	48,303.13
	Wholesale Banking Operations	11,068.54	10,582.86	9,870.39	42,159.01	32,911.00
d	Life Insurance Operation	-		•	*	
	Other Banking Operation		88	97		
	Unallocated		12			
	Total	34,025.18	32,333.93	28,684.97	1,27,654.37	1,03,186.9
	Less: Inter Segment Revenue			=27		
	Income from operations	34,025.18	32,333.93	28,684.97	1,27,654.37	1,03,186.9
	Segment Results	04,020.10				
		1,310.23	1,210.76	863.58	4,659.01	4,632.9
а	Treasury Operations		3,994.77	3,407.21	16,454.35	11,558.0
b	Retail Banking Operations	4,450.96			(4.31)	(2.6
	i) Digital Banking	(1.02)	(1.10)	(1.26)		11,560.7
	ii) Other Retail Banking	4,451.98	3,995.87	3,408.47	16,458.66	
С	Wholesale Banking Operations	(855.55)	(298.91)	(113.50)	(1408.38)	(2017.9
d	Life Insurance Operation	(A)		280		
е	Other Banking Operations		-	<b></b>		
	Total	4,905.64	4,906.62	4,157.29	19,704.98	14,173.0
	Unallocated Income/Expenses (including		2	=	349	
	Provisions and contingencies)					
	Total Profit Before tax	4,905.64	4,906.62	4,157.29	19,704.98	14,173.
	Income tax	1148.41	1,250.50	982.55	5,150.65	3,569.
-	Net Profit/(Loss)	3,757.23	3,656.12	3,174.74	14,554.33	10,603.
121	Segment Assets					
(3)		4,08,277.75	403736.62	3,70,108.00	4,08,277.75	3,70,108.
а	Treasury Operations	5,28,695.36	5,04,920.02	4,41,612.80	5,28,695.36	4,41,612.
b	Retail Banking Operations		13.57	3.44	23.43	3.
	i) Digital Banking	23.43	50-0500	4,41,609.36	5,28,671.93	4,41,609.
	ii) Other Retail Banking	5,28,671.93	5,04,906.45			4,81,284.
C	Wholesale Banking Operations	5,20,333.99	5,22,878.95	4,81,284.78	5,20,333.99	4,01,204.
d	Life Insurance Operation	•	(A)		160	
е	Other Banking Operations					
f	Unallocated	34,233.62	37,549.91	52,726.67	34,233,62	52,726.
	Total Assets	14,91,540.72	14,69,085.50	13,45,732.25	14,91,540.72	13,45,732.
(4)	Segment Liabilities					
a	Treasury Operations	3,79,860.28	3,69,124.40	3,40,422.87	3,79,860.28	3,40,422
b	Retail Banking Operations	4,76,773.55	4,62,114.07	4,15,293.01	4,76,773.55	4,15,293
U		17.89	13.89	6.51	17.89	6
	i) Digital Banking	4,76,755.66	4,62,100.18	4,15,286.50	4,76,755.66	4,15,286
	ii) Other Retail Banking	5,15,776.21	5,22,784.71	4,79,259.30	5,15,776.21	4,79,259
С	Wholesale Banking Operations			4,70,200.00	0,10,1101	
d	Life Insurance Operation	•		-	1-	-
е	Other Banking Operations		-	07.110.00		37,149
f	Unallocated	32,176.08	30,682.50	37,149.88	32,176.08	
	Total Liabilities	14,04,586.12	13,84,705.68	12,72,125.06	14,04,586.12	12,72,125
(5)	Capital Employed					7850
a	Treasury Operations	28,417.47	34,612.22	29,685.13	28,417.47	
b	Retail Banking Operations	51,921.81	42,805.95	26,319.79	51,921.81	
	i) Digital Banking	5.54	(0.32)	(3.07)	5.54	(3
_	ii) Other Retail Banking	51,916.27	42,806.27	26,322.86	51,916.27	26,322
	Wholesale Banking Operations	4,557.78	94.24	2025.48	4,557.78	2025
c		4,001.10		-		
d	Life Insurance Operation				7.5%	
е	Other Banking Operations	2.057.54	6,867,41	15,576.79	2,057.54	15,576
ſ	Unallocated	2,057.54	84,379.82	73,607.19	86,954.60	
	Total Capital Employed	86,954.60	84,379.62	13,001.19	60,354.00	10,001
			HADEE ENG		VEAD	ENDED
			UARTER ENDE			ENDED
	GEOGRAPHICAL SEGMENTS	(AUDITED)	(REVIEWED) 31-12-2023	(AUDITED) 31-03-2023	(AUDITED) 31-03-2024	31-03-20
	Paraco Status	31-03-2024	31-12-2023	31-03-2023	4404-00-10	U,-00-20
200	Revenue	00.041.55	20 754 27	27,252.17	1,21,217.24	99,353
(1)		32,344.65	30,751.37			
(1) a	Domestic				6,437.13	3,83
- 1	Domestic International	1,680.53	1,582.56			
а			1,582.56 32,333.93		1,27,654.37	
a b	International Total	1,680.53			1,27,654.37	1,03,18
a b (2)	International Total Assets	1,680.53		28,684.97	1,27,654.37	1,03,18
a b	International Total	1,680.53 34,025.18	32,333.93	28,684.97	1,27,654.37	1,03,180

Notes on Segment Reporting:
As per RBI guidelines and in compliance with the applicable Accounting Standards, the Bank has classified "Treasury Operations". Retail Banking Operations", "Notes are Banking Operations", "Life Insurance Operations" and "Other Banking Operations" as primary business segments and "Omerstic" and "International" as secondary/geographic segments for the purpose of compliance with AS-17 on Segment Reporting issued by ICAI.

"As per RBI Circular DOR.AUT.REC.12/22.01.001/2022-23 dated April 7, 2022 on establishment of Digital Banking Units (DBUs), the RBI has prescribed reporting of Digital Banking Segment as a sub-segment of Retail Banking Segment under Accounting Standard -17 "Segment Accounting". During the year ended March 31, 2023, the Bank has commenced operations at six DBUs and the segment information disclosed above is related to the said DBUs.

- Segment revenue represents revenue from external customers.

Segment revenue represents revenue from control costoring and the control of the segment.

Capital employed for each segment has been allocated proportionate to the assets of the segment.

Figures of the previous period have been regrouped/reclassified wherever considered necessary to conform to current period. classification.















# CONSOLIDATED FINANCIAL RESULTS FOR THE QUARTER AND YEAR ENDED 31ST MARCH 2024

		OUA	RTER ENDED		YEAR EN	(₹. in Crore)
SI.		(AUDITED)	(REVIEWED)	(AUDITED)	(AUDITED)	(AUDITED)
No.	PARTICULARS	31-03-2024	31-12-2023	31-03-2023	31-03-2024	31-03-2023
		29,286.12	28,492.24	24,304.22	1,10,518.76	85,884.72
1	INTEREST EARNED (a)+(b)+(c)+(d)	20,877.10	19,888.78	17,565.04	78,205.67	61,371.79
	(a) Interest/discount on advances/bills	6,383.35	6,232.77	5,661.50	24,517.19	21,003.66
	(b) Income on Investments		===			
	(c) Interest on balances with Reserve Bank of India &	1,032.28	943.97	983.99	4,249.46	2,961.62
_	Other Inter-Bank Funds	993.39	1,426.72	93.69	3,546.44	547.65
2	(d) Others	8,098.02	7,137.94	7,469.82	28,646.18	25,325.04
	Other Income	37,384.14	35,630.18	31,774.04	1,39,164.94	1,11,209.76
3	TOTAL INCOME (1+2)	19,226.09	18,620.26	15,291.84	72,117.59	52,990.06
4	Interest Expended	10,714.31	10,102.30	9,155.86	37,336.86	30,245.42
5	Operating Expenses (i)+(ii)	4,649.75	4,695.54	3,841.10	17,112.27	14,292.75
	(i) Employees Cost	4,049.73	4,000.04	0,011.10	,	
	(ii) Other Operating Expenses (All items exceeding 10% of the total expenditure excluding interest expenditure may be shown separately)	6,064.56	5,406.76	5,314.76	20,224.59	15,952.67
6	TOTAL EXPENSES ((4+5) excluding Provisions & Contingencies)	29,940.40	28,722.56	24,447.70	1,09,454.45	83,235.48
7	Operating Profit before Provisions and Contingencies (3-6)	7,443.74	6,907.62	7,326.34	29,710.49	27,974.28
8	Provisions (Other than Tax) and Contingencies	2,483.68	1,899.03	3,097.61	9,710.93	13,547.62
	of which provisions for Non-performing assets	2,282.11	2,106.89	2,402.07	9,007.35	9,739.16
9	Exceptional items				-	-
10	Profit (+) / Loss (-) from Ordinary Activities before tax (7-8-	4,960.06	5,008.59	4,228.73	19,999.56	14,426.66
	9)	1,166.85	1,270.33	995.89	5,217.20	3,618.86
11	Tax expense					40 007 00
12	Net Profit (+) / Loss (-) from Ordinary Activities after tax (10-11)	3,793.21	3,738.26	3,232.84	14,782.36	10,807.80
13	Extraordinary items (net of tax expense)				14,782.36	10,807.80
14	Net Profit (+) / Loss (-) for the period (12-13)	3,793.21	3,738.26	3,232.84		536.79
15	Add: Share of Earnings in Associates	197.49	88.29	130.81	618.56 122.35	89.84
16	Less: Minority Interest	38.94	36.34	27.14	122.33	- 7.752 C.750 WESC
17	Net Profit (+) / Loss(-) after Minority Interest (14+15-16)	3,951.76	3,790.21	3,336.51	15,278.57	11,254.75
18	Paid up Equity Share Capital (Face Value of each share-Rs.10/-)	1,814.13	1,814.13	1,814.13	1,814.13	1,814.13
19	Reserves excluding Revaluation Reserves	V Venter and			81,200.60	68,750.39
20						00.000/
	(i) Percentage of shares held by Government of India	62.93%				62.93%
	(ii) Capital Adequacy Ratio - Basel III	16.33%				16.73%
	(a) Common Equity Tier I Ratio	11.65%	11.33%			11.65%
	(b) Additional Tier 1 Ratio	2.36%	2.10%	2.19%	2.36%	2.19%
-	(iii) Earnings per Share (EPS)					
	a) Basic and diluted EPS before Extraordinary items (ne of tax expense) for the period, for the year to date and fo the previous year (Quarter numbers are not anualised)	t r 21.78	20.89	18.39	84.22	62.04
	b) Basic and diluted EPS after Extraordinary items (net of tax expense) for the period, for the year to date and for the previous year (Quarter numbers are not anualised)	f r 21.78	20.8	18.39	84.22	62.04
	(iv) NPA Ratios				46.000.10	10.010.5
	(a) Amount of Gross Non Performing Assets	40,657.18				
	(b) Amount of Net Non Performing Assets	11,831.26		14,356.16		
	(c) Percentage of Gross Non Performing Assets	4.23%				
-	(d) Percentage of Net Non Performing Assets	1.279				
-	(v) Return on Assets (Annualised)	1.05%	6 1.019	6 1.02%	1.03%	0.85%













## केनरा वैक Canara Bank 🕸

Trospe Syndicate

(Head Office : Bengaluru - 2)
CONSOLIDATED SEGMENT REPORTING FOR THE QUARTER AND YEAR ENDED 31ST MARCH 2024

		Q	UARTER ENDED		YEAR EN	
	BUSINESS SEGMENTS	(AUDITED)	(REVIEWED)	(AUDITED)	(AUDITED)	(AUDITED)
		31-03-2024	31-12-2023	31-03-2023	31-03-2024	31-03-2023
1)	Segment Revenue					01.070.7
a .	Treasury Operations	6,791.53	6,100.38	5,123.55	24,628.54	21,972.7
)	Retail Banking Operations	16,421.08	15,605.49	14,232.94	60,870.89	48,055.0
	i) Digital Banking	0.63	0.44	0.11	1.55 60,869.34	48,054.9
	ii) Other Retail Banking	16,420.45	15,605.05	14,232.83 10,227.23	42,161.81	32,741.8
2	Wholesale Banking Operations	11,246.54	10,553.50 3,370.81	2,190.32	11,503.70	8,440.0
1	Life Insurance Operation	2,924.99	3,370.01	2,190.32	11,005.70	0,410.0
3	Other Banking Operation					
ſ	Unallocated		05 000 40	31,774.04	1,39,164.94	1,11,209.7
	Total	37,384.14	35,630.18	31,774.04	1,35,104.54	1,11,200.
	Less: Inter Segment Revenue	-			4 00 404 04	1,11,209.7
	Income from operations	37,384.14	35,630.18	31,774.04	1,39,164.94	1,11,209.
2)_	Segment Results				1 050 00	4 600
a	Treasury Operations	1,310.22	1,210.76	863.59	4,659.00	4,632.9
D	Retail Banking Operations	4,492.03	4,058.29	3,426.21	16,652.59	11,649.
	i) Digital Banking	(1.02)	(1.10)	(1.26)	(4.31)	(2.6
	ii) Other Retail Banking	4,493.05	4,059.39	3,427.47	16,656.90	11,652.
С	Wholesale Banking Operations	(865.28)	(303.20)	(99.40)	(1425.35)	(1955.6
d	Life Insurance Operation	23.09	42.74	38.33	113.32	99.8
e	Other Banking Operations	2			40.000.00	44.400
	Total	4,960.06	5,008.59	4,228.73	19,999.56	14,426.
	Unallocated Income/Expenses (including Provisions and		-			÷
	contingencies)					22.22
	Total Profit Before tax	4,960.06	5,008.59	4,228.73	19,999.56	14,426.
	Income tax	1,166.85	1,270.33	995.89	5,217.20	3,618.
	Net Profit/(Loss)	3,793.21	3,738.26	3,232.84	14,782.36	10,807.
	ADD: Share of Earnings in	197.49	88.29	130.81	618.56	536.
_	Associates	38.94	36.34	27.14	122.35	89.8
_	Less: Minority Interest	38.94	30.34	27.14	122.00	
	Consolidated Profit (+) / Loss(-) after Minority Interest	3,951.76	3,790.21	3,336.51	15,278.57	11,254.
3)	Segment Assets				1 00 077 75	2 70 400
a	Treasury Operations	4,08,277.75	4,03,736.62	3,70,108.00	4,08,277.75	3,70,108
b	Retail Banking Operations	5,28,695.36	5,04,920.02	4,41,612.80	5,28,695.36	4,41,612
	i) Digital Banking	23.43	13.57	3,44	23,43	3
	ii) Other Retail Banking	5,28,671.93	5,04,906.45	4,41,609.36	5,28,671.93	4,41,609
c	Wholesale Banking Operations	5,20,333.99	5,22,878.95	4,81,284.78	5,20,333.99	4,81,284
d	Life Insurance Operation	38,750.83	36,458.98	31,309.95	38,750.83	31,309
е	Other Banking Operations			.581		
f	Unallocated	38,959.71	41,956.61	56,714.03	38,959.71	56,714
	Total Assets	15,35,017.64	15,09,951.18	13,81,029.56	15,35,017.64	13,81,029
(4)	Segment Liabilities					
a	Treasury Operations	3,79,860.28	3,69,124.40	3,40,422.87	3,79,860.28	3,40,422
b	Retail Banking Operations	4,76,773.55	4,62,114.07	4,15,293.01	4,76,773.55	4,15,293
~	i) Digital Banking	17.89	The second secon	6.51	17.89	6
-	ii) Other Retail Banking	4,76,755.66		4,15,286.50	4,76,755.66	4,15,286
С	Wholesale Banking Operations	5,15,776.21		4,79,259.30	5,15,776.21	4,79,259
d	Life Insurance Operation	37,331.95		29,956.89	37,331.95	29,956
e	Other Banking Operations	57,007.00	-	*	:0:	
f	Unallocated	32,141.97	30,620.20	37,139.95	32,141.97	37,139
1	Total Liabilities	14,41,883.96		13,02,072.02	14,41,883.96	13,02,072
15.		14,41,000.00	141.01100110	,,		
(5)		28,417.47	34,612.22	29,685.13	28,417.47	29,685
a	Treasury Operations			26,319.79		26,319
b	Retail Banking Operations	51,921.81			51,521.01	20,513
	i) Digital Banking	5.54		(3.07) 26,322.86		26,32
	ii) Other Retail Banking	51,916.27				2,02
C	Wholesale Banking Operations	4,557.78				1,35
d	Life Insurance Operation	1,418.88	1,401.66	1,000.00	1,410.00	1,00
е	Other Banking Operations	0.047.7	44 000 44	10 574 00	6,817.74	19,57
f	Unallocated	6,817.74				
	Total Capital Employed	93,133.68				ENDED
	GEOGRAPHICAL SEGMENTS	(AUDITED)	(REVIEWED)	(AUDITED)	(AUDITED)	(AUDITED
(1)	Revenue	31-03-2024	31-12-2023	31-03-2023	31-03-2024	31-03-202
a		35,695.3	34,040.05	30,332.09	1,32,696.85	1,07,34
b	International	1,688.70				
U	Total	37,384.1				
10		07,004.1	30,000.10	3,1,1,1,0		
(2)	Executive and the second secon	14,22,643.3	5 13,93,768.98	12,63,546.93	14,22,643.35	12,63,54
а		1,12,374.2		9 10 10 10 10 10 10 10 10 10 10 10 10 10		
b					1, 12,01 7.20	1 11.11.1

As per RBI guidelines and in compliance with the applicable Accounting Standards, the Bank has classified "Treasury Operations", "Retail Banking Operations", "Wholesale Banking Operations", "Life Insurance Operations" and "Other Banking Operations" as primary business segments and "Domestic" and "International" as secondary/geographic segments for the purpose of compliance with AS-17 on Segment Reporting issued by ICAI.

As per RBI Circular DOR.AUT.REC.12/22.01.001/2022-23 dated April 7, 2022 on establishment of Digital Banking Units (DBUs), the RBI has prescribed reporting of Digital Banking Segment as a sub-segment of Retail Banking Segment under Accounting Standard -17 "Segment Accounting". During the year ended March 31, 2023, the Bank has commenced operations at six DBUs and the segment information disclosed above is related to the said DBUs.

2 Segment revenue represents revenue from external customers.

3 Capital employed for each segment, has been allocated proportionate to the assets of the segment.

4 Figures of the previous period have been regrouped/reclassified wherever considered necessary to confoun to current sepond classification.









STATEMEN'	T OF ASSETS	AND LIABILIT	TES		
				(₹. in crore)	
PARTICULARS	Stand	alone	Consolidated		
	As on	As on	As on	As on	
	31.03.2024	31.03.2023	31.03.2024	31.03.2023	
	(AUDITED)	(AUDITED)	(AUDITED)	(AUDITED)	
CAPITAL AND LIABILITIES					
CAPITAL	1814.13	1814.13	1814.13	1814.13	
RESERVES AND SURPLUS	85140.46	71793.05	90319.10	76239.62	
MINORITY INTEREST	/ <del>-</del>	-	1000.43	903.79	
DEPOSITS	1312366.61	1179218.61	1312242.47	1179086.48	
BORROWINGS	57592.28	58089.79	57537.56	58073.17	
OTHER LIABILITIES AND PROVISIONS	34627.24	34816.67	72103.95	64912.37	
TOTAL	1491540.72	1345732.25	1535017.64	1381029.56	
ASSETS					
CASH & BALANCES WITH RESERVE BANK OF INDIA	71068.18	54988.45	71134.88	55045.29	
BALANCES WITH BANKS AND MONEY AT CALL AND SHORT NOTICE	79691.54	86434.75	80029.81	86657.53	
INVESTMENTS	357454.42	319038.45	399207.00	352892.65	
ADVANCES	931612.83	830672.55	931786.58	830929.18	
FIXED ASSETS	12228.17	10230.67	12330.96	10333.96	
OTHER ASSETS	39485.58	44367.38	40528.41	45170.95	
TOTAL	1491540.72	1345732.25	1535017.64	1381029.56	















# Notes forming part of Standalone and Consolidated Financial Results for the quarter and year ended 31.03.2024.

- 1. The above financial results have been reviewed by the Audit Committee of the Board and approved by the Board of Directors in their respective meetings held on 08.05.2024. The results have been audited by the Statutory Central Auditors of the Bank and in compliance with the guidelines issued by the Reserve Bank of India and as per the requirements of SEBI (Listing Obligations and Disclosure Requirements) Regulations, 2015 as amended.
- 2. The above financial results for the quarter and year ended 31.03.2024 have been arrived at after considering Provision for Standard Assets (including Covid-19 related Provisions), Non-performing Assets, Restructured Assets, Stressed Sector Accounts, Unhedged Foreign Currency Exposure, Income tax, Deferred tax, Depreciation on Investments and Fixed Assets, Employee Benefits, Other necessary Provisions and Contingencies as per RBI's specific directions, judicial pronouncements and applicable Accounting Standards issued by the Institute of Chartered Accountants of India.

The Bank has applied its significant accounting policies in the preparation of these financial results that are consistent with those followed in the previous annual financial statements for the year ended on 31.03.2023.

- 3. The consolidated financial results are prepared in accordance with Accounting Standard 21 on "Accounting for Consolidated Financial Statements", Accounting Standard 23 on "Accounting for Investment in Associates", using equity method for associates and proportionate method for subsidiaries and Accounting Standard 27 on "Financial Reporting of Interest in Joint Ventures" issued by the Institute of Chartered Accountants of India and guidelines issued by the RBI.
- 4. In accordance with SEBI regulations, for the purpose of consolidated financial results for quarter and year ended 31.03.2024, minimum eighty percent (80%) of each of consolidated revenue, assets and profits have been subjected to audit.
- The Consolidated Financial Statement (CFS) of the Group comprises the results of the following 8 (Eight) Subsidiaries, 5 (Five) Associates including 4 (Four) Regional Rural Bank (RRBs).

SI No	Name of Company	Type of Incorporation	Country of Incorporation	Percentage of Ownership Interest
1	Canbank Venture Capital Fund Ltd	Subsidiary	India	100%















SI No	Name of Company	Type of Incorporation	Country of Incorporation	Percentage of Ownership Interest
2	Canbank Financial Services Ltd	Subsidiary	India	100%
3	Canara Bank Securities Ltd	Subsidiary	India	100%
4	Canbank Factors Ltd	Subsidiary	India	70%
5	Canbank Computer Services Ltd	Subsidiary	India	69.14%
6	Canara Robeco Asset Management Company Ltd	Subsidiary	India	51%
7	Canara HSBC Life Insurance Company Ltd	Subsidiary	India	51%
8	Canara Bank (Tanzania) Ltd	Subsidiary	Tanzania	100%
9	Canfin Homes Ltd	Associate	India	29.99%
10	Karnataka Gramin Bank	Associate	India	35%
11	Kerala Gramin Bank	Associate	India	35%
12	Andhra Pragati Grameena Bank	Associate	India	35%
13	Karnataka Vikas Grameena Bank	Associate	India	35%

Higher Education Financing Agency (HEFA) is a joint venture of MHRD, Government of India (90.91%) and Canara Bank (9.09%) for financing towards creation of capital assets in premier educational institutions in India. HEFA is registered under Section 8 (Not-for-profit) under the Companies Act 2013 as a Union Govt company and as Non–deposit taking NBFC with RBI.

Since there is no right over the profits of Section 8 Company and considering the long term restrictions over transfer of funds by HEFA, the financials of the HEFA has not been considered in Consolidated Financial Statements of the Bank.

6. In accordance with RBI circular no. DBR.No.BP. BC.18/21.04.048/2018-19 dated 01.01.2019,DOR.No.BP.BC.34/21.4.048/2019-20 dated 11.02.2020 and DOR.No. BP.BC/4/ 21.04.048/ 2020-21 dated 06.08.2020, on "Relief for MSME borrowers either exempted or registered under Goods and Service Tax (GST)", the details of MSME Restructured Accounts as on 31.03.2024 is as under:

Number of Accounts Restructured	Amount as on 31.03.2024 (₹. in crore)
21405	1251.78













- 7. As per RBI Letters No DBR.No.BP.15199/21.04.048/2016-17 and DBR. No.BP.BC. 1941/21.04.048/2017-18 dated June 23,2017 and August 28, 2017 respectively, for the accounts covered under the provisions of Insolvency and Bankruptcy Code (IBC), the Bank is holding total provision of ₹ 5779.74 crore (100% of total outstanding of ₹ 5779.74 crore) as on 31.03.2024.
- 8. Based on the available financial statements and the declaration from borrowers, the Bank has estimated the liability towards Unhedged Foreign Currency Exposure to their constituents in terms of RBI Circular DOR.MRG.REC.76/00-00-007/2022-23 dated 11.10.2022 and holds a provision of ₹6.60 Crore as on 31.03.2024.
- 9. In terms of RBI circular no. DOR.AUT.REC.12|22.01.001 /2022-23 dated April 7, 2022 on establishment of Digital Banking Units (DBUs) and reporting of Digital Banking Segment as a sub-segment of Retail Banking Segment under Accounting Standard 17 "Segment Reporting", Bank has reported Digital Banking Segment as a sub-segment of Retail Banking Segment.
- 10. Details of Priority Sector Lending Certificate (PSLC) purchased and sold are as under:

Particulars	<b>Units</b> (in numbers)	Commission Paid/Earned (₹ in crore)
PSLC-Purchased		
During Q4	₩.	-
Cumulative FY 2023-24	#1	#
PSLC-Sold		
During Q4	2800	4.76
Cumulative FY 2023-24	322800	1557.31

- 11. Provision Coverage Ratio of the Bank as on 31.03.2024 is 89.10% on standalone basis.
- 12. In accordance with the RBI guidelines, the Banks are required to make consolidated Pillar 3 disclosures including Leverage Ratio, Liquidity Coverage Ratio and Net Stable Funding Ratio (NSFR) under the Basel III framework. These disclosures will be made available at the following link at our Bank's website"www.canarabank.com".

"https://canarabank.com/User\_page.aspx?menulevel=5&menuid=5&CatID=7".

These disclosures have not been subjected to audit by the auditors.

13. Details of loans transferred /acquired during the year ended 31.03.2024 under the RBI Master Direction on transfer of loan exposures dated 24.09.2021 are given below: -











- a) Bank has not transferred/acquired any Loans not in default during the year ended 31.03.2024.
- b) The Bank has not acquired any Stressed Loans (NPAs)/ Special Mentioned Accounts (SMA) during the year ended 31.03.2024.
- c) Details of Stressed Loans (NPAs) transferred during the year ended 31.03.2024

(₹ in Crore)

Particulars	To ARCs	To permitted Transferees	To Other Transferees (Please Specify)
No of Accounts	12		
Aggregate principal outstanding of loans transferred	2850.31		
Weighted average residual tenor of the loans transferred	Ē		۸
Net book value of the loans transferred (at the time of transfer)	2850.31		
Aggregate consideration	915.97		
Additional consideration realized in respect of accounts transferred in earlier years	<b>-</b> 0		Ξ

d) Distribution of the SRs held by the Bank across the various categories of Recovery Ratings assigned to such SRs by the credit rating agencies as on 31.03.2024 is given as under:

Recovery Rating Band	Book Cost (₹. in crore)
RR1	143.08
RR1+	0.01
RR2	45.05
RR3	20.89
RR4	) en
RR5	172.42
NR	726.34
Rating Withdrawn	
Total	1107.79

e) Quantum of excess provision reversed to the P & L account on account of sale of stressed loans: ₹371.67 Cr















14. As per the RBI Circular DBR. No. BP. BC. 45/21.04.048/2018-19 dated 07.06.2019 on prudential framework for Resolution of Stressed Assets, Bank holds an additional provision of ₹832.11 crores in 10 accounts as detailed below.

(₹ in crore)

Amount of Ioans impacted by RBI Circular (a)	Amount of loans to be classified as NPA (b)	Amount of loans as on 31.03.2024 out of (b) classified as NPA (c)	Provision held as on 31.03.2023 (d)	Additional provision/ (Reversal) made during year ended 31.03.2024 (e)	Provision held as on 31.03.2024 (f)
4352.02	4352.02	4352.02	1413.64	-581.53	832.11

- 15. During the year ended 31.03.2024, Bank has issued Basel III Compliant Additional Tier I Bonds aggregating to ₹3403 Crore through private placement and redeemed of ₹2500 Crore Basel III Compliant Tier II Bonds due to maturity.
- 16. The current tax expenses and deferred tax expenses are determined in accordance with the provisions of the Income Tax Act, 1961 and as per the Accounting Standard 22-"Accounting for Taxes on Income" issued by the Institute of Chartered Accountants of India respectively after taking into account taxes paid at the foreign offices, which are based on the tax laws of respective jurisdictions.
- 17.As per RBI Master Direction No RBI/DOR/2021-22/83 DOR.ACC.REC.No.45/21.04.018/2021-22 dated 30.08.2021 (updated as on 25.10.2023) on financial statements -Presentation and Disclosures, divergence in the asset classification and provisioning, Banks should disclose divergences, if either or both of the following conditions are satisfied:
  - (a) the additional provisioning for NPAs assessed by RBI as part of its supervisory process exceeds five per cent of the reported profit before provisions and contingencies for the reference period, and
  - (b) the additional Gross NPAs identified by RBI as part of its supervisory process exceed five percent of the published incremental Gross NPAs for the reference period.

(Revised from 10 per cent for disclosures required to be made in the financial statements up to the year ended 31.03.2024 to 5 per cent for disclosures required to be made in the financial statements for the year ended 31.03.2024 and onwards)

Divergences are within threshold limits in the Bank as specified above. Hence, no disclosure is required with respect to RBI's annual supervisory process for FY 2022-

23.











Page 6 of 10<sup>8846W</sup>)



18. Details of resolution plan implemented under Resolution Framework for Covid 19 related stress as per RBI Circular dated 06.08.2020 (RF 1.0) and 05.05.2021(RF 2.0) as on 31.03.2024 are given below.

(₹. in crore)

Type of Borrower	Exposure to accounts classified as Standard consequent to implementation of resolution plan – Position as at the end of the previous half-year (A)	Of (A), aggregate debt that slipped into NPA during the half-year	Of (A) amount written off during the half- year	Of (A) amount paid by the borrowers during the half-year	Exposure to accounts classified as Standard consequent to implementation of resolution plan – Position as at the end of this half-year
Personal Loan	8350.07	285.20	4.82	1103.89	7462.08
Corporate Persons*	2280.90	·-		63.86	2343.82
MSMEs	3693.13	477.74	3.07	725.67	2675.04
Others	980.03	66.33	0.22	207.74	764.92
Total	15304.13	829.27	8.11	2101.16	13245.86

- \* As defined in Section 3(7) of the Insolvency and Bankruptcy Code 2016.
- 19. There were 3 borrower accounts having an aggregate exposure of ₹14.59 crore, where resolution plans had been implemented under RBI's Resolution Framework 1.0 dated August 6, 2020 and as modified under RBI's Resolution Framework 2.0 dated May 5, 2021.
- 20. Other income includes profit/loss on sale of assets, profit/loss on revaluation of investments (net), earnings from foreign exchange and derivative transactions, recoveries from accounts previously written off, dividend income etc.
- 21. During the year ended 31.03.2024, the Reserve Bank of India has levied / imposed a penalty of ₹ 3.24 Crore & the same was paid to RBI.
- 22. Pursuant to RBI circular RBI/2023-24/90 DOR.STR.REC.58/21.04.048/2023-24 dated 19.12.2023 in respect of Investment in Alternate Investment Fund (AIF), a provision of ₹11.57 Crores has been made during the quarter/year ended 31.03.2024.
















23. As per RBI guidelines, DOR.ACC.REC.No.91/21.04.018/2022-23 dated December 13,2022, the details of the item under Schedule 14 i.e. Other Income exceeding 1% of the total Assets/ Total income is as under:

For year ended 31.03.2024	Item under the Subhead/ Head	₹. in Crore	%
Any Item under the subhead "Miscellaneous Income under the	Write Back in Technical Written Off Accounts	5767.64	4.52%
head "Schedule14- Other Income"	Other Misc Income (mainly PSLC Comm)	3947.33	3.09%
exceeds one percent of the total income.	Service Charges	3055.48	2.39%
total income.	Commission on Card Services	1578.06	1.24%

24. Number of Investors' complaints received and disposed-off during the quarter ended 31.03.2024.

ded 51.05.2024.	
Pending at the beginning of the quarter	NIL
Received during the quarter	85
Resolved during the quarter	85
Lying unresolved at the end of the quarter	NIL
	Pending at the beginning of the quarter  Received during the quarter  Resolved during the quarter

25. Figures for the corresponding periods have been regrouped/reclassified wherever considered necessary. The figures of the last quarter in each of the financial years are the balancing figures between audited figures in respect of the full financial year and the published year to date figures up to the end of the third quarter of the respective financial year.















26. The Board of Directors has recommended a dividend of ₹16.10 per equity share with face value of ₹10 (20.07% of Net Profit) for the year ended on 31.03.2024 subject to requisite approvals.

SHEIKH MOHD. WASEEM **DIVISIONAL MANAGER** 

DEEPAK KUMAR JENA DIVISIONAL MANAGER

DEEPESH DEVCHAND DEDHIA ASST GENERAL MANAGER

AMIT MITTAL DEPUTY GENERAL MANAGER

S K MAJUMDAR CHIEF GENERAL MANAGER & GCFO

BHAVENDRA KUMAR EXECUTIVE DIRECTOR HARDEEP SINGH AHLUWALIA EXECUTIVE DIRECTOR

EXECUTIVE DIRECTOR

**DEBASHISH MUKHERJEE** 

EXECUTIVE DIRECTOR

K. SATYANARAYANA RAJU MANAGING DIRECTOR & CHIEF EXECUTIVE OFFICER

> VIJAY SRIRANGAN CHAIRMAN

PARSHANT KUMAR GOYAL DIRECTOR

R KESAVAN DIRECTOR

NALINI PADMANABHAN DIRECTOR

DIBAKAR PRASAD HARICHANDAN DIRECTOR

BIMAL PRASAD SHARMA DIRECTOR



KARUNAKARA SHETTY DIRECTOR

ABHA SINGH YADUVANSHI DIRECTOR

For P A & ASSOCIATES

CHARTERED ACCOUNTANTS

FRN: 313085E

ASSO

FRN: 13085F

> (S S PODDAR) PARTNER MEMBERSHIP NO: 051113

> > (FRN

004610S)

ered Acco

Place: Bengaluru Date: 08.05.2024

For ARUN K AGARWAL & ASSOCIATES CHARTERED ACCOUNTANTS

FRN: 003917N

For SARATH & ASSOCIATES

CHARTERED ACCOUNTANTS

FRN: 005120S

(ARUN KUMAR AGARWAL)FRN :

PARTNER (003917N PARTNER

(VEGUNTA SAI ROOP KUMAR)

PARTNER

MEMBERSHIP NO:213734

0051205

For K VENKATACHALAM AIYER & CO CHARTERED ACCOUNTANTS

FRN: 004610S

GOPALAKRISHNAN) PARTNER

MEMBERSHIP NO: 018159

For RODI DABIR & CO CHARTERED ACCOUNTANTS

red Accoun

Dabir

(FRN

FRN: 108846W

108846W (DILIP RODI)


Account PARTNER

MEMBERSHIP NO:035810



### HEAD OFFICE, BANGALORE-02

#### STANDALONE CASH FLOW STATEMENT FOR THE YEAR ENDED 31st MARCH 2024 (Rs in Crore) 31-03-2023 31-03-2024 Particulars (AUDITED) (AUDITED) CASH FLOW FROM OPERATING ACTIVITIES 10,603.76 14,554.33 NET PROFIT AFTER TAX 3,569.24 5,150.65 ADD: PROVISION FOR TAX (INCL PROVISION FOR DEFERRED TAX) 19,704.98 14,173.00 NET PROFIT BEFORE TAX ADJUSTMENTS FOR: 992.96 868.93 Depreciation (501.75) (979.75)(Profit)/Loss on revaluation of Investments 9,470.08 8,879.84 Provision for Diminution in Fair Value and NPAs 206.47 335.89 Provision for Standard assets including unhedged foreign currency provision 2,435.97 2,560.52 Interest on Tier I and Tier II bonds 935.33 (289.63)Provision for contingencies and others (308.80)(16.31)(Profit) / Loss on sale of Fixed Assets (69.07)(94.92)Income from Investment in subsidiaries, JVs, etc 910.92 2.801.72 Provision for investment depreciation/ (appreciation) & NPI 12,524.07 15,614.33 SUB TOTAL ADJUSTMENTS FOR: (38,875,25) (38,779.84)(Increase)/ Decrease in Investments (1,36,540.81) (1,09,820.10) (Increase)/ Decrease in Advances 7,754.83 (1,400.51)Increase/ (Decrease) in Borrowings 92,809.35 1,33,148.01 Increase/ (Decrease) in Deposits 4,154.30 2,556.26 (Increase)/ Decrease in Other Assets 4,373.53 (850.03) Increase/ (Decrease) in Other Liabilities and Provisions (15,146.21) (66,324.05) (2,828.72)(4,139.65)LESS: NET INCOME TAX (PAID) / REFUND (40,676.37) 14,254.12 NET CASH GENERATED FROM OPERATING ACTIVITIES (A) CASH FLOW FROM INVESTING ACTIVITIES 69.08 94.91 Income from investment in subsidiaries and/or JVs 27.74 (45.73)Investment in JVs, Subsidiaries, etc (486.40)(1,132.31)Net inflow/ outflow from sale/ purchase of fixed assets (389.58)(1,083.13)NET CASH GENERATED FROM INVESTING ACTIVITIES (B) CASH FLOW FROM FINANCING ACTIVITIES (2,435.97)(2,560.52)Payment of interest on Tier I and Tier II bonds 6,000.00 3,403.00 Fresh issue of bonds including sub-ordinated debts (1,950.00) (2,500.00)Redemption of bonds including sub-ordinated debts (1,179.18)(2,176.95)Payment of Dividend of Previous Year 434.85 NET CASH GENERATED FROM FINANCING ACTIVITIES (3,834.47)NET INCREASE/ (DECREASE) IN CASH AND CASH EQUIVALENTS (40,631.10) 9,336.52 1,82,054.30 1,41,423.20 OPENING CASH AND CASH EQUIVALENTS 1,41,423.20 1,50,759.72 CLOSING CASH AND CASH EQUIVALENTS



<sup>1.</sup> The Cash Flow Statement has been prepared under the Indirect Method (AS-3) and figures has been re-grouped wherever considered necessary













2.Cash and Cash equivalents includes Cash on hand, Balance with RBI & Other Banks and Money at Call and Short Notice: 31-03-2023 31-03-2024 Components of Cash & Cash Equivalents (Audited) (Audited) 54,988.45 71,068.18 Cash & Balance with RBI 86,434.75 79,691.54 Balances with Banks and Money at Call and Short Notice 1,41,423.20 1,50,759.72 Total DEEPAK KUMAR JENA DEEPESH DEVCHAND DEDHIA SHEIKH MOHD. WASEEM ASST GENERAL MANAGER DIVISIONAL MANAGER DIVISIONAL MANAGER S K MAJUMDAR

AMIT MITTAL DEPUTY GENERAL MANAGER

**GCFO** CHIEF GENERAL MANAGER

BHAVENDRA KUMAR EXECUTIVE DIRECTOR HARDEEP SINGH AHLUWALIA EXECUTIVE DIRECTOR

EXECUTIVE DIRECTOR

**DEBASHISH MUKHERJEE** EXECUTIVE DIRECTOR

K. SATYANARAYANA RAJU OHIEF EXECUTIVE OFFICER MANAGING DIRECTOR &

> VIJAY SRIRANGAN CHAIRMAN

PARSHANT KUMAR GOYAL DIRECTOR

R KESAVAN DIRECTOR

NALINI PADMANABHAN DIRECTOR

DIBAKAR PRASAD HARICHANDAN

DIRECTOR

KARUNAKARA SHETTY DIRECTOR

**BIMAL PRASAD SHARMA** 

ABHA SINGH YADUVANS DIRECTOR

DIRECTOR

For P A & ASSOCIATES

CHARTERED ACCOUNTANTS

FRN: 313085E

For ARUN K AGARWAL & **ASSOCIATES** CHARTERED ACCOUNTANTS FRN: 003917N

For SARATH & ASSOCIATES

CHARTERED ACCOUNTANTS

FRN: 005120S

(S S PODDAR) PARTNER MEMBERSHIP NO: 051113 (ARUN KUMAR AGARWAL) PARTNER MEMBERSHIP NO: 082899

(VEGUNTA SAI ROOPKUMAR) MEMBERSHIP NO: 213734

For K VENKATACHALAM AIYER & CO CHARTERED ACCOUNTANTS

FRN: 004610S

CHARTERED ACCOUNTANTS FRN: 108846W

For RODI DABIR & CO

(DILIP RODI) PARTNER MEMBERSHIP NO: 035810

(A GOPALAKRISHNAN) PARTNER MEMBERSHIP NO: 018159

Place: Bengaluru Date: 08.05.2024

FRA : 313085E

RWAL & FRN: 003917



chalam A (FRN 004610S

ered Accour

Dabir & (FRN 108846W) ed Accoun



# HEAD OFFICE, BANGALORE-02 CONSOLIDATED CASH FLOW STATEMENT FOR THE YEAR ENDED 31ST MARCH 2024

	(Rs in Crore)	31-03-2023
articulars	(AUDITED)	(AUDITED)
- AND HENCE	(AODITED)	(102112-1
ASH FLOW FROM OPERATING ACTIVITIES	15,278.57	11,254.75
IET PROFIT AFTER TAX  OD: PROVISION FOR TAX (INCL PROVISION FOR DEFERRED TAX)	5,217.20	3,618.86
	20,495.77	14,873.61
IET PROFIT BEFORE TAX		
ADJUSTMENTS FOR:	901.73	1,020.96
Depreciation	(2,779.39)	(401.50)
(Profit)/Loss on revaluation of Investments	8,881.98	9,471.70
Provision for Diminution in Fair Value and NPAs Provision for Standard assets including unhedged foreign currency		338.87
provision for Standard assets including diffiedged foreign currently	207.64	
Interest on Tier I and Tier II bonds	2,560.52	2,425.46 935.33
Provision for contingencies and others	(289.63)	
(Profit) / Loss on sale of Investment	(1,918.59)	(1,437.18)
(Profit) / Loss on sale of Fixed Assets	(16.31)	
Provision for investment depreciation/ (appreciation) & NPI	949.92	2,801.72 14,846.56
SUB TOTAL	8,497.87	14,840.50
AD WATHERITO FOR		
ADJUSTMENTS FOR:	(41,976.88)	(41,930.78)
(Increase)/ Decrease in Investments	(1,09,739.38)	(1,36,536.83)
(Increase)/ Decrease in Advances	(1,438.61)	7,738.22
Increase/ (Decrease) in Borrowings	1,33,155.99	92,745.53
Increase/ (Decrease) in Deposits	2,316.14	4,018.59
(Increase)/ Decrease in Other Assets Increase/ (Decrease) in Other Liabilities and Provisions	6,529.76	8,385.40
Increase/ (Decrease) in Minority Interest	96.65	79.10
increase/ (Decrease) in Millotty Interest	(11,056.33)	(65,500.77
	40,000,041	(4,197.27
LESS: NET INCOME TAX (PAID) / REFUND	(2,890.81)	(4, (37,27
NET CASH GENERATED FROM OPERATING ACTIVITIES (A)	15,046.50	(39,977.87
NET CASH GENERATED FROM OF ENATING NOTITIES		
CASH FLOW FROM INVESTING ACTIVITIES		
	(589.41)	(577.67
(Increase)/Decrease în Investment in Subsidiaries/Associates/JVs	94.56	(46.68
Increase / (Decrease) in Other Reserves	(1,253.15)	(613.45
Net inflow/ outflow from sale/ purchase of fixed assets  NET CASH GENERATED FROM INVESTING ACTIVITIES (B)	(1,748.00)	(1,237.80
NET CASH GENERATED FROM INVESTING ACTIVITIES (B)	arthmetik ant såktist i i	
THE PROPERTY OF THE PROPERTY O		
CASH FLOW FROM FINANCING ACTIVITIES		
Payment of Dividend	(2,176.95)	(1,179.1
Payment of Interest on Tier I and Tier II bonds	(2,560.52)	(2,425.4
	3,403.00	6,000.0
Fresh issue of bonds including sub-ordinated debts  Redemption of bonds including sub-ordinated debts	(2,500.00)	(1,950.0
Redemption of bonds including sub-ordinated debts		
NET CASH GENERATED FROM FINANCING ACTIVITIES (C)	(3,834.47)	445.
	ALCOHOLD SECTION OF THE SECTION OF T	
Net Cash Flows on Account Of Excahnge Fluctuation (D)	(2.16)	81.
NET INCREASE/ (DECREASE) IN CASH AND CASH EQUIVALENTS	9,461.87	(40,688.6
(A+B+C+D)		
OPENING CASH AND CASH EQUIVALENTS	1,41,702.82	1,82,391.
	1,51,164.69	1,41,702.
CLOSING CASH AND CASH EQUIVALENTS	& ASSO achalam	Dab Dab









(FRN 004610S) Garriered Account (FRN 108846W)

NOTES TO CASH FLOW STATEMENT:		
The Cash Flow Statement has been prepared under the Indirect Method (AS-3) and	figures has been re-grouped wherever considered ne	cessary
2.Cash and Cash equivalents includes Cash on hand, Balance with RBI & Other Bank	s and Money at Call and Short Notice:	
Components of Cash & Cash Equivalents	31-03-2024 (Audited)	31-03-2023 (Audited
Cash & Balance with RBI	71,134.88	55,045.29
Balances with Banks and Money at Call and Short Notice	80,029.81	86,657.53
Total	1,51,164.69	1,41,702.82

SHEIKH MOHD, WASEEM DIVISIONAL MANAGER

DEEPAK KUMAR JENA DIVISIONAL MANAGER

DEEPESH DEVCHAND DEDHIA ASST GENERAL MANAGER

AMIT MITTAL DEPUTY GENERAL MANAGER S K MAJUMDAR

CHIEF GENERAL MANAGER & GCFO

BHAVENDRA KUMAR **EXECUTIVE DIRECTOR**  HARDEEP SINGH AHLUWALIA EXECUTIVE DIRECTOR

EXECUTIVE DIRECTOR

DEBASHISH MUKHERJEE EXECUTIVE DIRECTOR

K. SATYANARAYANA RAJU CHIEF EXECUTIVE OFFICER MANAGING DIRECTOR

> VIJAY SRIRANGAN CHAIRMAN

PARSHANT KUMAR GOYAL DIRECTOR

R KESAVAN DIRECTOR

NALINI PADMANABHAN DIRECTOR

DIBAKAR PRASAD HARICHANDAN

DIRECTOR

KARUNAKARA SHETT DIRECTOR

BIMAL PRASAD SHARMA DIRECTOR

ABHA SINGH YADUVANS

For SARATH & ASSOCIATES

CHARTERED ACCOUNTANTS

FRN: 005120S

(VEGUNTA SAI ROOPKUMAR)

PARTNER

MEMBERSHIP NO: 213734

DIRECTOR

For P A & ASSOCIATES CHARTERED ACCOUNTANTS FRN: 313085E

(DINESH AGRAWAL) PARTNER MEMBERSHIP NO: 055955

> For K VENKATACHALAM AIYER & CO CHARTERED ACCOUNTANTS FRN: 004610S

> > (A GOPALAKRISHNAN)

PARTNER

MEMBERSHIP NO: 018159

For RODI DABIR & CO CHARTERED ACCOUNTANTS FRN: 108846W

For ARUN K AGARWAL & ASSOCIATES

CHARTERED ACCOUNTANTS

FRN: 003917N

ARUN KUMAR AGARWAL)

PARTNER

MEMBERSHIP NO: 082899

(DILIP RODI) PARTNER MEMBERSHIP NO: 035810

Place: Bengaluru Date: 08.05.2024

RWAL & FRN: 0039171





ered Accoun



# ARUN K AGARWAL & ASSOCIATES CHARTERED ACCOUNTANTS

SARATH & ASSOCIATES CHARTERED ACCOUNTANTS

#### K VENKATACHALAM AIYER & CO CHARTERED ACCOUNTANTS

#### RODI DABIR & CO CHARTERED ACCOUNTANTS

#### Independent Auditors' Report

**To,**The Board of Directors
Canara Bank,

#### Opinion

Bengaluru.

1. We have audited the accompanying standalone financial results of Canara Bank (the "Bank") for the quarter and year ended March 31, 2024 ("the statement"), attached herewith, being submitted by the Bank pursuant to the requirement of Regulation 33 & Regulation 52 of the SEBI (Listing Obligations and Disclosure Requirements) Regulations, 2015, as amended ('Listing Regulations'), except for the disclosures relating to Pillar 3 disclosure as at March 31, 2024, including "leverage ratio" and "liquidity coverage ratio" under Basel III Capital Regulations as have been disclosed on the Bank's website and in respect of which a link has been provided in the financial results and have not been audited by us.

The Statement includes returns for the year ended on that date of:

- i) The Head Office, 20 Branches, 1 Integrated Treasury Wing audited by us.
- ii) 2672 domestic branches audited by statutory branch auditors.
- iii) 4 Foreign branches audited by respective local auditors.

The branches audited by us and those audited by other auditors have been selected by the Bank in accordance with the guidelines issued to the Bank by the Reserve Bank of India. Also incorporated in the Balance Sheet, the Profit and Loss Account and Statement of Cash Flows are the returns from 6912 domestic branches which have not been subjected to audit. These unaudited branches account for 26.85% of advances, 51.90% of deposits, 29.08% of interest income and 49.74% of interest expenses.

2. In our opinion and to the best of our information and according to the explanations given to us, the statement:











#### RODI DABIR & CO CHARTERED ACCOUNTANTS

- i. is presented in accordance with the requirements of Regulation 33 & Regulation 52 of the Listing Regulation 63(2) in this regard except for the disclosures relating to Pillar 3 disclosure as at March 31, 2024, including leverage ratio, net stable funding ratio and liquidity coverage ratio under Basel III Capital Regulations as have been disclosed on the Bank's website and in respect of which a link has been provided in the financial results and have not been audited by us; and
- ii. give a true and fair view in conformity with the recognition and measurement principles laid down in the applicable accounting standards, relevant provisions of Banking Regulation Act, 1949, circulars, guidelines and directions issued by RBI and other accounting principles generally accepted in India of the standalone net profit and other financial information for the quarter and year ended March 31, 2024.

#### **Basis for Opinion**

3. We conducted our audit in accordance with the Standards on Auditing (SAs) issued by the Institute of Chartered Accountants of India ("the ICAI"). Our responsibilities under those Standards are further described in the Auditor's Responsibilities for the Audit of the Standalone Financial Results section of our report. We are independent of the Bank in accordance with the Code of Ethics issued by the ICAI together with the ethical requirements that are relevant to our audit of the standalone financial results, and we have fulfilled our other ethical responsibilities in accordance with these requirements and the Code of Ethics. We believe that the audit evidence we have obtained is sufficient and appropriate to provide a basis for our opinion.











# ARUN K AGARWAL & ASSOCIATES CHARTERED ACCOUNTANTS

SARATH & ASSOCIATES CHARTERED ACCOUNTANTS

#### K VENKATACHALAM AIYER & CO CHARTERED ACCOUNTANTS

RODI DABIR & CO CHARTERED ACCOUNTANTS

### Board of Directors' Responsibility for the Standalone Financial Results

- 4. The statement has been compiled from the related audited Annual Standalone Financial Statements and approved by the Board of Directors. The Bank's Board of Directors are responsible for the preparation of these standalone Financial Results that give a true and fair view of the net profit and other financial information of the Bank in accordance with the relevant Accounting Standards, issued by the ICAI, the relevant provisions of the Banking Regulation Act, 1949, the circulars, guidelines and directions issued by the Reserve Bank of India (RBI) from time to time ('RBI Guidelines') and other accounting principles generally accepted in India and in compliance with Regulation 33 & Regulation 52 of the Listing Regulations. This responsibility also includes maintenance of adequate accounting records in accordance with the provisions of the Banking Regulation Act, 1949 for safeguarding of the assets of the Bank and for preventing and detecting frauds and other irregularities; selection and application of appropriate accounting policies; making judgments and estimates that are reasonable and prudent; and design, implementation and maintenance of adequate internal financial controls that were operating effectively for ensuring the accuracy and completeness of the accounting records, relevant to the preparation and presentation of the standalone financial results that give a true and fair view and are free from material misstatement, whether due to fraud or error.
- 5. In preparing the standalone financial results, the Board of Directors are responsible for assessing the Bank's ability to continue as a going concern, disclosing, as applicable, matters related to going concern and using the going concern basis of accounting unless the Board of Directors either intends to liquidate the Bank or to cease operations, or has no realistic alternative but to do so.
- The Board of Directors are also responsible for overseeing the Bank's financial reporting process.

#### Auditor's Responsibilities for the Audit of the Standalone Financial Results

7. Our objectives are to obtain reasonable assurance about whether the standalone statement as a whole is free from material misstatement, whether due to fraud or error, and to issue an auditor's report that includes our opinion. Reasonable assurance is a high level of assurance,











#### RODI DABIR & CO CHARTERED ACCOUNTANTS

but is not a guarantee that an audit conducted in accordance with SAs will always detect a material misstatement when it exists. Misstatements can arise from fraud or error and are considered material if, individually or in the aggregate, they could reasonably be expected to influence the economic decisions of users taken on the basis of these standalone financial results. As part of an audit in accordance with SAs, we exercise professional judgment and maintain professional scepticism throughout the audit. We also:

- i. Identify and assess the risks of material misstatement of the standalone financial results, whether due to fraud or error, design and perform audit procedures responsive to those risks, and obtain audit evidence that is sufficient and appropriate to provide a basis for our opinion. The risk of not detecting a material misstatement resulting from fraud is higher than for one resulting from error, as fraud may involve collusion, forgery, intentional omissions, misrepresentations, or the override of internal control.
- Obtain an understanding of internal control relevant to the audit in order to design audit procedures that are appropriate in the circumstances.
- iii. Evaluate the appropriateness of accounting policies used and the reasonableness of accounting estimates and related disclosures made by the Board of Directors.
- iv. Conclude on the appropriateness of the Board of Directors' use of the going concern basis of accounting and, based on the audit evidence obtained, whether a material uncertainty exists related to events or conditions that may cast significant doubt on the Bank's ability to continue as a going concern. If we conclude that a material uncertainty exists, we are required to draw attention in our auditor's report to the related disclosures in the standalone financial results or, if such disclosures are inadequate, to modify our opinion. Our conclusions are based on the audit evidence obtained up to the date of our auditor's report. However, future events or conditions may cause the Bank to cease to continue as a going concern.
- v. Evaluate the overall presentation, structure and content of the standalone financial results, including the disclosures, and whether the standalone financial results represent the underlying transactions and events in a manner that achieves fair presentation.

Materiality is the magnitude of misstatements in the financial statements that, individually or in aggregate, makes it probable that the economic decisions of a reasonably knowledgeable user of the financial statements may be influenced. We consider quantitative materiality and qualitative factors in (I) planning the scope of our









(FAT

108846W)

Accoun

#### RODI DABIR & CO CHARTERED ACCOUNTANTS

audit work and in evaluating the results of our work; and (II) to evaluate the effect of any identified misstatements in the financial statements.

- 8. We communicate with those charged with governance regarding, among other matters, the planned scope and timing of the audit and significant audit findings, including any significant deficiencies in internal control that we identify during our audit.
- 9. We also provide those charged with governance with a statement that we have complied with relevant ethical requirements regarding independence, and to communicate with them all relationships and other matters that may reasonably be thought to bear on our independence, and where applicable, related safeguards.

#### Other Matters

- 10. These standalone financial results incorporate the relevant returns of 20 branches, Integrated Treasury Wing audited by us and 2776 branches (including 4 foreign branches) audited by the other auditors specially appointed for this purpose. These branches audited by other auditors cover 39.95 % of advances, 44.80% of deposits and 45.60% of Nonperforming assets as on March 31, 2024 and 40.43% of revenue for the financial year ended March 31, 2024. The financial statements and relevant returns of these branches audited by the Bank's Statutory Branch Auditors whose reports have been furnished to us by the management of the Bank and our opinion so far as it relates to the amounts and disclosure included in respect of branches, is based solely on the reports of such Branch Auditors.
- 11. In conduct of our audit, we have taken note of the unaudited returns in respect of 6912 branches certified by the respective branch's management. These unaudited branches cover 26.85 % of advances, 51.90% of deposits, 16.21% of Non-performing assets as on March 31, 2024 and 30.76% of revenue for the year ended March 31, 2024.
- 12. We report that the figures for the quarter ended March 31, 2024, represent the balancing figures between the audited figures in respect of the financial year ended March 31, 2024, and the published year-to-date figures up to December 31, 2023 which were previously subjected to limited review by us as required under listing regulations.











#### **RODI DABIR & CO** CHARTERED ACCOUNTANTS

13. The standalone financial results of the bank for the quarter and year ended March 31, 2023, included in this statement, were audited by five joint auditors of the bank, two of whom were predecessor audit firms, and they had expressed an unmodified opinion on standalone financial results vide their report dated May 08, 2023.

Our opinion is not modified in respect of these matters.

For P. A. & ASSOCIATES **CHARTERED ACCOUNTANTS** 

FRN: 313085E

(S.S.PODDAR) PARTNER \* 313085E

MEMBERSHIP NO: 051113 UDIN:24051113BKHJJN9353 For ARUN K AGARWAL & ASSOCIATES **CHARTERED ACCOUNTANTS** FRN: 003917N

(ARUN KUMAR AGARWAL)

PARTNER

chalam A

(FRN 0046108

MEMBERSHIP NO: 082899 003917 UDIN: 24082899BKFQGT6774

For SARATH & ASSOCIATES CHARTERED ACCOUNTANTS

FRN: 005120S

(VEGUNTA SAI ROOP KUMAR)N: 005120

PARTNER |

MEMBERSHIP NO: 213734 UDIN:24213734BKCAKF4495

(FRN

For K VENKATACHALAM AIYER & CO CHARTERED ACCOUNTANTS

FRN: 004610S

GOPALAKRISHNAN)

PARTNER

MEMBERSHIP NO: 018159

UDIN:24018159BKGFOF9735

Place of Signature: Bengaluru Date of Report: 08.05.2024

For RODI DABIR & CO **CHARTERED ACCOUNTANTS** FRN: 108846W

FRN :

(DILIP RODI)

**PARTNER** 

MEMBERSHIP NO: 035810

UDIN:24035810BKHSMO1045

#### RODI DABIR & CO CHARTERED ACCOUNTANTS

Independent Auditors' Report on Consolidated Financial Results for Quarter and Year ended 31st March 2024 of Canara Bank pursuant to the Regulation 33 and Regulation 52 of the SEBI (Listing Obligations and Disclosure Requirements) Regulations, 2015, as amended

To The Board of Directors, Canara Bank, Bengaluru

Report on the Audit of the Consolidated Financial Results

#### Opinion

- 1. We have audited the accompanying statement of consolidated financial results of Canara Bank ("the Parent"/"the Bank"), its subsidiaries (the Parent and its subsidiaries together referred to as "the Group"), and its share of the net profit after tax of its associates for the quarter and year ended 31st March, 2024 ("the Statement") attached herewith, being submitted by the Parent pursuant to the requirements of Regulation 33 & Regulation 52 of the SEBI (Listing Obligations and Disclosure Requirements) Regulations, 2015 as amended ("the Listing Regulations"). The disclosures relating to Pillar 3 disclosure as at 31st March, 2024, including Leverage Ratio, Liquidity Coverage Ratio and Net Stable Funding Ratio under Basel III Capital Regulations as have been disclosed on the Bank's website and in respect of which a link has been provided in the Statement, have not been audited by us.
- 2. In our opinion and to the best of our information and according to the explanations given to us, and based on the consideration of the reports of the other auditors on separate audited financial statements of subsidiaries and associates, the aforesaid financial Results:
  - a. include the financial results of the following entities:

Name of the Entity	Relationship
Canara Bank	Parent
Canbank Financial Services Limited	Subsidiary
Canbank Factors Limited	Subsidiary
Canara Robeco Asset Management Company Limited	Subsidiary
Canbank Computer Services Limited	Subsidiary
Canara Bank Securities Limited	Subsidiary
(formerly GILT Securities Trading Corpn. Ltd.)  Canara HSBC Life Insurance Company Limited (formerly Canara HSBC Oriental Bank of Commerce Life Insurance Company Ltd.)	Subsidiary
Canbank Venture Capital Fund Limited	Subsidiary
Canara Bank (Tanzania) Limited	Subsidiary
Canfin Homes Limited	Associate
Karnataka Gramin Bank	Associate
Kerala Gramin Bank	Associate
Andhra Pragathi Grameena Bank	Associate
Karnataka Vikas Grameena Bank	Dabir Associate









(PRN 108846W) \*

#### RODI DABIR & CO CHARTERED ACCOUNTANTS

- b. are presented in accordance with the requirements of Regulation 33 & Regulation 52 of the Listing Regulations except for the disclosures relating to consolidated Pillar 3 disclosure as at 31st March, 2024, including Leverage Ratio, Liquidity Coverage Ratio and Net Stable Funding Ratio under Basel III Capital Regulations as have been disclosed on the Bank's website and in respect of which a link has been provided in the consolidated Financial Results and have not been audited by us; and
- c. give a true and fair view, in conformity with the recognition and measurement principles laid down in the applicable accounting standards, relevant provisions of Banking Regulation Act 1949, Circulars, Guidelines and directions issued by Reserve Bank of India from time to time (RBI Guidelines) and other accounting principles generally accepted in India, of the consolidated net profit and other financial information of the Group and its associates for the quarter and year ended 31st March, 2024.

#### **Basis for Opinion**

3. We conducted our audit in accordance with the Standards on Auditing (SAs) issued by the Institute of Chartered Accountants of India. Our responsibilities under those Standards are further described in the 'Auditor's Responsibilities for the Audit of the consolidated financial Results' section of our report. We are independent of the Group and its associates in accordance with the Code of Ethics issued by the Institute of Chartered Accountants of India together with the ethical requirements that are relevant to our audit of the consolidated financial Result, and we have fulfilled our other ethical responsibilities in accordance with these requirements and the Code of Ethics. We believe that the audit evidence obtained by us and other auditors in terms of their reports referred to in "Other Matter" paragraph below, is sufficient and appropriate to provide a basis for our audit opinion.

#### Board of Directors' Responsibility for the Consolidated Financial Results:

4. These Consolidated Financial Results has been compiled from the related audited Annual Consolidated Financial Statements. The Bank's Board of Directors are responsible for the preparation of these Consolidated Financial Statements that give a true and fair view of the financial position and financial performance and other financial information of the Group including its associates in accordance with the recognition and measurement principles laid down in Accounting Standards issued by the Institute of Chartered Accountants of India, the relevant provisions of the Banking Regulation Act, 1949, the circulars, guidelines and directions issued by the Reserve Bank of India (RBI) from time to time, judicial pronouncements and other accounting principles generally accepted in India and in compliance with Regulation 33 & Regulation 52 of the Listing Regulations, The respective Board of Directors of the entities included in the Group and of its associates are responsible for maintenance of adequate accounting records in accordance with the provisions of the Banking Regulations Act, 1949 for safeguarding of the assets of the Group and for preventing and detecting frauds and other irregularities; selection and application of appropriate accounting policies; making judgments and estimates that are reasonable and prudent; and design, implementation and maintenance of adequate internal financial controls that were operating effectively for ensuring the accuracy and completeness of the accounting records, relevant to the preparation and presentation of the Consolidated Financial Results that give a true and fair view and are free from material misstatement, whether due to fraud or error.









#### RODI DABIR & CO CHARTERED ACCOUNTANTS

- 5. In preparing the consolidated financial Statement, the respective Board of Directors of the entities included in the Group and of its associates are responsible for assessing the ability of the Group and of its associates to continue as a going concern, disclosing, as applicable, matters related to going concern and using the going concern basis of accounting unless the Board of Directors either intends to liquidate the Group and of its associates or to cease operations, or has no realistic alternative but to do so.
- The respective Board of Directors of the entities included in the Group and of its associates are responsible for overseeing the financial reporting process of the Group and of its associates.

# Auditors' Responsibilities for the Audit of the Consolidated Financial Results

7. Our objectives are to obtain reasonable assurance about whether the Consolidated Financial Results as a whole are free from material misstatement, whether due to fraud or error, and to issue an auditor's report that includes our opinion. Reasonable assurance is a high level of assurance, but is not a guarantee that an audit conducted in accordance with SAs will always detect a material misstatement when it exists. Misstatements can arise from fraud or error and are considered material if, individually or in the aggregate, they could reasonably be expected to influence the economic decisions of users taken on the basis of these Consolidated Financial Results.

As part of an audit in accordance with SAs, we exercise professional judgment and maintain professional scepticism throughout the audit. We also:

- i. Identify and assess the risks of material misstatement of the Consolidated Financial Results, whether due to fraud or error, design and perform audit procedures responsive to those risks, and obtain audit evidence that is sufficient and appropriate to provide a basis for our opinion. The risk of not detecting a material misstatement resulting from fraud is higher than for one resulting from error, as fraud may involve collusion, forgery, intentional omissions, misrepresentations, or the override of internal control.
- ii. Obtain an understanding of internal control relevant to the audit in order to design audit procedures that are appropriate in the circumstances.
- iii. Evaluate the appropriateness of accounting policies used and the reasonableness of accounting estimates and related disclosures made by the Board of Directors.
- iv. Conclude on the appropriateness of the Board of Directors' use of the going concern basis of accounting and, based on the audit evidence obtained, whether a material uncertainty exists related to events or conditions that may cast significant doubt on the ability of the Group and its associates to continue as a going concern. If we conclude that a material uncertainty exists, we are required to draw attention in our auditor's report to the related disclosures in the Consolidated Financial Results or, if such disclosures are inadequate, to modify our opinion. Our conclusions are based on the audit evidence obtained up to the date of our auditor's report. However, future events or conditions may cause the Group and its associates to cease to continue as a going concern.

v. Evaluate the overall presentation, structure and content of the Consolidated Financial Results, including the disclosures, and whether the Consolidated Financial Results represent the underlying transactions and events in a manner that achieves fair presentation.

004610S)

FRN:

108846W

# K VENKATACHALAM AIYER & CO CHARTERED ACCOUNTANTS

#### RODI DABIR & CO CHARTERED ACCOUNTANTS

vi. Obtain sufficient appropriate audit evidence regarding the Consolidated Financial Results/Financial Information of the entities within the Group and its associates to express an opinion on the Consolidated Financial Results. We are responsible for the direction, supervision and performance of the audit of financial information of such entities included in the Consolidated Financial Results of which we are the independent auditors. For the other entities included in the Consolidated Financial Statements, which have been audited by other auditors, such other auditors remain responsible for the direction, supervision and performance of the audits carried out by them. We remain solely responsible for our audit opinion.

Materiality is the magnitude of misstatements in the consolidated financial statements that, individually or in aggregate, makes it probable that the economic decisions of a reasonably knowledgeable user of the Consolidated Financial Results may be influenced. We consider quantitative materiality and qualitative factors in (i) planning the scope of our audit work and in evaluating the results of our work; and (ii) to evaluate the effect of any identified misstatements in the consolidated financial statements.

- 8. We communicate with those charged with governance regarding, amongst other matters, the planned scope and timing of the audit and significant audit findings, including any significant deficiencies in internal control that we identify during our audit.
- 9. We also provide those charged with governance with a statement that we have complied with relevant ethical requirements regarding independence, and to communicate with them all relationships and other matters that may reasonably be thought to bear on our independence, and where applicable, related safeguards.
- 10. We also performed procedures in accordance with the circular issued by the SEBI under Regulation 33(8) of the Listing Regulations, as amended, to the extent applicable.

#### Other Matters

ERN:

003917

- 11. The consolidated financial results includes audited financial results/statements and other financial information, in respect of:
  - a. Eight (08) subsidiaries whose financial results/statements reflect total assets of Rs. 43,476.92 crores as at 31<sup>st</sup> March, 2024, total revenues of Rs. 3,358.96 crores and Rs. 11,510.57 crores, and total net profit after tax of Rs. 35.98 crores and Rs. 228.03 crores for the quarter and year ended 31<sup>st</sup> March, 2024 respectively as considered in the Statement.
  - b. One (01) associate whose financial results/statement reflect Group's share of Net Profit after Tax of Rs. 62.69 crores and Rs.225.13 crores for the quarter and year ended 31<sup>st</sup> March, 2024 respectively, as considered in the Statement.

Their respective independent Auditors have audited the same and these independent auditors' reports on financial statements/results of these entities have been furnished to us by the management and our opinion on the consolidated financial results, in so far as it relates to the amounts and disclosures included in respect of these entities, is based solely on the report of such auditors and the procedures performed by us are as stated in paragraph above.

(FRN

004610S)

108846W)

# K VENKATACHALAM AIYER & CO CHARTERED ACCOUNTANTS

003917

### RODI DABIR & CO CHARTERED ACCOUNTANTS

The consolidated financial results also includes unaudited financial results/statements and other financial information, in respect of Four (04) associates, which include Group's share in net profit/ (Loss) after tax of Rs. 134.80 crores and Rs. 393.42 crores for the quarter and year ended 31<sup>st</sup> March, 2024 respectively, as considered in the Statement.

These financial statements are unaudited and have been furnished to us by the Management and our opinion on the consolidated financial results, in so far as it relates to the amounts and disclosures included in respect of these associates and our report in so far as it relates to the aforesaid associates, is based solely on such unaudited financial statements/financial information. In our opinion and according to the information and explanations given to us by the Management, these financial statements are not material to the Group.

Our opinion on the consolidated financial results is not modified in respect of the above matters with respect to our reliance on the work done and the reports of the other auditors and the financial statements / financial information certified by the Management.

- 12. The auditors of Canara HSBC Life Insurance Company Ltd (formerly Canara HSBC Oriental Bank of Commerce Life Insurance Company Ltd.), a subsidiary, have reported that the actuarial valuation of liabilities for life policies in force is the responsibility of the Company's Appointed Actuary (the Appointed Actuary). The actuarial valuation of these liabilities as at 31st March, 2024 for policies in force and policies in respect of which premium has been discontinued but liability exists as at that date has been duly certified by the Appointed Actuary. The Appointed Actuary has certified to the company that the assumptions for such valuations are in accordance with the guidelines and norms issued by the Insurance Regulatory and Development Authority of India (IRDAI) and the Institute of Actuaries of India in concurrence with the IRDAI. Further, the concerned Component Auditor has reported that they had relied upon the Appointed Actuary's certificate in this regard and their opinion in so far as it relates to the actuarial valuation is based solely on the certificate of the Appointed Actuary. Our opinion is not modified in respect of this matter.
- 13. The auditors of Canbank Venture Capital Fund Limited, a subsidiary, have reported under 'Emphasis of Matter' para of their Audit Report that, as a matter of practice the company files Return of Income in respect of accrued income from investment based on Form No 64 and 64C issued by the venture capital funds. Although the company does not recognize the accrued income from venture capital funds in the books of accounts as brought out in note no 2(C) of notes to accounts, the company is declaring the same in their Return of Income and paying taxes thereon. Our opinion is not modified in respect of this matter.
- 14. The auditors of Canbank Financial Services Limited, a subsidiary, have reported under 'Material uncertainty relating to Going Concern' para of their Audit Report that the Company had prepared its financial statements on a going concern basis notwithstanding the fact that the Company is not carrying out the primary NBFC activities stipulated by RBI and the Company is also trying to dispose off its financial assets. The Auditor further reported that in the preparation of the financial statements, the management has made an assessment on its working capital sufficiency with the support of a cash projection. The management has concluded that the Company shall have sufficient working capital to finance their operations and the management believes that no material uncertainty exists over the ability of the Company to continue on a going concern basis. Accordingly, the financial statements do not include any adjustments relating to the recoverability and classification of recorded asset amounts or to the amounts and classification of liabilities that may be necessary if the Company is unable to continue as a going concern. The Auditor had not modified his opinion in respect of the matter. Our opinion is not modified in this regard.

004610S)

108846W)

#### ARUN K AGARWAL & ASSOCIATES CHARTERED ACCOUNTANTS

**SARATH & ASSOCIATES** CHARTERED ACCOUNTANTS

# K VENKATACHALAM AIYER & CO CHARTERED ACCOUNTANTS

#### **RODI DABIR & CO** CHARTERED ACCOUNTANTS

15. Figures for the quarter ended 31st March, 2024 represent the balancing figures between the audited figures in respect of the financial year ended 31st March, 2024 and the published unaudited year-to-date figures up to 31st December, 2023 which were subjected to limited review by us.

Our opinion on the consolidated financial results is not modified in respect of above matter.

16. The consolidated financial results of the bank for the quarter and year ended 31st March 2023, included in this statement, were audited by five joint auditors of the bank, two of whom were predecessor audit firms, and they had expressed an unmodified opinion on standalone financial results vide their report dated May 08, 2023.

For P A & ASSOCIATES

CHARTERED ACCOUNTANTS FRN: 313085E

DINESH AGRAWAL

**PARTNER** 

MEMBERSHIP NO: 055955 N

UDIN: 24055955BKAMHD7089085E

For ARUN K AGARWAL & ASSOCIATES CHARTERED ACCOUNTANTS

FRN: 003917N

ARUN KUMAR AGARWAL

PARTNER MEMBERSHIP NO: 08289917 UDIN:24082899BKFQGU8321

For SARATH & ASSOCIATES

CHARTERED ACCOUNTANTS FRN: 05120S

VEGUNTA SAI ROOPKUMAR PARTNER

MEMBERSHIP NO: 2137345120 UDIN:24213734BKCAKG2972

Dabir

(FRN

108846W

For K VENKATACHALAM AIYER & CO CHARTERED ACCOUNTANTS

FRN: 004610S

For RODI DABIR & CO CHARTERED ACCOUNTANTS

FRN: 108846W

(A GOPALAKRISHNAN)

PARTNER

0046108

(FRN

Accoun

UDIN:24018159BKGFOG7162

MEMBERSHIP NO: 018159

(DILIP RODI)

PARTNER

MEMBERSHIP NO: 035810 UDIN:24035810BKHSMP6329

Date of Report: Place of Signature: Bengaluru

08.05.2024

#### To

## The Debenture Trustees / Stock Exchanges

# <u>Certificate with reference to Security Cover/ Covenants in respect of Listed Unsecured</u> <u>Debt Securities for the Quarter ended 31.03.2024</u>

Ref: Regulation 54(2) read with regulation 56 (1) (d) of SEBI (LODR) Regulation, 2015 (as amended from time to time) & SEBI/HO/MIRSD/MIRSD\_CRADT/CIR/P/2022/67 dated 19.05.2022

Based on examination of books of accounts and other relevant records/documents, we hereby certify that

a) The listed entity has vide its Board Resolution and information memorandum/ offer document and under various Debenture Trust Deeds, has issued the following listed unsecured debt securities:

ISIN	Private Placement/ Public Issue	Secured/Unsecured	Sanctioned Amount (in Cr)
INE476A08043	Private placement	Unsecured	900.00
INE476A08118	Private placement	Unsecured	120.00
INE476A08159	Private placement	Unsecured	1,000.00
INE476A08035	Private placement	Unsecured	1,500.00
INE476A08076	Private placement	Unsecured	3,000.00
INE667A08021	Private placement	Unsecured	400.00
INE476A08050	Private placement	Unsecured	3,000.00

INE476A08167	Private placement	Unsecured	2,000.00
INE476A08175	Private placement	Unsecured	2,000.00
INE476A08084	Private placement	Unsecured	1,012.00
INE476A08183	Private placement	Unsecured	2,000.00
INE667A08039	Private placement	Unsecured	1,000.00
INE476A08092	Private placement	Unsecured	169.10
INE476A08126	Private placement	Unsecured	1,500.00
INE667A08013	Private placement	Unsecured	750.00
INE476A08134	Private placement	Unsecured	1,500.00
INE667A08047	Private placement	Unsecured	750.00
INE476A08142	Private placement	Unsecured	2,500.00
INE476A09264	Private placement	Unsecured	1,500.00
INE476A08100	Private placement	Unsecured	1,635.00
INE476A08191	Private placement	Unsecured	5,000.00
INE476A08209	Private placement	Unsecured	5,000.00
INE476A08217	Private placement	Unsecured	1,403.00



INE476A08225	Private placement	Unsecured	2,000.00
	Grand Total		41,639.10

# b) Security Cover for listed unsecured debt securities:

As per Annexure attached.



Column A	Column B	Column C i	Column Dii	Column Eiii	Column Fiv	Column Gv	Column Hvi	Column Ivii	Column	Column K	Column L	Column M	Column N	Column O	Column P
Particulars		Exclusi ve Charge	Exclus ive Charg e	Pari- Passu Charge	Pari- Passu Charge	Pari- Passu Charge	Assets not offered as Securit y	Eliminati on (amount in negative )	(Total C to H)	R	Related to only t	those item	s covered by th	nis certificate	Unsecured Bonds
	Description of asset for which this certificate relate	Debt for which this certifica te being issued	Other Secured Debt	Debt for which this certifica te being issued	Assets shared by pari passu debt holder (includes debt for which this certificate is issued & other debt  With paripassu charge)	Other assets on which there is pari-Passu charge (excludin g items covered		debt amount considere d more than once (due to exclusive plus pari passu charge)		Market Value for Assets charged on Exclusive basis	Carrying /book value for exclusive charge assets where market value is not ascertainable or applicable (For Eg. Bank Balance, DSRA market value is not applicable)	Market Value for Pari passu charge Assets	Carrying value/book value for pari passu charge assets where market value is not ascertainable or applicable (For Eg. Bank Balance, DSRA market value is not applicable)	Total Value(=K+L+M+ N)	
		Book Value	Book Value	Yes/ No	Book Value	Book Value									
ASSETS															
Property, Plant and Equipment								Į.							Please refer
Capital Work-in- Progress							-				1				Annexure I for
Right of Use Assets	~				L		1								of Security Cover ratio
¥.								NII							for Unsecured Bonds
4											ASSO				

FRN : 313085E

1000

Goodwill	1	ř	1	1	ĺ	Ē	Ĩ	Í	Î	Ĩ	ľ	1 -		
											#			.
Intangible Assets														
Intangible Assets under Development														
Investments			^											
Loans														
Inventories														
Trade Receivable s										1				
Cash and Cash Equivalents										11				
Bank Balances other than Cash and Cash Equivalents				i.										1 2
Others														77
Total														-s
LIABILITIES		-												
Debt securities to which this certificate pertains	ä							NII	L					
Other debt sharing pari- passu charge with above debt		not to			ě.									
Other Debt	*	Jo milou											550CIA	
Subordinated debt												(*)	FRN:	

Borrowings		1	ř.	T	1				b	2	~	
Bank			-									
Debt Securities												
Others			i.c									
Trade payables												
Lease Liabilities				Si								
Provisions												
Others											8	
Total				Ħ		N	IIL					
Cover on Book Value												
Cover on Market Value <sup>ix</sup>												
п	Exclusiv e Security Cover Ratio		Pari- Passu Security Cover Ratio									
								1				



i This column shall include book value of assets having exclusive charge and outstanding book value of debt for which this certificate is issued.

ii This column shall include book value of assets having exclusive charge and outstanding book value of all corresponding debt other than column C.

iii This column shall include debt for which this certificate is issued having any pari passu charge - Mention Yes, else No.

iv This column shall include a) book value of assets having pari-passu charge b) outstanding book value of debt for which this certificate is issued and c). other debt sharing pari-passu charge along with debt for which certificate is issued.

v This column shall include book value of all other assets having pari passu charge and outstanding book value of corresponding debt.

vi This column shall include all those assets which are not charged and shall include all unsecured borrowings including subordinated debt and shall include only those assets which are paid-for.

In order to match the liability amount with financials, it is necessary to eliminate the debt which has been counted more than once (included under exclusive charge column as also under pari passu). On the assets side, there shall not be elimination as there is no overlap.

\*\*\*Assets which are considered at Market Value like Land, Building, Residential/ Commercial Real Estate to be stated at Market Value. Other assets having charge to be stated at book value/Carrying Value.

The market value shall be calculated as per the total value of assets mentioned in Column 0.

#### Annexure - I

## Calculation of Security / Asset Cover for listed unsecured debt securities

- i. The financial information as on 31-03-2024 has been extracted from the books of accounts for the period ended 31-03-2024 and other relevant records of the listed entity;
- ii. The assets of the listed entity provide coverage of ..... times of the interest and principal amount, which is in accordance with the terms of issue/ debenture trust deed (calculation as per statement of asset cover ratio for the Secured debt securities table I): Not Applicable
- iii. The total assets of the listed entity provide coverage of 2.53 times of the principal, which is in accordance with the terms of issue (calculation as per statement of asset coverage ratio available for the unsecured debt securities table II) (as per requirement of Regulation 54 read with Regulation 56(1)(d) of LODR Regulations).

Table -I:

	Table -1:		
Sr. No.	Particulars		Amount
i.	Total assets available for secured Debt Securities' – (secured by either paripassu or exclusive charge on assets)	A	NA
	Property Plant & Equipment (Fixed assets) - movable/immovable property etc.	,	NA
	Loans /advances given (net of provisions, NPAs and sell down portfolio), Debt Securities, other credit extended etc	,	NA
	Receivables including interest accrued on Term loan/ Debt Securities etc		NA
	Investment(s)		NA
	Cash and cash equivalents and other current/ Non-current assets		NA
ii.	Total borrowing through issue of secured Debt Securities (secured by either	В	NA
4	Debt Securities (Provide details as per table below)		
	IND - AS adjustment for effective Interest rate on secured Debt Securities		
	Interest accrued/payable on secured Debt Securities		
iii.	Asset Coverage Ratio	A/B	NA
	(100% or higher as per the terms of offer document/information	AS	SOCIAN

## ISIN wise details

Rs. In Crore

		Facility	Tuno		Outstanding		Assets
Sl.	ISIN -		Type of charge	Sanctioned Amount	Amount As on 31-12-23	Cover Required	Required
1	INE476A08043	BASEL III TIER II	N.A	900.00	900.00	Nil	Nil
2	INE476A08118	BASEL III AT I	N.A	120.00	120.00	Nil	Nil
3	INE476A08159	BASEL III AT I	N.A	1,000.00	1,000.00	Nil	Nil
4	INE476A08035	BASEL III AT I	N.A	1,500.00	1,500.00	Nil	Nil
5	INE476A08076	BASEL III TIER II	N.A	3,000.00	3,000.00	Nil	Nil
6	INE667A08021	BASEL III TIER II	N.A	400.00	400.00	Nil	Nil
7	INE476A08050	BASEL III TIER II	N.A	3,000.00	3,000.00	Nil	Nil
8	INE476A08167	BASEL III AT I	N.A	2,000.00	2,000.00	Nil	Nil
9	INE476A08175	BASEL III TIER II	N.A	2,000.00	2,000.00	Nil	Nil
10	INE476A08084	BASEL III AT I 2020-21	N.A	1,012.00	1,012.00	Nil	Nil
11	INE476A08183	BASEL III TIER I	N.A	2,000.00	2,000.00	Nil	Nil
12	INE667A08039	BASEL III TIER II	N.A	1,000.00	1,000.00	Nil	Nil
13	INE476A08092	BASEL III AT I	N.A	169.10	169.10	Nil	Nil
14	INE476A08126	BASEL III AT I	N.A	1,500.00	1,500.00	Nil	Nil
15	INE667A08013	BASEL III TIER II	N.A	750.00	750.00	Nil	Nil
16	INE476A08134	BASEL III AT I	N.A	1,500.00	1,500.00	Nil	Nil

17	INE667A08047	BASEL III TIER II	N.A	750.00	750.00	Nil	Nil
18	INE476A08142	BASEL III TIER II	N.A	2,500.00	2,500.00	Nil	Nil
19	INE476A09264	BASEL III TIER II	N.A	1,500.00	1,500.00	Nil	Nil
20	INE476A08100	BASEL III AT I	N.A	1,635.00	1,635.00	Nil	Nil
21	INE476A08191	LTB 2023-1	N.A	5,000.00	5,000.00	Nil	Nil
22	INE476A08209	LTB 2023-2	N.A	5,000.00	5,000.00	Nil	Nil
23	INE476A08217	BASEL III AT I	N.A	1,403.00	1,403.00	Nil	Nil
24	INE476A08225	BASEL III AT I	N.A	2,000.00	2,000.00	Nil	Nil
14	(	Grand Total		41639.10	41639.10		



# Table-II

S.N.	Particulars		Amount (Rs. Crore)	In
i.	Net assets of the listed entity available for unsecured lenders (Property Plant & Equipment (excluding intangible assets and prepaid expenses) + Investments + Cash & Bank Balances + Other current/ Non-current assets excluding deferred tax assets (-) Total assets available for secured lenders/creditors on pari passu/exclusive charge basis under the above heads (-) unsecured current/ non-current liabilities (-) interest accrued/ payable on unsecured borrowings)		1,11,278	.91
ii.	Total Borrowings (unsecured)	В		
	☐ Term loan			
	□ Non-convertible Debt Securities		8	
	□ CC/ OD Limits			
	☐ Other Borrowings		44,014.1	5
	□ IND - AS adjustment for effective Interest rate on unsecured borrowings		4	
iii.	Assets Coverage Ratio	(A/B)	2	2.53
	(100% or higher as per the terms of Offer Document/Information			
	Memorandum/ Debenture Trust Deed)			



c) Compliance of all the covenants / terms of the issue in respect of listed debt securities Information under SEBI (LISTING OBLIGATION & DISCLOSURE REQUIREMENTS) Regulation, 2015 in terms of the provision of regulation 56(1)(d) as amended from time to time – Covenant Compliance Certificate as on 31-03-2024

We have examined the compliances made by the Bank in respect of the covenants / terms of the issue of the listed debt securities and certify that the covenants/terms of the issue have been complied by the Bank.

Based on the examination of the books of accounts and other relevant records/documents, we hereby certify that:

We certify that the company has complied with all the covenant/terms of the issue mentioned in the offer document/ Information Memorandum and/or Debenture Trust Deed for the above mentioned Non-convertible debt securities.

Further, please find below list of the covenant which the company has failed to comply for the quarter:

Covenant	Document reference	Date of breach	Cure period (if any)
	N	IL	

Sign & Stamp of Statutory Auditor

For P A & ASSOCIATES

Chartered Accountants F.R. No. – 313085E

CA BRAJA NANDA DASH

PARTNER

M. No. – 062142

UDIN:24062142BKAONT2295

Place: BENGALURU Date: 08-05-2024



# **DECLARATION OF AUDIT REPORT WITH UNMODIFIED OPINION**

We hereby declare that Auditors Report on Standalone Annual Financial Statements of the Bank for the Financial Year ended 31st March, 2024 contains unmodified opinion.

S K MAJUMDAR

CGM & GROUP CHIEF FINANCIAL OFFICER

3085F

Laulon la reagun

K SATYANARAYANA RAJU MANAGING DIRECTOR & CEO

For P A & ASSOCIATES
CHARTERED ACCOUNTANTS

FRN: 313085E

(S S PODDAR)

PARTNER MEMBERSHIP NO: 051113 For ARUN K AGARWAL & ASSOCIATES CHARTERED ACCOUNTANTS

FRN: 003917N

(ARUN KUMAR AGARWAL

003917

PARTNER MEMBERSHIP NO:082899 For SARATH & ASSOCIATES CHARTERED ACCOUNTANTS

FRN: 005120S

(VEGUNTA SAI ROOP KUMAR) PARTNER

MEMBERSHIP NO:213734

For K VENKATACHALAM AIYER & CO CHARTERED ACCOUNTANTS

FRN: 004610S

(A GOPALAKRISHNAN)

PARTNER

MEMBERSHIP NO: 018159

FRN: 108846W

For RODI DABIR & CO

CHARTERED ACCOUNTANTS

(DILIP RODI)
PARTNER

MEMBERSHIP NO:035810

(FRN 108846W)

Date: 08.05.2024

Place: Bengaluru



# **DECLARATION OF AUDIT REPORT WITH UNMODIFIED OPINION**

We hereby declare that Auditors Report on Consolidated Annual Financial Statements of the Bank for the Financial Year ended 31st March, 2024 contains unmodified opinion.

S K MAJUMDAR

CGM & GROUP CHIEF FINANCIAL OFFICER

FRN :

313085F

Santani lo trepundo

MANAGING DIRECTOR & CEO

For P A & ASSOCIATES **CHARTERED ACCOUNTANTS** 

FRN: 313085E

(DINESH AGRAWAI PARTNER

MEMBERSHIP NO: 055955

For ARUN K AGARWAL & ASSOCIATES CHARTERED ACCOUNTANTS

FRN: 003917N

ARUN KUMAR AGARWAL

ERN

003917

PARTNER MEMBERSHIP NO:082899

For SARATH & ASSOCIATES CHARTERED ACCOUNTANTS

FRN: 005120S

(VEGUNTA SAI ROOP KUMAR

PARTNER MEMBERSHIP NO:213734

FRN:

For K VENKATACHALAM AIYER & CO CHARTERED ACCOUNTANTS

FRN: 004610S

(A GOPALAKRISHNAN) **PARTNER** 

MEMBERSHIP NO: 018159

chalam

04610S

FRN: 108846W

For RODI DABIR & CO

CHARTERED ACCOUNTANTS

(DILIP RODI) PARTNER

MEMBERSHIP NO:035810

Dabi

Place: Bengaluru Date: 08.05.2024



BSCA SECTION::FM WING::HO::BANGALORE

Consolidated disclosure of related party transactions and balances for the Half Year Ended 31st March 2024

Names of related parties and their relationship with the Bank- Parent - Canara Bank

# 1. Names of Related parties and their relationship with the Bank- Parent - Canara Bank

## Key Management Personnel -

- i) Shri. K. Satyanarayana Raju, Managing Director & Chief Executive Officer
- ii) Shri Debashish Mukherjee, Executive Director
- iii) Shri Ashok Chandra, Executive Director
- iv) Shri Hardeep Singh Ahluwalia, Executive Director
- v) Shri Bhavendra Kumar, Executive Director
- vi) Shri. Brij Mohan Sharma, Ex Executive Director
- vii) Shri L V Prabhakar (Ex-Managing Director & CEO)
- viii) Ms Manimekhalai A, Ex Executive Director
- ix) Shri Matam Venkata Rao, Ex Executive Director
- x) Shri Krishnan S, Ex Executive Director
- xi) Shri S K Majumdar, Group Chief Finance Officer
- xii) Santosh Kumar Barik, Company secretary (w.e.f from 21st April 2023)
- xiii) Shri Vinay Mohta (Ex-Company Secretary till 20.04.2023)

#### Parent-

i) Canara Bank

#### Subsidiaries -

- i) Canbank Financial Services Ltd.
- ii) Canbank Venture Capital Fund Ltd.
- iii) Canbank Factors Ltd.
- iv) Canara Robecco Asset Management Company Ltd.
- v) Canbank Computer Services Ltd.
- vi) Canara Bank Securities Ltd. (formerly GILT Securities Trading Corpn. Ltd)
- vii) Canara HSBC Life Insurance Company Ltd
- viii) Canara Bank (Tanzania) Ltd.

### Joint Ventures





BSCA SECTION::FM WING::HO::BANGALORE

## Associates –

- i) Canfin Homes Ltd.
- ii) Regional Rural Banks sponsored by the Bank
  - a) Karnataka Gramin Bank (Erstwhile Pragati Krishna Gramin Bank)
  - b) Kerala Gramin Bank (Erstwhile South Malabar Gramin Bank)
  - c) Andhra Pragathi Grameena Bank
  - d) Karnataka Vikas Grameena Bank





BSCA SECTION::FM WING::HO::BANGALORE

# 1.6 Remuneration to Key Management Personnel during year ended 31st March 2024 are as under: (Amount in Rs.)

NAME & PERIOD	DESIGNATION	2023-24	2022-23
Sri K SATYANARAYANA RAJU	Managing Director & Chief Executive Officer	38,61,277.58	39,76,235.79
Sri DEBASHISH MUKHERJEE	Executive Director	36,18,756.00	42,67,509.00
Sri ASHOK CHANDRA	Executive Director	34,61,076.00	12,46,952.00
Sri BHAVENDRA KUMAR (From 09.10.2023)	Executive Director	15,72,693.17	-
Sri HARDEEP SINGH AHLUWALIA	Executive Director	31,12,162.57	4,67,257.15
Sri L V PRABHAKAR (PLI arrears paid in October 2023)	Ex- Managing Director & Chief Executive Officer	-	71,21,435.00
Ms. MANIMEKHALAI A	Ex-Executive Director	*	12,86,885.20
Sri BRIJ MOHAN SHARMA	Executive Director	40,42,310.00	40,48,869.70
Sri MATAM VENKATA RAO	Ex-Executive Director	-	96,577.13
Sri KRISHNAN S	Ex-Executive Director		1,18,694.71
Sri S K MAJUMDAR	Group Chief Financial Officer (GCFO)	41,29,546.44	35,89,797.68
Sri SANTOSH KUMAR BARIK (From 21.04.2023)	Company Secretary Of The Bank	23,72,882.88	-
Sri VINAY MOHTA (Till 20.04.2023	Ex-Company Secretary Of The Bank	1,40,595.05	25,70,125.94
	Total	2,63,11,299.69	2,87,90,339.30

In terms of paragraph 5 of AS 18, transactions in the nature of Banker-Customer relationship including those with Key Management Personnel and relatives of Key Management Personnel have not been disclosed.



.1 176	siated Faity I	unadoliona ioi i	alf year ended Ma					, ,							
						Λ	ount in Pc Cr	Additional	lisclosu	re of related	narty transactio	nns - ar	oplicat	le only	in case the related
						All	iount in RS Cr.	Additional C	etion r	olatos to loan	s inter-corners	to der	osits	advance	es or investments m
								party transa	iction re	elates to loan	s, litter-corpora	le ue	, , , , , , , , , , , , , , , , , , ,	auvanici	closed only once
								or given by	the liste	ed entity/sub:	sidiary. These d	ietaiis	need to	o be als	closed only once,
								during the r	eportin	ig period whe	n such transact	tion wa	as unde	ertaken	
															2 No. 200 1 No. 1 No. 12 Personal
	Details of the	Details of the	Type of related	Value of the	Value of	In case monie	s are due to	In case any	financia	al	Details of the	loans,	inter-c	orporat	e deposits, advance
	party (listed	counterparty	party transaction	related	transaction	either party as	a result of the	indebtedne	ss is inc	curred to			1776 24.45	estment	
	entity	Relationship	party management	party	during the	Opening	Closing	Nature of	Cost	Tenure	Nature	Inter	Tenu	Secu	Purpose for which
		of the		transaction	reporting	balance	balance	indebtedn			(loan/	est	re	red/	the funds will be
	/subsidiary)	25100 0000000		E C	period	(As on 30th		ess (loan/			advance/	Rate		unse	utilised by the
No	entering into	counterparty		as approved	period	1.4.177.741.5.17.277.501.501.501.501.5	March, 2024)				inter-	(%)		cure	ultimate recipient
	the	with the listed		by the audit		Sep, 2023)	March, 2024)				corporate	(20)		d	funds (end-usage
	transaction	entity or its		committee				debt/ any			deposit/	1			
		subsidiary			- 1			other etc.)			investment)	1			*
						F:					in vocanione)		-		
			Remmuneration paid										1		
			to Directors/ KMP (FY		at years		120121						1		
1	Canara Bank	Directors/KMP	2024)		2.63	0.00			L	L					
2	Canara Bank	Subsidiaries	Bank Balance	_	0.05	87.38	61.67	4							
			5.5 0-2 7		327.99	1.12	1.68								
3	Canara Bank	Subsidiaries	Rendering of Services		327.99	1.12	1.00	3							
			Bank Deposit			14									
			placed with Canara												
4	Canara Bank	Subsidiaries	bank	0	384.24	180.77		-			NA.	4			
5	Canara Bank	Subsidiaries	Premium Paid		598.91	0.00	0.00	2							
							2.5								
6	Canara Bank	Subsidiaries	Receving of Services		28.34	6.18									
7	Canara Bank	Subsidiaries	Dividend Received		33.08	0.00	0.00	-			_				
	1990 1995 <b>2</b> 0	w. or or or or or or			2.55	3.52	1.5	5							
8	Canara Bank	Subsidiaries	Interest Paid/ Payable Reimbursement of			3.32	1.5.								
			Salaries /allowances/		internal			1							
			sitting Fees to	-											
_	Carrage Dank	Subsidiaries	Directors		3.60	0.38	0.2	3							
9	Canara Bank	Subsidiaries	Directors	+	3.00			7							
			Rent												
10	Canara Bank	Subsidiaries	Received/Receivable	,	1.10	0.10	0.0	3							
	Canara Bank	- Associates & JV	Bank Balance	1	2.24	55.95	49.2	8							
	Cara Count			1											
12	Canara Bank	Associates & JV	Rendering of Services		0.54	0.00	0.0	0						7.0	
						_									Si .
	(		Bank Deposit placed			505245600									
	Canara Bank	Associates & JV	with Canara Bank		454.59			3		0	2 - The	10-	re	0	un das
14	Canara Bank	Associates & JV	Dividend Received		15.97				00	~	Eare	-	4	1	
15	Canara Bank	Associates & JV	Interest Paid		22.64			_		11070 10	* 0			//	
40	Canara Bank	Associates & JV	Interest Received		107.60	0.00	0.0	U]		A SARA	4 8			11	