

#### **G R INFRAPROJECTS LIMITED**

(Formerly known as G.R. Agarwal Builders and Developers Limited)

CIN: U45201GJ1995PLC098652

16th November 2021

To, **BSE Limited**Phiroze Jeejeebhoy Towers
Dalal Street, Fort
Mumbai – 400001

Scrip Code: 543317

National Stock Exchange of India Limited Exchange Plaza, Plot No. C-1

G Block, Bandra-Kurla Complex, Bandra(E)
Mumbai -400051

Symbol: GRINFRA

Sub: Investor Presentation on the financial results for the quarter and half year ended September 2021.

Dear Sir,

Please find enclosed herewith copy of Investor Presentation on the unaudited financial results of the Company for the quarter and half year ended September 2021. The above information is also being uploaded on the Company's website at www.grinfra.com.

This is for your information and records.

Thanking you,

Yours sincerely,

For G R Infraprojects Limited

Sudhir Mutha Company Secretary

ICSI Membership No. ACS18857

Enclosed: As above.

**CORPORATE OFFICE:** 

2nd Floor, Novus Tower Plot No. 18, Sector-18 Gurugram, Haryana-122015, India Ph.: +91-124-6435000 **HEAD OFFICE:** 

GR House, Hiran Magri, Sector-11 Udaipur, Rajasthan-313002, India Ph.: +91-294-2487370, 2483033 REGISTERED OFFICE:

Revenue Block No. 223 Old Survey No. 384/1, 384/2, Paiki and 384/3, Khata No. 464, Kochariya Ahmedabad, Gujarat-382220, India ISO 9001:2015 Reg. No.:RQ91/6251

Email: info@grinfra.com | Website: www.grinfra.com

**Getting People Places, Faster** 



G R Infraprojects Limited
Investor Presentation

Q2 & H1FY2022





Disclaimer Page 3 Highlights: Q2:2021-22 & H1 FY 2022 Page 4 What we do and key milestones Page 13 Overview- Historical Data (Financial & Operational) Page 18



#### **Disclaimer**

This presentation and the accompanying slides (the "Presentation"), which have been prepared by G R Infraprojects Limited (the "Company"), have been prepared solely for information purposes and do not constitute any offer, recommendation or invitation to purchase or subscribe for any securities, and shall not form the basis or be relied on in connection with any contract or binding commitment whatsoever. No offering of securities of the Company will be made except by means of a statutory offering document containing detailed information about the Company.

This Presentation has been prepared by the Company based on information and data which the Company considers reliable, but the Company makes no representation or warranty, express or implied, whatsoever, and no reliance shall be placed on, the truth, accuracy, completeness, fairness and reasonableness of the contents of this Presentation. This Presentation may not be all inclusive and may not contain allot the information that you may consider material. Any liability in respect of the contents of, or any omission from, this Presentation is expressly excluded.

Certain matters discussed in this Presentation may contain statements regarding the Company's market opportunity and business prospects that are individually and collectively forward-looking statements. Such forward-looking statements are not guarantees of future performance and are subject to known and unknown risks, uncertainties and assumptions that are difficult to predict. These risks and uncertainties include, but are not limited to, the performance of the Indian economy and of the economies of various international markets, the performance of the industry in India and world-wide, competition, the company's ability to successfully implement its strategy, the Company's future levels of growth and expansion, technological implementation, changes and advancements, changes in revenue, income or cash flows, the Company's market preferences and its exposure to market risks, as well as other risks. The Company's actual results, levels of activity, performance or achievements could differ materially and adversely from results expressed in or implied by this Presentation. The Company assumes no obligation to update any forward-looking information contained in this Presentation. Any forward-looking statements and projections made by third parties included in this Presentation are not adopted by the Company and the Company is not responsible for such third party statements and projections.



**Highlights:** 

Q2: 2021-22

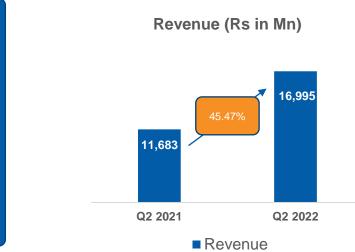
& H1 FY 2022

## Quarter Highlights

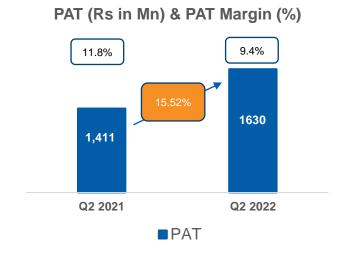
# Half Year Highlights

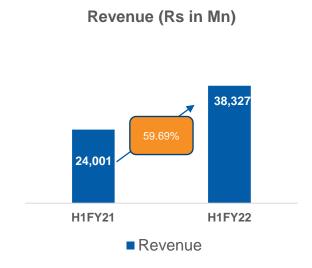
### GRIL

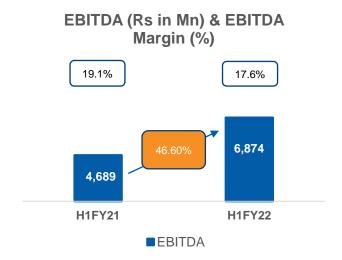
#### **Q2 & H1FY22 Financial Highlights**

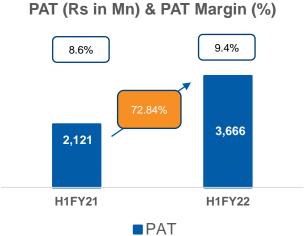






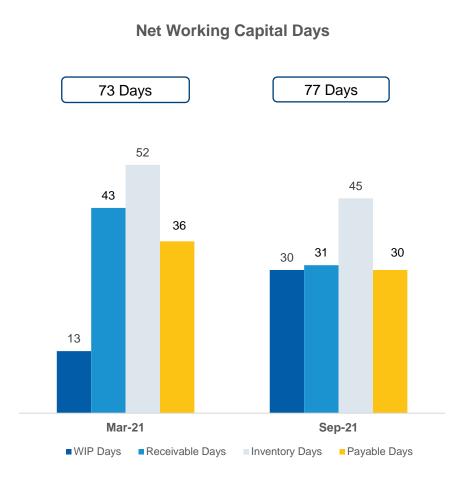


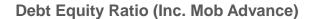


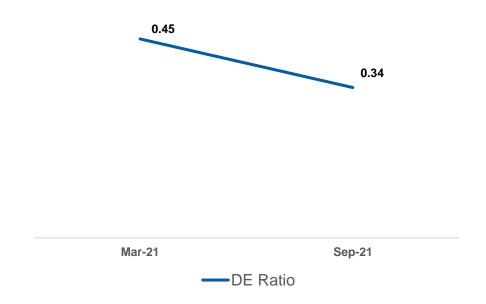




#### **Q2 & H1FY22 Financial Highlights**







#### **Standalone Profit and Loss Statement (Rs in Millions)**



Particulars	Q2 FY 21-22	Q1 FY 21-22	Q2 FY 20-21	D H1 FY 21-22	E H1 FY 20-21	F FYE 2020-21
Revenue from operations	16,994.79	21,331.77	11,683.09	38,326.56	24,001.22	72,444.55
Other income	339.38	301.95	324.01	641.33	578.01	1,274.88
Total income	17,334.17	21,633.72	12,007.10	38,967.89	24,579.23	73,719.43
Expenses						
Cost of materials consumed	820.48	510.79	122.87	1,331.27	230.25	1,112.98
Civil construction costs	11,707.62	15,864.69	8,033.96	27,572.31	17,605.67	52,771.36
Changes in inventories of finished goods and trading goods	(54.53)	(4.03)	(9.96)	(58.56)	(8.49)	(43.70)
Employee benefits expense	1,502.54	1,312.06	813.17	2,814.61	1,768.04	4,548.19
Other expense	228.64	182.85	145.45	411.48	250.51	799.94
CSR expense	10.99	11.63	10.42	22.62	44.58	151.99
EBITDA INR	3,118.43	3,755.73	2,891.19	6,874.16	4,688.67	14,378.67
EBITDA %	17.99%	17.36%	24.08%	17.64%	19.08%	19.50%
Finance costs	310.67	387.60	409.23	698.27	740.20	1,395.76
Depreciation and amortisation expense	709.95	665.90	522.85	1,375.85	996.72	2,268.39
РВТ	2,097.81	2,702.23	1,959.11	4,800.04	2,951.75	10,714.52
Tax	467.46	666.12	548.34	1,133.58	831.05	2,908.43
PAT	1,630.35	2,036.11	1,410.77	3,666.46	2,120.70	7,806.09

#### **Consolidated Profit and Loss Statement (Rs in Millions)**



Particulars	Q2 FY 21-22	Q1 FY 21-22	Q2 FY 20-21	D H1 FY 21-22	H1 FY 20-21	F FYE 2020-21
Revenue from operations	18,823.77	22,644.85	12,700.80	41,468.62	26,344.22	78,441.31
Other income	178.85	99.54	113.90	278.39	277.93	701.57
Total income	19,002.62	22,744.39	12,814.70	41,747.01	26,622.15	79,142.88
Expenses						
Cost of materials consumed	820.48	510.79	122.87	1,331.27	230.25	1,112.98
Civil construction costs	11,786.64	15,892.18	7,913.78	27,678.81	17,722.93	53,132.26
Changes in inventories of finished goods and trading goods	(54.53)	(4.03)	(9.96)	(58.56)	(8.49)	(43.70)
Employee benefits expense	1,502.97	1,313.65	791.64	2,816.63	1,770.76	4,576.26
Other expense	854.30	216.51	170.77	1,070.81	320.25	1,014.24
CSR expense	10.99	11.63	10.42	22.62	44.58	151.99
EBITDA INR	4,081.77	4,803.66	3,815.18	8,885.43	6,541.87	19,198.85
EBITDA %	21.48%	21.12%	29.77%	21.28%	24.57%	24.26%
Finance costs	886.79	1,201.07	901.44	2,087.86	1,687.06	3,616.94
Depreciation and amortisation expense	709.95	665.90	513.22	1,375.85	996.72	2,270.91
PBT	2,485.03	2,936.69	2,400.52	5,421.72	3,858.09	13,311.00
Tax	598.98	723.96	680.26	1,322.94	1,081.98	3,762.71
PAT	1,886.05	2,212.73	1,720.26	4,098.78	2,776.11	9,548.29

## LOA Received

### GRIL

#### **Recent Developments**

#### **PCOD Achieved**

- Gundugolanu Devarapalli Project (HAM)
- Varanasi Ring Road Project (EPC)
- Kamakhyanagar Duburi Project (EPC)

#### **Final COD Achieved**

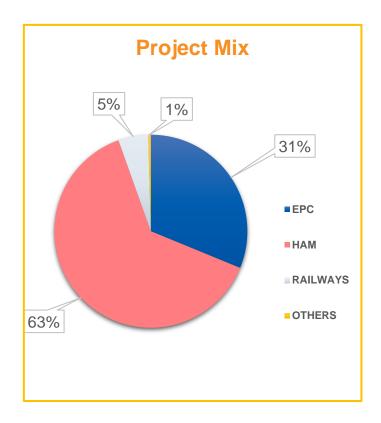
- Phagwara-Rupnagar Project (HAM).
- Porbandar Dwarka Project (HAM)

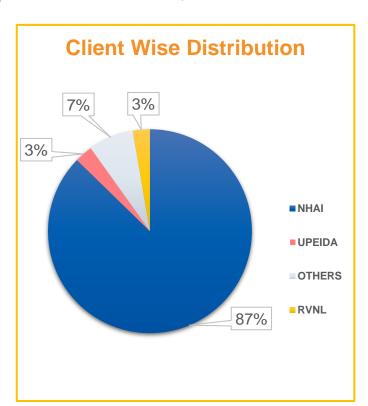
- Development of 6-lane Amritsar-Bathinda Greenfield section under Bharatmala Pariyojana Phase-I (Package-1) on Hybrid Annuity Mode Project with **BPC of Rs 9270.00 Million**
- Construction of Four / Six lane Greenfield Ludhiana Rupnagar National Highway under Bharatmala Pariyojana in the State of Punjab on Hybrid Annuity Mode, Package-1 with BPC of Rs 9510.00 Million
- Awarded Construction of Elevated Structures (Viaduct & Stations) of length 7.50Km (approx.) Reach-6 line of Bangalore Metro Rail Project with **Contract value of Rs 3648.76 Million.**

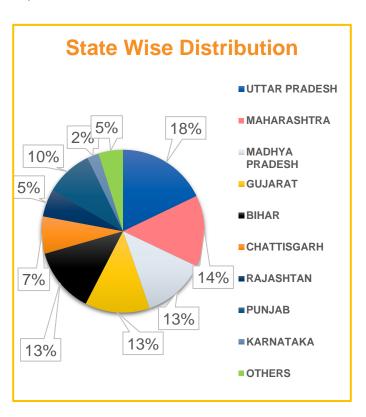




#### Order book as on September 30,2021 is Rs 157,824.76 Million\*





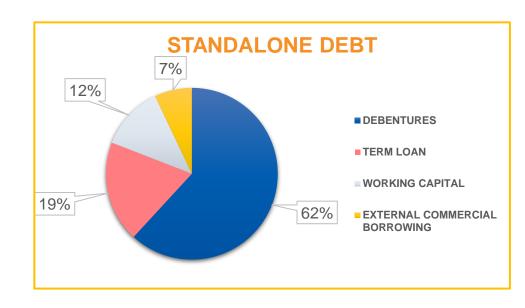


<sup>\*</sup>Order Book is exclusive of GST & In addition to this, we have been emerged as L-1 in 1 Metro Rail project amounting to Rs. 5,921.70 Million (Excluding GST).

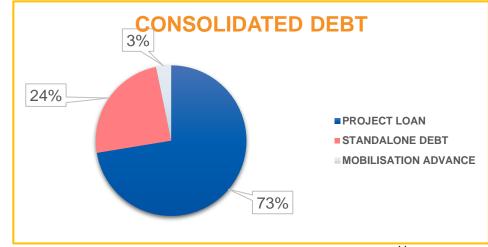
#### Debt Breakup (Fund Based) as on September 30,2021



Rs in Million	September 21
Debentures	7,450.19
Term Loan	2,293.28
Working Capital	1,453.93
Mobilization Advance	1,446.56
External Commercial Borrowing	847.83
Total Debt	13,491.79
#Cash and Bank	4,497.32
#Cash and Bank includes Lien Marked FDR's valuing	3,546.51



Rs in Million	September 21
Project loan*	35,787.62
Standalone debt	12,045.23
Mobilization Advance	1,596.09
Total Debt	49,428.94
#Cash and Bank	7,314.26
#Cash and Bank Balance includes Lien Marked FDR's valuing	3,734.52
*Includes AAA Rated Loans amounting Rs. 23,069 Million	



#### **Portfolio of HAM Projects**

Nagaur-Mukundgarh

Phagwara-Rupnagar

Porbandar-Dwarka

Handia-Varanasi

Operational

**Akkalkot-Solapur** 

Sangli-Solapur

**Gundugolanu Devarapalli** 

**Dwarka-Devariya\*** Construction

Under

Current Progress – 54.47%

Aligarh-Kanpur\*

Current Progress – 19.62%

**Ena-Kim Section Vadodra** Mumbai Expressway VI

Awaited

Date

Appointed

**Shirsad-Masvan Expressway** Vadodra Mumbai Package XIII

Raipur-Dhanbad Corridor

Galgalia Bahadurganj

Bahadurganj Araria

**Amritsar-Bhatinda Greenfield** 

Ludhiana-Rupnagar

12

<sup>\*</sup>Status as on November 15, 2021.









**HIGHWAYS** 



**METAL CRASH BARRIER** 



**BRIDGES** 



**EMULSION/PMB** 



**RAILWAYS & METRO** 



ROAD SIGNAGES AND,
MARKING PAINT



#### **Key Milestones**

1996-2000

- Commencement of business
- Take-over of business of M/s Gumani Ram Agarwal
- Foray into development of infrastructure projects

2006-2010

- Name changed to "G R Infraprojects Limited"
- Commissioned 30,000 MT PA Bitumen emulsion/PMB unit at Udaipur

2016-2019

- First HAM project awarded with Bid Project Cost of ₹ 13,670.0 Mn
- Divestment of equity stake in Jodhpur Pali Expressway Limited and Shillong Expressway Limited
- Awarded first railway project.
- Third bitumen emulsion manufacturing unit came up at Sandila, Uttar Pradesh

 Established centralized workshop with fabrication facilities at Udaipur.

- Equity investment by IBEF I, IBEF and IDFC
- Completed Shillong Bypass ~10 months prior to SCOD
- Commissioned Second 30,000 MT PA bitumen emulsion unit at Guwahati .Assam

2001-2005  Commenced operations of 24,000 MT PA, fabrication and galvanisation unit for metal crash barriers at Ahmedabad, Gujarat. 2011-2015

- Achieved PCOD for first NHAI HAM project, Phagwara Rupnagar
- Successful listing of the Company on BSE and NSE on July 19,2021

2020-2021



#### **Overview – GRIL Snapshot**

An Integrated EPC Company, with proven track record of timely project execution over last 25 years.



All figures as on September 30,2021



Presence in 15 States



4 Manufacturing Units



7000+ plant & equipment



15800+ employees



Dedicated repair & maintenance workshop



Rating
AA (Stable)
CRISIL & CARE



#### Committed to growth, with purpose



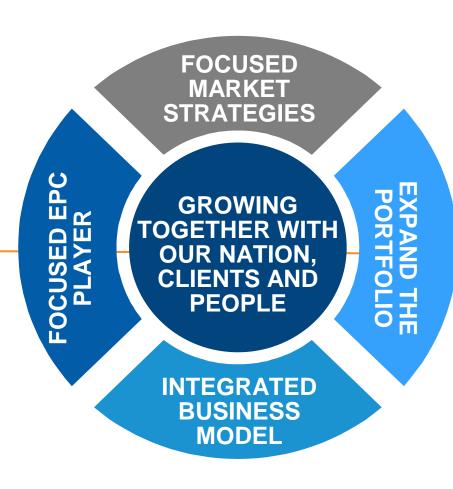
#### Construction

We understand the nations need, design it through perfection and build it to dreams



#### **Finance & Governance**

We drive business performance through disciplined financial management and governance





#### **Environment**

We show our care for the environment through CSR initiatives



#### **Stakeholders**

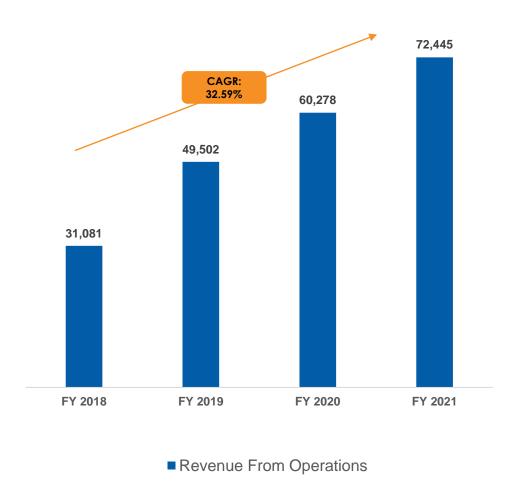
We bring benefits to all stakeholders that work with us and nurture a place to grow



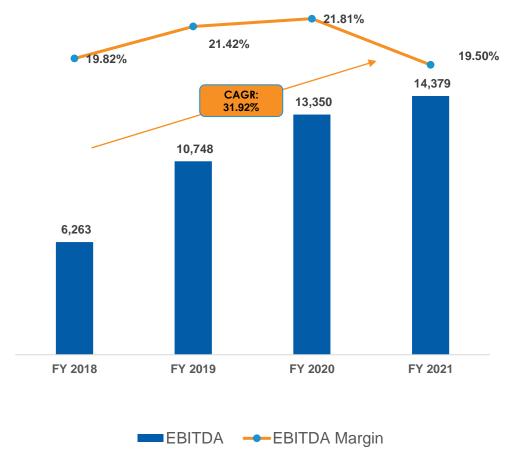


#### **Overview- Historical Financial Data**

#### Revenue From Operations (Rs in Mn)

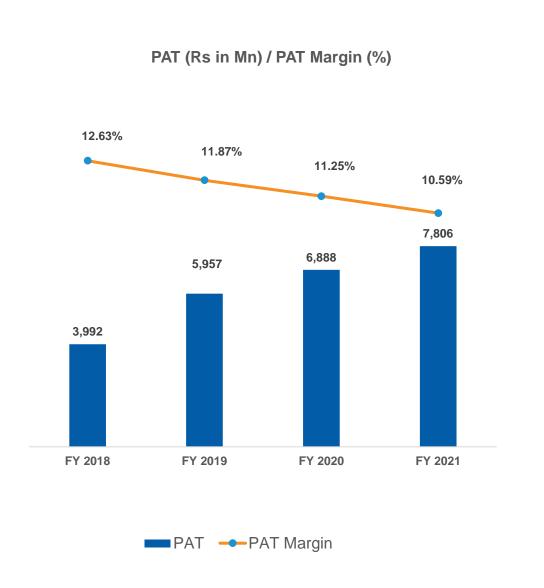


#### EBITDA (Rs in Mn) / EBIDTA Margin (%)

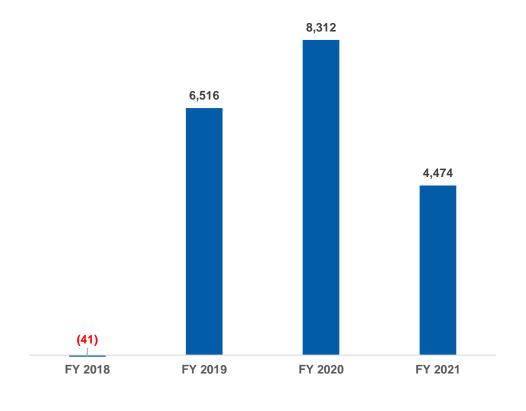




#### **Overview- Historical Financial Data**



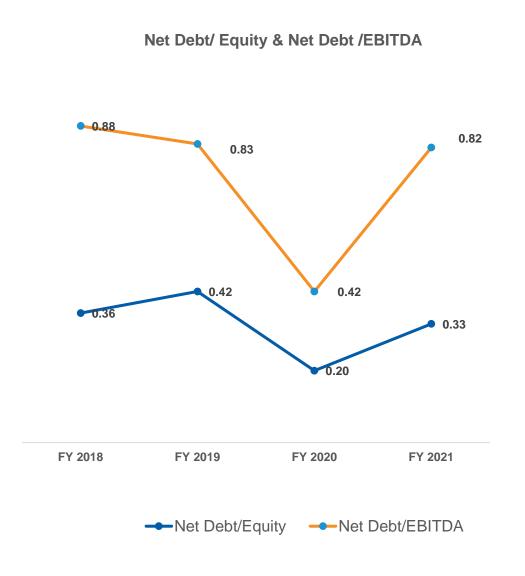
#### Net Cash Flow (Used In)/ from operating Activities (Rs in Mn)



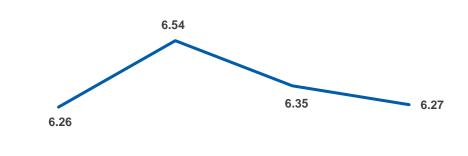
■ Net Cash From Operating Activities

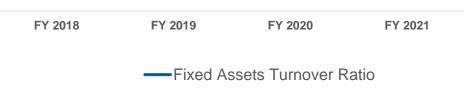


#### **Overview- Historical Financial Data**



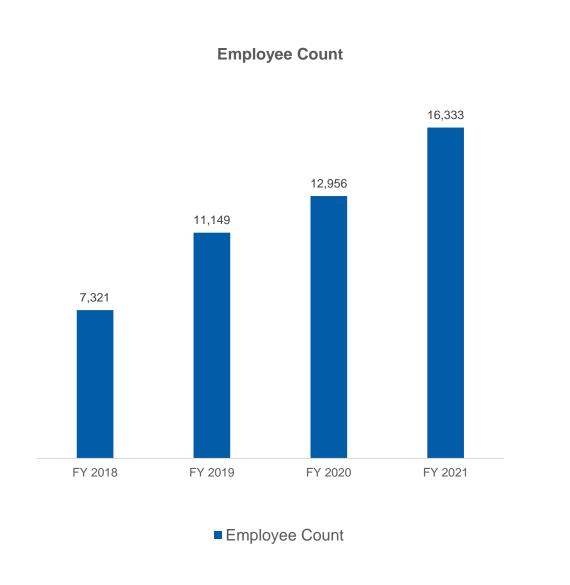
#### **Fixed Assets Turnover Ratio**

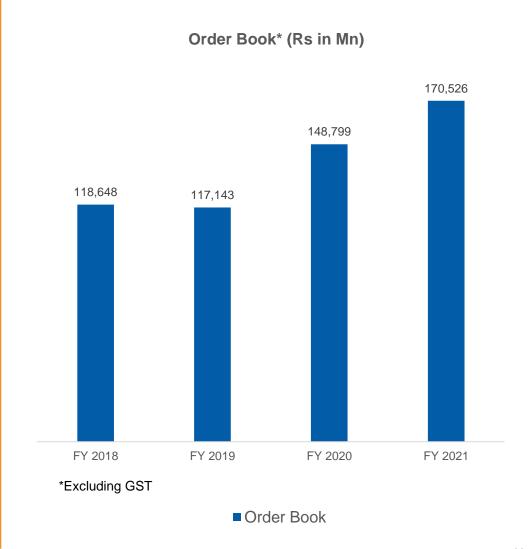






#### **Overview- Historical Operational Data**







**G R Infraprojects Limited** 

**Investor Presentation** 

Q2 & H1FY2022

#### **Thank You**

Anand Rathi, CFO
Plot No.18, Novus Tower, Sector-18
Gurugram, Haryana-122015
0124-6435000