### WEL/SEC/2023

### August 02, 2023

То,	
BSE Limited	National Stock Exchange of India Limited
1st Floor, Rotunda Bldg,	Exchange Plaza, C-1, Block-G,
Dalal Street, Fort,	Bandra Kurla Complex, Bandra (East),
Mumbai - 400 001.	Mumbai - 400 051.
Scrip Code: 532553	NSE Symbol: WELENT

Dear Madam/ Sir,

Subject: Investor Presentation pursuant to Regulation 30 of the SEBI (Listing Obligations and Disclosure Requirements) Regulations, 2015.

With reference to our letter no. WEL/SEC/2023 dated August 1, 2023 regarding Investors Presentation for Q1 FY24, please be informed that on page No.18 of the presentation the heading "Industry Dynamics – Roads Sector" be read as "Industry Dynamics – Water Sector".

The presentation after necessary typographical correction is attached herewith and the same is also uploaded on the website of the Company.

Please take the same on record.

Thanking you.

For Welspun Enterprises Limited

Nidhi Tanna Company Secretary ACS - 30465

### Welspun Enterprises Limited

Welspun House, Kamala City, Senapati Bapat Marg, Lower Parel (W), Mumbai 400013, India T: +91 22 6613 6000 / 2490 8000 | F: +91 22 2490 8020 E-mail: companysecretary\_wel@welspun.com | Website: www.welspunenterprises.com

Registered Address: Welspun City, Village Versamedi, Taluka Anjar, District Kutch, Gujarat 370110. India T: +91 28 3666 2222 | F: +91 28 3627 9010

# Welspun<sup>®</sup>ENTERPRISES

# WELSPUN ENTERPRISES LIMITED

Q1FY24 Investor Presentation 1<sup>st</sup> August 2023



BSE: 532553 | NSE: WELENT | ISIN: INE625G01013

# Safe Harbor



The information contained in this presentation is provided by Welspun Enterprises Limited (the "Company"). Although care has been taken to ensure that the information in this presentation is accurate, and that the opinions expressed are fair and reasonable, the information is subject to change without notice, its accuracy, fairness or completeness is not guaranteed and has not been independently verified and no express or implied warranty is made thereto. You must make your own assessment of the relevance, accuracy and adequacy of the information contained in this presentation and must make such independent investigation as you may consider necessary or appropriate for such purpose. Neither the Company nor any of its directors assume any responsibility or liability for, the accuracy or completeness of, or any errors or omissions in, any information or opinions contained herein. Neither the Company nor any of its directors, officers, employees or affiliates nor any other person accepts any liability (in negligence, or otherwise) whatsoever for any loss howsoever arising from any use of this presentation or its contents or otherwise arising in connection therewith.

The statements contained in this document speak only as at the date as of which they are made, and the Company expressly disclaims any obligation or undertaking to supplement, amend or disseminate any updates or revisions to any statements contained herein to reflect any change in events, conditions or circumstances on which any such statements are based. By preparing this presentation, none of the Company, its management, and their respective advisers undertakes any obligation to provide the recipient with access to any additional information or to update this presentation or any additional information or to correct any inaccuracies in any such information which may become apparent. This document is for informational purposes and does not constitute or form part of a prospectus, a statement in lieu of a prospectus, an offering circular, offering memorandum, an advertisement, and should not be construed as an offer to sell or issue or the solicitation of an offer or an offer document to buy or acquire or sell securities of the Company or any of its subsidiaries or affiliates under the Companies Act, 2013, the Securities and Exchange Board of India (Issue of Capital and Disclosure Requirements) Regulations, 2009, both as amended, or any applicable law in India or as an inducement to enter into investment activity. No part of this document should be considered as a recommendation that any investor should subscribe to or purchase securities of the Company or any of its subsidiaries or affiliates and should not form the basis of, or be relied on in connection with, any contract or commitment or investment decision whatsoever. This document is not financial, legal, tax, investment or other product advice. This presentation contains statements of future expectations and other forward-looking statements which involve risks and uncertainties. These statements include descriptions regarding the intent, belief or current expectations of the Company or its officers with respect to the consolidated results of operations and financial condition, and future events and plans of the Company. These statements can be recognized by the use of words such as "expects," "plans," "will," "estimates," or words of similar meaning. Such forward-looking statements are not guarantees of future performance and actual results, performances or events may differ from those in the forward-looking statements as a result of various factors and assumptions. You are cautioned not to place undue reliance on these forward looking statements, which are based on the current view of the management of the Company on future events. No assurance can be given that future events will occur, or that assumptions are correct. The Company does not assume any responsibility to amend, modify or revise any forward-looking statements, on the basis of any subsequent developments, information or events, or otherwise.

Any reference herein to "the Company" shall mean Welspun Enterprises Limited, together with its consolidated subsidiaries.

# Welspun Enterprises At a glance



### PAN INDIA PRESENCE

Across UP, Bihar, Tamil Nadu, Haryana, Maharashtra, Uttarakhand and more...

### DIVERSIFIED PORTFOLIO

Across Road, Water and Wastewater Verticals

### ASSET LIGHT MODEL

Operational excellence through complex engineering solutions, core project management expertise and selective executing partners.

### STRONG EXECUTION

Demonstrated execution with Record completion time of 19 months (vs. 30 months) of Delhi – Meerut Expressway

~53 % Revenue CAGR *(FY2017-23)* 

Among India's fastest growing infrastructure development companies

#After divestment of 6 road assets

### CURRENT PROJECT MIX #

HAM - 2 EPC - 3 BOT - 1

### Highway Portfolio Monetization

~₹ 60,000 Mn Enterprise Value

# ₹96 Bn\*

**Robust Order Book** 

Focused on execution

New order flows to be consistent with premium returns expectations

\* As on June 30<sup>th</sup>, 2023 and Including Rs 18,000 mn for O&M & asset replacement in MCGM STP project.



# ADVANTAGE WEL

# **Creating Value through a Clear Strategy**





# **Through an experienced Management**



Sandeep Garg	Lalit Jain	Neeraj Gupta	Yogen Lal	Rajesh Jain
Managing Director	<i>Chief Financial</i> <i>Officer</i>	Vertical Head (Roads)	Vertical Head (Water)	<i>Chief Human</i> <i>Resource Officer</i>
<ul> <li>Harvard graduate with ~40 years of experience in diverse roles in infrastructure and oil &amp; gas sectors</li> <li>Member of the Board</li> </ul>	<ul> <li>ICWA: Costing &amp; Accounting &amp; ICAI: Accounting &amp; Finance</li> <li>28+ years experience in Commercial, Accounts, Finance &amp; Indirect Taxation</li> </ul>	<ul> <li>24+ years of experience in Infrastructure operations including National Highways (in OSE), Township Projects</li> <li>Has completed more than Rs. 200 bn worth of projects</li> </ul>	<ul> <li>Civil engineer with 33+ years experience in infrastructure</li> <li>Extensive experience across various verticals in the field of infrastructure such as buildings, irrigation, underground metros and water</li> </ul>	<ul> <li>MBA (HR) and B.E. (Electronics)</li> <li>30+ years of diverse experience across sectors such as Infrastructure, Office, Automation, Electrical Service &amp; manufacturing, Renewable Energy, and Financial Services</li> </ul>

# **Proven track record**



### ₹ 39,000+ Mn ~570 km ~65 km Experience of operating ~570 km of Toll projects Robust road portfolio

### **Capability to execute complex projects**

WEL has demonstrated high level of operational excellence with the execution of several complex projects.

Key projects :

- Mukarba Chowk Panipat
- Chikhali-Tarsod
- Gagalheri-Saharanpur-Yamunanagar
- Chutmalpur-Ganeshpur & Roorkee-Chutmalpur-Gagalheri
- Maharashtra Amravati Package no. AM 2



### **Delhi Meerut Expressway**

Welspun Enterprises' completed portfolio includes the Delhi-Meerut Expressway / Expressway 3 which was National featured as an Engineering Marvel of India

- $\geq$ India's FIRST 14-Lane Expressway
- India's FIRST Green Expressway
- Received the "Gold Award" in the excellence in Project Management from MORTH
- India's FIRST HAM project to be awarded AAA (SO) credit rating
- India's FIRST HAM project to receive annuity
- India's FIRST HAM project to be refinanced post completion
- **Marvel of India** India's FIRST Completed HAM project Featured on History (332 Days ahead of schedule)




₹ 271 Mn Early completion bonus from NHAI

Engineering

Channel

**19 Months** 

Record completion time



**Engineering Marvels: Extreme Connects** Watch Video

# Awards, Accreditation & Accolades



Letter of appreciation by Prime Minister of India Shri Narendra Modi

> New Delhi 23 May, 2018

### Shri B. K. Goenka Ji,

I am delighted to know of your valuable contribution to the completion of Package I of Delhi-Meerut Expressway, which as you know got completed much before the target date.

We, as a nation, are standing at the cusp of a wave of development that is driven by a young nation with great aspirations. The infrastructure we are building will create new pathways for India's all-inclusive development and open new vistas of opportunity for our people.

It was our former Prime Minister Shri Atal Bihari Vajpayee's vision to connect each and every village and city with all-weather roads. He envisioned India's future built on a firm foundation of enhanced connectivity for people and businesses.

Today, from highways to I-ways, we are ensuring that our nation is ahead of the curve in infrastructural development.

The Delhi-Meerut expressway has showcased India's engineering capabilities that are well integrated with our goal of sustainable development. Also appreciable is the way in which the expressway has been converted into a green belt with initiatives such as drip water irrigation, solar plant and landscape development.

It is a matter of immense joy to see pride in people's eyes when they experience seamless commute through these modern day marvels. The new expressway is one such marvel that will ease the lives of citizens by saving them time and money as well as ensuring that local economy flourishes.

It is my firm belief that the highways built today will become runways for dreams of tomorrow to take flight. I, once again, congratulate everyone associated with this project for achieving a remarkable feat and delivering not just an expressway, but a roadway to progress and prosperity.

I wish you success in all your future endeavours.

Yours Sincerely.

(Narendra Modi)

### ASSOCHAM Unique Project of the Year Award presented by Shri Nitin Gadkari



### "Gold award" in Excellence in Project Management under PPP mode from MoRTH



### Appreciation by Shri Nitin Gadkari, Union Minister



### Letter of appreciation by Honorable Parliamentarian



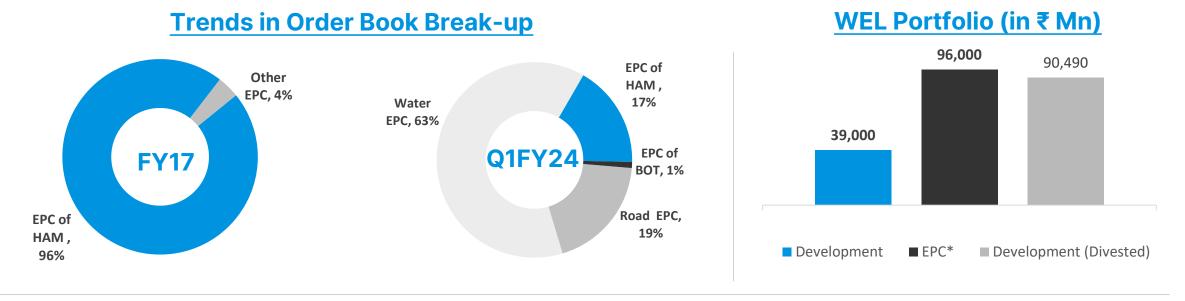
Place : Muktainagar Date : 30<sup>m</sup> June 2021 Rakalina Mitrill Kha

### Strong platform set for future growth **Current order Robust portfolio of Road and** ₹96 Bn\* book at Water projects (excluding GST) **Order Book Break-up Segment Break-up** 37% 83% ROAD EXTERNAL 63% WATER CAPTIV Е 17%

Current Order Book provides strong revenue growth visibility

# **Trends towards Diversification**





Way forward

Continuous focus on both development and EPC projects

Continue approach of prudent bid strategy to strengthen portfolio

Strategic positioning towards development (BOT & HAM) and EPC projects

Water & Wastewater to be one of the key growth driver and focus area

Apart from NHAI, evaluate road projects of State and local agencies

# Financials

# **Highway Portfolio Monetization - Actis Deal**



Project Name	Contract Type	Authority /Client	Status	ln ₹ mn	17,150	
Delhi-Meerut Expressway (Pkg 1)	HAM	NHAI	COD achieved			1.5x
Chutmalpur-Ganeshpur	HAM	NHAI	COD achieved			
Gagalheri-Saharanpur-Yamunanagar	HAM	NHAI	COD achieved			
Chikhali-Tarsod	HAM	NHAI	COD achieved			
Maharashtra Amravati (Pkg AM 2)	HAM	MH PWD	COD achieved			
Mukarba Chowk – Panipat	BOT (Toll)	NHAI	PCOD achieved	Equity	Invested (Boo	ok Value)



23,090

Proceeds from Divestment

# Excl. ~₹ 30,000 Mn Construction linked milestone / grant payments received/receivable from NHAI and PWD - Government of Maharashtra

### ~₹ 35,440 Mn Debt\* As on the date of First Closing

\*includes the undisbursed portion of ₹ 590 mn

Obtained all necessary regulatory and statutory approvals for First Closing and divestment of 100% stake in HAM assets and 49% stake in BOT toll assets from NHAI, PWD and lenders.

### **Expected Receivables**

Received ₹ 1,710 mn against total consideration expected of ₹ 2,595 mn

₹ 2,690 Mn to be disbursed after achieving balance 51% equity approval from NHAI with respect to Mukarba highway project

# **Income Statement Snapshot - Standalone**



Particulars (₹ Mn)	Q1FY24	Q1FY23	YoY %	FY23	Q4FY23	QoQ %
Revenue from Operations	6,807	6,745	1%	26,764	8,240	-17%
Other Income	287	164		986	597	
Total Income	7,095	6,908	3%	27,750	8,836	-20%
EBITDA	1,320	498	165%	3,353	1509	-13%
EBITDA margin	18.6%	7.2%	1,140 bps	12.1%	17.1%	153 bps
PBT Before Exceptional Item	1,200	316	279%	2,502	1,257	-4%
Exceptional Item	-	-		5,099	368	
PBT	1,200	316	279%	7,601	1,625	-26%
РАТ	896	250	259%	7,131	1,376	-35%
PAT margin	12.6%	3.6%	902 bps	25.7%	15.6%	-294 bps
Cash PAT	912	273	234%	2,082	1,019	-10%

Note: Cash PAT = PBDT- Current tax + Non-cash ESOP expenses | Prior figures have been restated wherever necessary.

# **Income Statement Snapshot - Consolidated**



Particulars (₹ Mn)	Q1FY24	Q1FY23	YoY %	FY23	Q4FY23	QoQ %
Total Income	7,500	7,155	5%	29,016	9,165	-18%
EBITDA	1,567	611	157%	3,911	1662	-6%
EBITDA margin	20.9%	8.5%	1,236 bps	13.5%	18.1%	275 bps
PBT Before Exceptional Item	1,265	335	277%	2,584	1,263	0%
Exceptional Item	0	0		4,830	594	
PBT	1,265	335	277%	7,414	1857	-32%
Profit from discontinuing operations*	-8	240		416	-141	
ΡΑΤ	928	491	89%	7,260	1,424	-35%
Cash PAT	984	300	228%	2,198	1,039	-5%

Note: Cash PAT = PBDT (before exceptional) – Current tax + Non-cash ESOP expenses | Prior figures have been restated wherever necessary

\* - Refers to projects which are being monetized

# **Balance Sheet Snapshot - Standalone**



Balance Sheet Snapshot (₹ Mn)	30 <sup>th</sup> June 2023	31 <sup>st</sup> March 2023
Net worth	22,354	24,652
Gross Debt	0	2,917
- Long Term Debt	0	0
- Short Term Debt (Working Capital Loan)	0	2,917
Cash & Cash Equivalents <sup>#</sup>	10,577	18,395
Net Debt / (Cash)	-10,577	-15,478
Other Long-Term Liabilities	181	135
Mobilisation advance payable	6,050	6,770
Total Net Fixed Assets (incl. CWIP)	1,395	1,360
Net Current Assets (Excl. Cash & Cash Equivalents) (adj.)	7,579	6,227
Other Long-Term Investments and assets (adj.)	9,041	8,493

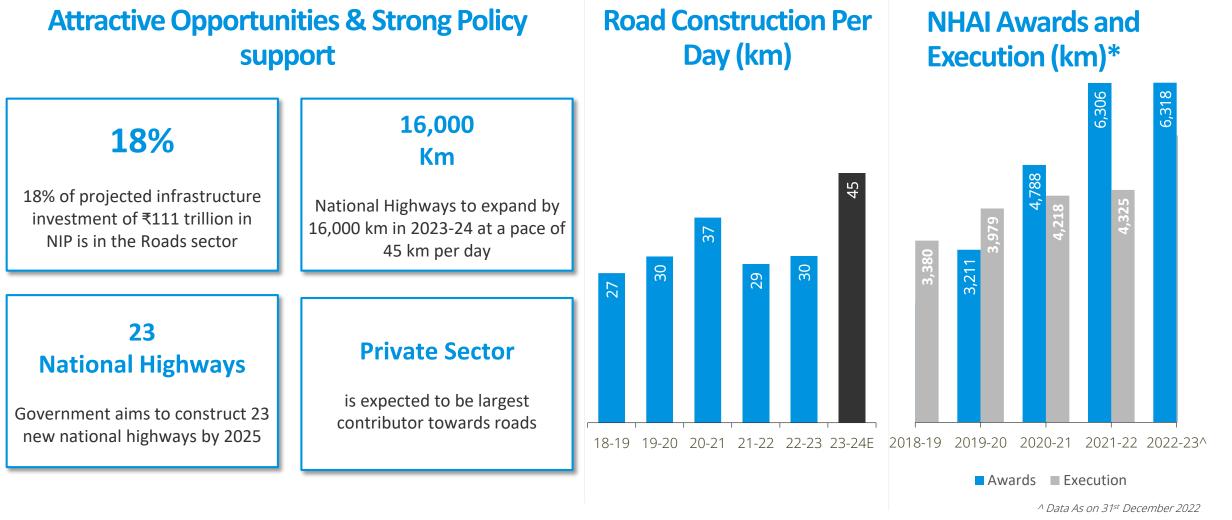
*# Includes Fixed Deposits kept with banks* 

Change in Net Debt by ~5 bn is on account of buyback worth Rs. 2,860 mn, investments of Rs. 610 mn in ongoing project and working capital of Rs. 1,352 mn

# Industry Outlook

# **Industry dynamics - Roads Sector**





\*Source: MoRTH (The Ministry of Road Transport and Highways) Annual Report FY 2022-23, Construction World.in

# Industry dynamics – Water Sector



Urban Water & Sanitation -Additional



Infrastructure Vision 2025

for Water Infrastructure



~100%

Of urban and rural households connected to piped-water supply

### Interlinking

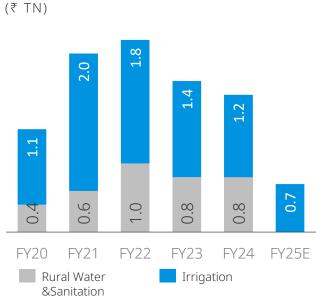
Of rivers to increase area under irrigation, domestic & industrial water supply

### ₹ 600 bn

Allocated for piped water mission to extend tapped water coverage to 38 million households in 2022-23

> Wastewater treatment

India's Waste Water treatment plants treat only 1/3rd of the waste water generated daily according to Central Pollution Control Board ₹ 12.6 tn capital expenditure to be spent in building Water Infrastructure



Government's Mission: 'Har Ghar Nal Se Jal' GoI targets households with piped-water supply in rural areas

(IN %)

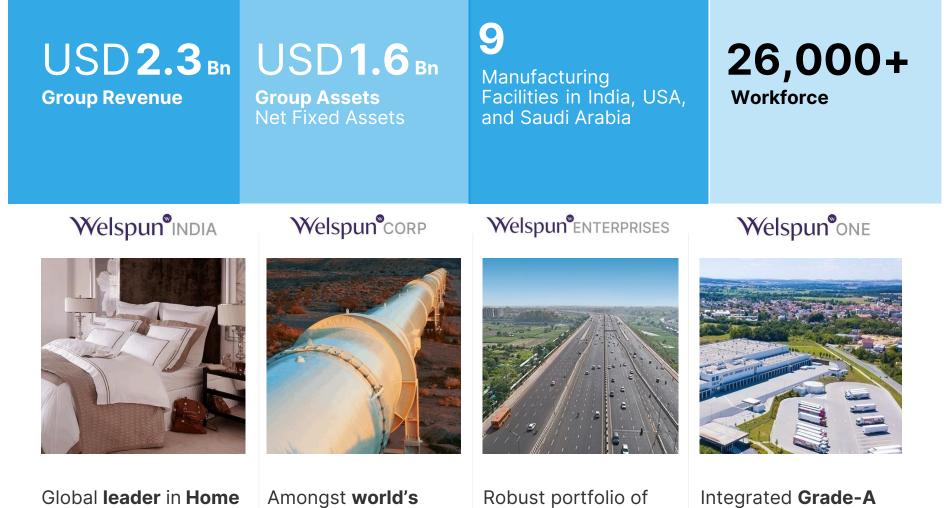
13%	14%	16%	17%	18%	100%
FY15	FY16	FY17	FY18	FY19	FY25E

With India's water crisis nearing a tipping point, the government announced the Jal Jeevan Mission to provide potable water to every rural household by 2024.

Welspun Group and CSR

# Welspun Group overview





Global leader in Ho Textiles Amongst **world's largest Line-Pipe** manufacturers Robust portfolio of **Roads & Water** Infra projects Integrated **Grade-A Warehousing** Solutions





Our social mission is enshrined within the 3Es i.e. Education, Empowerment and Environment & Health

### EDUCATION



### Project Gyankunj

To enhance the teaching & learning process for teachers & students with the use of technology

### ENVIRONMENT



### **Project Model Village**

To create a sustainable rural community that generates and maintains the resources to improve its level of well-being and happiness without depleting economic, social and environmental values.

### CURRENT REACH

05

Villages

19,600

People

### **EMPOWERMENT**



### Welspun Super Sports Women

To identify and support female athletes in achieving their sporting endeavors through scholarships

CURRENT REACH

14

Sports Women

### CURRENT REACH

03

Districts

Schools

116



Teachers Trained **55,750** Students

21



# SUMMARY FINANCIALS

# **Summary Standalone Financial Highlights**



Financial Year (Rs. Crs)	FY-21	FY-22	FY-23
Revenue	1,410	1,307	2,676
Operating EBITDA	169	144	237
Other Income	29	38	99
Exceptional income	0	0	510
Finance Cost	45	53	76
Depreciation	12	12	10
Тах	34	23	47
PAT (With Exceptional)	108	95	710
PAT Margin	7.5%	7.1%	25.6%

### **Steady & Prudent Growth**

- ✤ Revenue CAGR of ~22% and PAT CAGR of ~45% delivered over 5 years from FY19 to FY23
- Average PAT margin of ~14% over a 5 years period encapsulates our strategy of Value Creation through monetization of project portfolio
- ✤ Early and successful creation of Water vertical, to accelerate growth

# **Balance Sheet Summary**

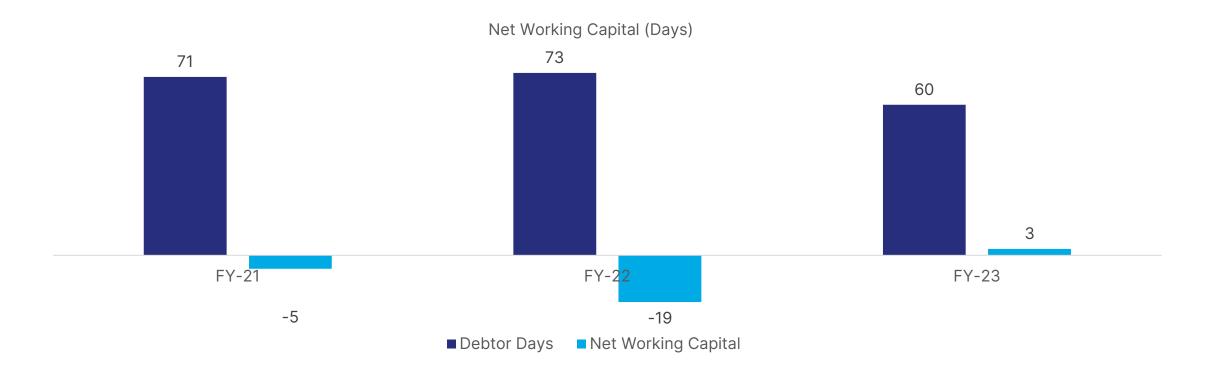


Financial Year (Rs. Crs)	FY-21	FY-22	FY-23
Gross Debt	602	502	292
Cash & Cash Equivalent	381	194	1,842
Net Cash	-221	-307	1,549
Net Worth	1,819	1,894	2,465
Core Invesments	1,622	1,812	488
Long Term Investments	320	393	424
Payback to Investors	30	22	135

### Value Creation at its Core

- Returned over Rs. 700 crores by way of dividends & buyback over FY17-Q1FY24
- Net worth crossed INR 2,000 crores and has nearly doubled in 6 years
- Well placed for next leg of growth

# **Consistently Light on Working Capital**



### **Key Highlight of WEL Model**

- WEL Consistently operates with near negative working capital
- Selective sourcing of inventory to ensure quality & timely work progress



# **APPENDIX**

Infrastructure Portfolio

### **Existing Projects**

1	HAM: Aunta - Simaria (Ganga Bridge with Approach Roads)
2	HAM: Sattanathapuram – Nagapattinam
3	EPC: Varanasi Aurangabad NH2 Project
4	EPC: UP State Water and Sanitation Mission
5	EPC: Dharavi Wastewater Treatment Facility (Mumbai)
6	BOT: Dewas Water
7	Investment in oil & gas blocks: potential value accretion

# **Diversified Infrastructure Portfolio**



		Project Names	Contract Type	Authority / Client	Status
		Aunta-Simaria	НАМ	NHAI	<b>Under Execution</b>
	Road Assets	Sattanathapuram-Nagapattinam (SNRP)	НАМ	NHAI	<b>Under Execution</b>
		Varanasi Aurangabad NH2 Project (VARP)	EPC	SIVAPTL	Under Execution
	Water/Wastewater	Dewas Water	вот	MPSIDC	Operational
		UP State Water and Sanitation Mission	EPC	SWSM	<b>Under Execution</b>
Welspun Enterprises		Dharavi Wastewater Treatment Facility (Mumbai)	EPC	MCGM	<b>Under Execution</b>
	Oil & Gas	3 Oil & Gas Blocks	-	-	Revenue from first block expected in FY25-26
	[ ]	Delhi-Meerut Expressway (Pkg 1)	НАМ	NHAI	COD achieved
		Chutmalpur-Ganeshpur & Roorkee- Chutmalpur-Gagalheri (CGRG)	НАМ	NHAI	COD achieved
	Road Assets Monetized	Gagalheri-Saharanpur-Yamunanagar (GSY)	НАМ	NHAI	COD achieved
		Chikhali-Tarsod (CT)	HAM	NHAI	COD achieved
	,	Maharashtra Amravati (Pkg AM 2)	НАМ	MHPWD	COD achieved
L	,	Mukarba Chowk – Panipat (MCP)	BOT (Toll)	NHAI	PCOD achieved



### **Project details**

Project Length (Kms)	08.15 Km
Acquisition Date	Aug 2018
Financial Closure	Achieved
Appointed Date	30 <sup>th</sup> Aug 2018
Scheduled Construction Period	42 Months <sup>^</sup>
Concession Period after COD	15 Years

^ EOT up to 29th October 2024 approved by NHAI

### Project cost & financing \* (₹ Mn)

Bid Project Cost (with forecasted escalation)	15,740
Means of Finance	
NHAI	6,296
Debt	6,480
Sponsor's Commitment	1,530
O&M Payment (First Year)	99

O&M Payment (First Year)	99

\* Forecasted figures

# HAM **Aunta-Simaria** (Ganga Bridge with **Approach Roads**)

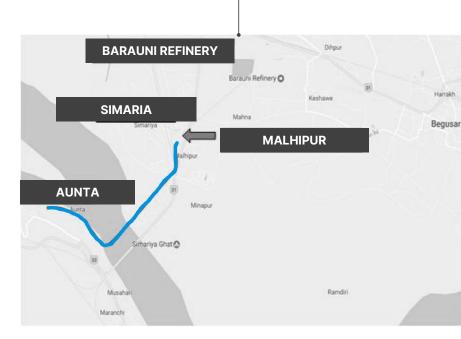
### SCOPE

Six- Laning from Aunta-Simaria (Ganga Bridge with Approach Roads) Section from km 197.9 to km 206.1 of NH-31 in Bihar. Includes widest extradosed bridge on Ganga river

### **STATUS**

NHAI declared the Appointed Date as 30<sup>th</sup> August 2018

The project is under execution





### **Project details**

Project Length (Kms)	55.755 Km
Award Date	July 2018
Financial Closure	Achieved
Appointed Date	5 <sup>th</sup> Oct 2020
Scheduled Construction Period	24 months <sup>^</sup>
Concession Period after COD	15 Years

^ EOT up to 17th January 2025 approved by NHAI

### Project cost & financing \* (₹ Mn)

Bid Project Cost (with forecasted escalation)	25,220
Means of Finance	
NHAI	10,009
Debt	10,004
Sponsor's Commitment	3,000
O&M Payment (First Year)	50

### ۵ கங்கை SATTANATHAPURAM Mayiladuthurai மயிலாடுதுறை (22) ((ありおらけあの) திருபட்டூர் 1(675-611) (147) Kumbakonam கும்பகோணம் Thania ப்பள்ள NAGAPATTINAM கைகாகல்லா

Thiruvaru திருவாரூ வன்னார்குடி Thirukkuya (146) Kottu கிருக்குவன Carri Ri Vettaikaranirup Gandharvakott Vettikade கீரனார் கந்தர்வகோட்டை பின்றாக படை வெட்டிகாடு

23

Koothanur

சாத்தனார்

8 =

\* Forecasted figures

# **SCOPE**

(SNRP)

HAM

4 laning of Sattanathapuram to Nagapattinam (Design Ch Km 123.8 to Km 179.6) section of NH-45A (New NH -332) in Tamil Nadu

Sattanathapuram-

Nagapattinam

### **STATUS**

Received Appointed Date on 5<sup>th</sup> October 2020 with 4 lane road & 4 lane structures as against 4 lane road & 6 lane structures specified in the Concession Agreement

The project is under execution.



# **EPC** Varanasi Aurangabad NH2 Project (VARP)

### SCOPE

Six laning of Varanasi – Aurangabad section of NH-2 from km 786.00 to km 978.00 (length 192.400 km) in the state of Uttar Pradesh & Bihar

### Project Road GHAZIPUR \_ \_ \_ Existing Toll Plaza BUXAR Proposed Toll Plaza BIHAR Soma Camp WANAR ISOLUX CORSAN JP-BIHAR DAWATH DINARA BORDER ANDAUL BHABHUA CHANDAULK RHAGWANPU 675 SASAR Naugart AURANGABAD ROBERTSGANJ PACKAGE-A

### **Project details**

Project Length (Kms)	192.4			
Original Contract				
Commencement Date	30th Sep 2021			
<b>Construction Period</b>	24 Months			
Additional Contract				
Construction Start Date	May 2022			
Construction End Date	Nov 2023			

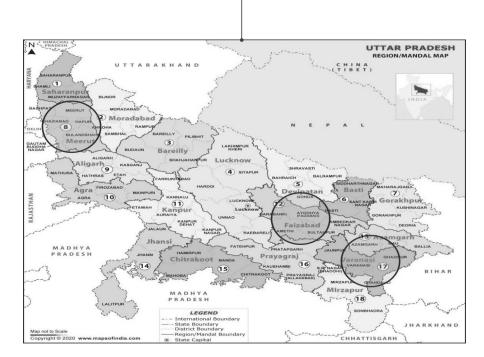
### **Status**

Total contract value of ~Rs 35,977Mn comprising original scope and order for additional scope



### SCOPE

Rural Water Supply project under Jal Jeevan Mission by State Water Sanitation Mission UP, scope includes Survey, Design, Preparation of DPR, Construction, Commissioning and O&M for 10 years of various Rural Water Supply Projects in the State of Uttar Pradesh



•	
Project Scope	Water Supply to Villages
Est aggregate contract value (excluding O&M value and GST)	₹ 29,000 Mn

**Project details** 

S No.	Revenue Division	District	No of Villages
1	Varanasi	Jaunpur	747
2	Varanasi	Sant Ravidas Nagar	877
3	Ayodhya	Ambedkar Nagar	241
4	Ayodhya	Amethi	240
5	Meerut	Bulandshahr	439
Total No of Villages			2,544



# ₹29,000 **Mn worth** order under execution in EPC water segment



Estimated aggregate contract value: ₹29,000 Mn. The final value will be determined on completion of preparation of Detailed Project Report (DPR) by the JV and its approval by the SWSM Preparation of DPR and Construction of the Project is to be progressively completed in 21 months (after signing cover agreement) and thereafter Operated and Maintained for a period of 10 years Execution of EPC Projects across Jaunpur and Sant Ravidas Nagar in Varanasi division, Ambedkar Nagar and Amethi in Ayodhya division & Bulandshahr in Meerut division

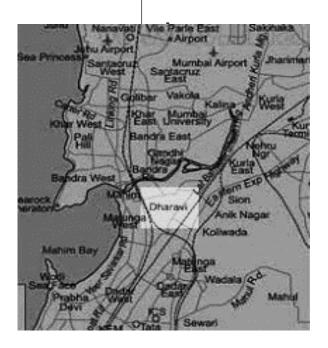
years of Rural Water Supply



# **EPC** Wastewater Treatment Facility - Mumbai Sewage Disposal Project

### SCOPE

Design, Build, Operation and Maintenance of 418 MLD Dharavi Wastewater Treatment Facility including 209 MLD Tertiary treatment facility under Mumbai Sewage Disposal Project, Stage II (Priority Works)



### **Project details**

Contract period	60 Months for Design Build, 15 years of operation and maintenance
Welspun Enterprises share in JV	80%

### **Status**

LOA received on May 27, 2022

Project Commencement date – July 4, 2022

Total consideration of ~₹ 46,360 Mn (inclusive of GST)

Initial mobilisation of civil contractors has commenced. The Company is in final stages of obtaining preconstruction approvals



# BOT<br/>Dewas<br/>Water SupplySectorProject NameLocationCODConcession<br/>EndDewas Water\*MPApr-20Jun-37

### \*Dewas Water – Modified Project

- Modified project involves the supply of treated water of up to 23 MLD to industrial customers in Dewas
- FY23 revenue stands at ₹124.9 mn with EBITDA of ₹66.7 mn



Investment in Oil & Gas	
<b>blocks:</b> Potential value accretion	

Adani Welspun Exploration Ltd (AWEL), a 65:35 JV between Adani Group & WEL, is the key investment vehicle

Block Name	Location	AWEL Stake	WEL Effective Stake	Status
MB-OSN-2005/2	Mumbai Offshore	100.0%	35.0%	AWEL drilled a well and had made a hydrocarbon discovery wherein three layers have proven to be gas bearing, two layers have flown good amount of gas to surface. A discovery has been declared and plans are on for early monetization though development. The field development plan is currently being finalized. Estimated resources and reserves are under finalization.
GK-OSN-2009/1	Kutch Offshore	25.0%	8.75%	FDP (Field Development Program) is under revision and finalization by the Operator ONGC based on which the commercial viability will be decided.
B9 Cluster (DSF)	Mumbai Offshore	100.0%	35.0%	A well has been drilled and data evaluation studies are in progress following which, resource and reserve/ reserve estimation has been taken up and further Field Development studies are being carried- out.

**Revenue from first block expected in FY25-26** 

# Thank You

For further details please contact

CORPORATE OFFICE

### WELSPUN ENTERPRISES LIMITED CIN: L45201GJ1994PLC023920

Welspun House, 5th Floor, Kamala Mills Compound, Senapati Bapat Marg, Lower Parel, Mumbai - 400 013, India investorrelations\_WEL@welspun.com/Siddharth\_Bharadwaj@welspun.com Mr Salil Bawa, Head – Group Investor Relations Mr. Siddharth Bharadwaj, Lead - Investor Relations

Connect with us:

MelspunWorld



in /company/welspun-group

INVESTOR RELATIONS ADVISORS : Strategic Growth Advisors Pvt. Ltd. CIN: U74140MH2010PTC204285

Mr. Jigar Kavaiya / Mr. Pratik Shah jigar.kavaiya@sgapl.net / p.s.shah@sgapl.net

÷.