Registered Office: 502-503, SAKAR III, OPP. OLD HIGH COURT, OFF ASHRAM ROAD, AHMEDABAD-380014, GUJARAT, INDIA PH.: +91-79-40507000, 27541989 E-mail: finance@armanindia.com CIN: L55910GJ1992PLC018623

Date: November 16, 2022

То,	То,
BSE Limited	National Stock Exchange of India Limited
P. J. Tower,	"Exchange Plaza" C-1, Block G,
Dalal Street,	Bandra Kurla Complex,
Mumbai-400001	Bandra, Mumbai- 400051
Script Code: 531179	Symbol: ARMANFIN
ISIN: INE109C01017	Series: EQ

Dear Sir,

SUB: PRESENTATION ON FINANCIAL PERFORMANCE

Pursuant to Regulation 30 of SEBI (Listing Obligations & Disclosure Requirements) Regulations, 2015 and our previous letter dated November 14, 2022 vide which the Company has published the standalone / consolidated financial results for the quarter / half year ended on September 30, 2022, we are enclosing a presentation on financial performance of the Company.

Kindly take it on your record.

Thanking you,


Yours faithfully,

For, Arman Financial Services Limited

Jaimish Patel Company Secretary M. No.- A42244

Arman Financial Services Limited





Q2 & H1 FY23 Investor Presentation

Safe Harbour




This presentation and the accompanying slides (the "Presentation"), which have been prepared by **Arman Financial Services Ltd.** (the "Company"), have been prepared solely for information purposes and do not constitute any offer, recommendation or invitation to purchase or subscribe for any securities, and shall not form the basis or be relied on in connection with any contract or binding commitment whatsoever. No offering of securities of the Company will be made except by means of a statutory offering document containing detailed information about the Company.

This Presentation has been prepared by the Company based on information and data which the Company considers reliable, but the Company makes no representation or warranty, express or implied, whatsoever, and no reliance shall be placed on, the truth, accuracy, completeness, fairness and reasonableness of the contents of this Presentation. This Presentation may not be all inclusive and may not contain all of the information that you may consider material. Any liability in respect of the contents of, or any omission from, this Presentation is expressly excluded.

This presentation contains certain forward looking statements concerning the Company's future business prospects and business profitability, which are subject to a number of risks and uncertainties and the actual results could materially differ from those in such forward-looking statements. The risks and uncertainties relating to these statements include, but are not limited to, risks and uncertainties regarding fluctuations in earnings, our ability to manage growth, competition (both domestic and international), economic growth in India and abroad, ability to attract and retain highly skilled professionals, time and cost over runs on contracts, our ability to manage our international operations, government policies and actions regulations, interest and other fiscal costs generally prevailing in the economy. The Company does not undertake to make any announcement in case any of these forward-looking statements become materially incorrect in future or update any forward-looking statements made from time to time by or on behalf of the Company.

Contents





Quarterly Business Update

Page 4 - Page 8

About the Company

Page 9 - Page 15

Presence in Attractive Retail Lending Segments

Page 16 - Page 22

Efficient Liability Management

Page 23 - Page 26

Strong Financial Performance

Page 27 - Page 40





Quarterly Business Update

H1 FY23 Performance Highlights*



Assets Under Management	Disbursement	Shareholder's Equity	Profit Before Tax	Profit After Tax
INR 1,436 Crore	INR 657 Crore	INR 311 Crore	INR 47 Crore	INR 36 Crore
(+58% Y-o-Y)	(+69% Y-o-Y)	CRAR Arman (Standalone): 51.21% Namra Finance: 22.51%	(+237% Y-o-Y)	(+323% Y-o-Y)
Provisions and write offs	Asset Quality	Return Ratios#	Collection Efficiency	Active Customer Base
INR 21 Crore Cumulative Provisions stood at INR 70 Crore (covering 4.9% of the consolidated AUM, 5.2% on-book)	GNPA: 3.3% NNPA: 0.1%	ROAA: 5.3% ROE: 27.2%	Steady and healthy with each month being north of 98.2%^	More than 5.4 Lakhs

^{*}Numbers on consolidated basis

^For the month of September 2022

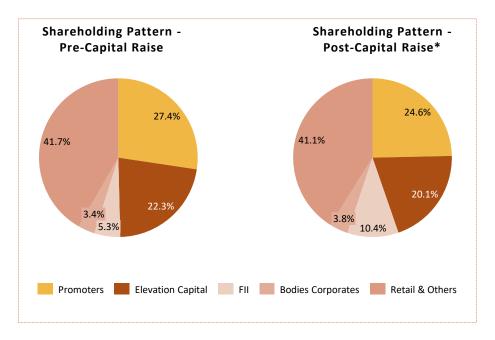
[#]On annualised basis
ROAA - Return on Average AUM; ROE - Return on Equity

Update on Fund Raise (1/2)



Company raised INR 115 crore via allotment of CCDs and OCRPS on a preferential basis

- Allotment of 6,24,388 Unsecured Compulsorily Convertible Debentures ("CCDs") on preferential basis to Investors belonging to non-promoter category.
 - The total amount raised is approximately Rs. 76.8 crore.
 - Some of the marquee investors include fund(s) controlled by Singapore based Sixteenth Street Capital and USA based Seven Canyons Advisors.
 - Other investors include both domestic and foreign individuals.
- Allotment of 3,10,972 Optionally Convertible Redeemable Preference Shares ("OCRPS") on preferential basis belonging to non-promoter category.
 - The total amount raised is approximately Rs. 38.2 crore.
 - The investors include a mix of individuals and family offices.



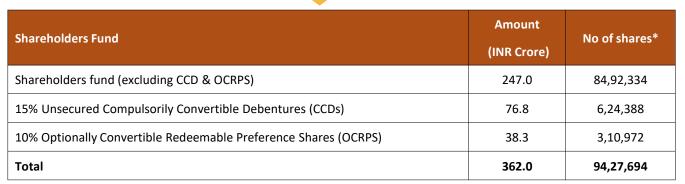
The mix of Tier I & II equity capital will be used to fund the targeted growth plans of approximately INR 2,500 Crore with a healthy capital adequacy and debt-equity ratio by leveraging our presence in the MFI, MSME, Two-Wheeler, and other loan segments which will enables the company to achieve a sustained growth momentum in the coming few quarters.

Update on Fund Raise (2/2)

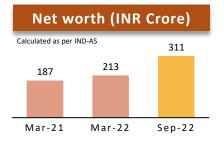


Particulars	31-Mar-22
Equity Share Capital	INR 213 Crore
Total Shares Outstanding	84,92,334 Shares

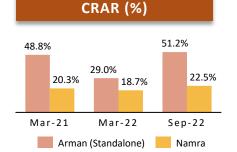
Particulars	Fund Raised on 28-Sep-22
CCDs	INR 76.8 Crore
CCDs Outstanding	6,24,388 CCDs
OCRPS	INR 38.2 Crore
OCRPS Outstanding	3,10,972 OCRPS



^{*}on fully diluted basis







Impact of RBI's New Microfinance Guidelines



Annual household income limit raised to INR 3 Lakh

Maximum FOIR of 50% considering all outstanding loans of the household

Removal of Pricing Cap

Qualifying assets limit revised from 85% of net assets to 75% of the total assets

- Increased annual household limit from INR 1.25 Lakh to INR 3 Lakh will provide more headroom to NBFC-MFIs to lend to more customers.
- This will help microfinance lenders to service consumers from diverse segments.

- The regulator has capped the monthly loan repayment of borrowers, it should not exceed half the monthly household income.
- This will reduce the pressure of EMI repayments on the borrowers, as well as lead to lower delinquency and lower credit costs for the industry.
- The RBI removal of the interest rate ceiling on loans offered by NBFC-MFIs has put all microfinance lenders including banks, small finance banks, NBFC and not-for-profit companies on a uniform regulatory platform.
- This has allowed lenders to go for risk-based pricing.

• Increasing the nonqualifying asset limit provide MFIs more flexibility to experiment and innovate new products and achieve more balanced lending portfolio, reduce the cyclicity and volatility impact on the balance sheet, and strengthen the ability of institutions to weather any external risks.





About the Company

About Arman Financial Services



About the Company

- · A diversified NBFC focusing on large under-served rural & semi-urban retail markets
- Founded in 1992 by Mr. Jayendra Patel in Ahmedabad
- Listed on BSE in 1995 and on NSE in 2016
- Strong Management Team having a combined experience of 100+ years in the Lending Business

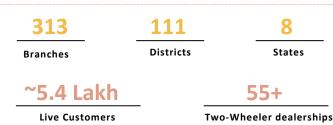
Strong Financial Performance

- High-Growth Trajectory (FY16-22 CAGR):
 - AUM: 39%
 - Net Income: 34%
- Consolidated debt to equity ratio of 4.65:1– Sufficient Capital to drive growth going forward*
- High Return Ratios ROE: 15.6%; ROAA: 3.1%-fast recovering from the COVID impact*

Efficient Liability Management

- Consistent rating upgrades backed by strong financial & operating performance
 - Currently rated BBB+(Stable Outlook) by CARE Ratings for NCDs and ACUITE A- (Stable Outlook) for NCDs and Bank Borrowings
- · Track record of consistent profitability- Never reported an annual loss
- Completely in-house operations with bottoms up driven credit appraisal models and rigorous collections practices





Began operations in Gujarat and has continuously undertaken expansion since 2014 to achieve geographic diversifications

Positive ALM	
---------------------	--

32+

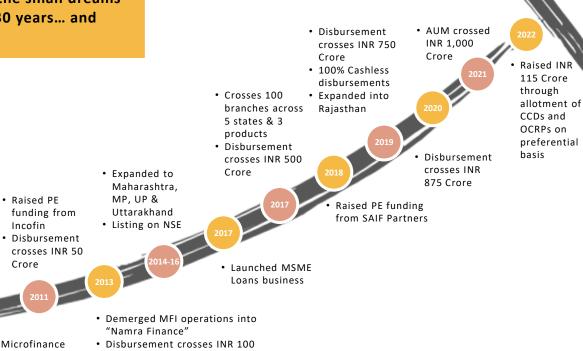
Comfortable Liquidity Position

Diversified Borrowing Profile & Relationship with Banks & FIs

Journey so Far







- Company Incorporated
- Started bill discounting & Machine leasing

Launched 2W Loans

- - Listing on BSE Issue subscribed 22x
- Launched Microfinance business

Raised PE

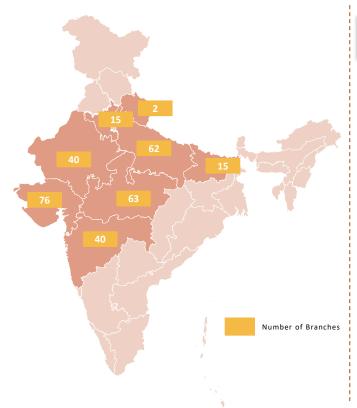
Incofin

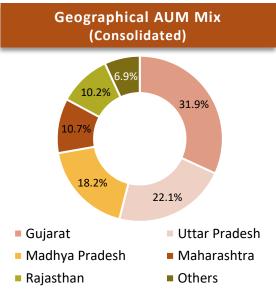
Crore

Crore

Geographical Footprint







Number of Branches	H1FY23	H1FY22
Microfinance	253	204
MSME	56	45
2W & Rural 2W	18	14
Total	313	253

313
Branches

~5.4 Lakh

Active Customers

2,620

1,987

No of Employees

No of Loan Officers

Strong presence in the states of Gujarat, Rajasthan, Maharashtra, Madhya Pradesh, Uttar Pradesh and Uttarakhand & forayed into two new states of Bihar & Haryana

Strong Underwriting Measures by Leveraging Digital Transformation



Instant Verification Of Key Details

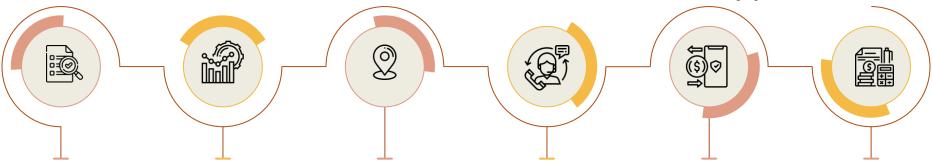
- The LOS* & LMS* System facilitates instant verification
- · KYC Validation through OCR and face recognition
- · Mobile No. verification through OTP
- Customer identity verification through UPI System
- · Bank Account verification through "penny-drop"

Traceability

- Better customer traceability by 4D customer
 Verification, which includes geotagging (Latitude, Longitude), House Picture, auto address capture, and Mobile verification
- Centre Branch Geo fencing to avoid any slippages in the defined process
- Audit trail of each stage

Superior Collection

- Mobile-based collection at Point of transaction
- Customized UPI QR code to each customer facilitating them to Go Cashless
- An easy way out to Prepone and postpone the due dates in case of Holidays
- Instant acknowledgment SMS to the customer in vernacular languages



Instant First-level Credit Assessment

- Immediate household-based credit assessment through Credit Bureau API integration and robust rule engine
- Algorithm based risk assessment
- Fully compliant with new RBI regulations for household income assessment
- Overlapping customers will be alerted by the system across products and divisions to avoid over indebtedness

Customer Gain

- · Paperless disbursement through eSign
- Providing intimation of each relevant transaction through SMS to every customer
- Tele-calling will happen through the system with a call recording facility
- Will develop customer facing app post implementation

Loan Management

- Loan Utilization check
- Instant pre-closure and presettlement and its simulation for the customer to understand
- Hassle-free check in case of advance or Overdue collection
- Centre & Customer categorization based on repayment trends

~50% Reduction in TAT between sourcing documents and fund disbursement

*Loan Origination System (LOS), Loan Management System (LMS)

Eminent Board of Directors



Alok N. Prasad

Chairman

A veteran banker with over 35 years of regulatory, banking and financial services experience, with Senior positions at RBI, NHB, and Citi Bank. He was the founder CEO of MFIN, the Industry Body and Self-Regulatory Organization (SRO) for Microfinance Institutions (MFIs) in India. He has served on has served on a number of committees of the Ministry of Finance, Govt of India.

Yash K. Shah

Independent Director

He is a Chartered Accountant and currently a partner at DBS & Co. He is an expert in the fields of Mergers & Acquisitions and Valuations. Prior to DBS, he was at KPMG in the MA division. He has written various papers on Domestic Transfer Pricing and Cross Border Transactions and also given numerous lectures in the topic of M&A

Ramakant Nagpal

Independent Director

He is a Chartered Accountant with over three decades of senior level banking and finance experience. He has worked at Centurion Bank, Central Bank, and was the MD/CEO of Central Bank Housing Finance. He was heading Internal audit at Central Bank of India, and as statutory auditor of a Cooperative Bank. He also headed the Finance Department of a Leading Central Government Pharma Company.

Jayendrabhai B. Patel

Vice Chairman & Managing Director

He has been an entrepreneur for 45 years. He was involved in a pharmacy business in a USA early in his career followed by running a textile start-up in Gujarat. He founded Arman in 1992 and has been at the helm of management since then. He is the founder member of the Gujarat Finance Companies Association and presently serves as Vice-Chairman of the Association.

Ritaben J. Patel

Non-Executive Director

She holds Banking qualifications from First National Bank of Chicago, USA and has worked with various other USA banks like Golf Mill Bank and Morton Grove Bank in various capacities for more than a decade. She holds a B. A. in Economics.

Mridul Arora

Nominee Director

He is the nominee director of Elevation Capital (Erstwhile SAIF Partners). Prior to joining Elevation, Mridul was an Engagement Manager with McKinsey & Company where he focused on financial services, in particular banking, insurance, and asset management. He is a Chemical Engineering from IIT Madras and holds his MBA from IIM Lucknow.

Aalok J. Patel

Joint Managing Director

He has 16 years of banking and finance experience, including 12 years at Arman. Prior to Arman, he worked as an independent auditor at KPMG in US. He is a licensed Certified Public Accountant (CPA) from USA. He also has served as a visiting professor at HL College of Commerce and is a guest lecturer at IIM-A. He holds a Bachelor's in Accounting & Finance and Master's in Accountancy from Drake University, USA.

Aakash J. Patel

Non-Executive Director

He has over 18 years of Information Technology , Computer Science, and business experiences. Currently, he works as a Manager-PMO for Bullhorn Inc. Prior to that, he worked at various other roles such as IT Consulting with Deloitte, software developer at Intellitools, and other companies such as Hewlett Packard, EMC Corporation, Softscape Inc and Sumtotals Systems. He holds a MBA from Bentley College, USA.

Geeta Haresh Solanki

Independent Director

She is a serial social entrepreneur in Women's health, hygiene, and social development. She co-founded a company for educating and providing women hygiene care to bottom of the pyramid customers. She received the 'Bharat Ki Laxmi' award from The Ministry of Women and Child Development, and also serves as an expert on numerous panels and summits on Women's hygiene.

Competitive Moat





Focus on small ticket retail loans to the large under served informal segment customer in rural & semi urban geographies



Diversifying products, geographies, sources of funds and delivering growth by increase in volumes rather than ticket sizes



Conservative
operations
framework with
focus on risk & asset
quality

lack lac




Completely in house operations with bottom up driven credit appraisal models and rigorous collections practices tailored for the areas of operations



Business model centered around conservative approach to high yielding assets to deliver a sustainable ROA of 3-5%





Presence in Attractive Retail Lending Segments

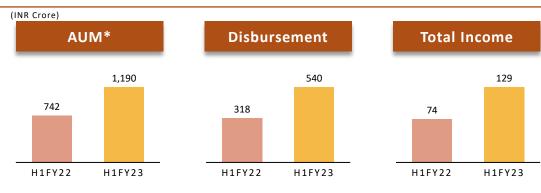
Product Offerings across Verticals

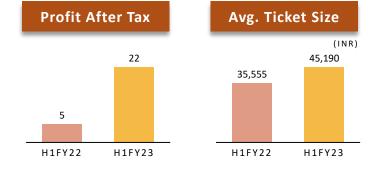




Microfinance Loans








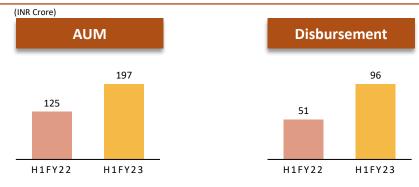
- *Includes Individual Business Loans
- JLG model with small ticket loans (Avg. Ticket Size INR 45,000) given to women borrowers for income generating activities such as Livestock, Dairy, Agri allied, Kirana Stores
- Operations: Operations in 8 states; 246 MFI branches; 4.7 lakh active customers
- Operating Model:
 - · High touch monthly collection model
 - Rural concentration: ~85% rural & semi-urban portfolio (vs 43% for MFI industry)
 - Conservative risk framework
 - 100% Cashless disbursement
 - JLG groups formed by customers themselves
 - Loan utilization checks to ensure loan for income generating purpose
- Controlled growth targets driven by bottom-up projections

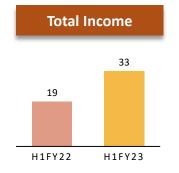
- Disbursement: 100% Cashless
- Credit Check: CRIF / Equifax Score; JLG Model with Training, Home Visit, Lifestyle Appraisal
- Collections: Cash collection at centre meeting

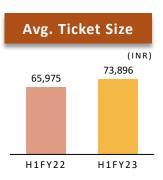


MSME Loans










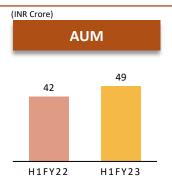
- Individual enterprise /working capital loans for small rural businesses in low competition areas
- Currently operates across 4 states Gujarat, MP, Maharashtra & Rajasthan with 85 branches
- Arman MSME operating model
 - **Dual credit bureau check** for both customer and spouse on CRIF (for MFI loans) and CIBIL (for non -MFI loans)
 - · High-touch monthly cash collection model
 - Cash Flow assessment using tailored appraisal techniques
 - Locally drawn field force with personal knowledge of the market
 - In-house teams for pre-lending field investigations and appraisals with centralized final credit approval
- Highest ROA product at Arman; focus on growing this business over time
- Focus on quality underwriting & rigorous collections to ensure asset quality

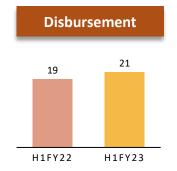
- Disbursement: 100% Cashless
- Credit Checks: CIBIL & CRIF Score; Detailed Cash Flow Assessment;
 Home & Business Field Investigation
- Collections: Doorstep cash collection



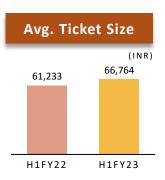
2W and Rural 2W Loans












- Hypothecation (secured) loans given to self-employed /cash-salaried customer in the informal segment in semi-urban/rural areas for a 2W
- Currently operates only in Gujarat; across 55+ dealerships
- **Piloting new Rural 2W product:** Operating in Tier 3-4 & below locations for higher yields; higher ROA business; key growth driver going forward
- · Growth levers:
 - Increase in finance penetration
 - · Geographical & new product expansion
- Arman 2W & Rural 2W operating model:
 - · Focus on quick turn around time
 - Excellent relationships with dealers and OEMs
 - In-house feet-on-street model for rigorous collections

- Disbursement: 100% Cashless
- Credit Checks: CIBIL & CRIF Score; Home & Business Field Investigation
- Collections: Doorstep cash collection



MSME Process Overview



MSME Process Overview

Sourcing



- In-house sourcing team (No DSAs)
- Feet-on-Street sales team model
- Door-to-door knocking & cold calling
- BTL activities such as pamphlet distribution, stalls at village level gatherings
- Referrals from existing customers

Underwriting



- Credit bureau check (CRIF & CIBIL)
- Physical FI & PD by in house credit manager at residence & workplace
- Capacity to Pay Use of nontraditional income & expense estimation methodologies
- Willingness to pay reference checks
- Final sanction by centralized credit team

Collections



- Team member that does sales also handles collections
- Door to door collection allows Company to maintain relations with customer and ensures high collection efficiency
- Monthly collections high touch, relationship driven model

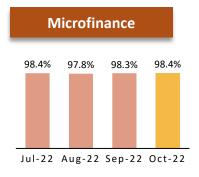
"Trigger sent to independent credit team for FI"

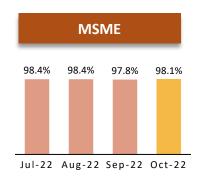
"Door-step cash collection"

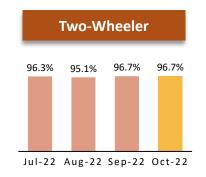
[&]quot;Sales team logs in the case & collects KYC docs"

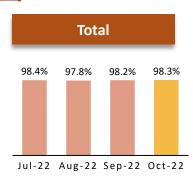
Collection Efficiency











Update on Collections

- Collections in all the segments were healthy and were aligned to its pre covid levels
 - Microfinance and MSME collections was healthy and reached 98%+ in October 2022
 - 2W collections continued to be well well-north of 97% in October 2022
- Cumulative Provisions stood at INR 71 Crore as of 30th September 2022 covering 5.2% of the total AUM (on Book)
 - Namra Finance: Cumulative Provisions stood at INR 55 Crore as on 30th September 2022 covering 4.9% of the total AUM
 - Standalone: Cumulative Provisions stood at INR 16 Crore as on 30th September 2022 covering 6.6% of the total AUM
- The company has adequately provided to withstand any further uncertainties pertaining to the pandemic

Partic	ulars (INR Crore)	Microfinance	MSME	Two Wheeler	Total
11.22	Collection Due	79.2	15.9	3.4	98.5
Jul-22	Amount Collected	77.9	15.7	3.3	96.9
A 22	Collection Due	83.3	17.3	3.6	104.2
Aug-22	Amount Collected	81.5	17.0	3.4	101.9
6 22	Collection Due	87.8	18.1	3.4	109.4
Sep-22	Amount Collected	86.3	17.7	3.3	107.3
0-+ 22	Collection Due	87.5	18.1	3.4	109.1
Oct-22	Amount Collected	86.2	17.8	3.3	107.3

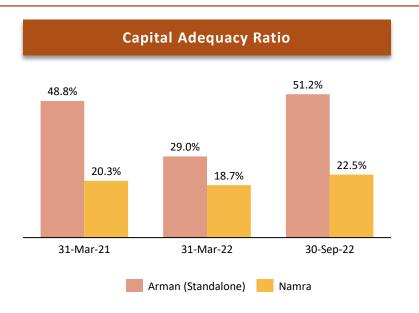


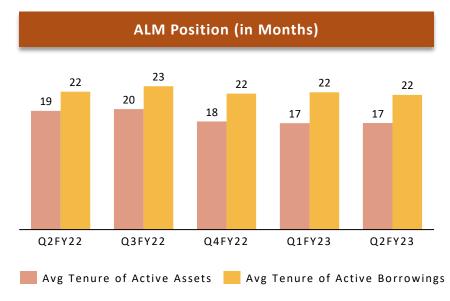


Efficient Liability Management

Strong Capitalization with Sufficient Liquidity





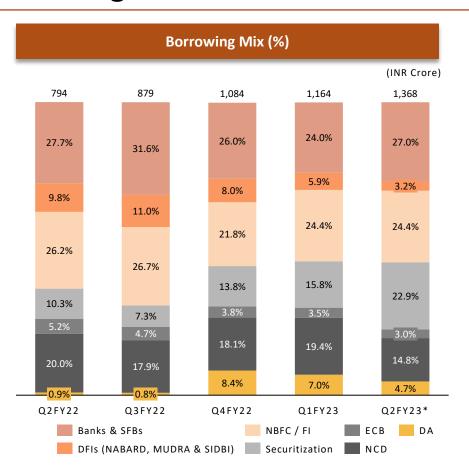


Update on Liquidity

- · Healthy Liquidity position with INR 376 Crore in cash/bank balance, liquid investments, and undrawn CC limits
- The company has duly repaid all the debt obligations that were due in Q2FY23
- · ALM continues to remain positive, and the company continue to have access to new sources of funds via CCD's and OCRPS
- Additionally, company has INR 131 Crore undrawn sanctions from existing lenders

Lending Profile





Top 5 Lending Partners

Top 5 Lenders	% of Borrowings
Lender 1 – NCD	12.6%
Lender 2 – Term Loans & PTC	12.5%
Lender 3 – Term Loans	6.9%
Lender 4 – Term Loans & PTC	5.7%
Lender 5 – Term Loans	5.5%

Credit Rating

Credit Rating	CARE	ACUITE
Long Term Bank Facilities	-	ACUITE A-
	CARE BBB+	Stable
Non Convertible Debentures	Stable	Outlook
	Outlook	

Namra Finance Limited (WOS) was also reaffirmed 'MFI 2+' (MFI two plus) by CARE Advisory Research & Training Limited

*Excluding fund raised through CCDs and OCRPS

Lending Partners



Bank Borrowings









































Non-Bank Borrowings







OIKO





























Securitization Partners
























NCDs & ECB









Strong Financial Performance

Consolidated Profit & Loss Statement



Particulars (INR Crore)	Q2 FY23	Q2 FY22	Y-o-Y (%)	Q1FY23	Q-o-Q (%)	H1 FY23	H1 FY22	Y-o-Y (%)
Income from Operations	91.6	50.3		78.4		170.0	99.6	
Other Income	1.0	0.5		0.5		1.5	0.9	
Gross Total Income	92.6	50.8	82.3%	78.9	17.4%	171.6	100.5	17.4%
Finance Costs	36.1	19.7		28.6		64.6	39.5	
Net Total Income (NTI)	56.6	31.1	81.8%	50.3	12.4%	106.9	61.0	12.4%
Employee Benefits Expenses	13.7	9.4		12.7		26.4	18.8	
Depreciation and Amortisation	0.3	0.2		0.3		0.5	0.4	
Other Expenses	6.2	5.5		5.5		11.7	7.9	
Pre-Provision Operating Profit	36.4	16.0	127.4%	31.8	14.4%	68.2	33.8	14.4%
Total Provisions & Write-offs	9.7	8.7		11.8		21.5	20.0	
Profit Before Tax	26.7	7.4	263.0%	20.0	33.5%	46.7	13.9	33.5%
Profit After tax	19.9	4.9	310.9%	15.7	26.8%	35.6	8.4	26.8%

Balance Sheet

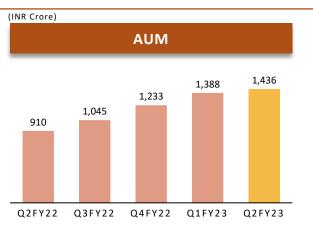


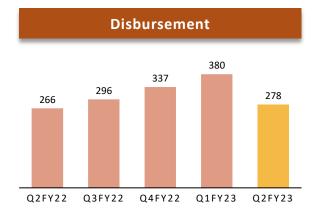
Particulars (INR Crore)	Consolidated		Stand	alone
ASSETS	Sep-22	Mar-22	Sep-22	Mar-22
Financial Assets				
Cash and cash equivalents	223.5	75.5	90.8	31.0
Bank Balance	202.4	66.8	6.5	7.6
Loans & Advances	1,283.7	1,057.6	225.1	188.3
Investments	20.9	5.9	163.0	93.0
Other Financial assets	13.5	12.9	0.9	1.1
Total Financial Assets	1,744.1	1,218.7	486.4	321.0
Non-Financial Assets				
Current tax Assets (Net)	0.0	0.0	0.0	0.2
Deferred tax Assets (Net)	18.7	16.5	4.5	4.6
Property, Plant and Equipment	5.4	3.7	0.9	0.8
Right To Use Asset	1.1	1.2	0.0	0.0
Other non-financial assets	2.0	1.1	1.3	0.7
Total Non-Financial Assets	27.2	22.5	6.7	6.3
Total Assets	1,771.2	1,241.3	493.1	327.4

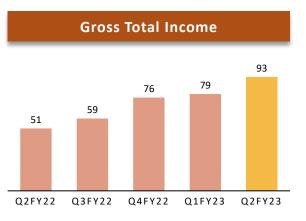
Particulars (INR Crore)	Consolidated		Stand	alone
LIABILITIES & EQUITY	Sep-22	Mar-22	Sep-22	Mar-22
Equity Share capital	8.5	8.5	8.5	8.5
Reserves & Surplus	303.0	204.2	208.2	132.5
Total Shareholders Funds	1,771.2	212.7	216.6	141.0
Financial Liabilities				·
Other Payables	0.4	1.2	0.0	0.0
Debt Securities	215.1	195.1	110.5	67.3
Total Borrowings	1,178.6	769.6	150.8	105.7
Subordinated Liabilities	25.0	25.0	5.0	5.0
Other Financial Liabilities	33.1	32.9	5.4	5.0
Total Financial Liabilities	1,452.3	1,023.8	271.7	182.9
Non-Financial Liabilities				
Current tax liabilities (Net)	4.7	2.7	0.6	0.0
Provisions	1.3	1.2	0.4	0.4
Other non-financial liabilities	1.5	1.0	3.7	3.1
Total Non-Financial Liabilities	7.5	4.9	4.7	3.5
Total Liabilities & Equity	1,771.2	1,241.3	493.1	327.4

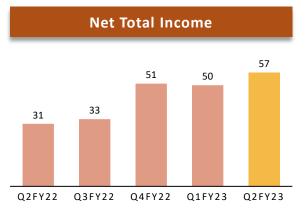
Consolidated Business Performance

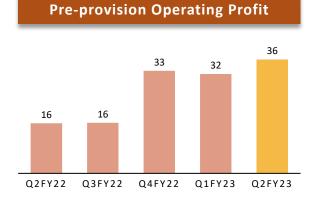


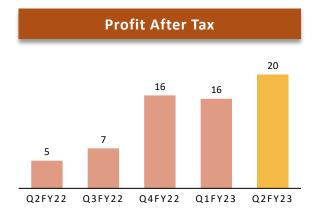






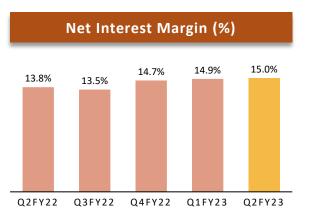


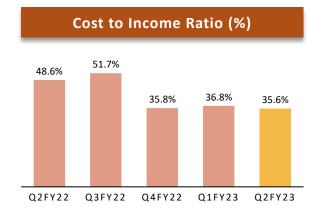


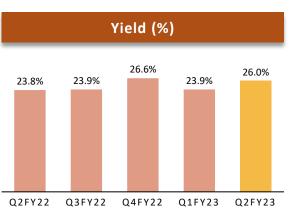


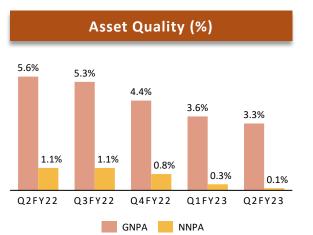
Consolidated Business Performance

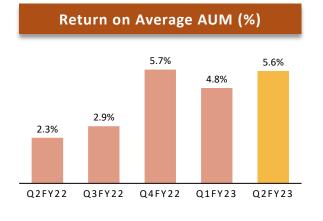


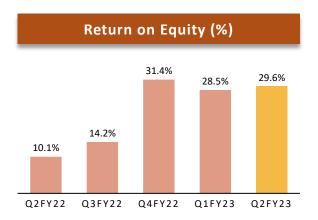












NIM %, RoE and Return on Avg. AUM figures are annualized

Q2FY23 – Standalone Performance Update (2W & MSME)

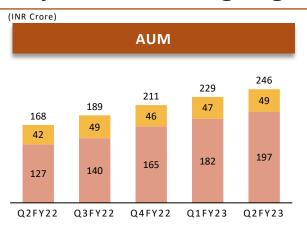


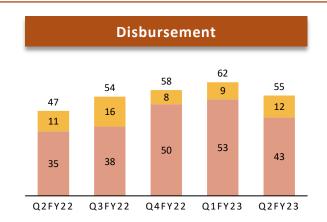
Particulars (INR Crore)	Q2 FY23	Q2 FY22	Y-o-Y (%)	Q1FY23	Q-o-Q (%)	H1 FY23	H1 FY22	Y-o-Y (%)
Income from Operations	21.4	13.4		21.3		42.7	27.0	
Other Income	0.8	0.7		0.8		1.5	1.6	
Gross Total Income	22.1	14.1	56.3%	22.1	0.1%	44.2	28.6	54.5%
Finance Costs	6.0	4.6		5.8		11.9	8.7	
Net Total Income (NTI)	16.1	9.6	68.2%	16.3	-1.0%	32.3	19.9	64.2%
Employee Benefits Expenses	4.4	3.2		4.1		8.4	5.9	
Depreciation and Amortisation	0.0	0.0		0.0		0.1	0.0	
Other Expenses	1.9	1.6		1.9		3.8	2.4	
Pre-Provision Operating Profit	9.8	4.7	106.9%	10.2	-4.0%	20.0	11.5	74.0%
Total Provisions & Write-offs	-0.7	2.2		1.6		0.9	6.0	
Profit Before Tax	10.5	2.5	311.1%	8.7	20.9%	19.1	5.5	244.9%
Profit After tax	7.9	2.0	287.1%	6.7	17.7%	14.6	4.1	254.6%

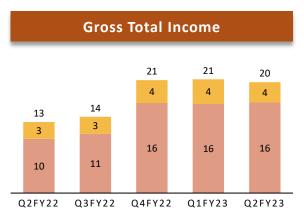
- Standalone AUM stood grew by 45.7% to INR 246 Crore as compared to INR 168 Crore
 - With the revival seen in demand, the MSME AUM registered a growth of 56% YoY to INR 197 Crore and 2W AUM registered a growth of 16% YoY to INR 49 Crore
- H1 FY23 Disbursements grew by 68.6% which stood at INR 117 Crore as compared to INR 70 Crore in H1 FY22. Q2 FY23 disbursements stood at INR 55 Crore
- As the economy has recovered from the COVID-19 pandemic; we expect healthy disbursements growth on the back of improved demand
- Profit After Tax has tripled in H1FY23 on account of AUM growth in MSME segment and lower provisioning requirement with improving Asset Quality
- The total Provisions stood at INR 16 Crore covering 6.6% of total AUM
- GNPA % and NNPA % stood at 4.9% and 0.5% respectively
- Repayment rates for both MSME and 2W were healthy and steady during the quarter at 98% & 92% respectively


Operational Highlights - Standalone Business

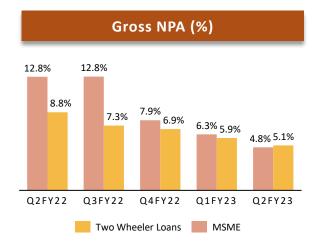


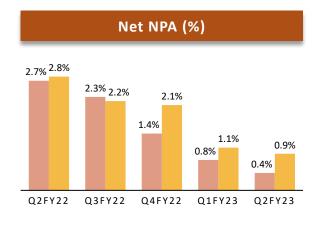












Q2FY23 – Microfinance "Namra Finance" Performance Update

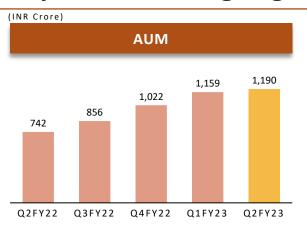


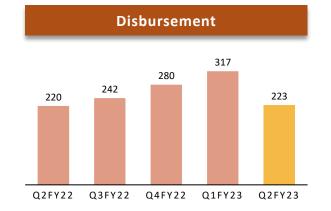
Particulars (INR Crore)	Q2 FY23	Q2 FY22	Y-o-Y (%)	Q1FY23	Q-o-Q (%)	H1 FY23	H1 FY22	Y-o-Y (%)
Income from Operations	70.4	37.4		57.4		127.7	73.9	
Other Income	0.8	0.2		0.4		1.1	0.4	
Gross Total Income	71.2	37.6	89.4%	57.7	23.2%	128.9	74.3	73.5%
Finance Costs	30.2	15.6		23.0		53.2	32.1	
Net Total Income (NTI)	41.0	22.0	86.6%	34.7	18.0%	75.7	42.2	79.5%
Employee Benefits Expenses	9.4	6.2		8.6		18.0	12.9	
Depreciation and Amortisation	0.2	0.2		0.2		0.5	0.4	
Other Expenses	4.3	3.9		3.6		7.9	5.5	
Pre-Provision Operating Profit	27.1	11.7	132.1%	22.2	21.8%	49.3	23.4	110.4%
Total Provisions & Write-offs	10.3	6.5		10.2		20.6	14.0	
Profit Before Tax	16.7	5.2	221.1%	12.0	39.5%	28.7	9.4	204.8%
Profit After tax	12.5	3.2	290.2%	9.6	29.8%	22.2	5.4	309.4%

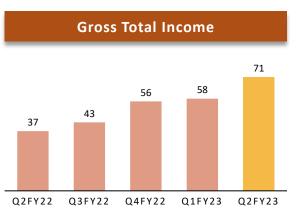
- MFI AUM stood at INR 1,190 Crore registering a growth of 60.5% as compared to same period last year
 - Active MFI Customer base stood at 4.7 Lakhs and added more than 24,000 new customers in Q2 FY23
- Disbursement growth was muted mainly due to debt liquidity environment coupled with the transition to LOS/LMS software
 - o Disbursements for H1FY23 stood at INR 540 Crore
- During H1FY23, Gross Total Income increased by 74% YoY to INR 129 Crore and Net Total Income increased by 80% YoY to INR 76 Crore
- Profit After Tax increased sharply to INR 22 Crore in H1FY23 compared to INR 5 Crore in H1FY22 on the back of strong growth of loan portfolio and better yields improving the collection efficiency
- Provisions & write off for the quarter increased by 47% YoY to INR 21 Crore
 - Write-off in H1FY23 stood at INR 11 Crore as an aggressive write-off and provisioning policy was followed during H1FY23
 - Cumulative ECL Provisions stood at INR 55 Crore covering 4.6% of the total AUM

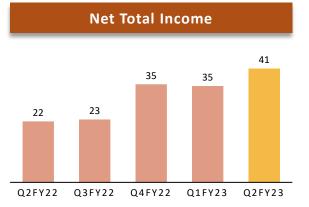
Operational Highlights – Namra Finance (1/2)

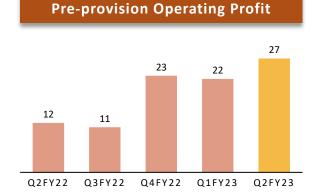


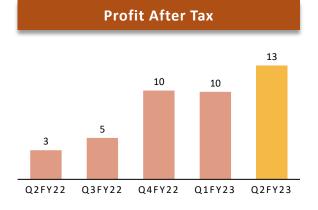






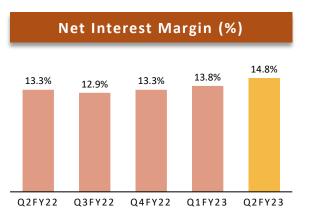


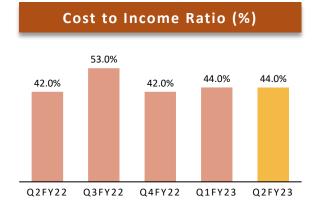


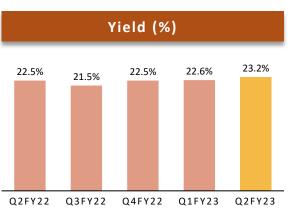


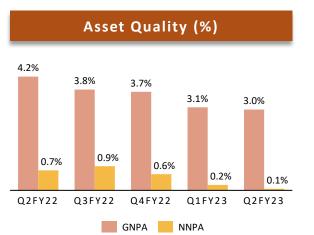
Operational Highlights – Namra Finance (2/2)

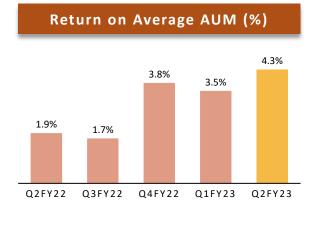


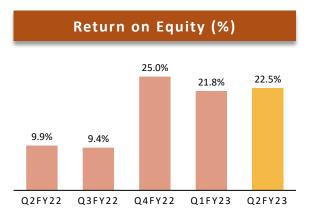






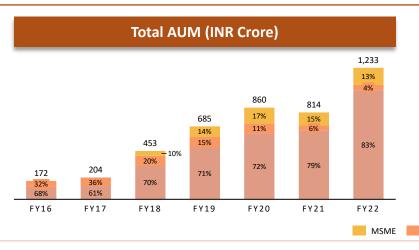


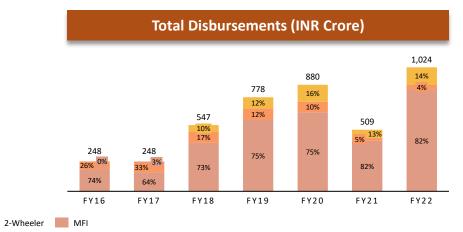




Strong Growth in AUM and Disbursements





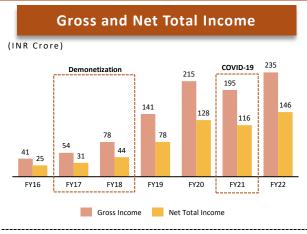


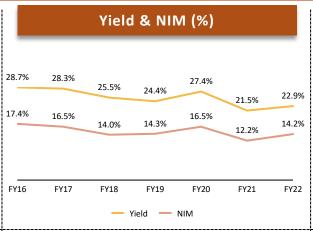
- Diversified portfolio of 1,436 Crore in H1 FY23 split between
 - Microfinance: INR 1,156 Crore (82.9%),
 - MSME Loans: INR 197 Crore (13.7%),
 - 2-Wheeler Loans: INR 49 Crore (3.4%),
 - Individual Business Loans: INR 34 Crore (2.4%)
- Strategically forayed into MSME Loans in 2017. Successfully scaled up the business to INR 197 Crore (13.7% of Total AUM) in the last 5 years
- Further, we recently launched a new product "Rural 2-wheeler loans" (currently in pilot stage) to effectively meet the under-served market.
 - Higher ROA business offering immense growth potential
- Plan to reduce share of MFI book in overall AUM to ~60% over time

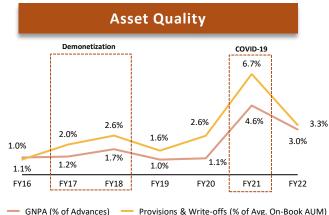
- Small ticket, granular loans Ticket size INR 20,000 2,50,000
- Self-employed / cash cash-income informal segment customers
- High -yield rural focused products 20%+ yields
- · Stringent underwriting
- Rigorous collections practices in-house, feet feet-onstreet model
- Aim to deliver 3-5% post post-tax ROA

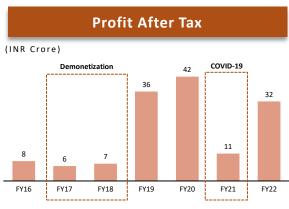
While Maintaining Cost Efficiency & Asset Quality

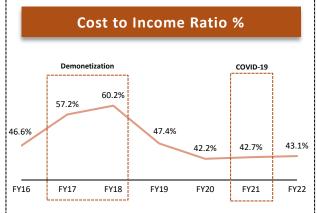


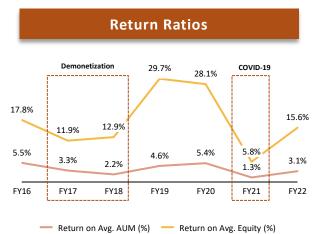












Annexure



- Gross Interest Income = Interest Income + processing fees / other charges
- Net Interest Margins = Net Interest Income / Average AUM (On + Off-Book)
- Yields = Gross Interest Income / Avg. AUM (On + Off Off-Book)
- Cost-to -Income Ratio = Opex (excl. provisions) / Net Total Income
- GNPA % = GNPA / AUM (On + Off Off-Book)
- NNPA % = NNPA / AUM (On + Off Off-Book)
- Return on Equity = Profit After Tax / Avg. Equity



Thank You



Contact Information

Company:



Arman Financial Services Limited CIN: L55910GJ1992PLC018623

Mr. Vivek Modi

Chief Financial Officer (CFO)
Email: vivek@armanindia.com
www.armanindia.com

Investor Relations Advisors:

 $SGA^{rac{Strategic\ Growth\ Advisors}{}}$

Strategic Growth Advisors Pvt. Ltd. CIN: U74140MH2010PTC204285

Ms. Krunali Shah / Mr. Abhishek Shah krunali.shah@sgapl.net / abhishek.shah@sgapl.net +91 9820987564 /+91 9930651660 www.sgapl.net