TVS Motor Company Limited, Registered Office: "Chaitanya" No.12, Khader Nawaz Khan Road, Chennai - 600006, Tamilnadu, India. Telephone: +91-44-28332115 Fax: +91-44-28332113

8th May 2024

BSE Limited, Phiroze Jeejeebhoy Towers, Dalal Street, Mumbai 400 001.

Scrip code: 532343

National Stock Exchange of India Ltd Exchange Plaza, 5th Floor, Bandra-Kurla Complex, Bandra (E), Mumbai 400 051.

Scrip code: TVSMOTOR

Dear Sir(s)/Madam,

Sub : Outcome of the Board Meeting held on 8th May 2024

Ref Our intimation dated 25th April 2024

A) Financial Results

In terms of the provisions of Regulation 30 (read with Part A of Schedule III) and Regulation 33 and 52 of the SEBI Listing Regulations, 2015 ("Listing Regulations"), the Board of Directors at its meeting held today, have *inter-alia*, approved the Annual Audited Financial Statements (both Standalone and Consolidated) of the Company for the year ended 31st March 2024. In terms of Regulation 30 of the Listing Regulations, we are enclosing a copy of the same for your information and records (**Annexure 1**).

Pursuant to Regulation 33 and 52 of the Listing Regulations, Auditors' report for audited Standalone and Consolidated financial results is enclosed (**Annexure 2**).

We hereby confirm and declare that the Statutory Auditors of the Company i.e., M/s. Sundaram & Srinivasan, Chartered Accountants, Chennai, have issued their audit report on Standalone and Consolidated Financial Statements of the Company for the year ended 31st March 2024 with an unmodified opinion.

Details of Outstanding Qualified Borrowings and Incremental Qualified Borrowings for the financial year ended 31st March 2024 is enclosed **(Annexure 3).**

We are also enclosing a Press Release issued by the Company (Annexure 4) and a presentation on financial performance of the Company (Annexure 5).

Further the following are also enclosed:

- 1. In terms of Regulation 54 of the Listing Regulations, the Security Cover Certificate in the prescribed format is annexed to the Financial Results; and
- 2. A statement in terms of Regulations 52(7) and 52 (7A) of the Listing Regulations.

Chennai - 600006, Tamilnadu, India. Telephone: +91-44-28332115 Fax: +91-44-28332113

B) Annual General Meeting (AGM)

The Annual General Meeting of the Company will be held on Tuesday, 6th August 2024 through Video Conferencing ("VC") / Other Audio-Visual Means ("OAVM").

The meeting commenced at 2.00 P.M. and concluded at 4.35 P.M.

Thanking you

Yours faithfully

For TVS MOTOR COMPANY LIMITED

K S Srinivasan Company Secretary

Encl: a/a

CHARTERED ACCOUNTANTS

Offices: Chennai - Mumbai - Bangalore - Madurai

23, C.P. Ramaswamy Road Alwarpet, Chennai – 600 018

> Telephone — 2498 8463 4210 6952

E-Mail: sundaramandsrinivasan1948@gmail.com

Website: www.sundaramandsrinivasan.com

Independent Auditor's Report on the Quarterly and Year to Date Audited Standalone Financial Results of the Company Pursuant to the Regulation 33 and 52 of the SEBI (Listing Obligations and Disclosure Requirements) Regulations, 2015, as amended

To
The Board of Directors of
TVS Motor Company Limited
Report on the audit of the Standalone Financial Results

Opinion

We have audited the accompanying statement of quarterly and year to date standalone financial results of TVS Motor Company Limited (the "Company") for the quarter and year ended March 31, 2024 ("Statement"), attached herewith, being submitted by the Company pursuant to the requirement of Regulation 33 and 52 of the SEBI (Listing Obligations and Disclosure Requirements) Regulations, 2015, as amended (the "Listing Regulations").

In our opinion and to the best of our information and according to the explanations given to us, the Statement:

- i. is presented in accordance with the requirements of the Listing Regulations in this regard; and
- ii. gives a true and fair view in conformity with the applicable accounting standards and other accounting principles generally accepted in India, of the net profit and other comprehensive income, and other financial information of the Company for the quarter and year ended March 31, 2024.

Basis for Opinion

We conducted our audit in accordance with the Standards on Auditing (SAs) specified under section 143(10) of the Companies Act, 2013, as amended (the "Act"). Our responsibilities under those Standards are further described in the "Auditor's Responsibilities for the Audit of the Standalone Financial Results" section of our report. We are independent of the Company in accordance with the Code of Ethics issued by the Institute of Chartered Accountants of India together with the ethical requirements that are relevant to our audit of the financial statements under the provisions of the Act and the Rules thereunder, and we have fulfilled our other ethical responsibilities in accordance with these requirements and the Code of Ethics. We believe that the audit evidence obtained by us is sufficient and appropriate to provide a basis for our opinion.

Management's Responsibilities for the Standalone Financial Results

The Statement has been prepared on the basis of the standalone annual financial statements. The Board of Directors of the Company are responsible for the preparation and presentation of the Statement that gives a true and fair view of the net profit and other comprehensive income of the Company and other financial information in accordance with the applicable accounting standards prescribed under Section 133 of the Act read with relevant rules issued the company and other financial information in accordance with the applicable accounting standards prescribed under Section 133 of the Act read with relevant rules issued the company and other financial information in accordance with the applicable accounting standards prescribed under Section 133 of the Act read with relevant rules issued the company and other financial information in accordance with the applicable accounting standards prescribed under Section 133 of the Act read with relevant rules issued the company and other financial information in accordance with the applicable accounting standards prescribed under Section 133 of the Act read with relevant rules issued the company and other financial information in accordance with the applicable accounting standards prescribed under Section 133 of the Act read with relevant rules is such as the company and other financial information in accordance with the applicable accounting standards prescribed under Section 133 of the Act read with relevant rules is such as the company and the company accordance with the compa

CHARTERED ACCOUNTANTS

Offices: Chennai - Mumbai - Bangalore - Madurai

and other accounting principles generally accepted in India and in compliance with Regulation 33 and 52 of the Listing Regulations. This responsibility also includes maintenance of adequate accounting records in accordance with the provisions of the Act for safeguarding of the assets of the Company and for preventing and detecting frauds and other irregularities; selection and application of appropriate accounting policies; making judgments and estimates that are reasonable and prudent; and the design, implementation and maintenance of adequate internal financial controls, that were operating effectively for ensuring the accuracy and completeness of the accounting records, relevant to the preparation and presentation of the Statement that give a true and fair view and are free from material misstatement, whether due to fraud or error.

In preparing the Statement, the Board of Directors are responsible for assessing the Company's ability to continue as a going concern, disclosing, as applicable, matters relating to going concern and using the going concern basis of accounting unless the Board of Directors either intends to liquidate the Company or to cease operations, or has no realistic alternative but to do so.

The Board of Directors are also responsible for overseeing the Company's financial reporting process.

Auditor's Responsibilities for the Audit of the Standalone Financial Results

Our objectives are to obtain reasonable assurance about whether the Statement is free from material misstatement, whether due to fraud or error, and to issue an auditor's report that includes our opinion. Reasonable assurance is a high level of assurance but is not a guarantee that an audit conducted in accordance with SAs will always detect a material misstatement when it exists. Misstatements can arise from fraud or error and are considered material if, individually or in the aggregate, they could reasonably be expected to influence the economic decisions of users taken on the basis of the Statement.

As part of an audit in accordance with SAs, we exercise professional judgment and maintain professional skepticism throughout the audit. We also:

- Identify and assess the risks of material misstatement of the Statement, whether due to fraud or error, design and perform audit procedures responsive to those risks, and obtain audit evidence that is sufficient and appropriate to provide a basis for our opinion. The risk of not detecting a material misstatement resulting from fraud is higher than for one resulting from error, as fraud may involve collusion, forgery, intentional omissions, misrepresentations, or the override of internal control.
- Obtain an understanding of internal control relevant to the audit in order to design
 audit procedures that are appropriate in the circumstances. Under Section 143(3)(i) of
 the Act, we are also responsible for expressing our opinion on whether the company
 has adequate internal financial controls with reference to financial statements in place
 and the operating effectiveness of such controls.

CHARTERED ACCOUNTANTS

Offices: Chennai - Mumbai - Bangalore - Madurai

- Evaluate the appropriateness of accounting policies used and the reasonableness of accounting estimates and related disclosures made by the Board of Directors.
- Conclude on the appropriateness of the Board of Directors' use of the going concern basis of accounting and, based on the audit evidence obtained, whether a material uncertainty exists related to events or conditions that may cast significant doubt on the Company's ability to continue as a going concern. If we conclude that a material uncertainty exists, we are required to draw attention in our auditor's report to the related disclosures in the financial results or, if such disclosures are inadequate, to modify our opinion. Our conclusions are based on the audit evidence obtained up to the date of our auditor's report. However, future events or conditions may cause the Company to cease to continue as a going concern.
- Evaluate the overall presentation, structure and content of the Statement, including the disclosures, and whether the Statement represents the underlying transactions and events in a manner that achieves fair presentation.

We communicate with those charged with governance regarding, among other matters, the planned scope and timing of the audit and significant audit findings, including any significant deficiencies in internal control that we identify during our audit.

We also provide those charged with governance with a statement that we have complied with relevant ethical requirements regarding independence, and to communicate with them all relationships and other matters that may reasonably be thought to bear on our independence, and where applicable, related safeguards.

Other Matter

The Statement includes the results for the quarter ended March 31, 2024, being the balancing figure between the audited figures in respect of the full financial year ended March 31,2024 and the published unaudited year to date figures upto 31st December 2023.

The Audited figures in respect of full financial year ended March 31,2024 includes reviewed figures upto June 30,2023 which were reviewed by other auditors who issued their review report on 24th July 2023.

For SUNDARAM & SRINIVASAN

Chartered Accountants
(Firm's Registration No. 004207S)

S Usha

Partner

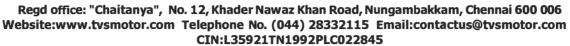
Membership No. 211785

UDIN: 24211785BKCPSD6771

Place: Chennai Date:08-05-2024



TVS MOTOR COMPANY LIMITED







STATEMENT OF STANDALONE FINANCIAL RESULTS FOR THE QUARTER AND YEAR ENDED 31ST MARCH 2024

(Rs. in Crores

						(Rs. in Crores)	
S.			Quarter Ended		Year	Ended	
No		31.03.2024	31.12.2023	31.03.2023	31.03.2024	31.03.2023	
110			(Unaudited)		(Audited)		
1	Sales in Numbers	10,62,529	11,00,843	8,68,417	41,90,994	36,82,068	
2	Revenue from Operations	8,168.84	8,245.01	6,604.78	31,776.37	26,378.09	
3	Other income	(28.67)	73.40	70.50	148.53	100.57	
	Total Income	8,140.17	8,318.41	6,675.28	31,924.90	26,478.66	
4	Expenditure						
	a) Cost of materials consumed	5,968.91	5,695.87	4,843.02	23,244.16	19,612.59	
	b) Purchase of stock-in-trade	91.98	109.50	100.01	389.37	378.00	
	c) Changes in inventories of finished goods, work-in-process and stock-in-trade	(116.94)	270.27	39.24	(204.56)	5.21	
	d) Employee benefits expense	420.54	403.55	337.72	1,595.87	1,345.09	
	e) Finance cost	37.21	44.75	36.28	181.63	140.66	
	f) Depreciation and amortisation expense	188.67	178.06	167.36	700.35	631.23	
	g) Other expenses	878.17	841.39	605.03	3,237.42	2,362.51	
	Total	7,468.54	7,543.39	6,128.66	29,144.24	24,475.29	
5	Profit / (Loss) before Exceptional items (2+3-4)	671.63	775.02	546.62	2,780.66	2,003.37	
6	Exceptional Items - (Gain) / Loss			*			
7	Profit / (Loss) before tax (5-6)	671.63	775.02	546.62	2,780.66	2,003.37	
8	Tax expense / (Credit)						
	a) Current tax	201.59	169.50	124.75	702.08	503.65	
	b) Deferred tax	(15.39)	12.17	11.60	(4.42)	8.69	
	Total tax expense / (Credit)	186.20	181.67	136.35	697.66	512.34	
9	Profit / (Loss) for the period (7-8)	485.43	593.35	410.27	2,083.00	1,491.03	
10	Other Comprehensive Income /(Loss) (net of tax)					1	
	a) Items that will not be reclassified to profit or loss	(9.86)	10.63	(30.63)	(14.62)	(30.68)	
	b) Items that will be reclassified to profit or loss	(2.41)	0.43	15.24	(5.12)	3.00	
	Total Other Comprehensive Income / (Loss) (net of tax)	(12.27)	11.06	(15.39)	(19.74)	(27.68)	
11	Total Comprehensive Income / (Loss) for the period (9+10)	473.16	604.41	394.88	2,063.26	1,463.35	
	Paid up equity share capital (Face value of Re.1/- each)	47.51	47.51	47.51	47.51	47.51	
13	Reserve excluding Revaluation Reserves				7,683.53	6,000.34	
14	Earnings Per Share (Face value of Re. 1/- each) (not annualised)						
	(i) Basic (in Rs.)	10.22	12.49	8.64	43.84	31.38	
	(ii) Diluted (in Rs.)	10.22	12.49	8.64	43.84	31.38	

Notes:

- 1 During the quarter, the Company has invested:
 - Rs.279.35 Crores in its overseas subsidiary, TVS Motor (Singapore) Pte Limited, Singapore.
 - Rs.25.00 Crores in Indian Foundation for Quality Management (IFQM) and thereby it has become an associate of the Company.
- 2 The Company had sold its entire stake of 23.50% in Tagbox Solutions Private Limited (Tagbox) on 30th March 2024 thereby Tagbox ceased as an associate of the Company effective that date.
- The Board at its meeting held on 11th March 2024, declared an interim dividend of Rs.8/- per share (800%) absorbing a sum of Rs.380 Crores for the year 2023-24 and the same was paid to those shareholders who hold shares in physical or in electronic form and whose names appear in the Register of Members and / or Depositories respectively, as at the close of working hours on 19th March 2024 (Record Date).
- 4 Other income for the quarter ended 31st March 2024, includes fair valuation loss of Rs.47 Crores of the investments held by the Company, as against notional gain of Rs.62 Crores during the quarter ended 31st March 2023.
- The above audited financial results were reviewed and recommended by the Audit Committee and approved by the Board of Directors at their respective meetings held on 8th May 2024. The Statutory Auditors of the Company have expressed an unmodified opinion on these financial results.
- 6 The figures of the last quarter are the balancing figures between the audited figures in respect of the full financial year and the published year to date figures upto the third quarter of the respective financial years, which were subjected to limited review.
- 7 Previous period's figures have been regrouped wherever necessary to conform to the current period's classification.

For TVS Motor Company Limited

Prof. Sir Raif Dieter Speth Chairman

Lell Joch





TVS Motor Company Limited

Regd office: "Chaitanya", No. 12, Khader Nawaz Khan Road, Nungambakkam, Chennai 600 006 Website:www.tvsmotor.com Telephone No. (044) 28332115 Email:contactus@tvsmotor.com CIN:L35921TN1992PLC022845





Additional disclosures as per Regulations 52(4) of SEBI (Listing Obligations and Disclosure Requirements), Regulations, 2015

		Quarter ended		Year e	ended
Particulars -	31.03.2024	31.12.2023	31.03.2023	31.03.2024	31.03.2023
Net Debt to Equity (Times) (Total borrowings - Cash and Cash equivalents) / Equity]	0.1	0.2	0.3	0.1	0.3
Debt service coverage ratio (Times) [Earnings before Interest, Tax and Exceptional Items / (Interest Expense + Principal repayments of long term oan made during the period excluding prepayment)]	5.2	2.2	5.4	2.5	5.4
Interest service coverage ratio (Times) [Earnings before Interest, Tax and Exceptional Items / Interest Expense]	25.1	28.9	21.0	21.6	19.6
Outstanding redeemable preference shares (Qty / Value)			NOT APPLICABLE		
Capital Redemption Reserve			NOT APPLICABLE		
Debenture Redemption Reserve			NOT APPLICABLE		
Net Worth - Rs. In Crores Networth as per Section 2(57) of the Companies Act, 2013.	7,725.95	7,615.14	6,038.35	7,725.95	6,038.35
Net profit after tax - Rs. In Crores	485.43	593.35	410.27	2,083.00	1,491.03
Earnings per share - Rs. Per share (Basic & Diluted - Not annualised)	10.22	12.49	8.64	43.84	31.38
Current ratio (Times) [Current Assets / Current Liabilities]	0.6	0.7	0.6	0.6	0.6
Long term debt to working capital (Times) [Non Current borrowing including current maturity /(Current Asset - Current Liabilities excluding current maturity of Long term borrowing)]	-	-	-		-
Bad debts to Accounts receivable ratio (Times) [Bad debts written off / Accounts Receivables]	-	-	ė	-	
Current liability ratio (Times) (Current Liability / Total Liability)	0.8	0.8	0.8	0.8	0.8
Total debts to Total assets ratio (Times) [(Non current borrowing including current maturity + Current borrowing) / Total Assets]	0.1	0.1	0.2	0.1	0.2
Debtors Turnover (Times) [Annualised Turnover / Average Debtors]	27.9	28.7	27.0	27.9	27.0
Inventory Turnover (Times) [Annualised Cost of goods sold / Average Inventory]	18.0	17.8	17.0	18.0	17.0
Operating Margin (%) (Operating EBITDA / Turnover)	11.3	11.2	10.3	11.1	10.1
Net Profit Margin in % (Net profit after tax / Turnover)	5.9	7.2	6.2	6.6	5.7
2. Pursuant to Commercial papers of TVS MOTOR COMPANY LIMITED being listed, below are the d	etails on a standal	one basis as per Listin	g Regulations:		
i. Credit rating issued by CARE for Commercial paper (CP)					A1+
ii. Previous due dates for payment of interest / principal of CP repayment					NOT APPLICABLE
iii Details of Commercial Papers issued during the quarter					NOT APPLICABL
iv. Next due date for payment of interest / principal of Commercial Paper repayment					NOT APPLICABL

For TVS Motor Company Limited

Lay Speth

CHENNAI 600 006

Date: 08-05-2024

Prof. Sir Ralf Dieter Speth Chairman



Note: Previous period's figures have been regrouped wherever necessary to conform to the current year's classification.

3. The Company has maintained asset cover sufficient to discharge the principal amount at all times for the non-convertible debt securities issued.

CHARTERED ACCOUNTANTS

Offices: Chennai - Mumbai - Bangalore - Madurai

23, C.P. Ramaswamy Road Alwarpet, Chennai – 600 018

> 72498 8762 Telephone - 2498 8463

4210 6952 E-Mail: sundaramandsrinivasan1948@gmail.com

Website: www.sundaramandsrinivasan.com

Independent Auditor's Report on audit of annual consolidated financial results and review of quarterly financial results of the Company Pursuant to Regulation 33 and 52 of SEBI(Listing Obligation and Disclosure Requirement) Regulation,2015.

To the Board of Directors TVS Motor Company Limited

- 1. We have audited the accompanying Statement of Consolidated Financial Results of TVS Motor Company Limited ("the Parent") and its subsidiaries (the Parent and its subsidiaries together referred to as ("the Group")), and its share of the net loss after tax and total comprehensive loss of its associates for quarter ended 31st March 2024 and for the period from 01st April 2023 to 31st March 2024 ("the Statement"), being submitted by the Parent pursuant to the requirement of Regulation 33 and 52 of the SEBI (Listing Obligations and Disclosure Requirements) Regulations, 2015, as amended ("Listing Regulations").
- 2. In our opinion and to the best of our information and according to the explanations given to us and based on the consideration of the report of the other auditors on separate audited financial statements/ financial results/ financial information of the subsidiaries and associates, the aforesaid consolidated annual financial results:
- (i) Include the annual results of the following entities:

List of Subsidiaries of TVS Motor Company Limited

PT. TVS Motor Company Indonesia
TVS Motor (Singapore) Pte. Limited
TVS Motor Company (Europe) BV
TVS Digital Limited
Sundaram Auto Components Limited (SACL)
TVS Motor Services Limited
TVS Credit Services Limited
TVS Electric Mobility Limited

Subsidiaries of TVS Credit Services Limited

Harita ARC Private Limited Harita Two-Wheeler Mall Private Limited TVS Housing Finance Private Limited



CHARTERED ACCOUNTANTS

Offices: Chennai - Mumbai - Bangalore - Madurai

23, C.P. Ramaswamy Road Alwarpet, Chennai – 600 018

> Telephone - 2498 8463 4210 6952

> > Old No: 23.

E-Mail: sundaramandsrinivasan1948@gmail.com

Website: www.sundaramandsrinivasan.com

Subsidiaries of TVS Motor (Singapore) Pte. Limited.

The Norton Motorcycles Co. Ltd. (Formerly known as Project 303 Bidco Ltd) TVS Digital Pte Ltd
The GO AG, Zurich
Swiss E-Mobility Group (Holding) AG
EBCO Limited, UK
Celerity Motor GmbH

Subsidiary of the GO AG, Zurich

EGO Movement Stuttgart GmbH

Subsidiary company of Swiss E-Mobility (Group) Holding AG, Switzerland

Swiss E-Mobility Group (Schweiz) AG Switzerland, Zurich Colag E-Mobility GmBH, Germany, Nuremberg Alexand'Ro Edouard'O Passion Vélo Sàrl, Switzerland

Associates of TVS Motor Company Limited

Emerald Haven Realty Ltd. (ceased to be an associate from 14th June 2023).
Ultraviolette Automotive Private Limited
Tag box Solutions Private Limited, (ceased to be associate from 30th March 2024)
DriveX Mobility Private Limited,
Indian Foundation for Quality Management, (with effect from 15th February 2024)

Associates of TVS Motor (Singapore) Pte. Ltd.

Killwatt GmbH, (from 14th April 2023) ION Mobility Pte Limited, (with effect from 14th March 2024)

Associates of TVS Digital Pte. Ltd.

Predictronics Corp.
Tag box Pte Ltd
Altizon Inc.
Scienaptic Systems Inc

(ii) are presented in accordance with the requirements of Regulation 33 and 52 of Listing Regulations in this regards; and

CHARTERED ACCOUNTANTS

Offices: Chennai - Mumbai - Bangalore - Madurai

23, C.P. Ramaswamy Road Alwarpet, Chennai – 600 018

> Telephone - 2498 8762 2498 8463 4210 6952

E-Mail: sundaramandsrinivasan1948@gmail.com

Website: www.sundaramandsrinivasan.com

New No:4, Old No:23, CPR Road,

(iii) give a true and fair view in conformity with applicable Indian Accounting standard, and other accounting principle generally accepted in India, of net profit and other comprehensive income and other financial information of the group and associates for the quarter and financial year ended 31st March 2024.

Basis for Opinion:

3. We conducted our audit in accordance with the standard on Auditing (SA) specified under Section 143(10) of the Companies Act,2013. Our responsibilities under those Standards are further described in the "Auditor's Responsibilities for the Audit of the consolidated Financial Results" section of our report. We are independent of the Company in accordance with the Code of Ethics issued by the Institute of Chartered Accountants of India together with the ethical requirements that are relevant to our audit of the consolidated financial statements under the provisions of the Act and the Rules thereunder, and we have fulfilled our other ethical responsibilities in accordance with these requirements and the Code of Ethics. We believe that the audit evidence obtained by us and other auditors in terms of their report referred to in "Other Matter" paragraph below, is sufficient and appropriate to provided a basics of opinion.

Board of Director's Responsibilities for the Consolidated Annual Financial Results:

4. These consolidated annual financial results have been prepared based on the consolidated annual financial statements. The Holding Company's Board of directors are responsible for the preparation and presentation of these consolidated annual financial results that give a true and fair view of the net profit and other comprehensive income and other financial information of the Group including its associates in accordance with the Indian Accounting Standards prescribed under Section 133 of the Act read with relevant Rules issued thereunder and other accounting principles generally accepted in India and in compliance with the Regulations 33 and 52 of the Listing Regulations. The respective Board of Directors of the companies included in the Group and of its associates are responsible for maintenance of adequate accounting records in accordance with the provisions of the Act for safeguarding of the assets of the Group and its associates and for preventing and detecting frauds and other irregularities; selection and application of appropriate accounting policies; making judgments and estimates that are reasonable and prudent; and the design, implementation and maintenance of adequate internal financial controls, that were operating effectively for ensuring accuracy and completeness of the accounting records, relevant to the preparation and presentation of the consolidated annual financial results that give a true and fair view and are free from material misstatement, whether due to fraud or error, which have been used for the purpose of preparation of the consolidated annual financial results by the Directors of the Holding Company, aforesaid.

CHARTERED ACCOUNTANTS

Offices: Chennai - Mumbai - Bangalore - Madurai

23, C.P. Ramaswamy Road Alwarpet, Chennai – 600 018

> Telephone – 2498 8463 4210 6952

E-Mail: sundaramandsrinivasan1948@gmail.com

Website: www.sundaramandsrinivasan.com

5. In preparing the consolidated annual financial results, the respective Board of Directors of the companies included in the Group and of its associates are responsible for assessing the ability of the Group and its associates to continue as a going concern, disclosing, as applicable, matters related to going concern and using the going concern basis of accounting unless the respective Board of Directors either intends to liquidate the Group or to cease operations, or has no realistic alternative but to do so.

6. The respective Board of Directors of the companies included in the Group and of its associates are responsible for overseeing the financial reporting process of the Group and of its associates.

Auditor's Responsibilities for the Audit of the Consolidated Annual Financial Results:

- 7. Our objectives are to obtain reasonable assurance about whether the consolidated annual financial results as a whole are free from material misstatement, whether due to fraud or error, and to issue an auditor's report that includes our opinion. Reasonable assurance is high level of assurance but is not a guarantee that an audit conducted in accordance with SAs will always detect a material misstatement when it exists. Misstatements can arise from fraud or error and are considered material if, individually or in aggregate, they could reasonably be expected to influence the economic decisions of users taken on the basis of these consolidated annual financial results.
- 8. As part of an audit in accordance with SAs, we exercise professional judgment and maintain professional skepticism throughout the audit. We also:
- Identify and assess the risks of material misstatement of the consolidated annual financial results, whether due to fraud or error, design and perform audit procedures responsive to those risks, and obtain audit evidence that is sufficient and appropriate to provide a basis for our opinion. The risk of not detecting a material misstatement resulting from fraud is higher than for one resulting from error, as fraud may involve collusion, forgery, intentional omissions, misrepresentations, or the override of internal control.
- Obtain an understanding of internal control relevant to the audit in order to design audit procedures that are appropriate in the circumstances. Under Section 143(3) (i) of the Act, we are also responsible for expressing our opinion on whether the company has adequate internal financial controls with reference to financial statements in place and the operating effectiveness of such controls.
- Evaluate the appropriateness of accounting policies used and the reasonableness of accounting estimates and related disclosures made by the Board of Directors.
- Conclude on the appropriateness of the Board of Directors use of the going concern basis of accounting and, based on the audit evidence obtained, whether a material uncertainty

CHARTERED ACCOUNTANTS

Offices: Chennai - Mumbai - Bangalore - Madurai

23, C.P. Ramaswamy Road Alwarpet, Chennai – 600 018

> Telephone 2498 8463 4210 6952

E-Mail: sundaramandsrinivasan1948@gmail.com

Website: www.sundaramandsrinivasan.com

exists related to events or conditions that may cast significant doubt on the ability of the Group and its associates to continue as a going concern. If we conclude that a material uncertainty exists, we are required to draw attention in our auditor's report to the related disclosures in the consolidated annual financial results or, if such disclosures are inadequate, to modify our opinion. Our conclusions are based on the audit evidence obtained up to date of audit report. However, future events or conditions may cause the Group and its associates to cease to continue as a going concern.

- Evaluate the overall presentation, structure and content of the consolidated annual financial results, including the disclosures, and whether the consolidated annual financial results represent the underlying transactions and events in a manner that achieves fair presentation.
- Obtain sufficient appropriate audit evidence regarding the financial results/financial information of the entities within the Group and its associates to express an opinion on the consolidated annual financial results. We are responsible for the direction, supervision and performance of the audit of financial information of such entities included in the consolidated annual financial results of which we are the independent auditors. For the other entities included in the consolidated annual financial results, which have been audited by other auditors, such other auditors remain responsible for the direction, supervision and performance of the audits carried out by them. We remain solely responsible for our audit opinion.
- 9. We communicate with those charged with governance of the Holding Company and such other entities included in the consolidated annual financial results of which we are the independent auditors regarding, among other matters, the planned scope and timing of the audit and significant audit findings, including any significant deficiencies in internal control that we identify during our audit.
- 10. We also provide those charged with governance with a statement that we have complied with relevant ethical requirements regarding independence, and to communicate with them all relationships and other matters that may reasonably be thought to bear on our independence, and where applicable, related safeguards.
- 11. We also performed procedures in accordance with the circular issued by the SEBI under Regulation 33(8) of the Listing Regulations, as amended, to the extent applicable.



CHARTERED ACCOUNTANTS

Offices: Chennai - Mumbai - Bangalore - Madurai

23, C.P. Ramaswamy Road Alwarpet, Chennai – 600 018

> New No:4, Old No:23, CPR Road,

Telephone - 2498 8463 4210 6952

E-Mail: sundaramandsrinivasan1948@gmail.com

Website: www.sundaramandsrinivasan.com

Other Matters:

12. The consolidated annual financial results include the audited financial results of 11 subsidiaries included in the consolidated audited financial results, whose financial information reflect total asset of Rs.6,235.23 crores as at 31st March 2024 and total revenues of Rs.421.30 crores and Rs. 1,795.38 Crores, total net loss after tax of Rs.105.97 Crores and Rs.382.93 Crores and total comprehensive loss of Rs. 98.03 Crores and Rs.376.44 Crores, for the guarter ended 31st March 2024 and for the period from 01st April 2023 to 31st March 2024 respectively and cash flow of Rs.40.04 crores for the period from 01st April 2023 to 31st March 2024. The consolidated audited financial results also include the Group's share of net loss of Rs. NIL and Rs.3.65 crores and total comprehensive Loss of Rs. NIL and Rs.3.65 for the quarter ended and for the period from 01st April 2023 to 31st March 2024, as considered in the consolidated audited financial results, in respect of 1 associate, whose interim financial results have not been audited by us. These financial information have been audited by other auditor's whose report has been furnished to us by the Management and our conclusion on the Statement, in so far as it relates to the amounts and disclosures included in respect of these subsidiaries, is based solely on the report of the other auditors and the procedures performed by us as stated in paragraph above.

13. We have audited the financial information of 1 subsidiary along with another firm of Chartered Accountants as Joint Auditors whose financial information is included in the consolidated audited financial results whose financial information reflect total assets of Rs.28,141.01 crores as at 31st March 2024 and total revenues of Rs.1,519.55 crores and Rs. 5,796.01 Crores and total net profit after tax of Rs.148.51 Crores and Rs. 572.56 Crores and total comprehensive income of Rs. 144.45 Crores and Rs.551.85 Crores, for the quarter ended 31st March 2024 and for the period from 01st April 2023 to 31st March 2024 respectively and cash flow of Rs.221.56 crores for the period from 01st April 2023 to 31st March 2024. Our conclusion on the Statement, in so far as it relates to the amounts and disclosures included in respect of this subsidiary, is based solely on our Joint conclusion on the review of financial information of the said subsidiary and the procedures performed by us as stated in paragraph above.

14. The consolidated annual financial results include the unaudited financial results of 9 subsidiaries which have not been audited by their auditors and are based solely on management certified accounts, whose financial information reflect total asset of Rs.1,159.39 crores as at 31st March 2024 and total revenue of Rs.156.52 Crores and Rs. 716.67 Crores and total net loss after tax of Rs.99.66 Crores and Rs. 364.43 Crores and total comprehensive Loss of Rs.99.66 Crores and Rs. 364.43 Crores for the quarter ended 31st March 2024 and for the period from 01st April 2023 to 31st March 2024 respectively, and cash flow of Rs.(4.58) crores for the period from 01st April 2023 to 31st March 2024 as considered in the consolidated audited financial results. The consolidated audited interim financial results also include the Group's share of net loss after tax of Rs. 9.38 Crores and

CHARTERED ACCOUNTANTS

Offices: Chennai - Mumbai - Bangalore - Madurai

23, C.P. Ramaswamy Road Alwarpet, Chennai – 600 018

> Telephone – 2498 8463 4210 6952

E-Mail: sundaramandsrinivasan1948@gmail.com

Website: www.sundaramandsrinivasan.com

Rs. 39.82 Crores and total comprehensive Loss of Rs. 9.38 Crores and Rs.39.82 Crores for the quarter ended 31st March 2024 and for the period from 01st April 2023 to 31st March 2024 respectively, as considered in the consolidated audited financial results, in respect of 10 associates based on their financial information which have not been audited by their auditors and are based solely on management certified accounts.

- 15. The financial information of subsidiaries and associates located outside India have been prepared in accordance with accounting principles generally accepted in their respective countries. The Holding Company's Management has converted these financial information from accounting principles generally accepted in their respective countries, to Indian Accounting Standards (Ind AS) prescribed under Section 133 of the Companies Act, 2013 and other accounting principles generally accepted in India. We have audited these conversion adjustments made by the Parent Company's Management. Our opinion in so far as it relates to such subsidiaries and associate located outside India is based on the aforesaid conversion adjustments report prepared by the Parent Company's Management.
- 16. Our opinion on the consolidated annual financial results is not modified in respect of the above matter with respect to our reliance on the work done and the report of the other auditor and the financial results certified by the board of directors.
- 17. The Statement includes the results for the quarter ended March 31, 2024, being the balancing figure between the audited figures in respect of the full financial year ended March 31,2024 and the published unaudited year to date figures upto 31st December 2023. The Audited figures in respect of full financial year ended March 31,2024 includes reviewed figures upto June 30,2023 which were reviewed by other auditors who issued their review report on 24th July 2023.

For SUNDARAM & SRINIVASAN
Chartered Accountants
(Firm's Registration No. 004207S)

S Usha

Partner

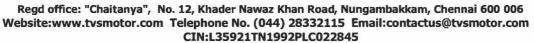
Membership No. 211785

UDIN: 24211785BKCPSE2253

Place: Chennai Date: 08-05-2024



TVS MOTOR COMPANY LIMITED





STATEMENT OF CONSOLIDATED FINANCIAL RESULTS FOR THE QUARTER ENDED AND YEAR ENDED 31ST MARCH 2024

No Particulars 31.03.2024 31.12.2023 31.03.2023 31.03.2024 31.03.2024 31.03.2024 31.03.2023 31.03.2024 31.03.2024 31.03.2024 31.03.2024 31.03.2023 31.03.2024 31.03.2024 31.03.2024 31.03.2023 31.03.2024 31.03.2023 31.03.2024 31.03.2023 31.03.2024 31.03.2023 31.03.2024 31.03.2023 31.03.2024 31.03.2023 31.03.2023 31.03.2024 31.03.2023 31.03.2023 31.03.2023 31.03.2023 31.03.2024 31.03.2023 30.03.2023 31.03.202							(Rs. in Crores)		
Revenue from Operations	S.	Postiguiore		Quarter Ended					
1 Revenue from Operations 10,042.47 10,113.94 8,031.40 39,144.74 105.82 2 Other income (43.53) 11.88 67.14 105.82 2 Other income (43.53) 11.88 67.14 105.82 2 Other income (43.53) 11.88 67.14 105.82 2 Other income (43.63) 10,125.82 8,098.54 39,250.56 3 3 3 3 3 3 3 3 3	No	Particulars	31.03.2024		31.03.2023		31.03.2023		
Colber Income	-	Develope from Operations	10.040.47		0.004.40				
Total Income			· ·				31,973.99		
3 Expenditure	2						138.00		
a) Cost of materials consumed 5,099.49 5,781.58 4,946.48 23,717.91 176.46 227.38 136.49 1,011.69 176.46 227.38 136.49 1,011.69	٦		9,998.94	10,125.82	8,098.54	39,250.56	32,111.99		
b) Purchase of stock-in-trade 176.46 227.38 136.49 1,011.69 1,011	3		6 000 40	F 704 F0	4.046.40	22.747.04	20.006.24		
c) Changes in inventories of finished goods, work-in-process and stock-in-trade d) Employee benefits expense (Profit / Loss) profit or loss			-,		, , , , , , , , , , , , , , , , , , , ,		20,096.24		
d) Employee benefits expense 875.20 855.91 762.26 3,385.19 1,927.72 1,000 1,00							890.95		
e Finance cost 1,027.72 1,027.72 1,027.72 1,027.72 1,027.72 1,027.72 1,027.72 1,027.73 1,027.72 1,027.73 1,027.73 1,027.73 1,027.74 1,114.32 1,027.73 1,027.74 1,114.32 1,027.73 1,027.74 1,114.32 1,027.73 1,027.74 1,114.32 1,027.73 1,027.74 1,114.32 1,027.73 1,027.74 1,114.32 1,027.73 1,027.74 1,114.32 1,027.73 1,027.74 1,114.32 1,027.74 1,114.32 1,027.75 1,							(140.93)		
1 26, 27 27 27 27 27 27 27 27		1 ' ' '					2,890.25		
O) Other expenses		-/					1,367.89		
Total Profit / (Loss) before Share of Profit / (Loss) of associates and Exceptional items (14-2-3) 659.77 762.99 490.99 2,746.39 (14-2-3) (44-27) (44-47) (43-47) (4							858.86		
Profit / (Loss) before Share of Profit / (Loss) of associates and Exceptional items (1+2-3) 659.77 762.99 490.99 2,746.39 (12.76) (4.49) (43.47) (43							4,170.10		
Comparison Com		Total	9,339.17	9,362.83	7,607.55	36,504.17	30,133.36		
Comparison Com		Buffy (() and) buffy Change for () and ()							
Share of profit/(loss) of Associates (9.38) (12.76) (4.49) (43.47)	4								
6 Profit / (Loss) before Exceptional items (4+5) 650.39 750.23 486.50 2,702.92 7 Exceptional Items - (Gain) / Loss							1,978.63		
7 Exceptional Items - (Gain) / Loss Profit / (Loss) before tax (6-7) Fost Fo			, ,		, ,	, , ,	(40.73)		
8 Profit / (Loss) before tax (6-7) 650.39 750.23 486.50 2,702.92	_		650.39	750.23	486.50	2,702.92	1,937.90		
9 Tax expense / (Credit) a Current tax 169.97 342.81 195.45 1,012.63 b) Deferred tax 68.89 (102.19) (44.62) (88.25) Total tax expense / (Credit) 238.86 240.62 150.83 924.38 100 Profit / (Loss) for the period (8-9) 411.53 509.61 335.67 1,778.54 11 Other Comprehensive Income / (Loss), net of tax a Items that will not be reclassified to profit or loss (14.85) 10.73 (32.32) (24.16) (29.31) Total Other Comprehensive Income / (Loss), net of tax (38.88) 30.65 (21.26) (53.47) (21.26) (53.47) (21.26) (21.2			-				1.87		
a) Current tax b) Deferred tax c) Deferred tax			650.39	750.23	486.50	2,702.92	1,936.03		
b) Deferred tax	9						-44		
Total tax expense / (Credit) 238.86 240.62 150.83 924.38		,				,	703.46		
10 Profit / (Loss) for the period (8-9) 411.53 509.61 335.67 1,778.54 11 Other Comprehensive Income / (Loss), net of tax		- /			` '		(76.89)		
11 Other Comprehensive Income / (Loss), net of tax a) Items that will not be reclassified to profit or loss b) Items that will be reclassified to profit or loss (24.03) 19.92 11.06 (29.31) Total Other Comprehensive Income / (Loss), net of tax (38.88) 30.65 (21.26) (53.47) 12 Total Comprehensive Income / (Loss) for the period (10+11) 372.65 540.26 314.41 1,725.07 Net Profit / (Loss) attributable to a) Owners of the Company b) Non controlling interest 24.55 30.86 (0.43) 92.17 14 Other Comprehensive income / (Loss) attributable to a) Owners of the Company b) Non controlling interest (38.39) 34.40 (15.89) (47.54) b) Non controlling interest (0.49) (3.75) (5.37) (5.93) 15 Total Comprehensive income / (Loss) attributable to a) Owners of the Company b) Non controlling interest (24.06) 27.11 (5.80) 86.24							626.57		
a) Items that will not be reclassified to profit or loss b) Items that will be reclassified to profit or loss Total Other Comprehensive Income / (Loss), net of tax Total Comprehensive Income / (Loss) for the period (10+11) Net Profit / (Loss) attributable to a) Owners of the Company b) Non controlling interest Other Comprehensive income / (Loss) attributable to a) Owners of the Company b) Non controlling interest Total Comprehensive income / (Loss) attributable to a) Owners of the Company b) Non controlling interest Total Comprehensive income / (Loss) attributable to a) Owners of the Company b) Non controlling interest Total Comprehensive income / (Loss) attributable to a) Owners of the Company b) Non controlling interest Total Comprehensive income / (Loss) attributable to a) Owners of the Company b) Non controlling interest Total Comprehensive income / (Loss) attributable to a) Owners of the Company b) Non controlling interest Total Comprehensive income / (Loss) attributable to a) Owners of the Company b) Non controlling interest Total Comprehensive income / (Loss) attributable to a) Owners of the Company b) Non controlling interest Total Comprehensive income / (Loss) attributable to a) Owners of the Company b) Non controlling interest			411.53	509.61	335.67	1,778.54	1,309.46		
b) Items that will be reclassified to profit or loss	11								
Total Other Comprehensive Income / (Loss), net of tax					, , , ,		(30.76)		
12 Total Comprehensive Income / (Loss) for the period (10+11) 372.65 540.26 314.41 1,725.07 13 Net Profit / (Loss) attributable to a) Owners of the Company 386.98 478.75 336.10 1,686.37 b) Non controlling interest 24.55 30.86 (0.43) 92.17 14 Other Comprehensive income / (Loss) attributable to a) Owners of the Company (38.39) 34.40 (15.89) (47.54) b) Non controlling interest (0.49) (3.75) (5.37) (5.93) 15 Total Comprehensive income / (Loss) attributable to a) Owners of the Company 348.59 513.15 320.21 1,638.83 b) Non controlling interest 24.06 27.11 (5.80) 86.24							90.04		
13 Net Profit / (Loss) attributable to a) Owners of the Company 386.98 478.75 336.10 1,686.37 b) Non controlling interest 24.55 30.86 (0.43) 92.17 14 Other Comprehensive income / (Loss) attributable to a) Owners of the Company (38.39) 34.40 (15.89) (47.54) b) Non controlling interest (0.49) (3.75) (5.37) (5.93) 15 Total Comprehensive income / (Loss) attributable to a) Owners of the Company 348.59 513.15 320.21 1,638.83 b) Non controlling interest 24.06 27.11 (5.80) 86.24			(38.88)	30.65	(21.26)		59.28		
a) Owners of the Company 386.98 478.75 336.10 1,686.37 b) Non controlling interest 24.55 30.86 (0.43) 92.17 14 Other Comprehensive income / (Loss) attributable to a) Owners of the Company (38.39) 34.40 (15.89) (47.54) b) Non controlling interest (0.49) (3.75) (5.37) (5.93) 15 Total Comprehensive income / (Loss) attributable to a) Owners of the Company 348.59 513.15 320.21 1,638.83 b) Non controlling interest 24.06 27.11 (5.80) 86.24			372.65	540.26	314.41	1,725.07	1,368.74		
b) Non controlling interest Other Comprehensive income / (Loss) attributable to a) Owners of the Company b) Non controlling interest (0.49) Comprehensive income / (Loss) attributable to a) Owners of the Company c) Owners of the Company b) Non controlling interest Total Comprehensive income / (Loss) attributable to a) Owners of the Company b) Non controlling interest 348.59 513.15 320.21 1,638.83 6.24	13								
14 Other Comprehensive income / (Loss) attributable to a) Owners of the Company (38.39) 34.40 (15.89) (47.54) b) Non controlling interest (0.49) (3.75) (5.37) (5.93) 15 Total Comprehensive income / (Loss) attributable to a) Owners of the Company 348.59 513.15 320.21 1,638.83 b) Non controlling interest 24.06 27.11 (5.80) 86.24			386.98			,	1,328.67		
a) Owners of the Company (38.39) 34.40 (15.89) (47.54) b) Non controlling interest (0.49) (3.75) (5.37) (5.93) 15 Total Comprehensive income / (Loss) attributable to a) Owners of the Company 348.59 513.15 320.21 1,638.83 b) Non controlling interest 24.06 27.11 (5.80) 86.24			24.55	30.86	(0.43)	92.17	(19.21)		
b) Non controlling interest Total Comprehensive income / (Loss) attributable to a) Owners of the Company b) Non controlling interest 348.59 24.06 27.11 (5.93) (5.93) (5.93) (5.93) (5.93) (5.93) (5.93) (5.93) (5.93) (5.93)	14								
15 Total Comprehensive income / (Loss) attributable to 348.59 513.15 320.21 1,638.83 b) Non controlling interest 24.06 27.11 (5.80) 86.24		a) Owners of the Company	,		, , ,		35.99		
a) Owners of the Company 348.59 513.15 320.21 1,638.83 b) Non controlling interest 24.06 27.11 (5.80) 86.24		b) Non controlling interest	(0.49)	(3.75)	(5.37)	(5.93)	23.29		
b) Non controlling interest 24.06 27.11 (5.80) 86.24	15	Total Comprehensive income / (Loss) attributable to		1					
		a) Owners of the Company	348.59	513.15		1,638.83	1,364.66		
14C Daid on another share another (Fore only of Da 1/ analy) A7 E1 A7 E1 A7 E1 A7 E1					, ,		4.08		
15 Palio up equity snare capital (Face value of Ke.1/- eacn) 47.51 47.51 47.51 47.51	16	Paid up equity share capital (Face value of Re.1/- each)	47.51	47.51	47.51	47.51	47.51		
17 Reserve excluding Revaluation Reserves 6,736.00	17					6,736.00	5,457.49		
18 Earnings Per Share (Face value of Re. 1/- each) (not annualised)									
(i) Basic (in Rs.) 8.15 10.08 7.07 35.50			8.15	10.08	7.07		27.97		
(ii) Diluted (in Rs.) 8.15 10.08 7.07 35.50			8.15	10.08	7.07	35.50	27.97		

Notes:

- 1 Other income for the quarter ended 31st March 2024, includes fair valuation loss of Rs.47 Crores of the investments held by the Company, as against notional gain of Rs.62 Crores during the quarter ended 31st March 2023.
- 2 During the quarter, te Company has acquired additional stake of 9.40% in ION Mobility Pte. Ltd. (ION Mobility) by way of subscription of shares through TVS Motor (Singapore) Pte Limited, a wholly owned subsidiary and thereby ION Mobility has become an associate of TVS Motor (Singapore) Pte Limited as well as the Company. TVS Motor (Singapore) Pte Limited holds 25.64% of the paid-up share capital of Ion Mobility.
- 3 During the quarter, the Company has acquired additional 9.20% stake in Killwatt GmbH an associate company through TVS Motor (Singapore) Pte Limited, a wholly owned subsidiary. TVS Motor (Singapore) Pte Limited holds 49.00% of the paid-up share capital of Killwatt GmbH.
- 4 The above audited financial results were reviewed and recommended by the Audit Committee and approved by the Board of Directors at their respective meetings held on 8th May 2024. The Statutory Auditors of the Company have expressed an unmodified opinion on these financial results.
- 5 The figures of the last quarter are the balancing figures between the audited figures in respect of the full financial year and the published year to date figures upto the third quarter of the respective financial years, which were subjected to limited review.
- 6 Previous period's figures have been regrouped wherever necessary to conform to the current period's classification.

For TVS Motor Company Limited

Prof. Sir Ralf Dieter Speth Chairman





TVS Motor Company Limited

Regd office: "Chaitanya", No. 12, Khader Nawaz Khan Road, Nungambakkam, Chennai 600 006 Website:www.tvsmotor.com Telephone No. (044) 28332115 Email:contactus@tvsmotor.com CIN:L35921TN1992PLC022845



Additional disclosures as per Regulations 52(4) of SEBI (Listing Obligations and Disclosure Requirements), Regulations, 2015

		Year ended			
Particulars	31.03.2024	31.12.2023	31.03.2023	31.03.2024	31.03.2023
let Debt to Equity (Times) (Total borrowings - Cash and Cash equivalents) / Equity]	3.4	3.4	3.6	3.4	3.6
Debt service coverage ratio (Times) (Excluding NBFC Subsidiary) Earnings before Interest, Tax and Exceptional Items / (Interest Expense + Principal repayments of long term pan made during the period excluding prepayment)]	3.3	1.3	2.9	1.5	3.1
nterest service coverage ratio (Times) (Excluding NBFC Subsidiary) [Earnings before Interest, Tax and Exceptional Items / Interest Expense]	10.6	13.9	10.7	10.5	10.5
Outstanding redeemable preference shares (Qty / Value)			NOT APPLICABLE		
Capital Redemption Reserve			NOT APPLICABLE		
Debenture Redemption Reserve			NOT APPLICABLE		
Net Worth - Rs. In Crores Networth as per Section 2(57) of the Companies Act, 2013.	6,751.08	6,744.77	5,422.76	6,751.08	5,422.76
Net profit after tax - Rs. In Crores	411.53	509.61	335.67	1,778.54	1,309.46
arnings per share - Rs. Per share (Basic & Diluted - Not annualised)	8.15	10.08	7.07	35.50	27.97
Current ratio (Times) Current Assets / Current Liabilities]	1.0	1.1	0.9	1.0	0.9
Long term debt to working capital (Times) [Non Current borrowing including current maturity /(Current Asset - Current Liabilities excluding current maturity of Long term borrowing)]	2.4	2.3	3.0	2.4	3.0
Bad debts to Accounts receivable ratio (Times) Bad debts written off / Accounts Receivables]	-	L	(#	¥	-
Current liability ratio (Times) Current Liability / Total Liability)	0.6	0.6	0.7	0.6	0.7
Total debts to Total assets ratio (Times) (Non current borrowing including current maturity + Current borrowing) / Total Assets]	0.6	0.6	0.6	0.6	0.6
Debtors Turnover (Times) Annualised Turnover / Average Debtors]	25.3	27.5	26.5	25.3	26.3
nventory Turnover (Times) Annualised Cost of goods sold / Average Inventory]	11.7	11.6	11.7	11.7	11.7
Operating Margin (%) (Operating EBITDA / Turnover)	10.3	10.4	8.8	9.9	9.1
let Profit Margin (%) (Net profit after tax / Turnover)	4.1	5.0	4.2	4.5	4.1

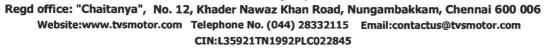
Note: Previous period's figures have been regrouped wherever necessary to conform to the current year's classification.

For TVS Motor Company Limited

Prof. Sir Ralf Dieter Speth Chairman CHENNA 600 006



TVS Motor Company Limited







AUDITED STATEMENT OF ASSETS AND LIABILITIES

	Stand	dalone	Consc	(Rs. In Crores)
Particulars	As at 31.03.2024	As at 31.03.2023	As at 31.03.2024	As at 31.03.2023
ASSETS				
Non-Current Assets				
(a) Property, Plant and Equipment	3,442.18	3260.17	4,294.12	4,177.40
(b) Capital work-in-progress	329.73	274.12	338.01	315.81
(c) Investment Properties		*	137.70	137.70
(d) Goodwill on consolidation			597.05	597.05
(e) Other Intangible assets	329.67	335.72	861.95	835.88
(f) Intangible assets under development	600.41	353.61	694.94	427.64
(g) Financial Assets	0.000.07	5 404 05	402.75	004.40
i. Investments	6,828.07	5,491.95	482.75	364.10
ii. Loans (Receivable from financing activity)	450.00	400.54	12,054.55	10,321.42
iii. Other Financial assets	152.69	482.54	195.52	192.93
(h) Investments accounted using equity method	-	-	477.25	411.23
(i) Non-current Tax assets (net)	22.34	26.72	23.55	27.60
(j) Deferred Tax assets	400.00	- 00.04	394.28	305.73
(k) Other non-current assets	139.33	83.01	148.78	94.14
Total non-current assets	11,844.42	10,307.84	20,700.45	18,208.63
Current Assets	4 070 00	4 000 00	2 240 40	4 004 54
(a) Inventories	1,370.80	1,236.36	2,248.40	1,921.51
(b) Financial Assets			4 000 40	4 050 40
i. Trade receivables	1,302.14	979.29	1,839.42	1,256.42
ii. Investments	163.19	191.92	163.19	191.92
iii. Loans (Receivable from financing activity)	***		13,417.26	10,225.16
iv. Cash and cash equivalents	485.83	234.35	2,355.80	1,851.19
v. Bank balances other than (iv) above	45.13	7.61	69.93	27.92
vi. Other Financial assets	77.25	62.83	202.66	241.26
(c) Current Tax Assets (net)			23.89	4.56
(d) Other current assets	773.48	972.19	1,199.46	1,304.34
Total current assets	4,217.82	3,684.55	21,520.01	17,024.28
	100000	42.002.20	42.220.46	25 222 04
Total assets	16,062.24	13,992.39	42,220.46	35,232.91
EQUITY AND LIABILITIES				
EQUITY AND LIABILITIES				
Equity (a) Equity Chara conital	47.51	47.54	47.51	47.51
(a) Equity Share capital		47.51	47.51	5,457.49
(b) Other Equity Equity attributable to owners	7,683.53 7,731.04	6,000.34 6,047.85	6,736.00 6,783.51	5,505.00
Non-controlling interest	7,751.04	0,047.63	727.60	404.85
Total equity	7,731.04	6,047.85	7,511.11	5,909.85
Liabilities	7,731.04	0,047.83	7,511.11	3,909.63
Non-current liabilities				
(a) Financial Liabilities				
i. Borrowings	986.91	1,211.54	12,629.32	9,064.08
ii. Lease liability	313.07	313.24	503.68	563.51
(b) Provisions	205.87	175.88	270.18	231.26
(c) Deferred tax liabilities (net)	187.05	198.20	196.46	208.37
(d) Other Non Current liabilities	31.50	37.13	31.50	37.14
Total non-current liabilities	1,724.40	1,935.99	13,631.14	10,104.36
Current liabilities	1,724.40	1,933.99	13,031.14	10,104.30
(a) Financial Liabilities				
i. Borrowings	526.53	1,033.04	12,657.30	12,562.15
ii. Lease liabilities	137.11	1,033.04	215.40	185.84
iii. Trade payables	137.11	103.54	213.70	103.04
a. Total outstanding dues of micro and small enterprises	34.80	45.42	62.38	75.83
b. Total outstanding dues of thicro and small enterprises b. Total outstanding dues of other than (iii) (a) above	5,077.37	4,085.14	6,575.84	5,020.84
iv. Other financial liabilities	126.95	121.65	459.58	355.60
(b) Other Current Liabilities	526.63	513.29	906.49	886.65
(c) Provisions	143.60	98.54	166.64	115.74
(d) Current Tax Liabilities (Net)	33.81	5.93	34.58	16.05
Total Current liabilities	6,606.80	6,008.55	21,078.21	19,218.70
Total liabilities	8,331.20	7,944.54	34,709.35	29,323.06
Total equity and liabilities	16,062.24	13,992.39	42,220.46	35,232.91

For TVS Motor Company Limited

Prof. Sir Ralf Dieter Speth Chairman

COMPA

CHENNAI 600 006



TVS Motor Company Limited
Regd office: "Chaitanya", No. 12, Khader Nawaz Khan Road, Nungambakkam, Chennai 600 006 Website:www.tvsmotor.com Telephone No. (044) 28332115 Email:contactus@tvsmotor.com







(Rs. In Crores)

		Standale	one	Consolidated			
S.No.	Particulars		For the yea	ear ended			
		31.03.2024	31.03.2023	31.03.2024	31.03.2023		
A	Cash flow from operating activities: Profit before tax	2,780.66	2,003.37	2,702.92	1,936.03		
	Add:	2,700.00	2,003.37	2,702.32	1,550.05		
	Depreciation and amortisation for the period	700.35	631.23	975.12	858.86		
	(Gain) / Loss on lease preclosure	(4.75)	(0.01)	(4.75)	(0.03		
	(Profit) / Loss on sale of property, plant and equipment (net)	(2.63)	(2.82)	(3.38)	(2.6		
	(Profit) / Loss on sale of investments (net)	(145.39)	(22.01)	(89.47)	(45.5		
	(Gain) on fair valuation / sale of investments (net)	26.93	(61.69)	26.93	(61.8		
	Unrealised exchange (gain) / loss (net)	10.82	0.63	10.82	0.6		
	Net (profit)/ loss from Associate using equity method	10.02	-	43.47	40.7		
	Dividend income	(2.61)	(2.25)	(0.65)	(0.0		
	Interest income	(18.88)	(6.21)	(22.10)	(10.9		
	Finance cost [excluding relatable to financial enterprise]	181.63	140.66	274.08	199.6		
	Provisions	52.98	2.60	61.40	15.7		
	Operating profit before working capital changes	3,579.11	2,683.50	3,974.39	2,930.53		
	Adjustments for:	·	·				
	Loans given by Financial enterprise (Net)	-	8	(4,925.23)	(6,530.8		
	Trade receivables	(329.85)	(11.01)	(590.00)	(95.1		
	Inventories	(134.44)	(113.68)	(326.89)	(313.9		
	Other current assets	198.71	(248.24)	104.88	(334.6		
	Other financial assets	(24.68)	(23.23)	15.54	(155.0		
	Trade payables	977.79	104.82	1,537.73	517.3		
H	Other financial liabilities	5.14	(3.72)	49.00	(11.5		
	Other current liabilities	15.46	79.64	36.88	161.0		
	Other non - current assets	(53.76)	7.39	(169.55)	35.3		
	Cash generated from operations	4,233.48	2,475.47	(293.25)	(3,796.94		
	Direct taxes paid (Net of refund received)	(616.19)	(482.61)	(959.42)	(607.8)		
	Net cash from operating activities	3,617.29	1,992.86	(1,252.67)	(4,404.81		
В	Cash flow from investing activities:						
	Purchase of property, plant and equipment						
	and Intangible assets after adjusting capital advance	(1,088.81)	(1,015.56)	(1,145.17)	(1,340.7		
	Proceeds from Sale of Property, Plant and Equipment	33.31	18.74	34.63	21.9		
	Share application money paid	(121.19)	(445.41)		¥.		
	Purchase of Investments in subsidiaries / associates	(1,338.15)	(745.48)	(387.59)	(87.1		
	Purchase of other investments	(31.65)	(131.26)	(223.25)	(265.5		
	Proceeds from Sale of Investments in subsidiaries / associates	576.82	(====,	168.59	317.0		
	Proceeds from Sale of other investments	54.06	¥.	47.82	40		
	Consideration paid towards business combination	4	-	-	(34.6		
	Contribution from non-controlling Interest		-	480.00	68.8		
	Dividend received	1.98	2.25	-			
	Interest received	17.37	4.92	23.61	12.6		
	Net cash from / (used in) investing activities	(1,896.26)	(2,311.80)	(1,001.36)	(1,307.76		
С	Cash flow from financing activities :						
	Borrowings:						
	Non-current borrowings availed / (repaid)	(289.49)	347.59	3,844.07	5,467.9		
	Current borrowings availed / (repaid)	(440.00)	310.00	(182.03)	1,119.7		
	Other bank balances	(39.47)	65.03	(43.96)	62.2		
	Finance cost paid	(213.73)	(137.10)	(283.67)	(112.0		
	Repayment of lease liabilities	(106.79)	(69.17)	(195.70)	(127.9		
	Dividend paid	(380.07)	(291.81)	(380.07)	(291.8		
	Net cash from / (used in) financing activities	(1,469.55)	224.54	2,758.64	6,118.08		
	Net change in cash and cash equivalents (A)+ (B)+ (C)	251.48	(94.40)	504.61	405.5		
	Cash and cash equivalents at the beginning of the period	234.35	328.75	1,851.19	1,445.6		
	Cash and cash equivalents at the end of the period	485.83	234.35	2,355.80	1,851.19		

For TVS Motor Company Limited

Prof. Sir Ralf Dieter Speth Chairman





TVS Motor Company Limited

Regd office: "Chaitanya", No. 12, Khader Nawaz Khan Road, Nungambakkam, Chennai 600 006 Website:www.tvsmotor.com Telephone No. (044) 28332115 Email:contactus@tvsmotor.com CIN:L35921TN1992PLC022845





CONSOLIDATED SEGMENT INFORMATION FOR THE QUARTER AND YEAR ENDED 31ST MARCH 2024

(Rs. in Crores)

			Quarter Ended / As at		Year End	ed /As at
5. No.	Particulars	31.03.2024	31.12.2023	31.03.2023	31.03.2024	31.03.2023
			Unaudited		Au	dited
1	Segment Revenue					
	a) Automotive Vehicles & Parts	8,425.98	8,509.45	6,704.43	32,996.64	27,368.31
	b) Automotive Components	201.66	177.94	192.43	763.79	826.21
	c) Financial services	1,517.71	1,527.14	1,234.82	5,790.50	4,156.35
	d) Others	3.80	0.01	0.01	3.85	3.82
	TOTAL	10,149.15	10,214.54	8,131.69	39,554.78	32,354.69
	Less: Inter-Segment Revenue	106.68	100.60	100.29	410.04	380.70
	Revenue from operations	10,042.47	10,113.94	8,031.40	39,144.74	31,973.99
2	Segment Results					
	Profit / (Loss) before tax and interest	1				
	a) Automotive Vehicles & Parts	537.70	607.42	334.17	2,221.94	1,617.77
	b) Automotive Components	13.76	6.00	7.35	40.06	(15.39
	c) Financial services	174.09	211.25	201.70	758.10	570.69
	d) Others	0.34	(0.01)	(3.52)	0.37	3.30
	d) Others	0.54	(0.01)	(3.52)	0.57	5.50
	TOTAL	725.89	824.66	539.70	3,020.47	2,176.37
	Less: i) Finance cost	66.12	61.67	48.71	274.08	199.61
	ii) Other unallocable expenditure					
	net of unallocable income			¥		· ·
	Share of profit/(loss) of Associates	(9.38)	(12.76)	(4.49)	(43.47)	(40.73
	Profit / (Loss) before tax	650.39	750.23	486.50	2,702.92	1,936.03
3	Segment Assets					
	a) Automotive Vehicles & Parts	13,135.45	13,000.50	11,461.49	13,135.45	11,461.49
	b) Automotive Components	395.41	390.34	433.70	395.41	433.70
	c) Financial services	28,683.77	29,014.01	23,335.33	28,683.77	23,335.33
	d) Others	5.83	2.41	23,333.33	5.83	23,333.33
	d) Others	3.65	2.41	2.39	5.65	2.39
	Segment Assets	42,220.46	42,407.26	35,232.91	42,220.46	35,232.91
4	Segment Liabilities					
	a) Automotive Vehicles & Parts	10,175.22	9,963.12	9,035.62	10,175.22	9,035.62
	b) Automotive Components	255.12	268.36	283.97	255.12	283.97
	c) Financial services	24,277.32	24,654.72	20,001.98	24,277.32	20,001.98
	d) Others	1.69	1.49	1.49	1.69	1.49
	Segment Liabilities	34,709.35	34,887.69	29,323.06	34,709.35	29,323.06

Note: Previous period's figures have been regrouped wherever necessary to conform to the current period's classification.

For TVS Motor Company Limited

Prof. Sir Ralf Dieter Speth Chairman





TVS Motor Company Limited

Regd office: "Chaitanya", No. 12, Khader Nawaz Khan Road, Nungambakkam, Chennai 600 006 Website:www.tvsmotor.com Telephone No. (044) 28332115 Email:contactus@tvsmotor.com CIN:L35921TN1992PLC022845





Annexure 1 : Security Cover Certificate As Per Regulation 54(3) of the Securities and Exchange Board Of India (Listing Obligations and Disclosure Requirements) Regulation, 2015 as on March 31,2024

(Rs. In crores)

Column A	Column B	Column C	Column D	Column E	Column F	Column G	Column H	Column I	Column J	Column K	Column L	Column M	Column N	Column O
		Exclusive Charge	Exclusive Charge	Pari- Passu Charge	Pari- Passu Charge	Pari- Passu Charge	Assets not offered as Security	Elimination (amount in negative)	(Total C to H)		Related to only those i	tems covere	ed by this certifica	te
Particulars	Description of asset for which this certificate relate	Debt for which this certificate being issued	Other Secured Debt	Debt for which this certificate being issued	Assets shared by pari passu debt holder (includes debt for which this certificate is issued & other debt with paripassu charge)	Other assets on which there is pari- Passu charge (excluding items covered in column F)		Debt amount considered more than once (due to exclusive plus pari passu charge)		Market Value for Assets charged on Exclusive basis	Carrying /book value for exclusive charge assets where market value is not ascertainable or applicable (For Eg. Bank Balance, DSRA market value is not applicable)	Market value for pari passu charge assets	Carrying value/book value for pari passu charge assets where market value is not ascertainable or applicable	Total Value(=K+l M+ N)
		Book Value	Book Value	Yes/No	Book Value	Book Value						Relatin	g to Column F	
SSETS														
roperty, Plant and Equipment									1					
apital Work-in- Progress		1												
ight of Use Assets		1												
oodwill		İ												
ntangible Assets														
ntangible Assets under Development		1												
nvestments		1												
oans		1						NIL						
nventories		1						IVIL						
rade Receivables		i												
Cash and Cash Equivalents		1												
Bank Balances other than Cash and Cash		1												
Equivalents														
Others		1												
Total .	-					- 1					-		_	
TARY TOTAL									_		Ti .	T		
LIABILITIES	_													
Debt securities to which this certificate									•	•				
pertains		1												
Other debt sharing pari-passu charge with														
above debt														
Other Debt (ECB+Sec)														
Subordinated debt		1												
Borrowings		Į						NIL						
Bank (TL)		1						1446						
Debt Securities (PDI)		1												
Others (CP)		1												
Trade payables		1												
Lease Liabilities														
Provisions (Incl NPA)														
Others -Liabillities														
Total		-	-	-	-	-	-		-	-	-	<u> </u>		
Cover on Book Value		-												
Cover on Market Valueix														
		Exclusive Security			Pari-Passu Security Cover									
		Cover Ratio			Ratio	I .				1	I .	1	1	

For TVS Motor Company Limited

Date: 08-05-2024



COMP

CHENNAI 600 006

TVS Motor Company Limited, Registered Office: "Chaitanya" No.12, Khader Nawaz Khan Road, Chennai - 600006, Tamilnadu, India. Telephone: +91-44-28332115 Fax: +91-44-28332113

A. Statement of utilization of issue proceeds:

Name of the Issuer		Mode of Fund Raising (Public issues/ Private placement)		Date of raising funds	(Rs in Cr)	utilized (Rs in Cr)		then specify the purpose of for which the funds were utilized	Rema rks, if any
1	2	3	4	5	6	7	8	9	10
TVS Motor Company Limited		Not Applicable							

B. Statement of deviation/ variation in use of Issue proceeds:

Particulars	Remarks
Name of listed entity	TVS Motor Company Limited
Mode of fund raising	
Type of instrument	
Date of raising funds	
Amount raised	
Report filed for quarter ended	
Is there a deviation/ variation in use of funds raised?	
Whether any approval is required to vary the objects of the issue	Net Applies blo
stated in the prospectus/ offer document?	Not Applicable
If yes, details of the approval so required?	
Date of approval	
Explanation for the deviation/ variation	
Comments of the audit committee after review	
Comments of the auditors, if any	
Objects for which funds have been raised and where there ha	s been a deviation/ variation, in t

following table:

Original object	Modified object, if any	Original allocation	Modified allocation, if any	Funds utilised	Amount of deviation/ variation for the quarter according to applicable object (in Rs. crore and in %)	•			
Not Applicable									

Deviation could mean:

- a. Deviation in the objects or purposes for which the funds have been raised.
- b. Deviation in the amount of funds actually utilized as against what was originally disclosed.

Name of the signatory: K S Srinivasan **Designation: Company Secretary**

Date: 8th May 2024

Website: www.tvsmotor.com Email: contactus@tvsmotor.com CIN: L35921TN1992PLC022845

TVS Motor Company Limited, Registered Office: "Chaitanya" No.12, Khader Nawaz Khan Road, Chennai - 600006, Tamilnadu, India. Telephone: +91-44-28332115 Fax: +91-44-28332113

8th May 2024

BSE Limited, Phiroze Jeejeebhoy Towers, Dalal Street, Mumbai 400 001. Scrip code: 532343 National Stock Exchange of India Ltd Exchange Plaza, 5th Floor, Bandra-Kurla Complex, Bandra €, Mumbai 400 051. Scrip code: TVSMOTOR

Dear Sir(s)/Madam,

Reg: Details of Outstanding Qualified Borrowings and Incremental Qualified Borrowings for FY 2024

With reference to SEBI circular no. SEBI/HO/DDHS/DDHS-RACPODI/P/CIR/2023/172 dated October 19, 2023, and pursuant to email communication received from NSE and BSE, details of Outstanding Qualified Borrowings and Incremental Qualified Borrowings for the financial year ended March 31, 2024 are provided below:

S.No.	Particulars	Details
i.	Outstanding Qualified Borrowings at the start of the financial year	1,467.19
	(Rs. In Crores)	
ii.	Outstanding Qualified Borrowings at the end of the financial year	1,513.43
	(Rs. In Crores)	
iii.	Highest credit rating of the company relating to the unsupported	AA+
	bank borrowings or plain vanilla bonds, which have no	
	structuring/support built in	
iv.	Incremental borrowing done during the year (qualified borrowing)	750.00
	(Rs. In Crores)	
V.	Borrowings by way of issuance of debt securities during the year	-
	(Rs. In Crores)	

Thanking you,

Yours faithfully

For TVS MOTOR COMPANY LIMITED

K S Srinivasan Company Secretary

PRESS RELEASE



TVS Motor records highest ever Revenue and Profit in FY 2023-24

Achieves over 4Mn units in sales, Revenue of Rs. 31,776 Crs and PBT of Rs. 2,781 Crs; EV sales registered 100% growth at 1.94 lakh units

• EBITDA for Q4 2023-24 improved to 11.3%

<u>Chennai, May 08, 2024:</u> TVS Motor Company's revenue from operations in the quarter ended March 2024 grew by 24% at Rs. 8,169 Crores against Rs. 6,605 Crores in the quarter ended March 2023.

Operating EBITDA for the quarter under review is higher at 11.3% as against 10.3% during fourth quarter of last year. The Company posted highest ever Operating EBITDA of Rs. 926 Crores for the fourth quarter with a growth of 36% as against Rs. 680 Crores in fourth quarter of 2022-23. The Company's Profit Before Tax (PBT) grew by 23% at Rs. 672 Crores in the fourth quarter of 2023-24 as against Rs. 547 Crores in the fourth quarter of 2022-23, PBT for the current quarter includes fair valuation loss of Rs.47 crores as against gain of Rs.62 crores during the fourth quarter of last year.

FULL YEAR PERFORMANCE:

During the financial year 2023-24, revenue from operations grew by 20% at Rs. 31,776 Crores as against Rs. 26,378 Crores recorded in 2022-23.

Operating EBITDA for the year improved by 100bps at 11.1% over the last year. The PBT for year ended March 2024 grew by 39% at Rs. 2,781 Crores as compared to Rs. 2,003 Crores reported during previous year. PAT for the year ended March 2024 is at Rs. 2,083 Crores as compared to Rs. 1,491 Crores reported during the year ended March 2023.

SALES Q4 2023-24:

The overall two-wheeler and three-wheeler sales including exports grew by 22% at 10.63 Lakh units in the quarter ended March 2024 as against 8.68 Lakh units registered in the quarter ended March 2023. Motorcycle sales for the quarter ended March 2024 grew by 32% registering 5.11 Lakh units as against 3.89 Lakh units in quarter March 2023. Scooter sales for the quarter ended March 2024 grew by 16% registering 3.96 Lakh units as against 3.40 Lakh units in the fourth quarter of 2022-2023. Electric vehicles grew by 15% registering sales of 0.49 Lakh units in the quarter ended March 2024 as against 0.43 Lakh units during the quarter ended March 2023. Three-wheeler sales for the quarter under review grew by 4% registering 0.30 Lakh units as against 0.29 Lakh units in the fourth quarter of 2022-23.

PRESS RELEASE



SALES FY 2023-24:

The Company achieved record sales of over 4 Million units in a financial year. During the year ended March 2024, the overall two and and three-wheeler sales of TVS Motor Company, grew by 14% at 41.91 Lakh units as against 36.82 Lakh units in the year 2022-23. Motorcycles sales during the fiscal year grew by 15% recording 19.90 Lakh units as against 17.33 Lakh unit in the year ended March 2023. Scooter sales during the fiscal year grew by 18% at 15.70 Lakh units as against 13.34 Lakh units in the year ended March 2023. Electric vehicles grew by 101% registering sales of 1.94 Lakh units in the year 2023-24 as against 0.97 Lakh units during 2022-23. Cumulatively TVS Motor has more than three lakh delighted EV customers. Three-wheeler sales for the fiscal year is at 1.46 Lakh units in the year ended March 2024 as against 1.69 Lakh units in the year ended March 2023.

About TVS Motor Company

TVS Motor Company (BSE:532343 and NSE: TVSMOTOR) is a reputed two and three-wheeler manufacturer globally, championing progress through sustainable mobility with four state-of-the-art manufacturing facilities located in India and Indonesia. Rooted in our 100-year legacy of trust, value, and passion for customers, it takes pride in making internationally accepted products of the highest quality through innovative and sustainable processes. TVS Motor is the only two-wheeler company to have won the prestigious Deming Prize. Our products lead in their respective categories in the J.D. Power IQS and APEAL surveys. We have been ranked No. 1 Company in the J.D. Power Customer Service Satisfaction Survey for four consecutive years. Our group company Norton Motorcycles, based in the United Kingdom, is one of the most emotive motorcycle brands in the world. Our subsidiaries in the personal e-mobility space, Swiss E-Mobility Group (SEMG) and EGO Movement have a leading position in the e-bike market in Switzerland. TVS Motor Company endeavours to deliver the most superior customer experience across 80 countries in which we operate.

For more information, please visit <u>www.tvsmotor.com</u>

For more information, please contact: KS Harini: ks.harini@tvsmotor.com

Prasant Ramakrishnan: prasant.ramakrishnan@tvsmotor.com






Highlights Q/E March 2024



- □ Company's revenue grew by 24% at Rs. 8,169 crores compared to Rs. 6,605 crores during Q4 of last year.
- Company's Operating EBITDA grew by 36% at Rs. 926 crores compared to Rs.680 crores during Q4 of last year.
- □ Operating EBITDA margin improved by 100bps at 11.3% as against 10.3% during Q4 of last year.
- □ PBT for the quarter grew by 23% at Rs. 672 crores as against Rs. 547 crores during Q4 of last year. PBT for the Q/E March 2024, includes fair valuation loss of Rs.47 crores of the investments held by the Company, as against notional gain of Rs.62 crores during the Q/E March 2023.



Sales – Q/E March 2024



(Nos. in '000)

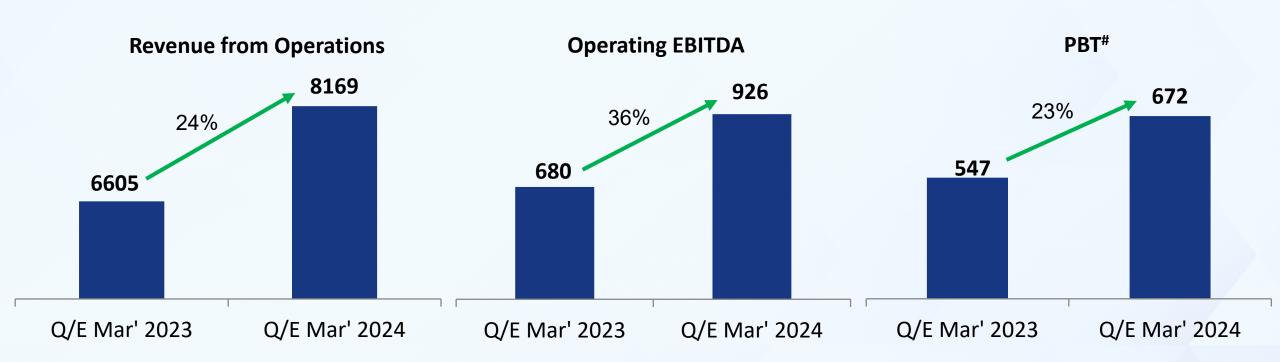
Q4 (2022 - 2023)	Particulars	Q4 (2023 - 2024)
389	Motorcycles	511
340	Scooters	396
111	Mopeds	125
29	Three-wheelers	30
868	Total	1,063

Scooter includes 49,485 units of EV during Q4 2023-24 and 43,055 units during Q4 2022-23



Financial Performance – Q/E March 2024

(Rs. in Crores)





Highlights FY 2023-24



- ☐ Registered highest ever sale of 4.2 Mn units.
- Revenue grew by 20% at Rs. 31,776 crores compared to Rs. 26,378 crores of last year.
- □ Operating EBITDA grew by 31% at Rs. 3,514 crores compared to Rs. 2,675 crores during last year.
- □ EBITDA improved by 100bps at 11.1% as against EBITDA of 10.1% of last year.
- □ PBT for the year grew by 39% at Rs 2,781 crores as against Rs. 2,003 crores during the last year.
- □ PAT for the current year grew by 40% at Rs. 2,083 crores as against Rs.1,491 crores during the last year.



Sales: FY 2023-24



(Nos. in '000)

FY 2022-23	Particulars	FY 2023-24
1,733	Motorcycles	1,990
1,334	Scooters	1,570
446	Mopeds	485
169	Three-wheelers	146
3,682	Total	4,191

Scooter includes 1,93,899 units of EV during FY 2023-24 and 96,654 units during FY 2022-23



Financial Performance – FY 2023-24


(Rs. in Crores)



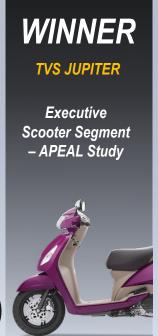


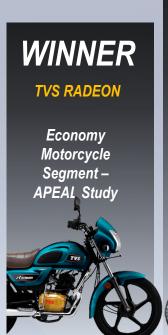
TVS Motor has earned more awards in J.D. Power 2024 India 2-Wheeler Initial Quality Study and APEAL study than any other brand

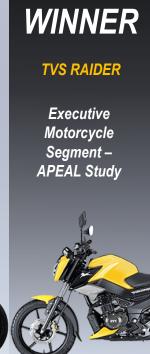
















Disclaimer: No part of this presentation is to be circulated, quoted, or reproduced for any distribution without prior written approval from TVS Motor Company Limited, PB 4, Harita, Hosur-635109, Tamil Nadu, India. Certain parts of this presentation may be "forward looking statements" within the meaning of applicable laws and regulations and actuals may differ from those either expressed or implied.