

JISL/SEC/2021/02/B-2/B-6

13th February, 2021

To, Bombay Stock Exchange Ltd., Corporate Relationship Department, 1st Floor, New Trading Wing, Rotunda Building, P. J. Tower, Dalal Street,

Mumbai - 400 001.

Fax No.022-22723121/22722037(Day)

022-22721072 (Night)

Email: corp.relations@bseindia.com

To,

National Stock Exchange of India Ltd., Exchange Plaza, C-1, Block G, Bandra Kurla Complex,

Bandra (East), Mumbai - 400 051.

Fax No.: 022-26598237/38

Email: cc@nse.co.in

Ref: Code No. 500219 (BSE) & JISLJALEQS (NSE) for Ordinary Equity Shares Code No. 570004 (BSE) & JISLDVREQS (NSE) for DVR Equity Shares

Sub: Investor Communication

Dear Sir/Madam.

Attached is the Investor Communication issued by the Company after the Board Meeting held on 13th February, 2021 for your record and reference.

Please receive the above in order and acknowledge.

Thanking you,

Yours faithfully,

For Jain Irrigation Systems Ltd.

A. V. Ghodgaonkar **Company Secretary**

CIN: L29120MH1986PLC042028

Q3 FY20-21 & 9M FY20-21

INVESTOR COMMUNICATION

The journey of Jain Irrigation Systems Ltd. started with a young boy who wanted to excel at his studies, even if it meant studying under the only lamp in his village. His determination an ideas revolutionalised the face of the agricultural industry in India and in turn, he was recognised globally for his work.

But more than recognition, it was his devotion to do good for the society that gained him the affection of millions.

In no time, our founder chairman, Late Mr. Bhavarlal Jain became 'Bhau' (brother) for all those who worked with him. His journey became an inspiration and his legacy laid the foundation of JISL.

Bhau nurtured every member of JISL in such a way that they adapted these values as their own with the same commitment and passion. To the point that the lesson of unity runs in the DNA of the organisation and each member of JISL is its proud guardian. Across geographies, JISL leadership and management team is experienced with an established track record over decades.

Fortune magazine hailed JISL as the only Indian Company in the top 51 companies who change the world by 'Doing Well by Doing Good'. Even when we've come so far, all the services and achievements of JISL are direct outcomes of this deep-rooted value. The principles of staying and working as one aren't just things that we write on the wall. They're commitments held by every associate, stakeholder partner and farmer. They're tenets that have stood true through time and have been shared between generations. They're values that live in the stories of the associates of JISL.



Q3 – Highlights



Hi-tech Agri Input Division (Hi-Tech)

• .

Plastic Division (Plastic)

Agro Processing Division (Agro)

• Continued challenging performance due to bad onion & mango season

Way forward

- Focus on executing order in hand worth INR 4,300 cr
- Focus on Working Capital and Operational efficiency
- Focus on strengthening the Balance Sheet

Financial
Performance:
3Q & 9M FY21

Standalone	Rs. Mn
------------	--------

	Q3FY21	Q3FY20
Revenue	5,225	3,524
EBIDTA	382	-943
PAT	-752	-1,832
Cash PAT	-354	-1,436

Consolidated

Rs. Mn

	Q3FY21	Q3FY20
Revenue	14,283	13,000
EBIDTA	1,225	-819
PAT	-1,228	-2,838
Cash PAT	-276	-1,939

Standalone

Rs. Mn

	9MFY21	9MFY20
Revenue	13,882	15,763
EBIDTA	526	685
PAT	-2,851	-2,801
Cash PAT	-1,638	-1,625

Consolidated

Rs. Mn

	9MFY21	9MFY20
Revenue	40,842	45,976
EBIDTA	2,737	2,680
PAT	-4,518	-3,953
Cash PAT	-1,670	-1,324

Standalone Revenue

Rs. Mn

Rs. Mn

	3Q FY21	Growth y-o-y
Hi-tech Agri Inputs	3,444	59.1%
Plastic	1,724	32.4%
Other	57	-o . 6%
Total Total	5,225	48.3%

9M FY21	Growth y-o-y
8,562	-6.3%
5,200	-18.2%
121	-54.3%
13,882	-11.9%

Consolidated Revenue

Segment

Overview:

Q3 & 9M FY21

Rs. Mn

Rs. Mn

	3Q FY21	Growth y-o-y
Hi-tech Agri Inputs	8,100	35.7%
Plastic	2,340	9.6%
Agro / Food	3,324	-29.2%
Other	5,19	158.5%
Total	14,283	9.9%

9M FY21	Growth y-o-y
22,964	1.3%
7,061	-20.8%
9,983	-26.5 %
834	32.7 %
40,842	-10.8%

Exports from India

Rs. Mn

Rs. Mn

	Q3 FY21	Growth
		у-о-у
Hi-tech Agri Inputs	479	45.4%
Plastic	259	<i>-</i> 20.7%
Agro /Food	498	-35.0%
Total	1,236	-13.1%

9M FY21	Growth	
	у-о-у	
1,190	16.0%	
609	-36.4%	
2,291	-30.3%	
4,090	-22.4%	

Order Book Position: 3Q FY 21

Standalone Rs. Mn

Segment	Order Book Position	
Hi-tech Agri Inputs	20,605	
Plastic	6,742	
Other	17	
Total	27,364	

Consolidated

Rs. Mn

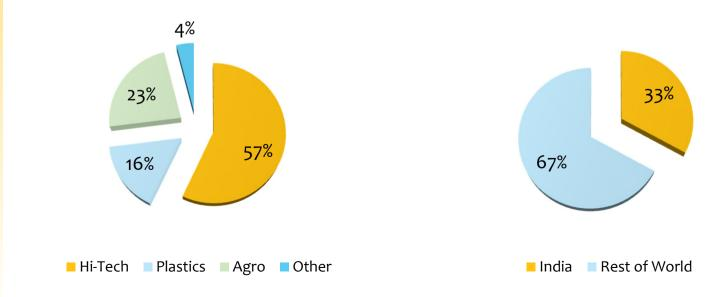
Segment	Order Book Position				
Hi-tech Agri Inputs	25,065				
Plastic	6,893				
Agro / Food	8,946				
Other	1,269				
Total	42,172				

Revenue Overview: Q3 FY21

Standalone



Consolidated

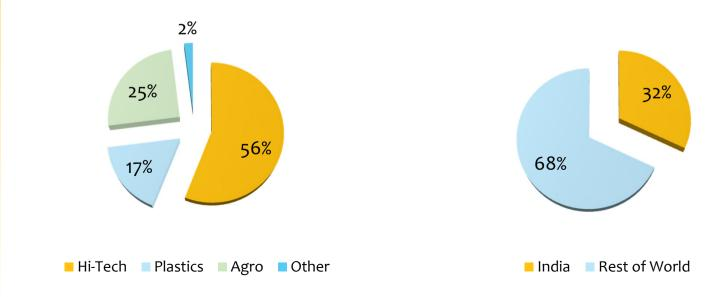


Revenue Overview: 9M FY21

Standalone



Consolidated



Working Capital Analysis

Standalone

Days	DSO Dec 31, 2020		DSO Sept 30, 2020			DSO Dec 31, 2019			
	Inventory	AR	Net WC	Inventory	AR	Net WC	Inventory	AR	Net WC
Hi Tech	189	542	664	225	643	780	136	398	466
Plastic	61	239	282	58	248	291	32	169	133
Standalone Co	153	435	540	170	497	608	102	314	347

Consolidated

Days	DSO Dec 31 2020			DSO Sept 30, 2020			DSO Dec 31, 2019		
	Inventory	AR	Net WC	Inventory	AR	Net WC	Inventory	AR	Net WC
Hi Tech	126	207	282	128	239	314	113	196	262
Plastic	73	146	195	66	146	197	48	121	110
Agro	221	64	186	197	64	170	199	71	170
Consolidated Co	147	154	241	143	167	252	127	148	211

Net working capital improved by 32 days in Hi-Tech division on QoQ basis Net working capital improved by 11 days improvement at consolidated basis on QoQ basis

	Dec 31, 2020	Sep 30, 2020	Change QoQ	Dec 31, 2019
Standalone				
Long Term	7.42	7.42	-0.00	7.33
Short Term	25.87	25.58	0.29	21.97
Gross Debt	33.29	33.00	0.29	29.29
Net Debt	31.11	31.39	-0.28	28.26
Consolidated				
Long Term	31.10	31.52	-0.41	30.74
Short Term	37.82	36.94	0.88	33.42
Gross Debt	68.92	68.46	0.47	64.16
Net Debt	65.22	65.64	-0.41	62.24

> 5.0% of gross debt (standalone) & 47.2% of gross debt (consolidated) is in foreign currency as of Dec 31, 2020

Standalone Long Term Foreign Currency Loan (FCL) Repayment Schedule

Year	FY 21 (3 months)	FY 22	FY 23	FY 24-25	Total
Eq. US Dollar mn	19.34	2.72	0.70	0.96	23.74

Debt Position

Jain Irrigation – A snapshot



1963

Started our trading business in agricultural inputs and equipment Company has **33** manufacturing plants





5.2mm

Farmer lives have been touched



Rs 88 bn

Revenues in 2018-19



12,200

Associates globally



Incorporated in

1986



10,555+

120+ countries

reached through

our products

Dealers and distributors base globally





Microirrigation company in India



Microirrigation company globally



Manufactu rer of plastic pipes in India



In mango In tissue culture processing production of globally banana and



pomegranate globally

In onion and



vegetable dehydratio n globally

Touching lives in more ways than one















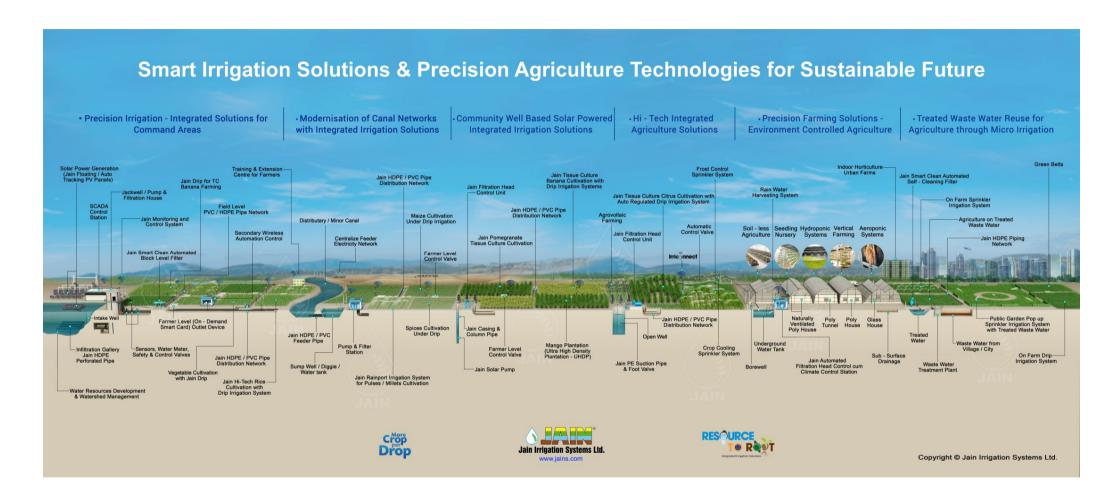






Smart Irrigation Solutions





Water Wise: More Crop Per Drop

Smart and Amrut City





Smart City: Objective is to promote cities that provide core infrastructure and give a decent quality of life to its citizens, a clean and sustainable environment and application of 'Smart' Solutions

AMRUT: Atal Mission for Rejuvenation and Urban Transformation

Food business overview



Onion Processing

2nd largest onion dehydrator in the world

Key highlights

- First plant established at Jalgaon in 1995
- 2 plants in India and 1 in US, with total capacity to manufacture ~34.700 MT of product
- Catering to major players in dehydrated soups and ready to eat/cook products in 28 countries
- Fully automated, longest dryer developed and commissioned for onion dehydration
- Conversion of Dryer from Steam heated to hot air heated, resulting in 20% increase in production capacity
- Has also successfully done a pilot project for fresh fruits

Product Range

Onion dehydration



Fruit Processing

Largest mango processor in the world

Key highlights

- First plant established at Jalgaon in 1997, to manufacture Aseptic fruit purees and concentrates
- Clarified Juice production and frozen pulp processing started in 2006-07
- UHDP for mange developed and commercialized in 2011.
- Catering to major players in juice, baby foods and confectionaries in 38 countries
- Developed the concept of ECRC based ripening for Mango, first time in the world
- Developed and implemented Hot Water System for Mango to reduce wastage during ripening

Product Range



Frozen Strawberry pulp



Frozen Jamun pulp



Frozen Mango slice



Frozen Guava pulp



Frozen mangopulp Fruit puree

Spices Business

One of the largest Spice processing facilities in India

Key Highlights

- Only Integrated facility right from Drying to Milling.
- Complete Agri value chain from Seed to Processing.
- Contract Farming planned with more than 5000 Farmers.
- Plant processes 100% pure spices in Dry & Wet form.
- Technology to retain volatile and essential oil content of spices.
- Capable to produce 100% Steam sterilized products.
- Allergen Free Facility
- Four independent processing lines ~ dedicated line for
 Chili, Root Spices, Seed Spices and Pepper.

Product Range



Global Brand Equity



MICRO IRRIGATION SYSTEMS & EQUIPMENTS - MORE CROP PER DROP®













































PLASTIC PRODUCTS - YOUR LIFELINE TO PROSPERITY®























GREEN ENERGY PRODUCTS - JOINT VENTURE WITH NATURE













FOOD PRODUCTS - YOUR RECIPE FOR GREAT TASTE























