January 23, 2018

Ref No.: SEL/Reg. 30- LODR/Jan-18

The Secretary, National Stock Exchange of India Limited Exchange Plaza, Bandra-Kurla Complex Bandra (E), Mumbai-400 051. NSE Symbol: SHEMAROO The Secretary, BSE Limited Phiroze Jeejeebhoy Towers Dalal Street, Mumbai-400 023. Scrip Code : 538685

Dear Sir / Madam,

Re: SHEMAROO ENTERTAINMENT LIMITED - ISIN: INE363M01019

Sub: - Earnings Con. Call - Intimation under Reg. 30(6) of SEBI (LODR), Regulations, 2015

This to inform that an Earnings Conference Call on the financial results for the Quarter and Nine Months ended December 31, 2017 is scheduled to be held on January 24, 2018 at 04:00 P.M.

The details of aforesaid conference call and earnings presentation for the Quarter and Nine Months ended December 31, 2017 is enclosed herewith.

The aforesaid shall also be available on the website of the Company i.e. www.shemarooent.com

Thanking you,

Yours faithfully, For Shemaroo Entertainment Limited

...........

Dipesh U. Gosar Company Secretary & Compliance Officer ICSI Membership No.: A23755

Encl.: As above

SHEMAROO ENTERTAINMENT LTD. Shemaroo House, Plot No. 18, Marol Co - Op. Industrial Estate, Off Andheri - Kurla Road, Andheri (E), Mumbai - 400 059. Tel.: +91 - 22 - 4031 9911 Fax: +91 - 22 - 2851 9770 E-mail: shemaroo@shemaroo.com Website: www.shemarooent.com WAP site: wap.shemaroo.com CIN: L67190MH2005PLC158288





You are cordially invited to the

Conference Call

of

Shemaroo Entertainment Ltd

to discuss the

Q3FY18 Results & Business Outlook

Represented by:				
Mr. Hiren Gada	Whole Time Director & CFO			
Mr. Jai Maroo	Non-Executive Director			

Conference Dial-In Numb	er
Primary Number Local Access Number	+91 22 3938 1019 +91 70456 71221 (Ahmedabad, Bangalore, Chandigarh, Chennai, Gurgaon (NCR), Hyderabad, Kochi/Cochin, Kolkata, Lucknow, Pune)
International Number	USA: 1 866 746 2133 UK: 0 808 101 1573

Date: Wednesday, 24th January 2018 Time: 4:00 PM (I.S.T)

Singapore: 800 101 2045 Hong Kong: 800 964 448

RSVP:

Karan Taurani Sr. Analyst (D) +91 22 40969754 (M) +91 98205 43439 E-mail: karant@dolatcapital.com Vinesh Vala Research Associate (D) +91 22 4096 9736 (M) +91 98201 75991 E-mail: vineshv@dolatcapital.com



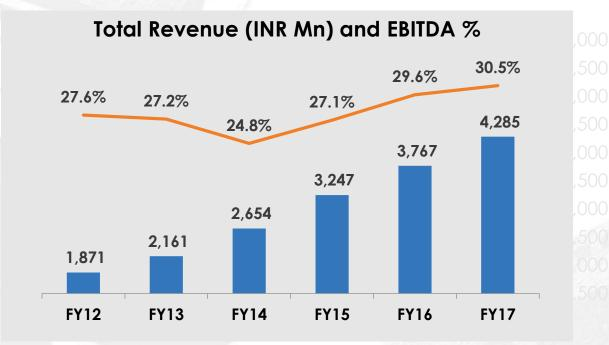
....

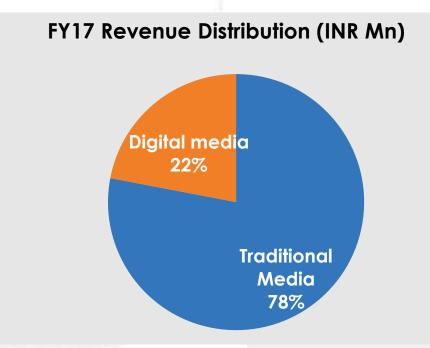
SHEMAROO ENTERTAINMENT LIMITED Q3/9M-FY18 Earnings Presentation



ABOUT SHEMAROO

- Founded in 1962 as a book circulating library, today Shemaroo is a leading Indian content power house with a
 global reach, headquartered out of Mumbai and employs over 500 people
- The Company is one of the largest independent content aggregators with a library of more than 3,500 titles, which it distributes across various existing and emerging media platforms
- Identifying that movies have the longest shelf life for television and other media content, Shemaroo pioneered the movie library syndication business by acquiring movie titles from producers and distributing it to broadcasters and other media platforms
- Shemaroo has grown multi-fold over the years, developing excellent relationships across the media industry value chain, to become one of the largest organised players in a fragmented industry.





SHEMAROO

Q3/9M-FY18 HIGHLIGHTS

...

Q3/9M-FY18 KEY FINANCIAL HIGHLIGHTS



Q3 FY18 performance (Consolidated):

- Total Revenue*: INR 1,328 mn; (1.3)% QoQ; 15.3% YoY
- **EBITDA:** INR 360 mn; (0.8)% QoQ; 12.5% YoY
- EBITDA Margin: 27.11%; 14 bps QoQ; (67) bps YoY
- Net Profit: INR 178 mn; (4.8)% QoQ 23.6% YoY
- Net Profit Margin: 13.40%; (49) bps QoQ 90 bps YoY
- Diluted EPS: 6.55 INR /share

9M FY18 performance (Consolidated):

- Total Revenue*: INR 3,719 mn; 14.3% YoY
- EBITDA: INR 1,066 mn; 13.2% YoY
- EBITDA Margin: 28.66%; (30) bps YoY
- Net Profit: INR 524 mn; 19.9% YoY
- Net Profit Margin: 14.09%; 66 bps YoY
- Diluted EPS: 19.29 INR /share

* - Includes Other Income

DIVISIONALBREAKUP (CONSOLIDATED):

INR Mn	Q3–FY18	Q3–FY17	YOY Growth	9M-FY18	9M-FY17	YOY Growth
Digital Media	331	235	40.8%	958	676	41.7%
Traditional Media	995	900	10.6%	2,748	2,554	7.6%
Income from Operations	1,326	1,135	16.8%	3,706	3,230	14.7%

KEY OPERATIONAL HIGHLIGHTS

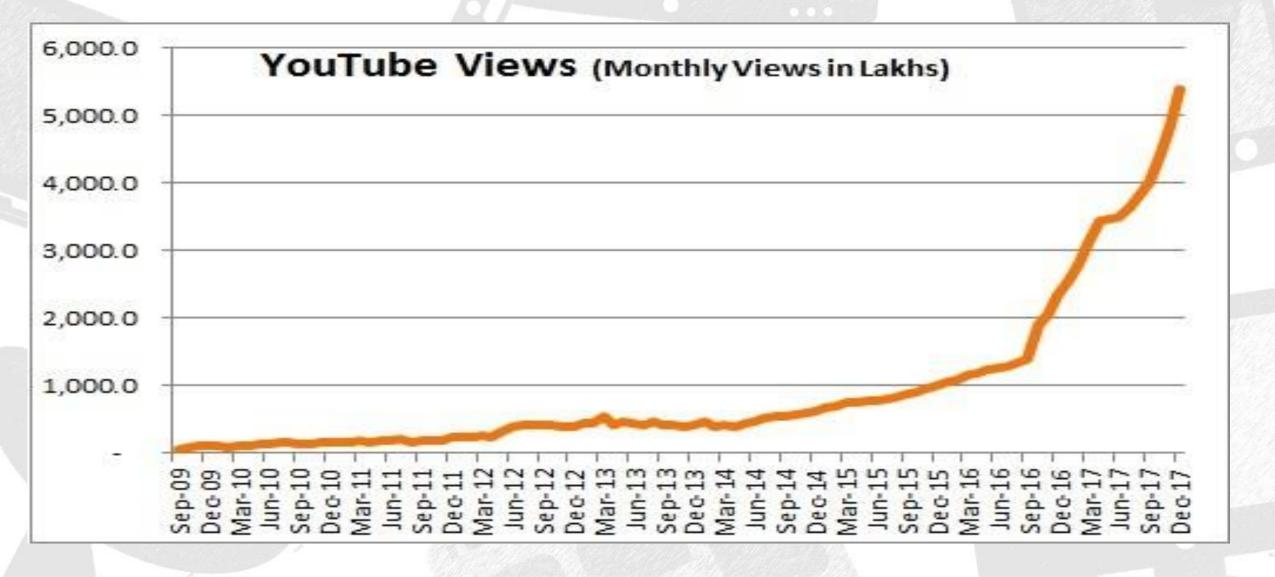


- Signed a content deal with Vuclip.
- Signed a content deal with Spuul.
- Tata Sky 'Marathi Cinema' service launched on 14th Dec 2017.
- Crossed 3 bn cumulative views on our YouTube channel 'FilmiGaane'.
- Crossed 5 mn subscribers on our YouTube channel 'ShemarooEnt'.
- Some brands have pulled their advertising out from YouTube since some of their ads were shown next to hateful and offensive content. As a result, YouTube has implemented stricter brand safety guidelines and therefore the overall monetisation of content on YouTube has been impacted.

KEY OPERATIONAL HIGHLIGHTS



YouTube Monthly Views Graph till December 2017:



Q3-FY18 CONSOLIDATED INCOME STATEMENT (IndAS)



Particulars (INR Mn)	Q3-FY18	Q2-FY18	Q-o-Q	Q3-FY17	Y-o-Y
Revenue from Operations	1,326	1,344	(1.34)%	1,135	16.83%
Other Income	2	2	-	17	(88.24)%
Total Revenue	1,328	1,346	(1.34)%	1,152	15.28%
Total Expenses	968	983	(1.53)%	832	16.35%
EBITDA	360	363	(0.83)%	320	12.50%
EBITDA Margin (%)	27.11%	26.97%	14 Bps	27.78%	(67) Bps
Depreciation	13	13	-	11	18.18%
Finance Cost	71	84	(15.48)%	83	(14.46)%
PBT	276	266	3.76%	226	22.12%
Tax	96	78	23.08%	84	14.29%
ΡΑΤ	180	188	(4.26)%	142	26.76%
Minority Interest & Share of profit/ (loss) in associate company	(2)	(1)	(100)%	2	(200)%
PAT after adjustments	178	187	(4.81)%	144	23.61%
PAT Margin (%)	13.40%	13.89%	(49) Bps	12.50%	90 Bps
Comprehensive Income	0	0	-	0	-
Total Profit including Comprehensive Income(Net of tax)	178	187	(4.81)%	144	23.61%
Diluted EPS	6.55	6.88	(4.80)%	5.31	23.35%

9M-FY18 CONSOLIDATED INCOME STATEMENT (IndAS)

10	1	100	_		
14	-	-	-		
7	SH	TW		00	
-	-	1.11		N N	
1					20.
				-	2

Particulars (INR Mn.)	9M-FY18	9M-FY17	Y-0-Y
Revenue from Operations	3,706	3,230	14.74%
Other Income	13	23	(43.48)%
Total Revenue	3,719	3,253	14.33%
Total Expenses	2,653	2,311	14.80%
EBITDA	1,066	942	13.16%
EBITDA Margin (%)	28.66%	28.96%	(30) Bps
Depreciation	38	31	22.58%
Finance Cost	236	225	4.89%
PBT	792	686	15.45%
Tax	264	267	(1.12)%
ΡΑΤ	528	419	26.01%
Minority Interest & Share of profit/ (loss) in associate company	(4)	18	(122.22)%
PAT after adjustments	524	437	19.91%
PAT Margin (%)	14.09%	13.43%	66 Bps
Comprehensive Income	0	0	-
Total Profit including Comprehensive Income(Net of tax)	524	437	19.91%
Diluted EPS	19.29	16.07	20.04%

H1-FY18 CONSOLIDATED BALANCE SHEET (IndAS)



Equity and Liabilities (INR Mn.)	H1-FY18	Assets (INR Mn.)	H1-FY18
Shareholders Fund		Non Current Assets	
Share Capital	272	Fixed Assets	
Other Equity	4,394	Tangible Assets	334
Total Equity	4,666	Intangible assets	11
		Non Current Investments	155
Non Current Liabilities		Long Term Loan and Advances	105
Long Term borrowings	69	Other Financial Assets	3
Deferred tax liabilities	60	Other Non Current Assets	18
Long tem provisions	8	Total Non-Current Assets	626
Total Non-Current Liabilities	137	Current Assets	
Current Liabilities		Inventories	5,618
Short Term Borrowings	2,402	Trade Receivables	1,245
Trades payables	344	Cash and cash equivalents	28
Other Financial Liabilities	2	Short Term loan and advances	108
Other Current Liabilities	3	Prepayments	11
Short Term Provisions	296	Other Current Assets	214
Total Current Liabilities	3,047	Total Current Assets	7,224
Total	7,850	Total	7,850

DIGITAL MEDIA



Shemaroo was one of the early Indian media companies to syndicate its library in the high growth digital media platforms, thereby gaining early mover advantage

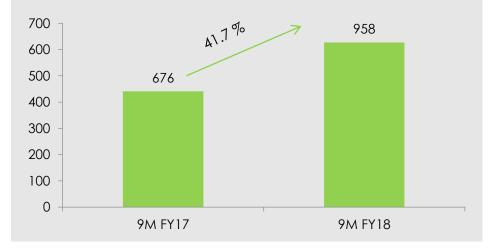
- The company caters to all types of revenue models like pay per transaction, subscription, advertisement supported (free to consumer) etc.
- Due to its large library ownership Shemaroo has the ability to slice and dice content and package it in different ways that are more suited for the digital media platforms.

Digital Media Presence				
Internet and OTT	Mobile Value Added services (MVAS) / Mobile Internet			
 Shemaroo has agreements with various internet video platforms like YouTube, Hotstar, Reliance Jio, Apple iTunes, Google Play, YuppTV, etc. 	 The company has agreements with major telecom operators, namely Airtel, Vodafone, Idea, etc. Shemaroo distributes imagery, videos, full songs, live streaming etc. under MVAS through both operator branded portals as well as its own branded portals 			
Internet	MVAS			
YouTube Airtel				
Hotstar	Vodafone			

Q3 FY18 Digital Media Performance



9M FY18 Digital Media Performance



TRADITIONAL MEDIA



Traditional Media Includes – Television Syndication, Home Entertainment, and Others

Television Syndication:

- Shemaroo has a diverse content library which it syndicates rights to various Satellite Channels, Cable & Terrestrial Networks
- Considering the vast and diverse library of Shemaroo, it can be easily assumed that most broadcasting channels would have some content syndicated from Shemaroo at sometime or the other.

Subscription Based Services:

• In partnership with major DTH and Cable operators, Shemaroo has launched subscription-based, ad-free content services across various genres like Movies, Devotion, Comedy and Regional

Home Entertainment:

- The Home Entertainment business has helped Shemaroo to garner the legacy of becoming a nationwide well known and accepted brand
- Has successfully migrated from one content format to another (Video VHS to VCD to DVD to Blu-Ray)

Other Media:

- Shemaroo also distributes its contents to other media platforms like Airborne rights for In-flight entertainment, Overseas, International Film festivals, etc.
- The company has a market presence in USA, UK, Canada, UAE, Australia, East Europe, Singapore and North Africa

Q3 FY18 Traditional Media Performance





9M FY18 Traditional Media Performance

HISTORICAL CONSOLIDATED INCOME STATEMENT (IGAAP)



Particulars (INR Mn)	FY13	FY14	FY15	FY16	FY17
Revenue from Operations	2,147	2,646	3,234	3,751	4,255
Other Income	14	13	13	16	30
Total Revenue	2,161	2,659	3,247	3,767	4,285
Total Expenses	1,574	2,003	2,366	2,675	2,980
EBITDA	587	657	881	1,092	1,305
EBITDA Margin (%)	27.16%	24.71%	27.13%	28.99%	30.46%
Depreciation	30	30	37	37	43
Finance Cost	183	192	212	228	323
PBT	374	435	632	827	939
Tax	128	165	222	307	342
ΡΑΤ	247	270	410	520	597
Share of profit/ (loss) in associate company	(11)	1	(1)	1	18
PAT after adjustments	236	272	409	521	615
PAT Margin (%)	10.92%	10.23%	12.60%	13.89%	14.35%
Diluted EPS	12.42	13.68	17.35	19.18	22.62

HISTORICAL CONSOLIDATED BALANCE SHEET (IGAAP)

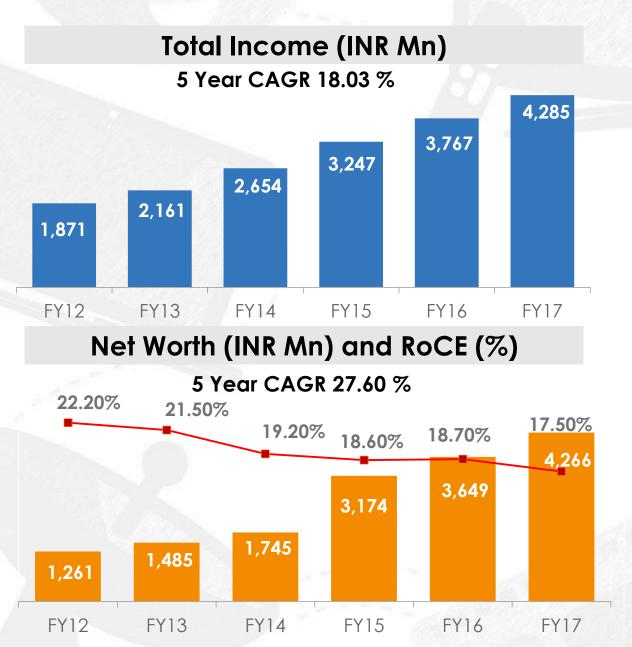


Equity and Liabilities (INR Mn.)	FY15	FY16	FY17
Shareholders Fund			
Share Capital	272	272	272
Reserves and Surplus	2,902	3,377	3,994
Net worth	3,174	3,649	4,266
Minority Interest		(8)	(32)
Non Current Liabilities			
Long Term borrowings	3	229	125
Deffered tax liabilities	68	67	67
Long tem provisions	5	7	9
	76	303	201
Current Liabilities			
Short Term Borrowings	1,054	1,544	2,616
Trades payables	165	105	195
Other Current Liabilities	339	395	316
Short Term Provisions	77	139	246
	1,635	2,183	3,373
Total	4,885	6,127	7,808

Assets (INR Mn.)	FY15	FY16	FY17
Non Current Fixed Assets			
Fixed Assets			
Tangible Assets	287	285	337
Intangible assets	8	11	10
Capital WIP	-	14	-
Total Fixed Assets	295	310	347
Non Current Investments	168	81	72
Long Term Loan and Advances	71	65	72
Trade receivables	-	-	-
Other Non Current Assets	1	28	19
	240	485	510
Current Assets			
Inventories	2,887	3,876	5,004
Trade Receivables	1,268	1,069	1,914
Cash and cash equivalents	25	19	19
Short Term loan and advances	170	13	3
Other Current Assets	-	665	358
Total	4,885	6,127	7,808

HISTORICAL CONSOLIDATED FINANCIAL CHARTS





EBITDA (INR Mn) and EBITDA Margin (%)5 Year CAGR 20.93% 30.0% 30.5% 27.6% 27.2% 24.8% 27.2% 1.305 1,092 882 657 587 516 FY12 FY13 FY14 FY15 FY16 FY17 PAT (INR Mn) and EPS 5 Year CAGR 24.33 % 22.62 19.18 17.35 13.68 615 11.87 10.86 521 410 272 236 207

FY13 FY14 FY15 FY16 FY17

FY12

CAPITAL MARKET

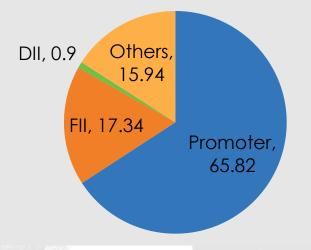
35%

30% 25% 20% 15% 10% 5% 0% -5% -10% -15% -20%



Price Data (As of 31st December, 2017)	INR
Face Value	10
Market Price	425.55
52 Week H/L	478.6/316.55
Market Cap (INR Mn)	11,567.4
Equity Shares Outstanding (Mn)	27.18
1 Year Avg. Trading Volume ('000)	31.80

Shareholding Pattern as on 31st December 2017



DISCLAIMER



Shemaroo Entertainment Limited

No representation or warranty, express or implied, is made as to, and no reliance should be placed on, the fairness, accuracy, completeness or correctness of the information or opinions contained in this presentation. Such information and opinions are in all events not current after the date of this presentation. Certain statements made in this presentation may not be based on historical information or facts and may be "forward looking statements" based on the currently held beliefs and assumptions of the management of Shemaroo Entertainment Limited ("Company" or "Shemaroo"), which are expressed in good faith and in their opinion reasonable, including those relating to the Company's general business plans and strategy, its future financial condition and growth prospects and future developments in its industry and its competitive and regulatory environment.

Forward-looking statements involve known and unknown risks, uncertainties and other factors, which may cause the actual results, financial condition, performance or achievements of the Company or industry results to differ materially from the results, financial condition, performance or achievements expressed or implied by such forward-looking statements, including future changes or developments in the Company's business, its competitive environment and political, economic, legal and social conditions. Further, past performance is not necessarily indicative of future results. Given these risks, uncertainties and other factors, viewers of this presentation are cautioned not to place undue reliance on these forward-looking statements to reflect future events or developments.

This presentation is for general information purposes only, without regard to any specific objectives, financial situations or informational needs of any particular person. This presentation does not constitute an offer or invitation to purchase or subscribe for any securities in any jurisdiction, including the United States. No part of it should form the basis of or be relied upon in connection with any investment decision or any contract or commitment to purchase or subscribe for any securities. None of our securities may be offered or sold in the United States, without registration under the U.S. Securities Act of 1933, as amended, or pursuant to an exemption from registration there from.

This presentation is confidential and may not be copied or disseminated, in whole or in part, and in any manner.

Valorem Advisors Disclaimer:

Valorem Advisors is an Independent Investor Relations Management Service company. This Presentation has been prepared by Valorem Advisors based on information and data which the Company considers reliable, but Valorem Advisors and the Company makes no representation or warranty, express or implied, whatsoever, and no reliance shall be placed on, the truth, accuracy, completeness, fairness and reasonableness of the contents of this Presentation. This Presentation may not be all inclusive and may not contain all of the information that you may consider material. Any liability in respect of the contents of, or any omission from, this Presentation is expressly excluded. Valorem Advisors also hereby certifies that the directors or employees of Valorem Advisors do not own any stock in personal or company capacity of the Company under review.

For further information please contact our Investor Relations Representative:



Mr. Anuj Sonpal Valorem Advisors Tel: +91-22-4903-9500 Email: anuj@valoremadvisors.com