

Corporate Office: 13/14, Aradhana IDC, Near Virwani Industrial Estate, Goregaon (East),

Mumbai - 400 063.

Tel.: +91-22-4252 2200 / Fax: +91-22-4252 2380

URL http://www.sumichem-india.co.in

SCIL/SEC/2021 6th February, 2021

To, BSE Limited, Listing Department, Phiroze Jeejeebhoy Towers, Dalal Street, Mumbai-400001

The National Stock Exchange of India Listing Department, Exchange Plaza, Bandra Kurla Complex Bandra East, Mumbai - 400 051

Dear Sirs,

Sub: Investor Presentation on Financial Results for the quarter and nine months ended 31st December, 2020

Pursuant to Regulation 30 of the SEBI (Listing Obligations and Disclosure Requirements) Regulations, 2015, we enclose herewith investor presentation on the Financial Results of the Company for the quarter and nine months ended 31st December, 2020.

We are uploading the same on the Company's Website viz. www.sumichem.co.in.

You are requested to take the same on your records.

Thanking you,

Yours faithfully, For Sumitomo Chemical India Limited

1Kh

Pravin D. Desai Vice President and Company Secretary

Encl: a/a



Sumitomo Chemical India Limited





Investor Presentation

Safe Harbour



This presentation and the accompanying slides (the "Presentation"), which have been prepared by **Sumitomo Chemical India Limited** (the "Company"), have been prepared solely for information purposes and do not constitute any offer, recommendation or invitation to purchase or subscribe for any securities, and shall not form the basis or be relied on in connection with any contract or binding commitment what so ever. No offering of securities of the Company will be made except by means of a statutory offering document containing detailed information about the Company.

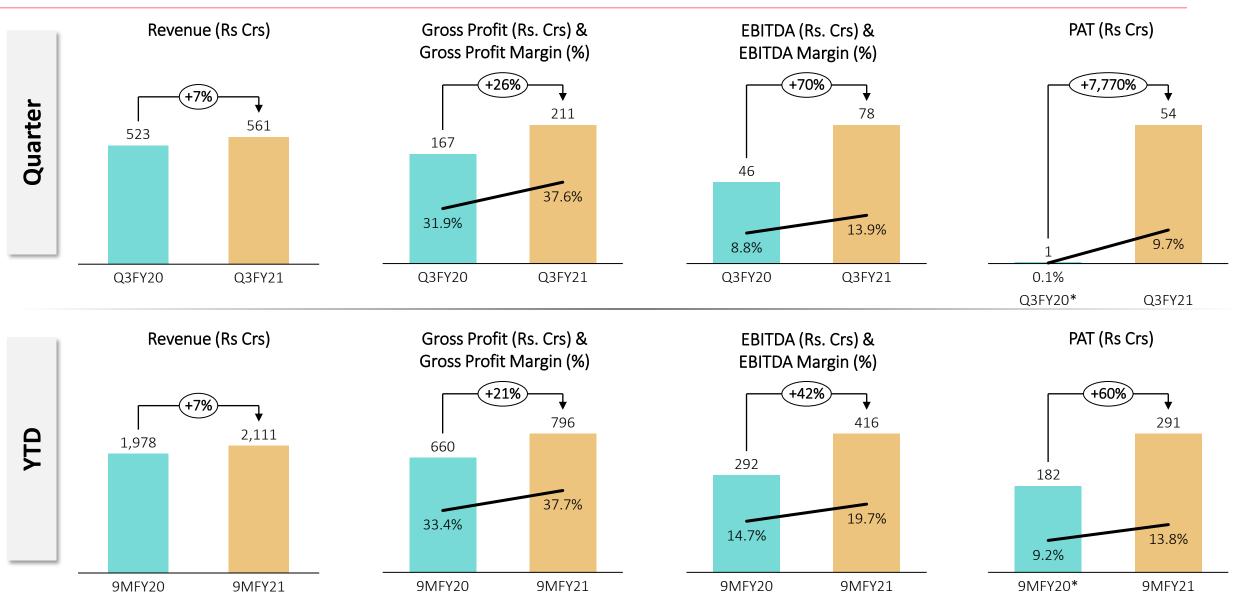
This Presentation has been prepared by the Company based on information and data which the Company considers reliable, but the Company makes no representation or warranty, express or implied, whatsoever, and no reliance shall be placed on, the truth, accuracy, completeness, fairness and reasonableness of the contents of this Presentation. This Presentation may not be all inclusive and may not contain all of the information that you may consider material. Any liability in respect of the contents of, or any omission from, this Presentation is expressly excluded.

Certain matters discussed in this Presentation may contain statements regarding the Company's market opportunity and business prospects that are individually and collectively forward-looking statements. Such forward-looking statements are not guarantees of future performance and are subject to known and unknown risks, uncertainties and assumptions that are difficult to predict. These risks and uncertainties include, but are not limited to, the performance of the Indian economy and of the economies of various international markets, the performance of the industry in India and world-wide, competition, the company's ability to successfully implement its strategy, the Company's future levels of growth and expansion, technological implementation, changes and advancements, changes in revenue, income or cash flows, the Company's market preferences and its exposure to market risks, as well as other risks. The Company's actual results, levels of activity, performance or achievements could differ materially and adversely from results expressed in or implied by this Presentation. The Company assumes no obligation to update any forward-looking information contained in this Presentation. Any forward-looking statements and projections made by third parties included in this Presentation are not adopted by the Company and the Company is not responsible for such third party statements and projections.



Performance Highlights – Quarter & YTD





Given the seasonality in the business, it is best monitored on an annual basis

^{*} Includes Merger expenses of RS. 25.3 crores in Q3 FY20 and Rs. 29.7 crores in 9M FY20

Performance Highlights – YTD



Key Highlights

- ✓ Covid-19 related lockdown
 - Production lost during few initial weeks of the year
 - Subsequently production resumed and ramped up gradually over the period
- ✓ Lower Inventory as on March 2020 (as compared March 2019) impacted sales in Q1 FY21
- ✓ Focus on collection and disciplined sales through monitoring ground level liquidation and consumption patterns continues
- ✓ Better Product Mix enabled optimal utilization of available capacity and improvement in margins
- ✓ Merger synergies, cost optimizations and operational efficiencies to sustain margin improvement
- ✓ Favourable weather conditions indicate robust demand expectations
- ✓ Rabi crop sowing grew by ~2.86% till end of January 2021 on a YoY basis
- ✓ Implementation underway of Advanced fully intergraded SAP system SAP SH4 HANA (v 1909)
 - Several value-added features related to advanced data analytics and business planning (Sales, Operations, Costs and Financial planning) to be deployed
 - Another step towards Company's digital transformation journey

New Products Launched – YTD

- ✓ 3 Insecticides
- ✓ 1 PGR



National Award For Excellence in Digital Marketing
"Best use of Internet for Social & Economic Development"

Consolidated Profit & Loss Account Statement – Quarter & YTD



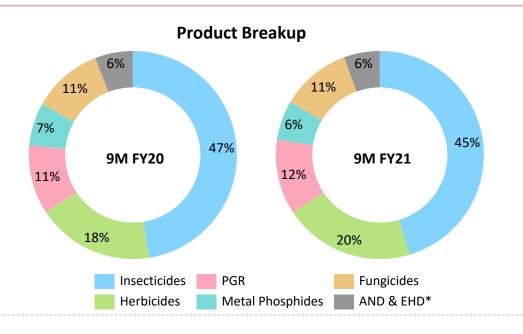
Position laws (Do. Cus)	Quarter			YTD			
Particulars (Rs. Crs)	Q3 FY21	Q3 FY20	YoY	9M FY21	9M FY20	YoY	
Revenue from Operations	560.9	523.1	7%	2,110.6	1,978.0	7%	
COGS	349.9	356.3		1,314.4	1,317.7	 	
Gross Profit	211.1	166.8	26%	796.2	660.3	21%	
Gross Profit %	37.6%	31.9%	573 bps	37.7%	33.4%	434 bps	
Employee Expenses	49.5	44.5		151.9	132.7	 	
Other Operating Expenses	83.5	76.4	 	228.7	235.8	T	
Operating EBITDA	78.0	45.9	70%	415.5	291.8	42%	
EBITDA Margin	13.9%	8.8%	513 bps	19.7%	14.7%	494 bps	
Other Income	5.4	1.1		13.9	5.1	*	
Depreciation	11.1	9.7		33.1	28.0	†	
EBIT	72.4	37.3	94%	396.3	268.8	47%	
EBIT Margin	12.9%	7.1%	578 bps	18.8%	13.6%	519 bps	
Interest	1.5	1.3	 	4.5	4.2	†	
Profit Before Tax & Exceptional	70.9	36.0	97%	391.9	264.6	48%	
Exceptional Item Gain / (Loss)*	0.0	(25.3)	 	0.0	(29.7)	T	
Profit Before Tax	70.9	10.7	-	391.9	234.9	67%	
PBT Margin	12.6%	2.0%	-	18.6%	11.9%	669 bps	
Tax	16.8	10.0		100.6	53.1	 	
Net Profit	54.1	0.7	-	291.3	181.8	60%	
Net Profit Margin	9.7%	0.1%	-	13.8%	9.2%	461 bps	
Other Comprehensive Income	0.4	2.1	T	-1.4	1.6	T	
Total Comprehensive income for the period	54.6	2.8	 	289.9	183.4	T	

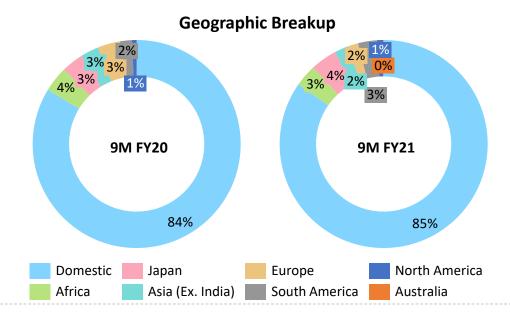
Given the seasonality in the business, it is best monitored on an annual basis

^{*} Merger expenses

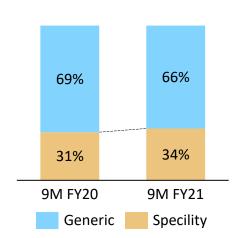
Revenue Breakup – YTD



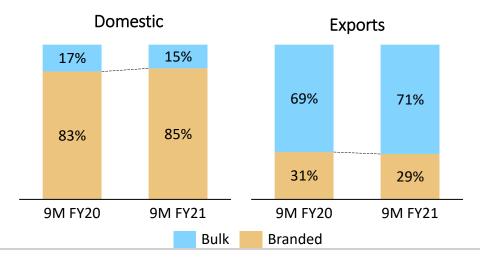




Segment Breakup



Bulk & Branded



^{*} Animal Nutrition Division (AND) and Environmental Health Division (EHD)

Consolidated Working Capital Movement



Particulars (Rs. Crs)	Dec-20*	Mar-20*	Change (Dec-20 to Mar-20)	Dec-19*	Change (Dec-20 to Dec-19)
Inventory (A)	544.0	588.0	-44.0	491.7	52.3
Inventory Days (Inventories/ COGS* No. of days in period) (i)	143	134		127	
Trade Receivables (B)	916.5	849.8	66.7	981.7	-65.2
Trade Receivables Days (Trade Receivables / Revenue*No. of days in period) (ii)	150	128		173	
Trade Payables (C)	596.1	490.9	105.2	638.0	-41.9
Trade Payables Days (Trade Payables/ COGS*No. of days in period) (iii)	157	111		165	
Other Financial Liabilities (D)	379.8	235.4	144.4	78.2	301.6
Other Financial Liabilities Days (Other Current Liabilities / Revenue*No. of days in period) (iv)	62	35		14	
Net Working Capital (A+B-C-D)	484.6	711.4	-226.8	757.1	-272.5
Net Working Capital Days (i + ii – iii – iv)	74	115		121	

Key Highlights

- ✓ Focused efforts towards improving overall working capital and collections continues
- ✓ Collection during 9M FY21 of Rs. 2,376 crores as compared to Rs. 2,167 crores during 9M FY20, increased by ~10% yoy
- ✓ Cash, Cash Equivalents and Liquid investments of ~Rs. 680 crores as on 31st December 2020



Overview of our Parent Company



About Sumitomo

- ✓ Sumitomo started business in Japan in early 16th Century (400 years+)
- Currently several Sumitomo founded companies operate as independent listed companies with widespread shareholding and run by its professional boards
- ✓ Even today, all Sumitomo companies continue to follow basic business philosophy and ethical practices of Sumitomo

About Sumitomo Chemical Company Limited, Japan (SCC)

- ✓ SCC was founded in 1913 and undertakes several chemical related businesses as an independent listed company
- ✓ SCC is a leading Japanese research driven diversified chemical company listed on the Tokyo Stock Exchange with consolidated sales revenue for FY20 of US\$ 20.5 bn
- ✓ Offers diverse range of products globally in 5 business sectors: petrochemicals, energy and functional materials, IT-related chemicals and materials, pharmaceuticals and health and crop sciences sector;
- ✓ SCC holds 12,600+ Patents of which ~34% are in Health & Crop Science

SCC's Health and Crop Science Sector - Undivided Focus for Leadership in India

- ✓ Health & Crop Sciences Sector Revenue US\$ 3.1 bn
- ✓ Leading R&D spenders globally among agro-solution players
- ✓ Strong pipeline of Agro-Solutions and Environmental Health products with very high business potential of ~US\$1.4 -\$1.8 bn
- ✓ SCC recently acquired Nufram's distribution in Latin America thereby gaining leadership position in Latin America Generics Market Segment
- ✓ SCIL is flagship entity of SCC group focusing on high potential Indian market; only TG grade manufacturing site outside Japan and part of SCC's growth strategy
- ✓ SCC is **proud of SCIL's achievement** so far and confident of its growth potential
- ✓ SCC will continue to support SCIL to achieve market leadership position in Indian market

SCC - Growth Strategy in Health & Crop Sciences Sector - R&D



Core Competence: R&D

Intellectual Capital

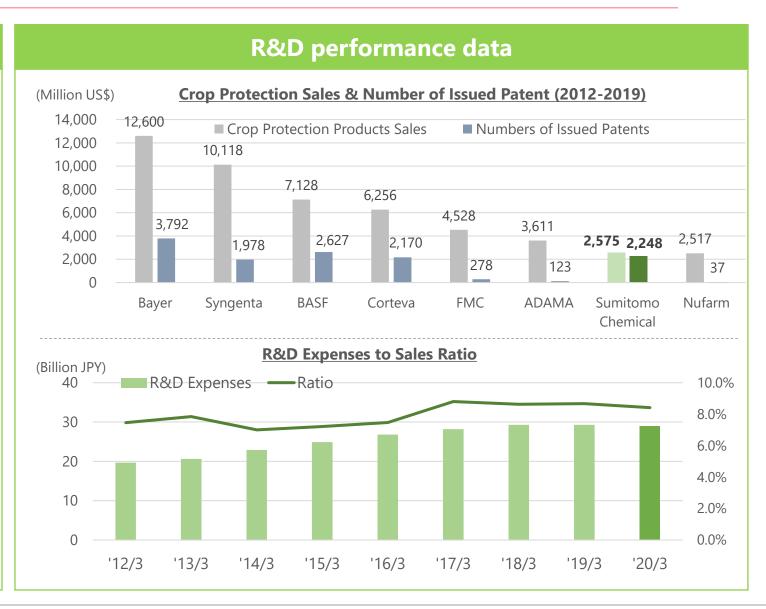
Sumitomo Chemical is conducting R&D based on the knowledge regarding chemical and biorational crop protection products, which is obtained after its many years of R&D activities.

Human Capital

Personnel located around the world are conducting R&D using a global network.

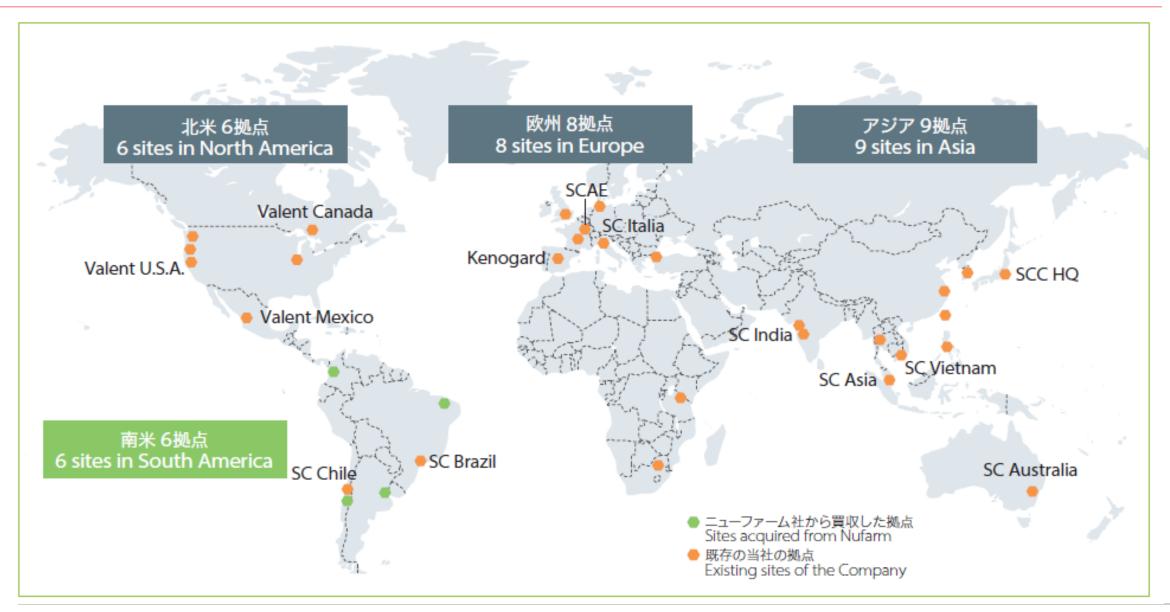


The Chemistry Research Center:
A global discovery and innovation base for the Health & Crop Sciences Sector



SCC - Growth Strategy in Health & Crop Sciences Sector - Distribution





Sumitomo Chemical India Ltd.,

- Company Overview

SCIL - Vision & Mission

Journey to 10x Growth in India

Formidable Player in the Indian Agrochemicals Space

Diversified & De-risked Portfolio Across the Agro-Chem Value Chain Strong Brand and Well-Entrenched Distribution Network

Strategically Located Manufacturing Facilities

Strong Focus on R&D, Process Innovation and Safety, Health and Environment (SHE)

Autonomous Board with Vast Industry Experience

Growth Strategies

SCIL - Vision & Mission






Vision:

- To be a trusted market leader in Indian cropprotection sector
- To develop a vibrant corporate culture
- Endeavor to achieve success and sustainability through innovation & excellence

Core Values:

- Innovation
- Excellence
- Integrity
- Respect & value all stakeholders
- Customer focus
- People focus
- Sustainability





Mission

Marketing and Sales:

- Further penetration into Indian market & take leadership; expand exports
- Strengthen Sales Force, Distribution and Product Portfolio

Manufacturing:

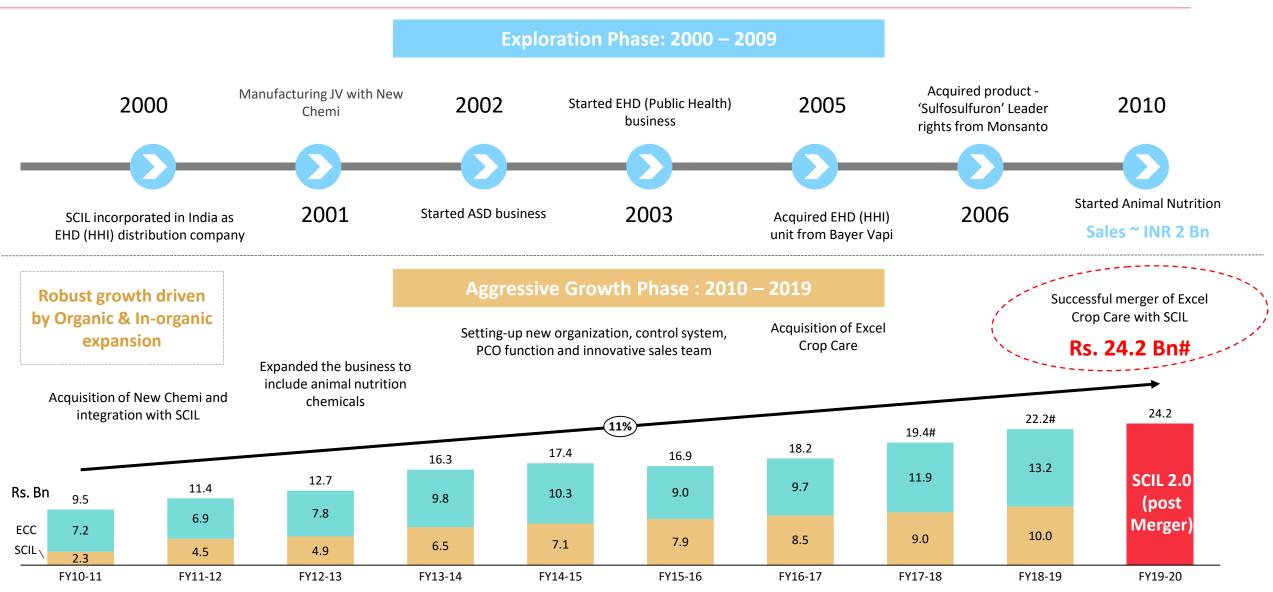
- Supplying the most competitive products with safe and stable operation and meet demand
- Strengthen Procurement Power
- Expand Manufacturing Functions

Management & Support:

- Establishing the most efficient organization to support business growth and alignment with SCC
- Develop administrative efficiency while ensuring internal controls
- Full & Strict Compliances
- Value Creation for all stakeholders

Journey to 10x Growth in India





Formidable Player in the Indian Agrochemicals Space



5
Manufacturing
Facilities

10+
Technical Actives

13,000+
Distributors

190+

Brands

25+/200+

Patents / Registrations

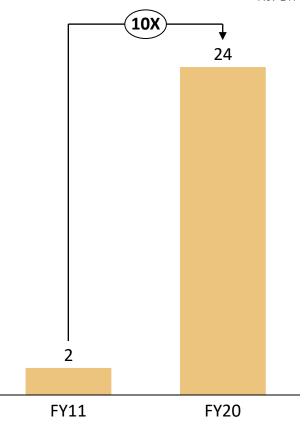
1,500+

Employees

	Product Name	Product Category	Indicative Use
	Glyphosate	Herbicide	Tea Gardens, non-cropped
ts	Profenophos	Insecticide	Cotton, Soya bean
Products	Dantotsu	Insecticides	Vegetables
000	Tebuconazole	Fungicides	Wheat, Soya bean, Chilli
	Progibb	Plant Growth Regulator	Citrus Fruits
Key	Aluminum Phosphide	Fumigant	Warehousing of Food Grains
	Chlorpyriphos	Insecticide	Paddy, Beans, Gram
	DL-Methionine	Animal Nutrition	Poultry

Grown 10X+* over FY11-20

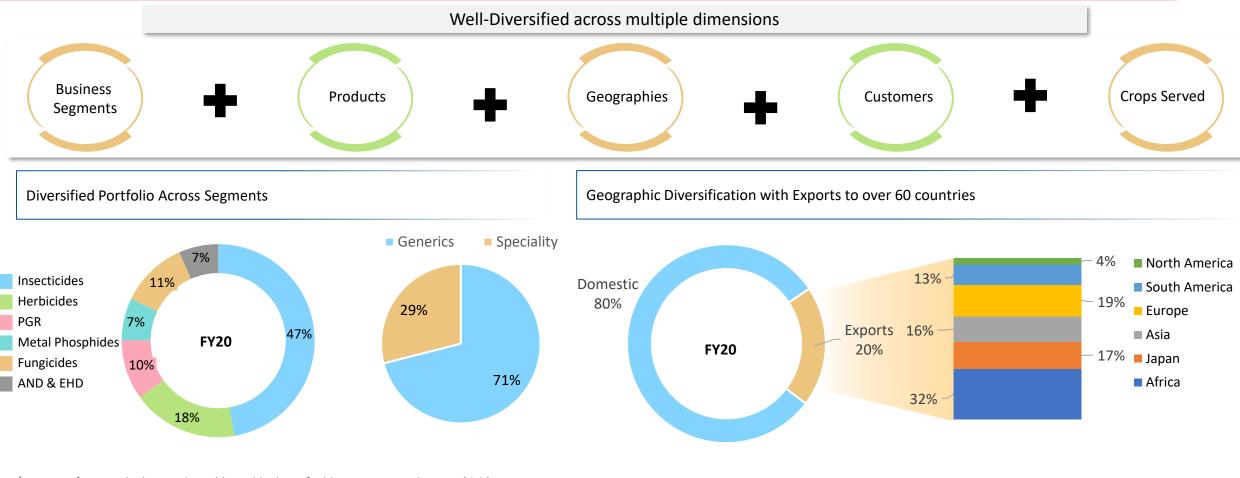




^{*}On an organic basis, grown 5X+

Diversified & De-risked Portfolio Across the Agro-Chem Value Chain





- ✓ Greater focus on high growth, stable and high profitable segments such as Herbicides, PGR, Bio-rational products
- ✓ Increasing contribution from PGR segment and offerings for both Kharif and Rabi crops to reduce seasonality in the business
- ✓ One of the highest proportion of environmentally-friendly products in the Industry

- ✓ Top 10 products contributes less than 50% of Total Revenue
- √ No product / molecule contributes more than 15% of Total Revenue
- ✓ Diversified across key crops Concentrated efforts now on fruits & vegetables, paddy and other high growth segments

Strong Brand and Well-Entrenched Distribution Network



- ✓ Strong brand with market leading position across various product categories
- ✓ **Dual brand portfolio** can offer products at all price points serving multiple customer sub-segments
- ✓ In-depth knowledge of own research products, proven go-to-market strategy and deep farmer connect facilitates launch of Speciality products
- ✓ On-field demonstration of products, training of farmers in using the products, building awareness among stakeholders in relation to the products
- ✓ Pan-India distribution network ensures strong presence with both retailers and farmers and on-time feedback mechanism
- Scale and diversity of product offerings lead to superior bargaining power with distributors and provides one-stop solution for farmers



23 States



13,000+
Distributors



1 million+

Farmer Connect through

1,400+

Field / Market Development Officers



65+ Depots



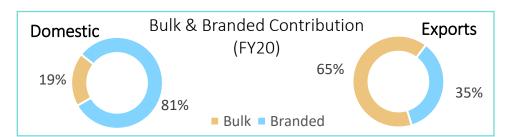
~40,000

Dealers



~600

Sales Team



Expanding Brand Visibility and Connect







- ✓ Wide range of generics and speciality products for Increased crop presence and providing crop
 protection solutions
- ✓ More than 1,400+ Relationship managers connecting to 1 million+ farmers throughout crop cycle
- ✓ Over **100 brands** covering maximum of crops and pest segments
- ✓ 13,000+ distributors, 70,000+ dealers and 68 Depots help in expanding brand visibility and connect
- ✓ More than 500+ Qualified and skilled managers in Sales, Marketing and customer support
- ✓ Company with 20+ mega brands with high brand recall
- ✓ Healthy geographical Brand coverage throughout India including North East and J&K
- ✓ Optimum use of **advertising media** with increased Digital Platforms presence







Digital Marketing Initiatives



Develop "Digital Marketing" as a parallel support to Traditional marketing system leading to improved sales.

✓ Our Digital Assets: 21 websites, currently driving about 8,648 visitors everyday.










- ✓ Successful campaign to introduce the QR codes of http://www.sumitomoproducts.com/ to the retailers and farmers.
- ✓ The campaign drove 44.44% of the website visitors through QR codes.







Informative Video on Fall armyworm in Maize

58,856 views (since Jun 2019) and counting Youtube Link in Cotton and Danitol as Remedy 66,828 views (since May 2019) and counting Youtube Link

Combined Video on Pink Bollworm

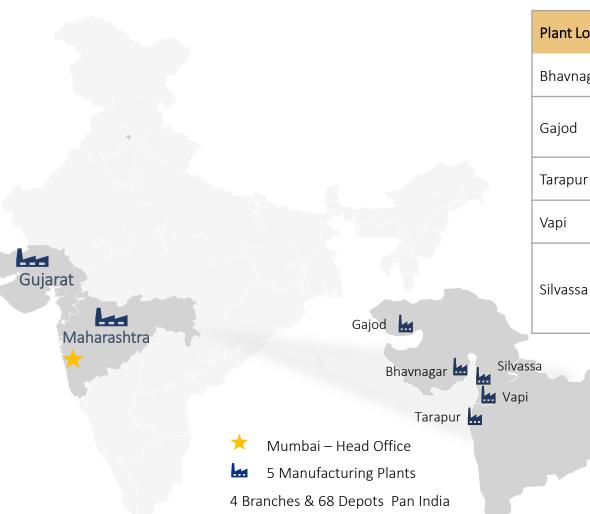
Informative and Testimonial

- ✓ Videos in 9 major regional languages
- ✓ 10 channels on YouTube with informative and testimonial videos

Strategically Located Manufacturing Facilities



Connectivity to Major Cities and Proximity to Main Highways, Ports Reduces Logistic Time and Costs



Plant Location	Area (acres)	Segment Served	Product Manufactured
Bhavnagar	~58	Manufacturing of Technical Grade Pesticides and Formulations	Technical Grade Products: Chlorpyriphos, Profenophos,
Gajod	~120	Production and manufacturing of Metal Phosphides, Sulphur WDG and other WDG formulations	Glyphosate, Tebuconazole Tech, Quinalphos, Imidacloprid, Thiacloprid,
Tarapur	~5	Production and manufacturing of Active Ingredients	Acetamiprid, Byspyribac Sodium, Aluminium
Vapi	~6	Formulation & Packaging	Phosphide, Zinc Phosphide, Sulphur WDG, Fenpropathrin
Silvassa	~3	Formulation of Glyphosate and Other Speciality Products	Formulations for above TG products and several other speciality and generic products

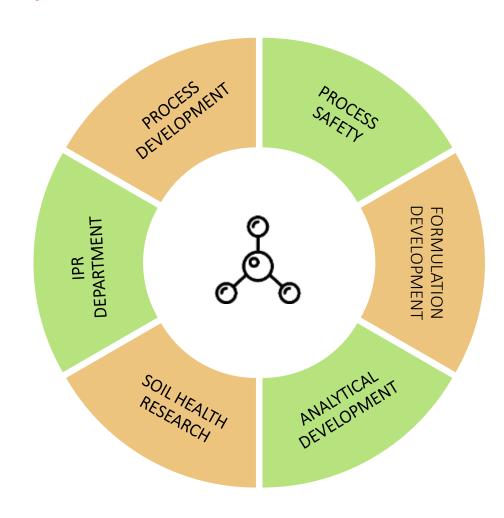
- Overall Optimal capacity utilization generally (Utilization were impacted in Q1 due to Covid-19 related lockdown and restrictions)
- Continues investments to enhance capacity as per the forecasted demand (similar to the trends followed in past)

Strong Focus on R&D and Process Innovation



End-to-End Product Development Capabilities

- ✓ 3 fully equipped, DSIR approved R&D labs located at Mumbai, Bhavnagar and Gajod capable of synthesis, technical product and formulation development
- ✓ R&D Team comprises of **75+** qualified and dedicated engineers & scientists of which 10+ are PhDs with more than 15 years of Experience
- ✓ 25+ patents granted across various geographies; 9 applications filed
- ✓ Product Pipeline
 - 9 new combination products / pre-mixtures currently under development for domestic and exports (5 insecticides, 2 fungicides, 2 PGR)
 - 3 Off-patent products under development for domestic and exports
 - 5 Technical products for manufacturing and exports
 - Multiple Global Speciality Proprietary products to be launched in India
- ✓ R&D facilities to gain capability for creating new processes and new combinations using SCC Japan's chemistries which would help improve production processes and efficiency



Thrust on Safety, Health and Environment (SHE)



Quality Certifications Ensure Consistent product quality and healthy working environment at manufacturing sites



ISO:9001:2015, ISO-14001:2015 and OHSAS18001:2007 for the manufacturing sites at Bhavnagar, Gajod, Tarapur and Silvassa; ISO:9001:2015 at Vapi



A8000 Certification for Social Accountability in Bhavnagar and Gajod



Efforts focused on reducing effluent load and effluent treatment cost, for staying innovative and competitive in the market



The quality of the products is maintained and upgraded to the applicable national and international standards through rigorous pursuit of Six Sigma initiative



Focused on energy conservation and energy cost reduction: 50% of total power requirement through wind and solar power generation plants



Expanding solar power plant capacity in line with towards green energy would also help in reducing dependence on outsourced power as well as in energy cost reduction



3R Principle: Recovery – Recycle – Reuse



Safety audit, training programmes and other safety management processes and programmes are carried out/conducted at regular intervals





Abiding by SCC Japan's EHS Policies



Dr. Vikram Sarabhai award for developing green technology from department of Science and Technology, Government of Gujarat



Certificates of appreciation received ten times from jointly by Gujarat Safety Council and Dish



Government of Gujarat for achieving 10 lakh accident free man-hours



Certificates of merits received from jointly by Gujarat Safety Council and Dish Government of Gujarat for achieving 20 lakh accident free man-hours



Certificates of honour received two times jointly by Gujarat Safety Council and Dish Government of Gujarat for achieving 30 lakh accident free manhours

Focus on purity, quality and timely delivery of products to the customer

Autonomous Board with Vast Industry Experience





Dr. Mukul Govindji AsherChairman and Independent Director

- Professorial Fellow at Lee Kuan Yew School of Public Policy at the National University of Singapore
- Advisor to Govts in Asia on tax policy & pension reforms; and to multi-lateral institutions including IMF, Asian Development Bank, PFRDA of India, Govt of Gujarat, & World Bank
- Member of the panel to review Crawford School of Public Policy at Australian National University



Preeti Gautam Mehta
Independent Non-executive Director

 30 years of experience in corporate laws, foreign investment and collaborations, mergers and acquisitions and private equity investments, banking, franchising and hospitality



Bhupendranath Bhargava Independent Non-executive Director

- Experience of over 50 years in areas including banking, project financing and credit rating
- Held directorship in several leading corporates and was on the advisory board of an independent regulatory body set up by the Government of India to work on reforms in telecommunications sector



Ninad Dwarkanath Gupte Non-executive Director

- Experience of 43 years in management of companies operating in fine chemicals, performance chemicals, industrial chemicals & agrochemicals
- Held senior positions at Excel Industries, BASF India, Herdillia Chemicals and worked as MD of Cheminova India and Agrocel Industries and as Joint MD of Excel Crop Care

Autonomous Board with Vast Industry Experience





Hiroyoshi Mukai Non-executive Director

- Associated with Sumitomo Chemical Group for over 30 years
- Holds a bachelor's degree from the University of Osaka, Japan



Tadashi Katayama Non-executive Director

- MBA from Vanderbilt University, U.S.A. and a Master's degree from Kyoto University in Japan
- Associated with Sumitomo Chemical, Japan since 1992 in the Health and Crop Science business unit in various positions



Masanori Uzawa

- MBA from University of Virginia, USA and a Bachelor's degree from the University of Tokyo in Japan
- Associated with Sumitomo Chemical. Japan and has experience of over 19 years in the areas of strategy, planning and business development for crop protection & other chemical businesses.



Chetan Shantilal Shah Managing Director

- Commerce graduate from the University of Mumbai and holds a master's degree in Business Administration from North Rope University in the USA
- Over 43 years of industry experience in various leadership and senior management roles



Sushil Champaklal Marfatia

Executive Director

- Chartered Accountant with over 42 years of industry experience
- Worked with New Chemi Industries Limited for 33 years which was later merged with the Company

Board is supported by a strong and experienced management team associated with Company since long

Growth Strategies





Continued Investment in R&D and Pipeline

- Aim to invest in seamless integration of R&D between SCIL and SCC units which would help improve our production processes, enhancing yields and efficiency
- Introduce new products as per market demand



Capacity Expansion

- Driving operational efficiencies maintaining highest safety standards and Responsible Care compliances
- Invest ~15% of consolidated EBITDA every year for upgradation of manufacturing facilities and capacity expansion to cater to strong domestic/global demand



Further Brand Development

- Investments for marketing of new and existing products and brands
- On-field demonstrations, training of farmers for building ground-level demand generation supported by digital marketing
- Focus on high margin brands
- 11 products registration in process to further improve capacity utilization including product level expansion



Product Pipeline

- 9 new combination products / pre-mixtures currently under development for domestic and exports (5 insecticides, 2 fungicides, 2 PGR)
- 3 Off-patent products under development for domestic and exports
- 5 Technical products for manufacturing and exports
- Multiple Global Speciality Proprietary products to be launched in India



Expand Export Business

- Enhance exports in regions like Africa and Europe
- Leverage SCC's Global supply chain and marketing network to drive exports

Achieving Market Leadership in India

- Balanced portfolio of generic and speciality products
- Consolidate position as best agro-chemical marketer in India
- Strive for manufacturing excellence
- Set-up a strong management & team
- Lay the foundation for next generation leadership

Leverage expertise in successful product launches and capacity expansions to fuel future growth



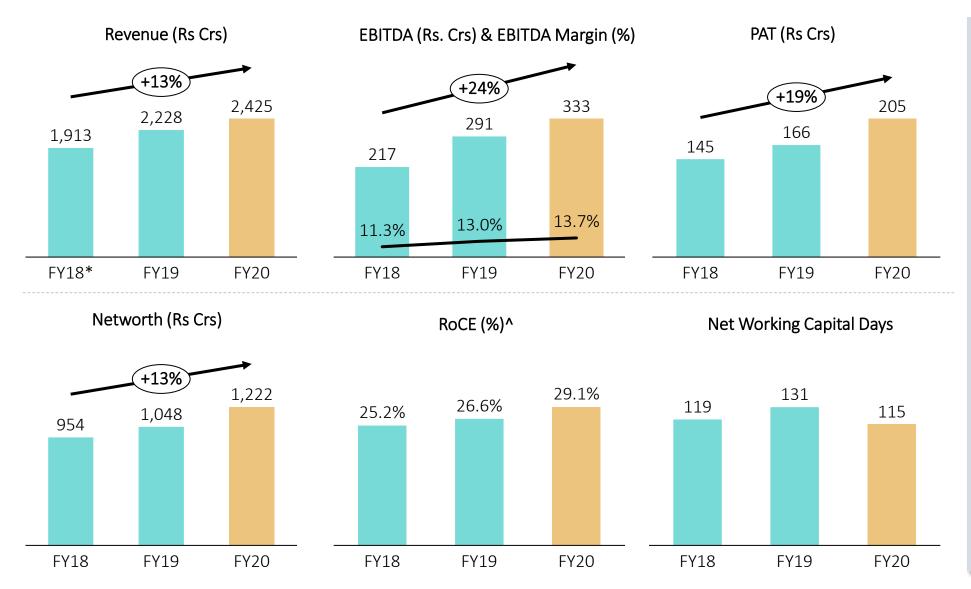
Financial Performance & Key Takeaways

Historical Performance Highlights

Key Takeaways

Historical Performance Highlights





- Good monsoon and availability of water boosted farmer sentiment and resulted in good growth in rabi season 2019 as well as upcoming Kharif season in 2020 in the Indian domestic market
- ✓ Combined entity ~2x in size
- ✓ Net debt free balance sheet
- ✓ Strong margin profile maintained
- ✓ PAT number is after adjusting one time merger costs
- Additional upside to be realized on account of synergies

^{1.} Given the seasonality in the business, it is best monitored on an annual basis since a significate portion of revenue & PAT is recorded in the first half of the year

^{2.} Appointed date for merger of ECC and SCIL is 1st Apr'18

^{*}Revenue is Net of Excise Duty.

[^] ROCE – {EBIT/ (Net Worth + Borrowings – Cash and Cash Equivalent)}

Consolidated Profit & Loss Account Statement



Particulars (Rs. Crs)	H1 FY21	FY20	FY19	FY18
Net Revenue from Operations	1,549.7	2,424.8	2,228.4	1,912.9*
COGS	964.6	1,607.6	1,458.9	1,238.7
Gross Profit	585.1	817.2	769.6	674.2
Gross Profit %	37.8%	33.7%	34.5%	35.2%
Employee Expenses	102.4	179.3	158.4	147.5
Other Operating Expenses	145.2	304.7	320.5	309.6
Operating EBITDA	337.5	333.2	290.7	217.1
EBITDA Margin	21.8%	13.7%	13.0%	11.3%
Other Income	8.5	10.7	7.6	23.7
Depreciation	22.0	41.0	27.8	30.5
EBIT	323.9	302.9	270.5	223.8
EBIT Margin	20.9%	12.5%	12.1%	11.7%
Interest	3.0	5.5	3.7	2.8
Profit Before Tax & Exceptional	321.0	297.4	266.8	221.0
Exceptional Item Gain / (Loss)**	0.0	-30.9	-7.0	0.0
Profit Before Tax	321.0	266.5	259.8	221.0
PBT Margin	20.7%	11.0%	11.7%	11.6%
Tax	83.8	61.8	94.0	75.8
Net Profit	237.2	204.7	165.8	145.1
Net Profit Margin	15.3%	8.4%	7.4%	7.6%
Other Comprehensive Income	-1.8	-5.1	0.1	5.1
Total Comprehensive income for the period	235.3	199.6	165.9	150.2
EPS	4.7	4.1	3.3	2.9

^{1.} Given the seasonality in the business, it is best monitored on an annual basis

^{2.} Appointed date for merger of ECC and SCIL is 1st Apr'18

^{*} Revenue net of Excise Duty; ** Merger expenses

Consolidated Balance Sheet



Assets (Rs. Crs)	Sep-20	Mar-20	Mar-19	Mar-18
Non-Current Assets (A)	361.3	360.6	318.3	312.7
Property, Plant and Equipment	278.8	282.9	277.2	264.8
Capital work-in-progress	4.9	6.5	3.2	4.5
Right to use an Asset	36.4	34.9	-	-
Other Intangible Assets	1.1	1.7	2.1	1.9
Intangible Assets under Development	3.8	3.8	4.9	4.3
Non-Current Financial Assets				
(i) Investments	0.1	0.1	0.1	0.1
(ii) Loans	6.4	5.3	7.6	7.3
Non-Current tax Assets (net)	18.6	20.2	18.8	24.8
Deferred tax Asset (net)	5.6	1.1	-	-
Other non-current Assets	5.7	4.2	4.4	5.1
Current Assets (B)	2,288.3	1,745.6	1,541.7	1,345.7
Inventories	496.3	588.0	680.6	609.3
Current Financial Assets				
(i) Investments	202.2	86.0	-	-
(ii) Trade receivables	972.4	849.8	671.0	551.8
(iii) Cash and cash equivalents	317.3	92.6	50.5	73.5
(iv) Bank balances other than (iii) above	160.9	0.9	0.9	0.8
(v) Loans	7.6	7.9	5.1	3.7
(vi) Other financial assets	15.4	21.8	15.8	10.4
Other Current Assets	116.2	98.6	117.8	96.3
Total Assets (A+B)	2,649.6	2,106.2	1,860.0	1,658.4

Equity & Liabilities (Rs. Crs)	Sep-20	Mar-20	Mar-19	Mar-18
EQUITY (A)	1,429.6	1,221.8	1,048.4	954.0
Equity Share Capital	499.1	499.1	274.6	274.6
Other Equity	930.5	722.6	773.8	679.4
Non-Current liabilities (B)	53.7	44.5	30.2	32.5
Non-current Financial liabilities				
Lease Liabilities	22.7	19.4	-	-
Provisions	31.1	25.1	15.6	12.7
Deferred tax liabilities (net)	-	-	14.6	18.1
Non-current Tax Liabilities	-	-	-	1.7
Current liabilities (C)	1,166.3	839.9	781.3	671.9
Current Financial liabilities				
(i) Borrowings	-	-	19.7	10.1
(ii) Trade Payables	615.8	490.9	480.8	527.3
(iii) Lease Liabilities	15.0	16.2	-	-
(iii) Other financial liabilities	362.5	235.4	179.2	55.6
Other current liabilities	108.0	80.2	87.2	70.1
Provisions	13.9	9.7	2.5	2.3
Current tax liabilities	51.1	7.4	12.0	6.6
Total Equity & Liabilities (A+B+C)	2,649.6	2,106.2	1,860.0	1,658.4

NIL borrowings

Cash, Cash Equivalents & Liquid Investments of ~Rs. 680 Crs as on 31st December 2020

^{1.} Given the seasonality in the business, it is best monitored on an annual basis

^{2.} Appointed date for merger of ECC and SCIL is 1st Apr'18

Consolidated Working Capital Movement



Particulars (Rs. Crs)	Mar-20	Mar-19	Change
Inventory (A)	588.0	680.6	-92.6
Inventory Days (Inventories/ COGS*365) (i)	133	170	
Trade Receivables (B)	849.8	671.0	178.8
Trade Receivables Days (Trade Receivables / Revenue*365) (ii)	128	110	
Trade Payables (C)	490.9	480.8	10.2
Trade Payables Days (Trade Payables/ COGS*365) (iii)	111	120	
Other Financial Liabilities (D)	235.4	179.2	56.3
Other Financial Liabilities Days (Other Current Liabilities / Revenue*365) (iv)	35	29	
Net Working Capital (A+B-C-D)	711.4	691.6	19.7
Net Working Capital Days (i + ii – iii – iv)	115	131	

^{1.} Given the seasonality in the business, it is best monitored on an annual basis

^{2.} Appointed date for merger of ECC and SCIL is 1st Apr'18

Consolidated Cash Flow Statement



Cash Flow Statement (Rs. Crs)	Half year ended 30-Sep-20	Mar-20	Mar-19	Mar-18
Net Profit Before Tax	321.0	266.5	259.8	221.0
Adjustments for: Non-Cash Items / Other Investment or Financial Items	30.2	45.7	18.6	9.6
Operating profit before working capital changes	351.2	312.2	278.5	230.6
Changes in working capital	231.6	-9.4	-112.7	-100.0
Cash generated from Operations	582.8	302.8	165.8	130.6
Direct taxes paid (net of refund)	-42.2	81.4	88.1	83.1
Net Cash from Operating Activities	540.6	221.4	77.7	47.4
Net Cash from Investing Activities	-279.9	-117.9	-35.3	-39.6
Net Cash from Financing Activities	-36.0	-61.4	-65.4	7.2
Net Increase /(Decrease) in Cash and Cash equivalents	224.7	42.2	-23.1	15.0
Add: Cash & Cash equivalents at the beginning of the period	92.6	50.5	73.5	58.6
Cash & Cash equivalents at the end of the period	317.3	92.6	50.5	73.6

^{1.} Given the seasonality in the business, it is best monitored on an annual basis since a significant portion of revenue & PAT is recorded in the first half of the year

^{2.} Appointed date for merger of ECC and SCIL is 1st Apr'18

Key Takeaways



Formidable Player in the Indian Agro-chem Space

- Strong / leadership position across products and processes
- Ability to develop new combination products (9 under registrations and additional under development)

Experienced Management Team and Board of Directors

- Strong management and autonomous Board with vast experience and domain expertise
- Localized experience enables better understanding of market needs to drive growth

Well-diversified Product Portfolio Across Agro-Chem Value Chain

- Multi-product, multi-geography, multi-customer de-risking
- Access to an impressive range of own actives along with significant exposure towards speciality products resulting in product offerings at all price points serving multiple customers sub-segment

Strong Brand and Well-Entrenched Distribution Network

- 23 states, 65+ depots, 13,000+ distributors, 40,000+ dealer network
- High credibility and brand recall amongst famers and the trade on account of transparent and ethical business dealings

To Benefit from Strong Parentage of SCC Japan

- Benefits from international standing of SCC Japan; most well revered brand renowned for its quality
- Access to SCC's global supply chain and global R&D activities (one of the largest spenders) resulting in development of actives and broad range of formulation research

State-of-the-art Manufacturing and R&D Facilities

- Operates five manufacturing facilities with state-of-the-art plants at strategic location which helps reduce logistic time and costs
- Capacity not a constraint allowing for significant growth on existing investments
- Holds 27 patents and further 9 applications filed

Strong Track Record of Driving Growth

- Grown 10X over FY11-19 driven by organic and inorganic expansion; 11% CAGR for merged entity (including Excel Crop Care) over the same period
- Debt free balance sheet with strong return ratios



Awards & Accolades





Jamnalal Bajaj Award for "Fair Business and Practices"



First ever president's gold shield for import substitution



First award for export of organic and inorganic chemicals



ICMA award for innovation and purposeful programs for social progress



First Sir P.C. Ray award for development of products and process with indigenous technology



Punjab Haryana Delhi Chamber of Commerce and Industries award for ethical business



Winner active ingredient trophy and certificate from M/s. Bayer



Trishul award for the excellent performance for exports in international markets



Shramveer award for improvement of product efficiency received from national level Delhi



Vishwakarma Rashtriya Puraskar received for process development



National Safety Award by Labour Ministry, Government of India for safety performance



Shramveer Award to employees from Labour Ministry, state level received six times



Shram Bhushan Award to employees received five times



Shram Ratna to employees, received seven times



Shram Shri award to employees received three times

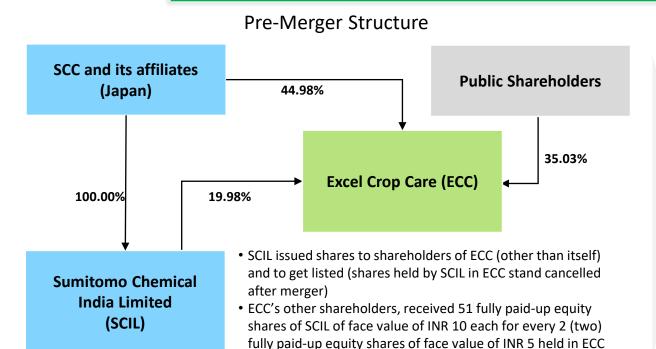


Gujarat State Safety Certificate for safety commitment

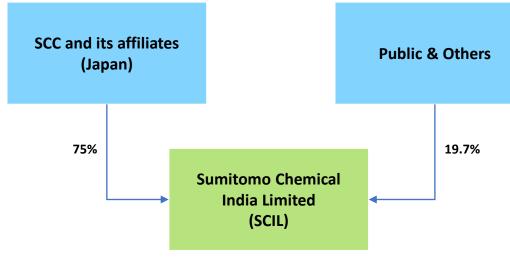
Merger of Excel Crop Care to Unlock Value



Successfully and smoothly completed the merger



Post-Merger Structure



• Equity shares of SCIL listed on the Stock Exchanges from 27th Jan'20

"Long term Commitment from SCC, Japan"

01

De-risked Portfolio

Presence in both technical & formulation manufacturing and across complete range of products

02

Highly Complementary Offerings

Spread across generics & speciality and to leverage dual brands for offerings across the price spectrum

03

Distribution Scale

Well-entrenched pan-India network and synergies in product marketing

04

Operational Synergies

Continuous improvement in manufacturing efficiencies, location realignment and process efficiencies to lead to margin expansion

05

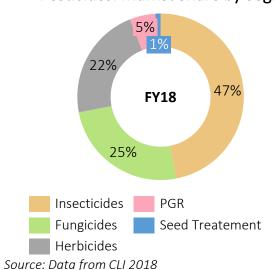
Undivided Parent Focus

Backing of a well-established parent company with single focused entity of scale to drive India expansion

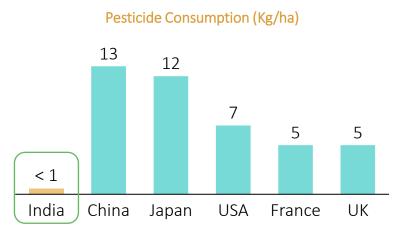
Well Placed to Benefit from Sector Tailwinds



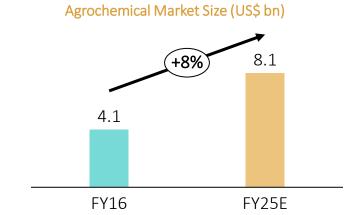
Pesticides: Market Share by Segment



Highly Underpenetrated Market



Significant growth opportunity for Indian Players



Yield improvement is critical for increasing food production to feed growing population and hence crop protection products are critical to reduce crop losses

Advantage India

- ✓ Technically Trained Manpower
- ✓ Supportive Government Policies
- ✓ Strong Safety, Health & Environment
- ✓ Legal & Regulatory Compliance
- ✓ Strong R&D
- ✓ Customer Relations Management
- ✓ Operating Efficiencies

- ✓ Rising Population
- ✓ Increasing Food Demand
- ✓ Increasing demand of Horticulture & Floriculture

Policy Initiatives

- ✓ Increasing MSP's
- ✓ Water management and rain-water harvesting
- ✓ Enhancing exports of rice and wheat
- ✓ M-Kisan
- ✓ National e-Governance Plan
- ✓ Pradhan Mantri Fasal Bima Yojana
- ✓ Amending the Insecticides Act, 1968, to be replaced by Pesticides Management Act
- ✓ Government's plan to double farmer's Income

)(

China's Competitiveness Eroding

- ✓ Increased Capital Costs
- ✓ Currency Appreciation
- ✓ Stricter Environment Regulations
- ✓ Reduction in government subsidies
- ✓ Global players diversifying supplier risk

