Coastal Corporation

(CIN: L63040AP1981PLC003047)

GOVT. OF INDIA RECOGNISED THREE STAR EXPORT HOUSE

Regd. Off.: 15-1-37/3, Nowroji Road, Maharanipeta, Visakhapatnam - 530 002, INDIA

: 0891-2567118, website :www.coastalcorp.co.in, Phone

: cclinvestors@gmail.com, info@coastalcorp.co.in, info_sez@coastalcorp.co.in Email

Unit 1: Survey No. 173/2 Marikavalasa Village, Madhurwada, Visakhapatanam,

Unit 2: Survey No. 87, P.Dharmavaram Village, S Rayavaram Mandalam, Yelamanchili,

Unit 3: Plot No: D7&8, Survey No. 208, 209 Ponnada Village, Kakinada SEZ East Godavari.

August 16, 2023

То

The Manager

BSE Limited (BSE)

P.J. Towers, Dalal Street,

Mumbai-400 001,

Maharashtra, India,

BSE Code: 501831

То

The Manager

National Stock Exchange of India Limited (NSE)

Exchange Plaza, Bandra Kurla Complex,

Bandra East, Mumbai - 400051

NSE Code: COASTCORP

Dear Sir/Madam,

Sub: Submission under Regulation 30 SEBI (LODR) Regulations, 2015 – Investor Presentation.

Please find enclosed herewith the Investor Presentation for the information of the Stakeholders.

This will be available on the Company's Website www.coastalcorp.co.in

This is for your information and record..

Thanking you,

Yours faithfully,

For COASTAL CORPORATION LIMITED

Thottoli

Valsarai

Digitally signed by Date: 2023.08.16 18:54:04 +05'30'

Thottoli Valsaraj

Vice Chairman and Managing Director

DIN:00057558

Encl: As above





Safe Harbour



This Presentation has been prepared by the Company based on information and data which the Company considers reliable, but the Company makes no representation or warranty, whatsoever, and no reliance shall be placed on, the truth, accuracy, completeness, fairness and reasonableness of the contents of the Presentation. This Presentation may not be all inclusive and may not contain all the information that you may consider material. Any liability in respect of the contents of, or any omission from, this Presentation is expressly excluded.

Certain matters discussed in this Presentation may contain statements regarding the Company's market opportunity and business prospects that are individually and collectively forward-looking statements. Such forward-looking statements are not guarantees of future performance and are subject to known and unknown risks, uncertainties and assumptions that are difficult to predict. These risks and uncertainties include, but are not limited to, the performance of the Indian economy and of the economies of various international markets, the performance of the industry in India and world-wide, competition, the company's ability to successfully implement its strategy, the Company's future levels of growth and expansion, technological implementation, changes and advancements, changes in revenue, income or cash flows, the Company's market preferences and its exposure to market risks, as well as other risks. The Company's actual results, levels of activity, performance or achievements could differ materially and adversely from results expressed in or implied by this Presentation. The Company assumes no obligation to update any forward-looking information contained in this Presentation.

Table of Contents





Q1 FY24 Highlights

02 Company Overview

03 Business Overview

04 Industry Overview

05 Financial Highlights

06 Way Forward

Recent Developments



Entered New Markets Japan & Korea:

 Coastal has entered an agreement with Mitsubishi Corporation's Toyo Reizo Co. Ltd., Japan and SPC GFS Co Ltd, Korea for exports of shrimps product to Japanies & Korean Markets

About Mitsubishi Corporation's Toyo Reizo Co Ltd., Japan

Toyo Reizo Co. Ltd. is focused on processed marine products and delivers safe and reliable products from the world's oceans to Japan's dining tables.

Mitsubishi Corporation is a global integrated business enterprise that develops and operates businesses together with its offices and subsidiaries worldwide, as well as with its global network of around 1,700 group companies.

About SPC GFS Co Ltd., Korea

SPC Global Food Service Co., Ltd. is based in South Korea, with the head office in Seongnam. The company operates in the Grocery and related Product Merchant Wholesalers industry.

GFS is a global professional food corporation launched by Samlip General Foods, which has provided good products and services to customers for over 70 years. With the experience and knowledge of restaurants and food distribution loved by the country (Korea), GFS has extended itself to the global markets and is preparing for a high level of competition.

Right Issue:

Right issue of 19,29,800 shares at a price of Rs 225 (share premium of Rs 215) has been succefully completed



Q1 FY24 Highlights



Q1 FY24 Operational Highlights



Revenue

Rs 100.6 cr

EBIDTA

Rs 9.8 cr

PAT

Rs 3.3 cr



The turnover was moderate during the quarter. Consolidated Revenue was Rs 100.6 cr against Rs 73 cr in Q4FY23



The Company has achieved consolidated EBITDA of Rs 9.8 cr (EBITDA Margin 9.75 %) and PAT of Rs 3.3 cr (PAT Margins 3.2%)

Consolidated Quarterly Financial Highlights



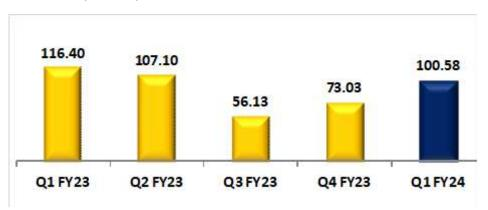
Rs. Cr.	Q1 FY24	Q4 FY23	Q1 FY23
Total Income from Operations	100.58	73.03	116.44
Raw Material Expenses	62.96	54.67	73.29
Employee Cost	3.94	5.22	4.20
Other Expenses	23.87	18.57	29.96
Total Expenditure	90.77	78.47	107.46
EBITDA	9.81	-5.44	8.98
EBITDA Margin %	9.75%	-7.44 %	7.71%
Other Income	1.07	0.65	5.55
Depreciation	2.98	3.05	1.07
Interest	3.06	3.55	1.73
Profit Before Tax	4.84	-11.39	11.73
Tax	1.55	-2.16	2.94
Profit After Tax	3.28	-9.22	8.79
PAT Margin %	3.26%	-12.62%	7.55%
EPS in Rs (Basic)	2.53	-7.64	7.59
EPS in Rs. (Diluted)	2.43	-6.83	7.59



Consolidated Quarterly Financial Highlights



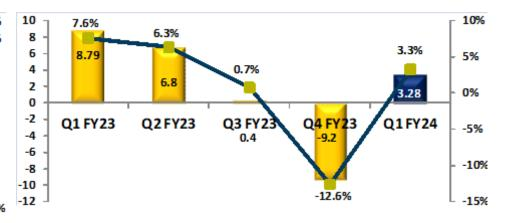
Revenue (Rs. Cr.)



EBITDA (Rs. Cr.) / Margin (%)

12% 20 10.02% 9.90% 9.75% 10% 7.71% 15 8% 6% 10 4% 8.98 2% 10.73 5 0% 5.56 -5.44 -**2**% 0 Q1FY24 Q1 FY23 **Q2FY23** Q3 FY23 -5 -7.44% -10 -10%

PAT (Rs. Cr.) / Margin (%)





Company Overview



About Us



Among top ten player in Shrimp processing and distribution industry worldwide

Engaged in processing and exporting of extensive range of Shrimp products across the high consuming markets of USA, Europe, Canada, UAE, Saudi Arabia, Hong Kong, Korea, Japan & Russia

Our Vision

We have a mission to deliver superior quality, highly nutritional seafood at the most competitive prices to global consumers. We are a customer driven, quality conscious, socially responsible and environment friendly global enterprise, completely committed to deliver value added seafood, without compromising on the taste, hygiene and purity.









Milestones



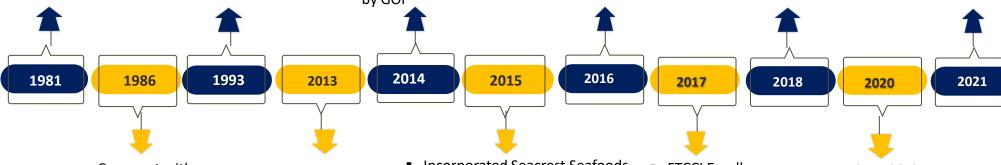
Incorporated as a Private Limited Company
 Mod Procedure
 Capa

 Established Ultra Modern Shrimp Processing Unit with capacity of 27 MT & Export Business Incorporated Continental Fisheries India Pvt Ltd. as wholly owned subsidiary of Costal Corporation Ltd.

 National Award for Outstanding Entrepreneurship in MSME by GOI Export Excellence
 Award in Top Multi
 Product Exporter
 in Andhra Pradesh
 from Federation of
 Indian Export
 Organizations

 Export Excellence award Gold for Top performing Exporter in AP by FIEO Incorporated
 Coastal Biotech Pvt.

 Ltd. for Ethanol
 Manufacturing



Came out with a Public Issue

 Established another Unit with enhancing capacity to 39 MT

- Incorporated Seacrest Seafoods Inc in USA as wholly owned subsidiary of Coastal Corporation Ltd.
- Excellence in Export
 Performance (Small Scale
 Industry) awarded by FTAPCCI
- National Award for Outstanding Entrepreneurship in MSME by GOI
- National Award for Outstanding Export performance by GOI

FTCCI Excellence
Award in
recognition of
Excellence in
Export
Performance

- Started establishing another ultra modern Shrimp Processing facility with capacity of 32 MT at Kakinada SEZ
- Kakinada plant commenced operations
- Established 3.6 MW Captive Solar power plant

2022

Board of Directors





Mr. Valsaraj Thottoli Founder, Vice Chairman & Managing Director

- Holds a Bachelors Degree of Technology (in Chemical Engineering) with an experience of four decades
- Presently, Vice Chairman and Managing Director of the Company
- Devoting his entire time, efforts and energy to develop this Company in all aspects including strategic business planning and analysis of future competition and threats at global level



Mr. E. Sankar Rao Chairman & Independent Director

- He is an alumni of IIT Bombay (PhD), IIT Kharagpur (M. Tech), Pondicherry Central University (PGDBA) and Andhra University (B.E. Electrical Engineering)
- Three decades of experience and core experience in banking & infrastructure finance
- Association with IDBI Bank, IDFC and subsequently with IIFCL have been well recognised by these financial mammoths of the Indian Economy
- Extensive experience in Project & Corporate Finance, Fund Management, Investment Banking,
 Infrastructure Development and Long-Term Resource Raising (Domestic & Foreign Capital)



Mr. G.V.V.
Sathyanarayana
Director - Finance
& CFO

- He has experience of three decades in leading financial strategies to facilitate a company's ambitious growth plans
- He is responsible for the entire finance function of the Company with a proven ability to constantly challenge and improve existing processes and systems



Mrs. Jeeja Valsaraj Director

- Holds post Graduate Diploma in Management and Fashion Technology
- Well experienced in the varied areas of Administration and Social responsibility
- Chairperson of Corporate Social Responsibility Committee of the Company and takes care of the CSR activities carried out by the Company



Board of Directors





Mr. M.V. Suryanarayana Independent Director

- Distinguished career spanning 40 years in Life Insurance Corporation of India in accounts, marketing, administration, banking and finance
- Fellow member of the Institute of Chartered Accountants of India
- Served as CEO of LIC Mutual Fund and was on Board of UTI and member of ICICI Venture
 Capital and currently a member in various committees of the Company



Mr. P. R. Kalyanaraman Independent Director

- Impeccable career record spanning over 48 years in financial services and is a well-rounded commercial banker
- Held successful assignments across public and private sector banks, across geographies and functions both in business and in operational areas—across retail and corporate businesses
 both in field and at macro levels



Prof. Kamireddi Venkateswara Rao Independent Director

- Well-known among Chemical Engineering Institutions & Petroleum, Refining, Petrochemical and other Chemical Industries
- Now Programme Director, Petroleum Courses, JNTUK, Kakinada
- Expert in feasibility studies for Chemical Process Plants, Safety Energy Audits as well as Hazardous and Risk Assessment Studies. Recognizing his research work in biodiesel



Business Overview

Product Portfolio



Headless Shell On (HL)



Peeled Deveined Tail On (PDTO)



Peeled Deveined Tail Off (PD)



Pulled Vein Tail On (PVTO)



Peeled Un-Deveined (PUD)



Butterfly



Shrimp Skewers



Cooked Head On



Cooked HL Shrimp



Cooked HL Easy-Peel Shrimp



Cooked PDTO Shrimp

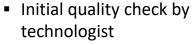


Cooked PD Shrimp



Process Flow

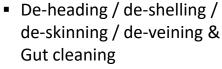




Microbial & Chemical testing

Washed with disinfectants, weighed and iced





Graded & Chilled



Freezed

 Dipped in water containing disinfectants







Processing



- Thoroughly checked piece by piece
- Graded, washed & packed
- Quality checks by onfloor technologist

Packaging & Storage



- Wrapped in polycover
- Packed in boxes

Distribution



Exports to various countries

Cutting edge technology being used right from the sourcing to processing, packaging and delivering superior quality unadulterated Shrimps to the international market

Manufacturing Facilities





Unit I:

- Plate Freezer 17.5 MTPD
- Individually Quick Frozen 10 MTPD
- Blast Frozen 10 MTPD
- Cooker 10 MTPD



Unit II:

- Plate Freezer 14 MTPD
- Individually Quick Frozen 25 MTPD
- Cooker 10 MTPD

- Processing units are located in the prime aquaculture zone near coastal area of Andhra Pradesh
- Strategic location facilitates easy procurement of raw materials and process them immediately after harvest,
 thereby reduce the products process lifecycle

Manufacturing Facilities







Unit III:

- Plate Freezer 14 MTPD
- Individually Quick
 Frozen 32 MTPD
- Cooker 12 MTPD
- Breading Line
- Nobashi Facility.





New plant will augment Company's value-added supply



Captive Solar Power plant- 3.6MW







3.6 MW SOLAR PLANT

Global Reach







Clientele





















Certificates & Achievements



















Industry Overview

Global Sea Food Industry



Surging consumption of Sea Food in Developed and Developing Economies:

- Economic prosperity driving consumption pattern across geographies
- Consumer shift towards sea food as source of protein and increased demand for exotic varieties
- Expanding population, rising health consciousness with preference for micro nutrient rich foods amongst consumers and increasing disposable income
- Between 1961 and 2016, global sea food consumption grew by 3.2% outpacing population growth of 1.6% and exceeded that of meat, which grew by 2.8%
 - Per Capita consumption of sea food has increased from 9 kg in 1961 to 20.5 kg in 2017 and is expected to increase to 21.6 kg by 2026
 - Rising demand for sea food and relatively static growth in capture sea food - demand and significance for aquaculture is on an uptrend



 Sustainable sea food and organic aquaculture practices are gaining prominence

- Governments across world are implementing regulations placing limits on captures in order to curb overfishing and protect the biodiversity
- With sea food consumption growth outpacing production, emphasis on aquaculture is increasing

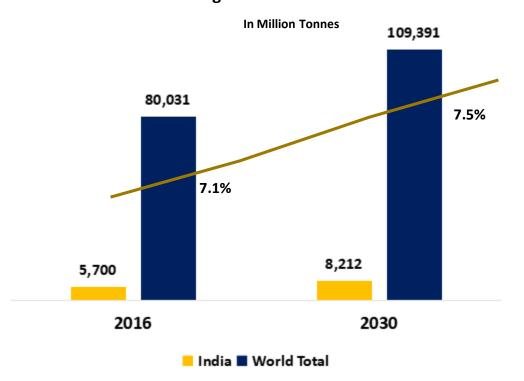
Focus is on increasing the area devoted to aquaculture and improve productivity per unit in existing aquaculture areas

World Outlook Aquaculture Production



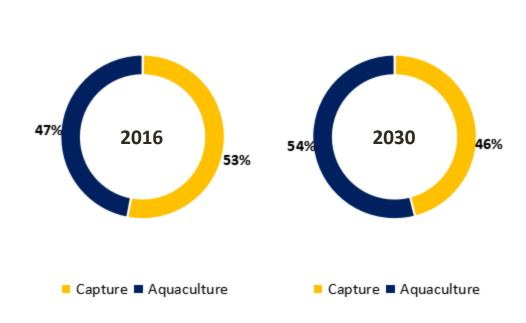
Aquaculture Production

India - Share in global sea food to Increase



Increased contribution of Aquaculture

Global capture and Aquaculture Production





India – Conducive Aquaculture Policy



Policy Initiative by Government to fillip Aquaculture:

- Ministry of Food Processing, Govt. Of India, is encouraging the entrepreneurs for establishing processing factories under "Scheme for Integrated Cold Chain and Value Addition Infrastructure by extending Rs. 10 Crores Grant-inaid
 - The Govt. Of India is providing Interest Equalization @ 3% in respect of exports by the Micro, Small & Medium Enterprises(MSME) sector manufacturers under the Interest Equalization Scheme on Pre and Post Shipment Rupee Export Credit
 - There are various schemes under Andhra Pradesh Food Processing Policy 2015-20 for setting up Cold Chain Units for Establishment of Shrimp Processing Units, eligibility upto 50% of Project Cost and Maximum Limit of Grant-in-aid upto Rs. 5 Crores and interest Subsidy for 5 years from COD @ 6% (Subject to Max. Rs. 2.50 Crores)
 - The State Govt. also provides Fiscal Incentives like Reimbursement of Power Consumption Charges @ Rs. 1.00 per unit for 5 years for Fish & Shrimp Processing Units and other incentives for establishing shrimp processing units in the State of AP
 - GST Refund, duty drawback @ 3.0% on FOB value and RoDTEP @ 3.1%

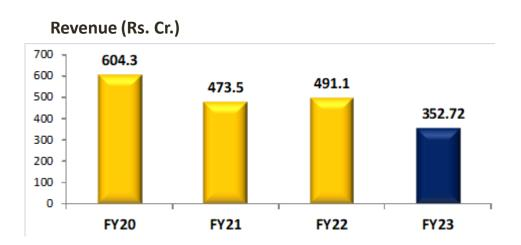


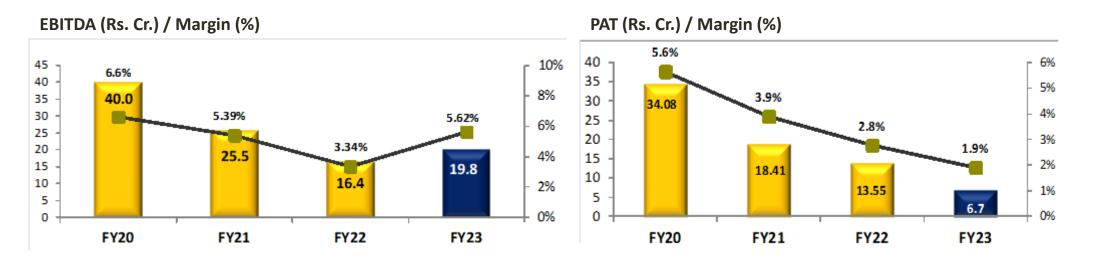
Financial Highlights



Consolidated Annual Financial Highlights







Consolidated Annual Financial Highlights



Rs. Cr	FY20	FY21	FY22	FY23
Revenue from Operation	604.28	473.48	491.10	352.72
Cost of Material Consumed	437.92	351.04	345.34	222.70
Changes in Inventory	9.96	-8.06	-10.32	-1.87
Employee Expenses	14.67	14.16	17.24	17.35
Other Expenses	101.73	90.84	122.41	94.70
Total Expenditure	564.29	447.98	474.67	332.88
EBITDA	39.99	25.50	16.42	19.84
EBITDA Margin	6.62%	5.39%	3.34%	5.62%
Other Income	14.81	8.46	13.29	11.54
Depreciation	3.32	3.53	4.31	9.35
Interest / Finance Cost	6.85	4.30	6.06	11.26
PBT	44.63	26.13	19.35	10.76
Tax	10.55	7.72	5.79	4.06
PAT	34.08	18.41	13.55	6.70
PAT Margin	5.64%	3.89%	2.76%	1.90%
Add: Items that will not be reclassified to PL	-0.31	0.37	-0.69	0.66
Less: Items that will be reclassified to PL	-0.40	0.06	0.01	1.00
Net Profit	33.38	18.84	12.88	6.36
Net Profit Margin	5.52%	3.98%	2.62%	1.80%
EPS in Rs.	33.51	17.89	11.71	5.69

Consolidated Balance Sheet Highlights



Rs. Cr.	FY20	FY21	FY22	FY23
Shareholders Funds	143.19	175.77	204.57	244.71
Share Capital	10.17	10.68	11.58	12.96
R&S	133.02	165.09	192.99	231.75
Non Current Liabilities	3.01	19.72	30.02	35.99
Long Term Borrowing	0.21	15.44	25.09	28.18
Trade Payables	0.00	0.00	0.00	0.00
Lease Liabilities	0.05	0.48	0.71	1.23
Other Financial Liabilities	0.13	1.17	1.15	1.06
LT Provisions	1.13	0.92	1.15	0.51
Deferred Tax Liability(Net)	1.48	1.71	1.91	5.00
Other Non-Current Liabilities	0.00	0.00	0.00	0.00
Current Liabilities	134.40	132.40	162.98	162.56
Short term Borrowings	111.52	122.34	146.82	147.98
Trade Payables	15.10	3.86	5.70	5.60
Lease Liabilities	0.03	0.07	0.07	0.10
Other Financial Liabilities	4.04	2.46	5.93	6.90
Other Current Liabilities	3.64	3.52	4.17	1.84
Short term Provisions	0.06	0.16	0.28	0.36
Current Tax Liability(net)	0.00	0.00	0.00	1.61
Total Equity & Liabilities	280.59	327.90	397.57	443.26

Consolidated Balance Sheet Highlights



...Continued

Rs. Cr.	FY20	FY21	FY22	FY23
Non Current Assets	73.29	117.00	189.57	233.77
Plant, Property & Equipment	35.45	44.18	44.41	157.51
Capital Work In Progress	2.30	32.32	91.53	16.18
Right of use asset	3.13	6.28	11.04	11.46
Investment property	10.95	11.77	13.32	12.44
Investments	1.41	2.18	0.98	1.33
Trade Receivables	0.00	0.00	0.00	0.00
Loans	1.11	1.29	2.15	0.00
Other Financial asset	12.18	6.47	9.65	15.30
Other Non-Current assets	6.75	12.50	16.50	19.13
Current Assets	207.30	210.90	208.00	209.50
Inventories	103.30	100.95	109.04	116.08
Trade Receivables	37.55	28.67	39.51	26.42
Cash & Cash Equivalents	15.40	19.18	14.22	21.07
Bank balance other than above	30.63	29.45	14.02	13.85
Short term Loans & Advances	0.00	0.00	0.00	0.98
Current tax asset	2.76	0.77	1.00	3.98
Other Current Assets	17.66	31.88	30.22	27.11
Total Assets	280.59	327.90	397.57	443.26



Way Ahead



Ongoing Expansions



Ethanol Plant - 198KLPD:

- Company has set up 100% subsidiary Coastal Biotech Pvt Ltd for Ethanol manufacturing at Village Maringi in Parlakhemundi Tahsil in Gajapati, Odisha spread across 30 acres
- Estimated capex of around Rs 156 crore (promoters contribution is Rs 31 crore & term loan is Rs 125 crore), out of which Rs 61.25 crore has already been incurred
- Ground Breaking Ceremony (Bhoomi Pujan) has been done on 30th November 2021 and Commenced civil work and fabrication in project site in Q3 FY23. The Engineering, Procurement and Construction Contract is given to Excel Engineering, Pune. Project is expected to commence in Q4FY24.
- Single window clearance is approved by the state government and the benefit of interest subvention will be provided by Government of India.

Odisha Processing Unit:

- New Shrimp processing facility at Haridamada, Khurdha Odisha is spread across 4.28 acres
- Estimated capex of around Rs 42 crore, out of which Rs 4.67 crore has already been incurred
- Project is funded by Rs 22 crore of promoters contribution, Rs 20 crore of term loan (the proceeds on receipt of capital subsidy of Rs 5 crore will be used to clear term loan)
- New facility will leverage the incentives from Odisha State Government under a scheme for establishment of Integrated cold chain and Value added Infrastructure
- Greenfield expansion at Odisha with additional capacity of 12 MTPD will further widen the value added product basket

Ethanol Sectoral Environment



India's ethanol blending target of 20% is likely to create opportunity of Rs 840 bn bio-ethanol market annually by 2025



Structural changes post 2018

- The National Policy on Bio-fuels 2018 (NPB -2018) released in June 2018 took a more realistic approach, allowing a wider range of feed stock for ethanol production (from c-molasses to b-heavy and juice and other waste such as rural-urban garbage and cellulosic and lingo-cellulosic biomass) in line with the "waste-to-wealth" concept
- Feed stock that is permitted as of today includes sorghum, sugar-beet, cassava, decaying potatoes, damaged grain including maize, wheat, rice, and most importantly, crop residue such as wheat and rice stubble
- Due to advancements in the field of Biofuels, various decisions taken in the NBCC meetings to increase biofuel production, recommendation of the Standing Committee and the decision to advance to introduce Ethanol Blended Petrol with up to twenty per cent ethanol throughout the country from 01.04.2023, amendments are done to the National Policy on Biofuels



Rollout plan over 2026

- The Indian government has created a roll out plan for ethanol, with inputs from relevant ministries and associations, considering challenges in manufacturing flex fuel vehicles and infrastructure required for its storage and distribution
- It has planned availability of E10 across the country from April 2022, for existing vehicles, until till April 2028
- The Ministry of Petroleum and Natural Gas (MoP&NG) will initiate a phased rollout of 20% blending from April 2023 with the launch of educational campaigns for customers
- In 2023, the government will launch E20 in select cities of 11 states and union territories, viz. Himachal Pradesh, Uttarakhand, Uttar Pradesh, Haryana, Delhi, Goa, Daman Diu & Nagar Haveli, Karnataka, Bihar, Maharashtra, and Punjab
- Based on the learning from these states, the government will rollout ethanol blending across India

Current & Future Capacities



	IQF MTPD	Cooker MTPD
Existing Capacities		
Unit 1 (Vishakhapatnam)	10	10
Unit 2 (Vishakhapatnam)	25	10
Unit 3 (Kakinada SEZ)	32	12
Upcoming Capacity		
Unit 4 (Odisha)	12	10
Total	79	42



Growth Drivers





New Capacities - Volume Growth



Value Added Segment – Better Margins



Biofuel - Ethanol Project



Thank You



For more information, Please contact

Coastal Corporation Limited

15-1-37/3, Jayaprada Apartments, Nowroji Road, Maharanipeta, Vishakhapatnam – 530002. Andhra Pradesh, India.

Ph: +91 - 891 - 2567118

Email: info@coastalcorp.co.in

Website: www.coastalcorp.com



Girish G Gangawat

Mobile: +91-98920-16641

Email: investors@cleaonir.com

Website: www.cleaonir.com

NSE: COASTCORP | BSE: 501831 | BB Code: CTW IN INE377E01016 | CIN: L63040AP1981PLC003047