GHCL Limited



July 29, 2021

श्रावण - कृष्णपक्ष- षष्ठी विक्रम संवत २०७८

National Stock Exchange of India Limited "Exchange Plaza" Bandra – Kurla Complex, Bandra (E), Mumbai – 400 051 NSE Code: GHCL

BSE Limited
Corporate Relationship Department,
1st Floor, New Trading Ring, Rotunda Building,
P.J. Towers,
Dalal Street, Fort, Mumbai – 400 001
BSE Code: 500171

Dear Sir/Madam,

Subject: Investors' Presentation - Q1FY22 Business Update

As informed on July 26, 2021 that a conference call to discuss the Q1FY22 results of the company with Mr. R S Jalan, Managing Director and Mr. Raman Chopra, CFO & Executive Director (Finance) is scheduled to be held on **Thursday**, **July 29**, **2021 at 5.00 PM (IST)**. In this regard, copy of the financials and other business details for Q1FY22 (i.e. Business Update), which is going to be circulated for the scheduled investors' conference, is enclosed herewith for your reference & record.

You are requested to kindly acknowledge the receipt and please also take suitable action for dissemination of this information through your website at the earliest. In case you need any other information, please let us inform.

Thanking you

Yours truly

For GHCL Limited

Bhuwneshwar Mishra

Sr. GM-Sustainability & Company Secretary

















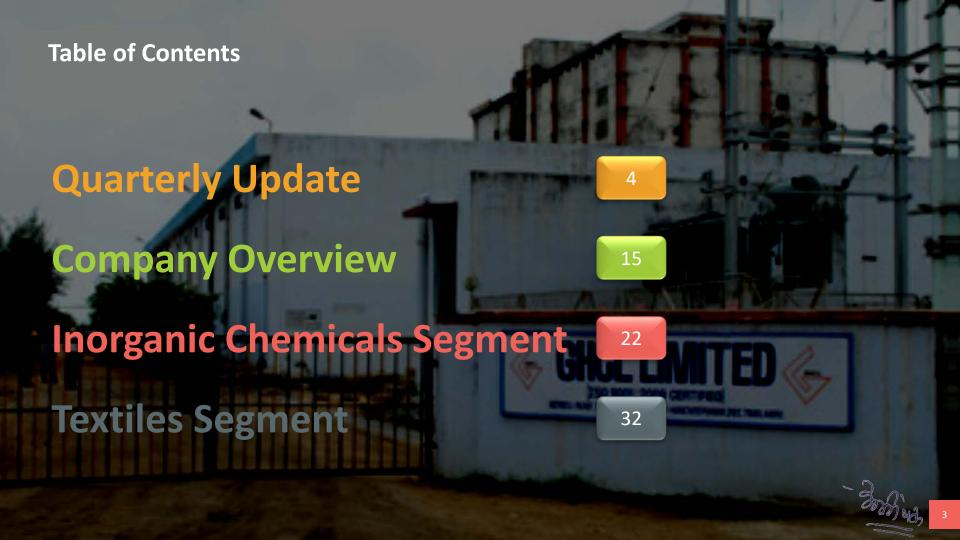




This presentation and the accompanying slides (the "Presentation"), which have been prepared by GHCL Limited (the "Company" or "GHCL"), have been prepared solely for information purposes and do not constitute any offer, recommendation or invitation to purchase or subscribe for any securities, and shall not form the basis or be relied on in connection with any contract or binding commitment whatsoever. No offering of securities of the Company will be made except by means of a statutory offering document containing detailed information about the Company.

This Presentation has been prepared by the Company based on information and data which the Company considers reliable, but the Company makes no representation or warranty, express or implied, whatsoever, and no reliance shall be placed on, the truth, accuracy, completeness, fairness and reasonableness of the contents of this Presentation. This Presentation may not be all inclusive and may not contain all of the information that you may consider material. Any liability in respect of the contents of, or any omission from, this Presentation is expressly excluded.

Certain matters discussed in this Presentation may contain statements regarding the Company's market opportunity and business prospects that are individually and collectively forward-looking statements. Such forward-looking statements are not guarantees of future performance and are subject to known and unknown risks, uncertainties and assumptions that are difficult to predict. These risks and uncertainties include, but are not limited to, the performance of the Indian economy and of the economies of various international markets, the performance of the industry in India and worldwide, competition, the company's ability to successfully implement its strategy, the Company's future levels of growth and expansion, technological implementation, changes and advancements, changes in revenue, income or cash flows, the Company's market preferences and its exposure to market risks, as well as other risks. The Company's actual results, levels of activity, performance or achievements could differ materially and adversely from results expressed in or implied by this Presentation. The Company assumes no obligation to update any forward-looking information contained in this Presentation. Any forward-looking statements and projections made by third parties included in this Presentation are not adopted by the Company and the Company is not responsible for such third party statements and projections.





Management Commentary





"Focusing on growth opportunities in both the business segments to elevate performance momentum."

Commenting on the Q1 FY22 performance, Mr. R. S. Jalan, MD said:

"We have commenced the new fiscal year on an encouraging note with solid gains across all our business segments. This was possible inspite of severe disruptions witnessed in Q1 due to localized restrictions and lockdowns on account of second wave of the pandemic. I am glad that our teams have positively responded to this crisis and ensured business continuity. I would like to extend my gratitude to our entire workforce for their relentless contribution and would like to assure them that the Company will do what is required to protect and support them.

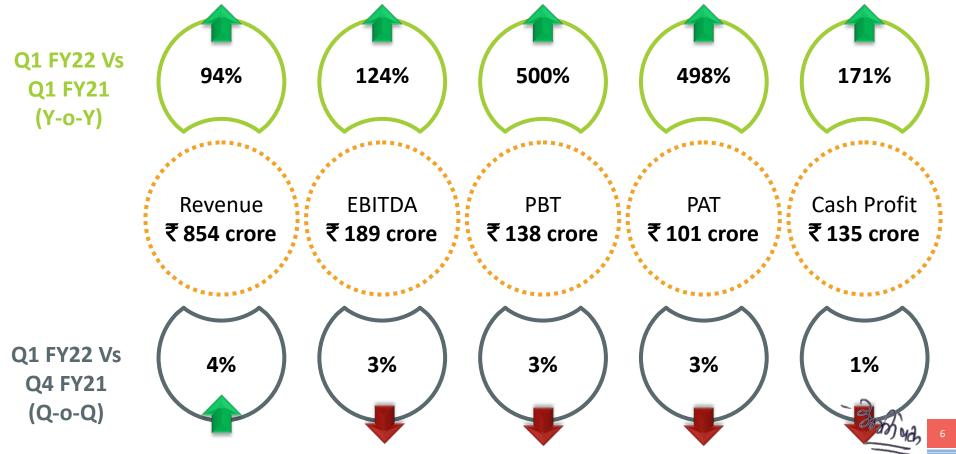
Our Inorganic chemicals business demonstrated healthy volume growth with positive realization gains supported by consistent demand in the key end user categories. We believe this positive trend will continue going forward as demand has been stabilizing and we are also looking to expand our portfolio to add some products to leverage our scale and expertise.

I am pleased to share that we have received consent from secured creditors for the demerger of textiles, and we will now be approaching the honorable NCLT for their approval. On the business front, we witnessed initial temporary disruption due to second wave, however this has now been normalized and we are operating at peak utilisation levels in both spinning and home textiles based on strong demand scenario and achieved record profits during the quarter.

Overall, our endeavor is to further amplify our leadership position across key product categories to bolster the performance momentum and create enhanced value for our stakeholders."

Performance Highlights – Q1 FY22





Profit & Loss Statement



(Rs. In Crore)

Particulars	Q1 FY22	Q1 FY21	Y-o-Y	Q4 FY21	Q-o-Q	FY21
Revenue	854	440	94%	821	4%	2,850
Operating Expenses	666	356	87%	626	6%	2,204
EBITDA	189	84	124%	195	(3)%	646
EBITDA Margin	22.1%	19.1%	3%	23.8%	(1.7)%	22.7%
Depreciation	34	33	2%	33	2%	133
EBIT	155	51	202%	162	(4)%	513
Interest	17	28	(41)%	19	(11)%	90
Exceptional Item	-	-		-		-
Profit Before Tax	138	23	500%	143	(3)%	422
Tax	37	6	506%	39	(6)%	112
Profit After Tax	101	17	498%	104	(3)%	310

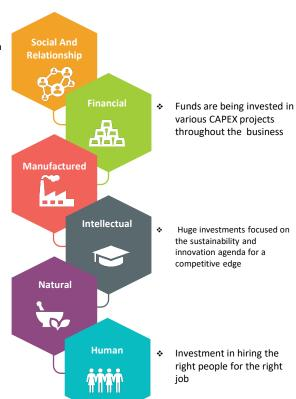
Resource allocation & Key financial ratios

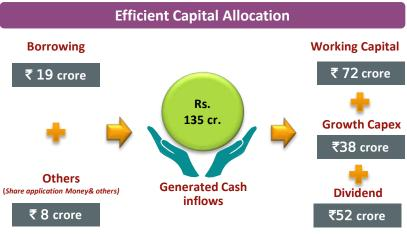


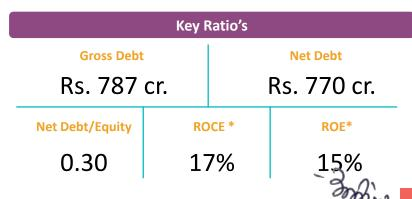
 Creating and sustaining an enabling external environment for the business to flourish

 Focused on expansion, bringing efficiency and upgrading existing equipment and infrastructure

 Ability to operate efficiently with natural capital inputs such as raw materials, fuel and renewable energy







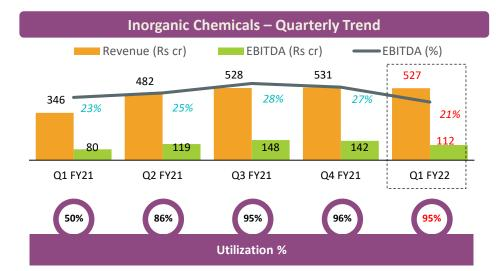
^{*} ROCE and ROE are calculated based on trailing 12 months.

Q1 FY22 Segment Highlights – Inorganic Chemicals



(Rs. In Crore)

Particulars	Q1 FY22	Q1 FY21	Y-o-Y	Q4 FY21	Q-o-Q
Revenue	527	346	53%	531	(1)%
EBITDA	112	80	40%	142	(21)%
EBITDA %	21.2%	23.0%	(1.8)%	26.7%	(5.5)%



Performance Highlights

- Y-o-Y performance is not comparable due to CoVID pandemic last year same quarter.
- 1% drop on Q-o-Q basis in revenue due to lower volumes offsetting with slightly better realizations.
- Significant increase in cost due to sharp increase in energy prices, logistic cost and salt (due to cyclone Tauktae) as compared to Q4 FY 21 impacting the margins.
- Taken two consecutive price increases in the month of June-21 and July-21.
 - Realizations improved to Q1 FY 21 levels, and up by 2% from Q4 FY21.

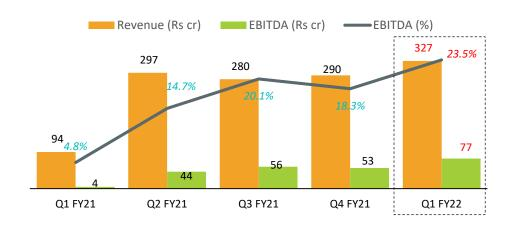
Q1 FY22 Segment Highlights – Textiles



(Rs. In Crore)

Particulars	Q1 FY22	Q1 FY21	Y-o-Y	Q4 FY21	Q-o-Q
Revenue	327	94	247%	290	13%
EBITDA	77	4	1612%	53	44%
EBITDA %	23.5%	4.8%	18.7%	18.4%	5.1%

Textile – Quarterly Trend



Performance Highlights

- Revenues grew by 13% Q-o-Q and 247% Y-o-Y, fueled by consistent volume gains and better pricing scenario for end products.
- Government of India reinstated the export incentive "RoSCTL" till Mar'24.
- EBITDA gained by 44% Q-o-Q with margin of 23.5%, higher by 5.1%.
 - * Record profitability in a quarter.
 - Benefit of export incentive of Rs. 6.5 Cr for Q4FY21 accounted during the quarter.

Recent updates



- Credit rating has been upgraded to "AA-" from "A+".
- 5 notch upgrade in last 6 years.



- Undertaken the initiative to vaccinate all the direct and indirect workforce and the cost is borne by the company:
 - 94% of the workforce have vaccinated so far.

Vaccine

- 37% of the workforce have been administered with both the dose of vaccine.
- Roll out the policy for financial assistance to families of deceased workforce impacted by CoVID.

- Crowned with Great place to work recognition for 5th time in a row;
 - 7 point jump this year, Trust Index from 80 to 87; Top hundred companies are at the index of 86.
 - Recognized among one of the best chemicals business.



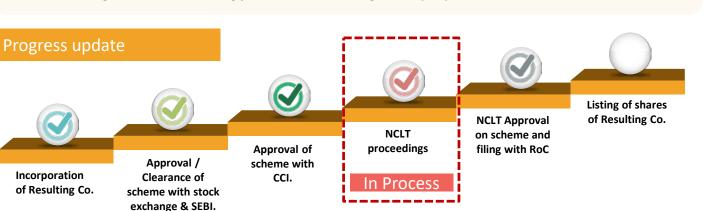
Demerger of the Textiles business of GHCL

Fine prints of demerger

Incorporation

of Resulting Co.

- The Board approved a scheme of demerger where Textiles business of GHCL will be demerged into a separate Company
- Shareholders of GHCL will be allotted shares in the new company in the swap ratio of 1:1, one share of Rs. 2 each for every share of Rs. 10 held in the GHCL
- The resulting company will takeover all the assets and liabilities of the Textile business and will be listed on NSE and BSE.
- **No change in the shareholding pattern** of the Demerged Company.





Focused growth



Concentrated approach

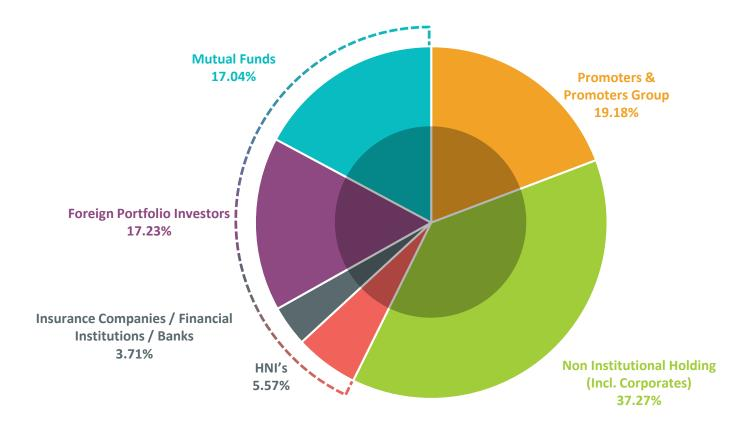


Business synergies



Strong Institutional & HNI Holding – ~43.6%







Focus on driving responsible future growth





- Debottlenecking of existing soda ash facility by 50k MT, along with modular greenfield project.
- Doubling RBC Capacity from 60k to 120K MT.
- Augmenting our backward integration of raw material for control on cost.
- Inducting AI & IoT 4.0 at plant level for manufacturing excellence which can enable immense efficiencies.
- Exploring product basket expansion.



- Expansion of Spinning facility.
- Focus on green energy.
- Value added and Quality products.
- Customer realignment and operating excellence.
- Emphasis on sustainability and innovation as core planks.



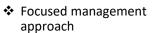


GHCL – An Introduction



Best-in-class

- Operations management
- CAPEX planning and execution
- Financial management



 Strategy led by professional management team



Targeting

- ❖ To grow profits at a CAGR 15%-18% on a long term horizon
- ❖ To inculcate value systems that defines our culture
- ❖ To drive sustainable inclusive growth involving all stakeholders

11.00	Lac MT Soda Ash Capacity	2nd -	Capacity Utilisation of Soda Ash	90%+
45	MN MT Textile Processing Capacity	Largest manufacturer	Operating locations across India	10
1.85	Lac Spindle Capacity	of Soda Ash in India, with 25% market	Return on Capital Employed (ROCE)	14%
>1.0	Debt to equity ratio maintained over the last 3 years	share	Capital expenditure (Rs. Cr)	112



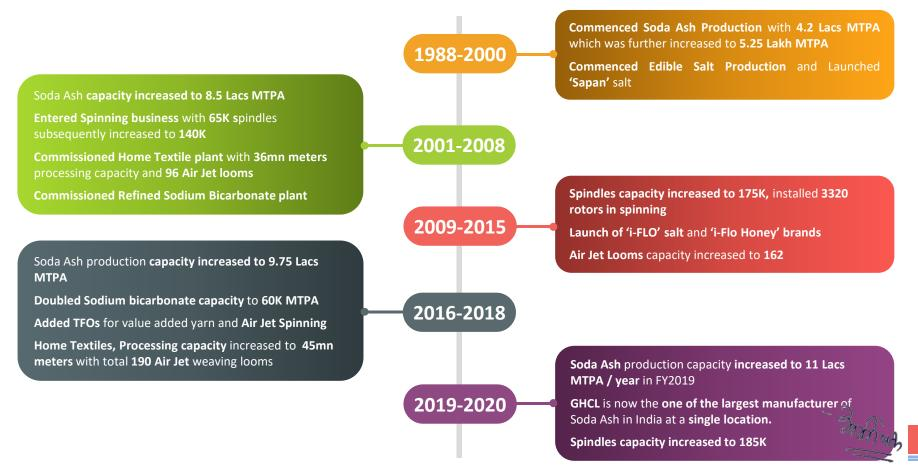
GHCL Overview





Evolution of GHCL through the years





Sustainability Vision 2023



GHCL's business goals include sustainability. To embed sustainability in business and operations, concentrating attention on material concerns like environmental management, culture, and employee health and engagement, in order to ensure long-term success while still living up to core values.



Zero harm

- Zero reportable injuries
- Zero environmental incidences

Responsible steward

- ❖ 20% specific freshwater consumption reduction
- 10% specific energy consumption reduction
- Green building certification for Noida office

Climate warrior

- 20% GHG emission reduction
- ❖ Implement ICP

Stakeholder centric

- ❖ 30% reduction of high-risk suppliers in supply chain
- Trusted CSR brand
- ❖ To be among Top 100 Great Places To Work (GPTW)
- Single digit overall attrition rate
- 25% female employees' representation in overall headcount & 10% in executive cadre
- Increased employment of specially-abled candidates by 50%









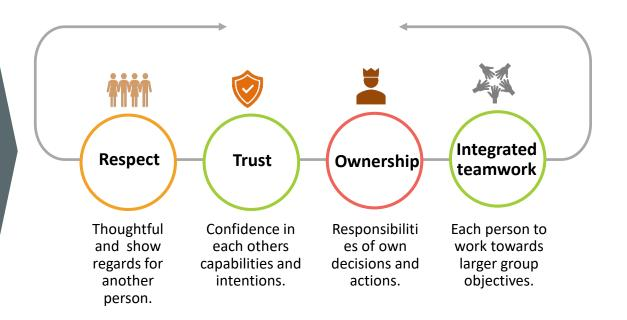




Core Values at forefront



- GHCL is an unique work place which is dotted with its Core Values, defining its culture.
- Every employee in the Company is expected to imbibe its Core Values and interact within the business ecosystem with all its stakeholders accordingly.
- Here we have established the link for performance appraisals of every employee with core value surveys conducted twice a year.



Spearheaded by distinguished management





R S Jalan Managing Director



Raman Chopra
CFO & Executive Director

Experienced and accomplished Board of Directors

Mr. Sanjay Dalmia (Chairman)

Mr. Anurag Dalmia (Vice Chairman)

Neelabh Dalmia

(Executive Director, Textiles)

Dr. Manoj Vaish

(Independent Director)

Justice (Rtd.) Ravindra Singh (Independent Director)

Mr. Arun Kumar Jain

(Ex-IRS) (Independent Director)

Mrs. Vijaylaxmi Joshi (Independent Director)

Mr. Lavanya Rastogi
(Independent Director)

Resilient Operational Team

NN Radia

President & COO, Soda Ash

M. Sivabalasubramanian

CEO, Spinning

Sunil Singh

VP, Marketing (Soda Ash)

MV Murlikrishna

CEO, Consumer Products

Biswarup Goswami CHRO Bhuwneshwar Mishra Sr. GM Sustainability & Company Secretary

Inorganic Chemicals







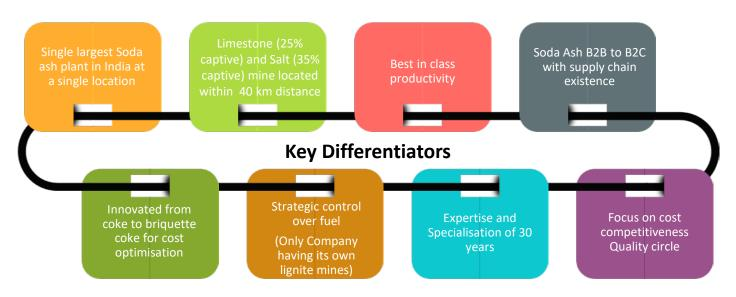






Commanding leadership in Soda Ash manufacturing





Margin Leadership

+90%

Capacity utilization; Highest in industry 11.00L MT

Soda ash capacity; 25% market share of domestic demand +30%*

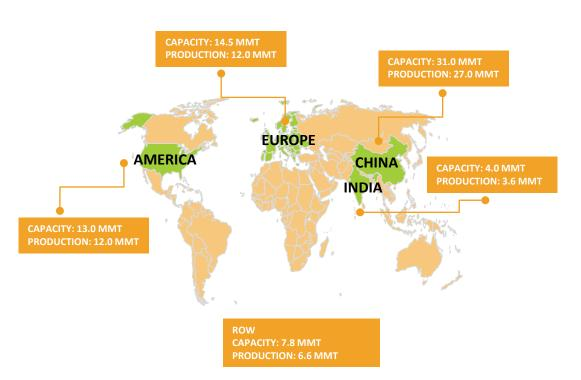
EBITDA Margins; consistent high margins

^{*} Based on last 5 year's average EBITDA Margin.

Global outlook on the Soda Ash industry



GLOBAL SIZE: CAPACITY-70 MMT, PRODUCTION-61 MMT



Soda Ash Market Outlook

Soda Ash and it's consuming industries has shown signs of recovery but still hasn't reached pre-Covid levels. Recurrence of Covid cases in few regions, high energy prices and supply chain disruption is the main cause for the slow recovery.

China: Domestic players are not keen to export due to high domestic demand and prices. It is mainly due to high demand in Flat glass. Exports down 36% over first 4 months compared to same period last year.

Europe: Demand and production cycle is stable. High freight container cost and high energy cost for EU manufacturers has resulted in higher export prices.

Turkey: Turkish exports grew by 15% y-o-y as they made inroads into new markets - SEA & South America.
Freight rates from Turkey to SE Asia have increased and also availability of containers is an issue.

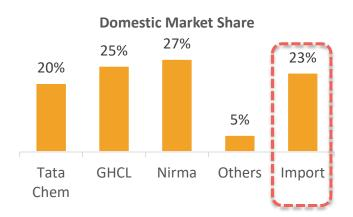
US: Demand recovery is good but SA manufacturers have to bear the high energy/production cost. ANSAC1 announced 2nd price increase of 25\$/MT.%)

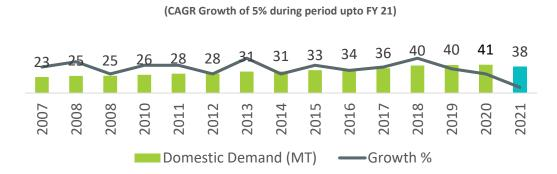
Middle East & Africa: Demand recovery in strong as most markets have opened up. Magadi is back at full production rate after completing its annual shutdown.



Soda Ash Dynamics (Domestic Industry)

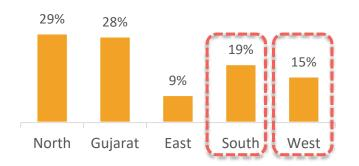




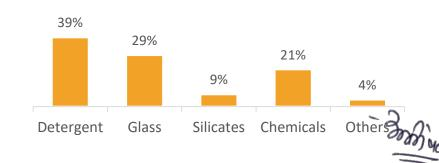


Domestic Demand & Growth Trend

Domestic Demand Concentration



Domestic Demand Concentration (User Segment)



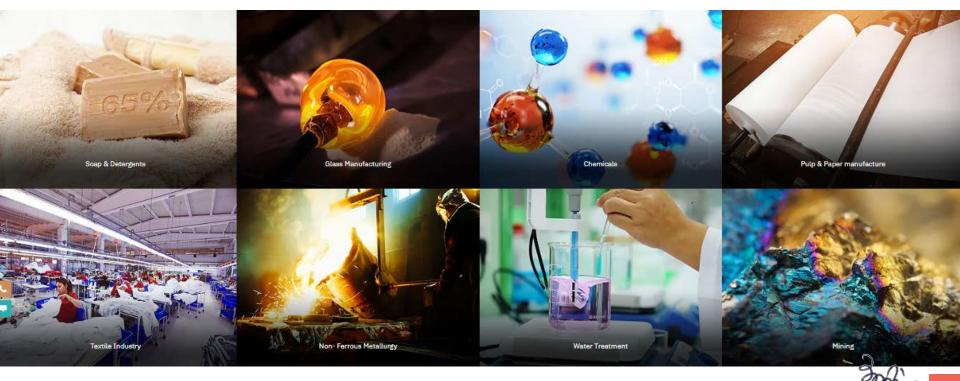
At GHCL, Soda Ash is managed unlike any commodity





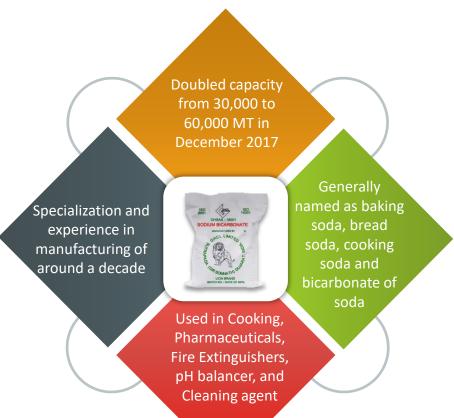
Application diversity of Soda Ash across end-user industries



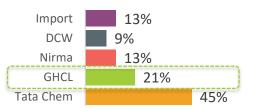


Inorganic Chemicals – Sodium Bicarbonate

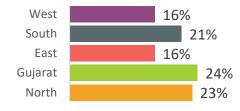




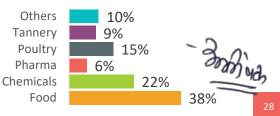
Domestic Demand Share



Domestic Demand Concentration



User Segment spread



Key Application of Sodium Bicarbonate





Potential
application of
Sodium
bicarbonate in
flue gas
treatment which
is under trial
phase; could be a
game changer

Consumer Products



Expansion and diversification in Consumer Products Division

- Premium edible Salt Manufacturer in South India
- Expansion of product portfolio under the brand i-FLO
- Venturing into the Premium Honey Category
- Introduction of new powdered spices
- Entry into new markets in Maharashtra and Goa
- Expansion of products in powered blended spices category







Marquee Clients























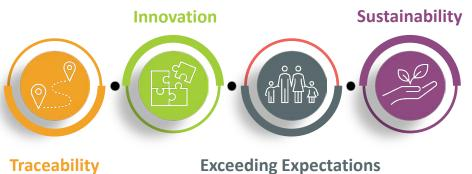






GHCL's Home Textile 4 Pillar Strategy








Leveraging technology for end to end traceability – "True trace"









One of unique inhouse development for complete traceability of product

Truth at Your Fingertips

Traceability has never been so important. TrueTrace technology makes it easier than ever to guarantee the quality and origins of your textiles.

Scan the QR code to go online and trace:

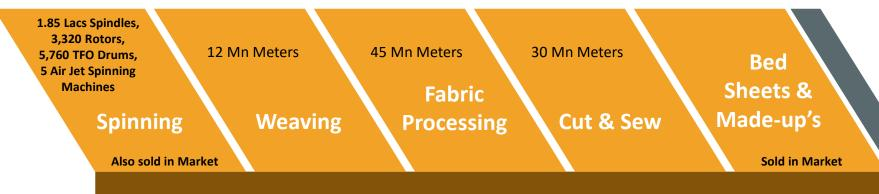
- · The field and ginners of the raw fibres.
- Exact batch of fibres that made your textiles.
- Certificate numbers from local authorities who independently verified provenance.



Complete Integration improving the efficiency



PRESENCE ACROSS VALUE CHAIN



- Spindle capacity close to double of home textile requirement giving an opportunity to benefit from expansion of sheeting capacity
 - Spinning unit located near Madurai in Tami
 Nadu
 - Yarn ranging from 16s to 32s in open end, 30s to 120s in ring spun compact counts in 100% cotton and 24s to 70s counts in blended yarns
 - 27.2 MW windmill capacity

- State-of-the-art Home Textiles facility at Vapi with weaving, processing and made ups
 - Best of plants and equipment sourced from Germany and Japan Beninger, Kuster, Monforts
 - Flexibility to process both cotton and blended fabrics.

Marquee Clients













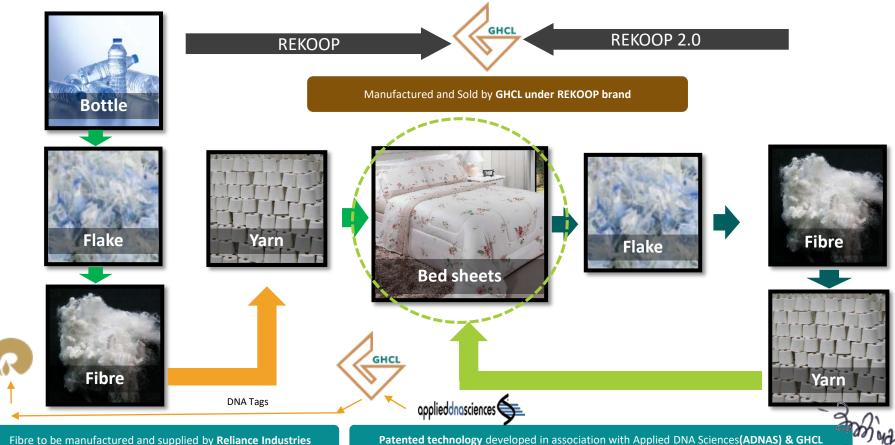






Reinventing the REKOOP to REKOOPED to RECYCLED WITH CERTAINTY





Awards & Recognitions





Referred as **Great Place to work** in five consecutive years
of participation



Awarded trio of Golden
Peacock awards for Corporate
Governance, Corporate social
responsibility and National
Quality









Mine Award

GHCL Limestones Mines received Mine award under A2 category at 26th Mines Environment and Mineral Conservation week





SIMA Technofacts Award GHCL Yarn division received SIMA Technofacts Award at the 13th CEO

Conference



Par Excellence Award

Won 'Par Excellence Award' at the 6th National Conclave on 5S, Ankleshwar Chapter, Quality Circle Form of India (QCFI)

About Us



GHCL Limited was incorporated on 14th October, 1983. The Company has established itself as a well-diversified group with an ascertained footprint in chemicals, textiles and consumer products segments. In chemicals, the Company mainly manufactures Soda Ash (Anhydrous Sodium Carbonate) that is a major raw material for detergents & glass industries; and Sodium Bicarbonate (baking soda). Its Textiles operations is an integrated set up which commences right from spinning of fiber (yarn), weaving, dyeing, printing till the finished products, like sheets & duvets, take shape which are primarily exported worldwide. GHCL's Home Textiles products are predominantly exported worldwide to countries like United Kingdom, United States of America, Australia, Canada, Germany and other European Union countries as well. Consumer Products operation is another business for GHCL where it is a leader in manufacturing and selling edible salt, industrial grade salt and jujube honey in the country under the brand name of I-Flo.

At GHCL Ltd., sustainability is a core element of the business strategy as defined under the aegis of 'GHCL Way' which has four pillars i.e. Responsible Stewardship, Social Inclusiveness, Promoting Relationship and Adding Value. GHCL is committed to working closely with all stakeholders at various plant locations for promoting the agenda of sustainability underpin on GHCL Ltd. core values (Respect, Trust, Ownership and Integrated Team work).

For more information, please visit us at www.ghcl.co.in

Contact Us:

Abhishek Chaturvedi GHCL Limited

Tel: +91 120 493 9929

Email: abhishekchaturvedi@ghcl.co.in

Siddharth Rangnekar / Nishid Solanki CDR India

Tel: +91 22 6645 1209 / 1221 Email: siddharth@cdr-india.com nishid@cdr-india.com





